
FCC ID.: AZP-FRH-SD07TU

Antenna Information


1. Description of Antenna

Please see photo below:



2. Description of the Antenna Connector

Please see photos below:





3. Description of the 5 Type Antennas

Please see photos below:





Figure 5
Pencil Type Antenna (General Appearance)

FCC ID.: AZP-FRH-SD07TU




Figure 6
Pedestal Base with Flexible Type Antenna, General Appearance (Front & Side View)



Figure 7
Pedestal Base with Flexible Type Antenna, General Appearance (Back & Side View)



Figure 8
Pedestal Base with Flexible Type Antenna (Internal View)



Figure 9
Pedestal Base with Rigid Type Antenna, General Appearance (Front & Side View)



Figure 10
Pedestal Base with Rigid Type Antenna, General Appearance (Back & Side View)



Figure 11 Flat Type, Two CoAx Cables, General Appearance (Front & Side View)



Figure 12
Flat Type, Two CoAx Cables, General Appearance (Back & Side View)



Figure 13 Flat Type, Two CoAx Cables, Internal View (Removed Cover, Antenna/Back View)



Figure 14
Flat Type, Two CoAx Cables, Internal View (Antenna, Front View)




Figure 15
Flat Type, Single CoAx Cable, General Appearance (Front & Side View)




Figure 16
Flat Type, Single CoAx Cable, General Appearance (Back & Side View)



Figure 17
Flat Type, Single CoAx Cable, Internal View (Removed Cover, Antenna/Back View)



Figure 18 Flat Type, Single CoAx Cable, Internal View (Antenna, Front View)

