10.PHOTOGRAPHS

10.1.Photos of Conducted Emission Measurement



FRONT VIEW OF CONDUCTED MEASUREMENT



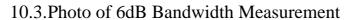
BACK VIEW OF CONDUCTED MEASUREMENT

10.2.Photos of Radiated Emission Measurement at Semi-Anechoic Chamber 10.2.1.Frequency Range 30MHz~1GHz




10.2.2.Frequency Range Above 1GHz








10.4.Photo of Maximum Peak Output Measurement







10.6.Photo of Band Edges Measurement



10.7.Photo of Power Spectral Density Measurement

