## Photographs of EUT (External & Internal)

Figure 1 Wireless Modem with Serial Interface, General Appearance (Front View)



Figure 2
Wireless Modem with Serial Interface, General Appearance (Back View)




Figure 3 Wireless Modem with Serial Interface, Internal View (Top Cover Removed)



Figure 4
Wireless Modem with Serial Interface, Internal View (Bottom Cover Removed)



Figure 5
Wireless Modem with Serial Interface, Internal View (Main Board, Component Side)




Figure 6 Wireless Modem with Serial Interface, Internal View (Main Board, Foil Side)



Figure 7
Printed Antenna, General Appearance (Front View)

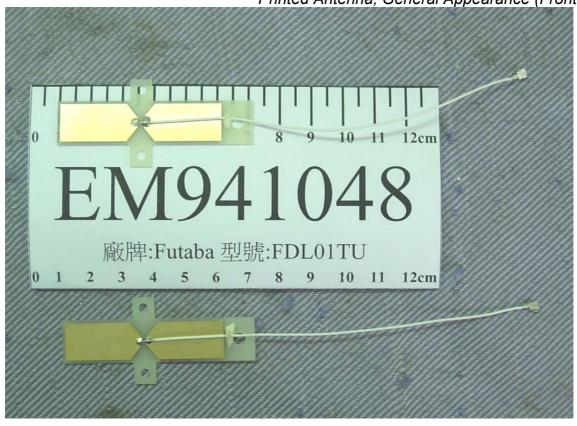


Figure 8
Printed Antenna, General Appearance (Back View)



Figure 9
Pencil Type Antenna, General Appearance (Bottom View)



Figure 10
Pencil Type Antenna, General Appearance (Side View)



Figure 11
Pedestal Antenna, General Appearance (Top View)



Figure 12
Pedestal Antenna, General Appearance (Bottom View)



Figure 13 Pedestal Antenna, Internal View



Figure 14 Flat Antenna (Single Type), General Appearance (Front View)



Figure 15
Flat Antenna (Single Type), General Appearance (Back View)



Figure 16
Flat Antenna (Single Type), Internal View (Covers and Antenna/ Back View)




Figure 17



Figure 18 Flat Antenna (Double Type), General Appearance (Front View)



Figure 19 Flat Antenna (Double Type), General Appearance (Back View)



Figure 20 Flat Antenna (Double Type), Internal View (Covers and Antenna/ Back View)



## Figure 21

FCC ID: AZP-FDL01TU

Flat Antenna (Double Type), Internal View (Antenna/ Front View)

