







Exhibit 7B MPE PCII Test Report Photographs

Motorola Solutions Inc.

EME Test Laboratory

Motorola Solutions Malaysia Sdn Bhd (Innoplex) Plot 2A, Medan Bayan Lepas, Mukim 12 SWD 11900 Bayan Lepas Penang, Malaysia.






Saw Sun Hock Approved Signatory Approval Date: 2/16/2021

Document Revision History

Date	Revision	Comments
2/3/2021	A	Initial release
2/16/2021	В	Update the Component changes

1.0 Antenna Photograph(s)



VHF Antenna kit numbers, from left to right; HAD4006A, HAD4007A, HAD4008A, HAD4009A



VHF Antenna kit numbers: RAD4010ARB (6 pcs)

Note: Antennas were trimmed per test frequency.



VHF Antenna kit numbers: HAD4022A (6 pcs)

Note: Antennas were trimmed per test frequency.



VHF Antenna kit numbers, from left to right; HAD4016A, HAD4017A and HAD4021A,



UHF Antenna kit numbers, from left to right;RAE4014ARB (3 pcs), RAE4015ARM (3 pcs)

Note: Antennas were trimmed per test frequency (3 each).



UHF Antenna kit numbers: RAE4016ARB (3 pcs)

Note: Antennas were trimmed per test frequency.



UHF Antenna kit numbers, from left to right; HAE4011A, HAE4012A, HAE4013A, HAE6011A and HAE6010A



UHF Antenna kit numbers, from left to right; HAE6013A, HAE6031A and HAE6015A



UHF Antenna kit numbers, from left to right; HAE6016A, HAE4004A, HAE4003A and HAE6012A



7/800 Antenna kit numbers, from left to right; HAF4014A, HAF4017A, HAF4013A and HAF4016A



All bands Antenna kit number AN000131A01

2.0 Test Measurement Setup Photos






Test measurement setup for Bystander, trunk mount antenna behind vehicle





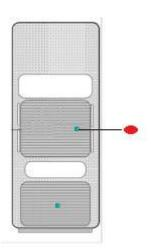
Test measurement setup for Bystander 45 degree (diagonal) trunk mount antenna






Test measurement setup for Bystander 90 degree (side) trunk mount antenna





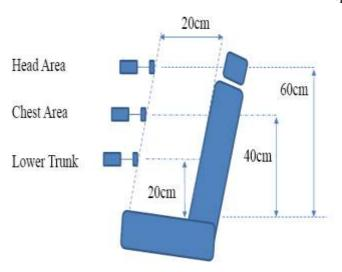
Test measurement setup for Bystander roof mount antenna



Test measurement setup for Passenger Back




Test measurement setup for Passenger Front



Test positions for Passenger Back and Front

3.0 Magnetic mount base for antenna installation photos





Magnetic mount base (top and side view)