

XPR 5550e/5350e WIFI BT ANTENNA GAIN MEASUREMENT REPORT

REPORT NO.: 2022-AG-PEN004

MODEL NO.: XPR 5550e/5350e Series

TESTED DATE: 2022.12.6

ISSUED: 2022.12.6

MANUFACTURER: Motorola Solutions Inc.

ADDRESS: 1301 East Algonquin Road, Schaumburg, Illinois 60196

ISSUED BY: Motorola Solutions Malaysia Sdn Bhd.

ADDRESS: Motorola Solutions, 11900 Bayan Lepas, Penang, Malaysia

TEST LOCATION: Motorola Solutions, 11900 Bayan Lepas, Penang, Malaysia

This report is for your exclusive use. Any copying or replication of this report to or for any other person or entity, or use of our name or trademark, is permitted only with our prior written permission. This report sets forth our findings solely with respect to the test samples identified herein. The results set forth in this report are not indicative or representative of the quality or characteristics of the lot from which a test sample was taken or any similar or identical product unless specifically and expressly noted. Our report includes all of the tests requested by you and the results thereof based upon the information that you provided to us. You have 60 days from date of issuance of this report to notify us of any material error or omission caused by our negligence, provided, however, that such notice shall be in writing and shall specifically address the issue you wish to raise. A failure to raise such issue within the prescribed time shall constitute your unqualified acceptance of the completeness of this report, the tests conducted and the correctness of the report contents. Unless specific mention, the uncertainty of measurement has been explicitly taken into account to declare the compliance or non-compliance to the specification



RELEASE CONTROL RECORD

REPORT NO.	REASON FOR CHANGE	DATE ISSUED
2022-AG-PEN004	Original release	2022.12.6

Table of Contents

Contents

1		General Information	3
2		Measurement Setup	4
3		Test Procedure	4
4		Test Lab Environment Conditions	5
5		Test Equipment List	5
6		Device Configuration	5
	6.1	Bands and Protocols Supported by Each Antenna	. 5
7		Evaluation Summary	6
	7.1	Conducted Power, TRP, EIRP	. 6
	7.2	Antenna patterns	. 7
8		Antenna Photographs / drawings	8



1 General Information

APPLICANT:	Motorola Solutions, Inc
7.1.7.1.7.1.1	motorola collations, into
MANUFACTURER:	Motorola Solutions, Inc
MODEL NO:	XPR 5550e/5350e
SERIAL NUMBER/ESN/IMEI:	511TYX1504
HARDWARE VERSION:	Prepilot
SOFTWARE VERSION:	D02.22.03.1024
PRODUCT TYPE:	Mobile radio
BLUETOOTH ANTENNA:	Printed Inverted F antenna
WiFi 2.4GHz ANTENNA:	Same physical antenna as above
WiFi 5GHz ANTENNA:	N/A

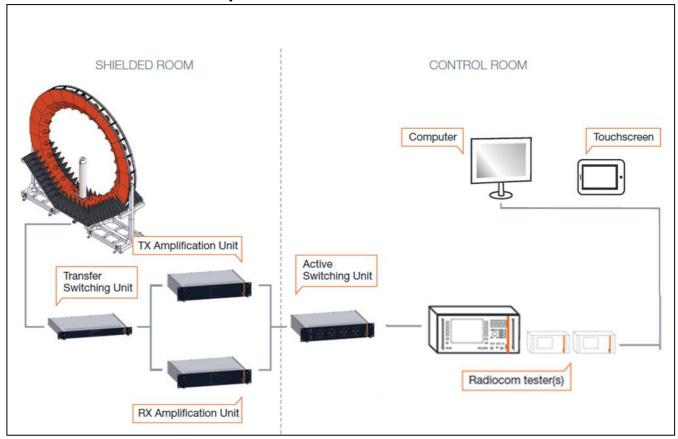
The above equipment has been tested by Motorola Solutions Malaysia Sdn Bhd

PREPARED BY: Mohamad Jamadi Mohamad Sukeri

APPROVED BY: Teik Yang Goh



2 Measurement Setup



Overview of the SG24 multi-probe antenna measurement system from Microwave Vision Group.

3 Test Procedure

Device Under Test mounted on Antenna Chamber turntable. Measurements, including conducted power, TRP, and Peak EIRP and obtained by the MVG SG24 test system across low, mid and hi portions of the frequency band and across a 360 degree sphere. Peak antenna gain is determined from the maximum EIRP measured across the sphere with respect to the conducted power.



4 Test Lab Environment Conditions

Temperature	20°C to 30°C
Humidity	30% to 70%

5 Test Equipment List

Type of Equipment	Model Number	Serial Number	Calibration Due Date
Antenna Chamber	MVG SG24		N/A
Call Box	R&S CMW500	141537	12 March 2023

6 Device Configuration

6.1 Bands and Protocols Supported by Each Antenna

Antenna Label	Bands and Protocols for Which the Antenna Is Connected to RF front end
А	BT, 2.4GHz WiFi



7 Evaluation Summary

7.1 Conducted Power, TRP, EIRP

Protocol	Frequency (MHz)	BW (MHz)	Rate (Mbps)	Conducted Power	TRP	EIRP	Peak Gain = EIRP – Conducted Power
802.11g	2412	20	6	12.93	12.05	17.92	4.99
	2437	20	6	12.38	11.89	17.49	5.11
	2462	20	6	12.01	11.46	17.25	5.24

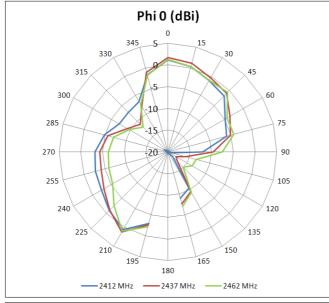
Measurement uncertainty for transmit parameters and antenna gain is as listed below, corresponding to 95% confidence level.

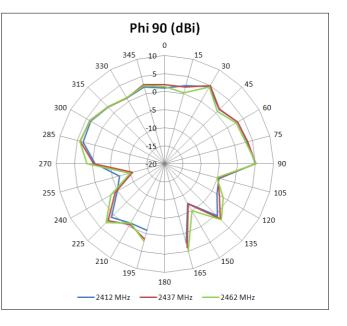
	Measurement Uncertainty (dB)
Test Configuration	LTE/WLAN 2300-2800 MHz
Free Space	1.60

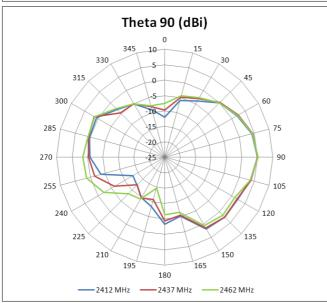


7.2 Antenna patterns

2.4GHz WIFI









8 Antenna Photographs / drawings

