

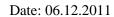
## **Exhibit - Setup Photographs**

Photograph 1: Conducted measurements at the antenna port




Photograph 2: Field strength of spurious radiation measurements

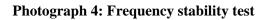










Photograph 3: Field strength of spurious radiation measurements








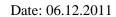




Photograph 5: Frequency stability test








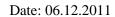


**Photograph 7: Conducted Emission test** 



Photograph 8: DFS Test







Photograph 9: DFS Test



Photograph 10: Radiated Emission peripheral equipment

