



Exhibit 7B: SAR Test Report Photographs

Motorola Solutions Inc EME Test Laboratory

Motorola Solutions Malaysia Sdn Bhd (Innoplex) Plot 2A, Medan Bayan Lepas Mukim 12 SWD 11900 Bayan Lepas Penang, Malaysia.



Tiong

Tiong Nguk Ing Deputy Technical Manager (Approved Signatory) Approval Date: 2/12/2019 FCC ID: AZ489FT4952/ IC: 109U-89FT4952 Report ID: P15834-EME-00002

Report Revision History

Date	Revision	Comments
12/26/2018	A	Initial release


1.0 Highest SAR Test Position per body location

1.1 Body

Not Applicable

1.2 Face

Front of DUT with Fixed Antenna and offered 3xAAA alkaline battery separated 2.5cm from the phantom without an audio accessory attached.



	Separation Distances (mm)			
	@ bottom surface			
Antenna kit #	of the DUT	@ antenna's base	@ antenna's tip	
Fixed Antenna	35	33	33	

1.3 Head

Not Applicable

1.4 Hand

Not applicable

2.0 Other SAR tested positions at the body

2.1 Body worn

Not applicable

2.2 Front Side against phantom

Not applicable.

2.3 Back side against phantom

Not applicable.

2.4 Front 2.5cm separation

Not applicable

2.5 Antenna 2.5cm separation

Not applicable

2.6 Back 2.5cm separation

Not applicable

FCC ID: AZ489FT4952/ IC: 109U-89FT4952 Report ID: P15834-EME-00002

3.0 Other SAR tested positions at the face

3.1 Back of DUT at 2.5cm separation Not applicable

3.2 Front of DUT at 2.5cm separation Refer to section 1.2

4.0 Other SAR tested positions at the head

4.1 Left ear touch Not applicable

4.2 Left ear tilt Not applicable

4.3 Right ear touch Not applicable

4.4 Right ear tilt Not applicable

5.0 Other SAR tested positions at the hand

5.1 Left side

Not applicable.

Right sideNot applicable.

Top sideNot applicable.

Bottom sideNot applicable.

Back sideNot applicable.


FCC ID: AZ489FT4952/ IC: 109U-89FT4952

6.0 DUT and Accessory Photos

The purpose of these photos is to illustrate the tested accessories. Refer to Part 1 of 2, section 7.0 for additional details on the offered accessories.

6.1 Antenna dimension and photo:

Antenna Kit#	Physical Length (mm)	Electrical Length	
Fixed	35	½ wave	




Fixed Antenna pointed with arrow

6.2 Body worn accessory



1564028V01 Belt Clip (Back and Side view)

6.3 Battery accessories:



3x AAA Alkaline battery

6.4 Audio accessories: Not Applicable

6.5 **DUT Dimensions**

	Height (mm)	Width (mm)	Depth (mm)
Radio with battery 3xAAA Alkaline	95	49	28

For illustration purposes only - the following figure reflects the location of the device's dimensions.



Note:

H = Height; W = Width; D = Depth

W1 = (Width @ Top) / (Width @ PTT)

D2 = (Depth @ Bottom) / (Depth @ PTT)