

Appendix B. Test Photos

FCC ID: AY3-AP36V1B Page No. : 1 of 8






1. Photographs of Conducted Emissions Test Configuration

Test Mode: Ant. A Adapter Mode



FRONT VIEW



REAR VIEW

FCC ID: AY3-AP36V1B Page No. : 2 of 8





Test Mode: Ant. B Adapter Mode



FRONT VIEW



REAR VIEW

FCC ID: AY3-AP36V1B Page No. : 3 of 8





2. Photographs of Radiated Emissions Test Configuration

9kHz ~30MHz



FRONT VIEW



REAR VIEW

FCC ID: AY3-AP36V1B Page No. : 4 of 8





30MHz~1GHz

Test Mode: Ant. A POE Mode (Horizontal)



FRONT VIEW




REAR VIEW

FCC ID: AY3-AP36V1B Page No. : 5 of 8





Test Mode: Ant. B POE Mode (Horizontal)



FRONT VIEW



REAR VIEW


FCC ID: AY3-AP36V1B Page No. : 6 of 8





Above 1GHz

Test Mode: Ant. A

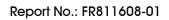


FRONT VIEW



REAR VIEW

FCC ID: AY3-AP36V1B Page No. : 7 of 8





Test Mode: Ant. B



FRONT VIEW



REAR VIEW

FCC ID: AY3-AP36V1B Page No. : 8 of 8