

Appendix B. Test Photos

FCC ID: AY3-AP36V1B Page No. : 1 of 10






1. Photographs of Conducted Emissions Test Configuration

Test Mode: Ant. 3



FRONT VIEW



REAR VIEW

FCC ID: AY3-AP36V1B Page No. : 2 of 10





2. Photographs of Radiated Emissions Test Configuration

9kHz ~30MHz

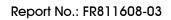


FRONT VIEW



REAR VIEW

FCC ID: AY3-AP36V1B Page No. : 3 of 10





30MHz~1GHz

Test Mode: Ant. 4 (Horizontal)



FRONT VIEW



REAR VIEW


FCC ID: AY3-AP36V1B Page No. : 4 of 10





Above 1GHz

Teat Mode: Ant. 1 (5GHz / 2.4GHz)



FRONT VIEW



REAR VIEW

FCC ID: AY3-AP36V1B Page No. : 5 of 10





Teat Mode: Ant. 2 (5GHz / 2.4GHz)



FRONT VIEW



REAR VIEW

FCC ID: AY3-AP36V1B Page No. : 6 of 10





Teat Mode: Ant. 3 (5GHz / 2.4GHz)



FRONT VIEW




REAR VIEW

FCC ID: AY3-AP36V1B Page No. : 7 of 10





Teat Mode: Ant. 4 (5GHz / 2.4GHz)



FRONT VIEW



REAR VIEW

FCC ID: AY3-AP36V1B Page No. : 8 of 10





Teat Mode: Ant. 5 (5GHz / 2.4GHz)



FRONT VIEW



REAR VIEW

FCC ID: AY3-AP36V1B Page No. : 9 of 10





Teat Mode: Ant. 6 (2.4GHz)



FRONT VIEW



REAR VIEW

FCC ID: AY3-AP36V1B Page No. : 10 of 10