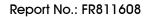


# Appendix B. Test Photos

FCC ID: AY3- AP36V1A Page No. : 1 of 8






# 1. Photographs of Conducted Emissions Test Configuration

Test Mode: Ant. A Adapter Mode



**FRONT VIEW** 



**REAR VIEW** 

FCC ID: AY3- AP36V1A Page No. : 2 of 8





Test Mode: Ant. B Adapter Mode

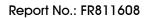


**FRONT VIEW** 



**REAR VIEW** 

FCC ID: AY3- AP36V1A Page No. : 3 of 8





# 2. Photographs of Radiated Emissions Test Configuration

9kHz ~30MHz

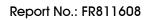


**FRONT VIEW** 



**REAR VIEW** 

FCC ID: AY3- AP36V1A Page No. : 4 of 8





#### 30MHz~1GHz

Test Mode: Ant. A POE Mode (Horizontal)



#### **FRONT VIEW**




### **REAR VIEW**

FCC ID: AY3- AP36V1A Page No. : 5 of 8





Test Mode: Ant. B POE Mode (Horizontal)




**FRONT VIEW** 



**REAR VIEW** 


FCC ID: AY3- AP36V1A Page No. : 6 of 8





### Above 1GHz

Test Mode: Ant. A



**FRONT VIEW** 



**REAR VIEW** 

FCC ID: AY3- AP36V1A Page No. : 7 of 8





Test Mode: Ant. B



FRONT VIEW



**REAR VIEW** 

FCC ID: AY3- AP36V1A Page No. : 8 of 8