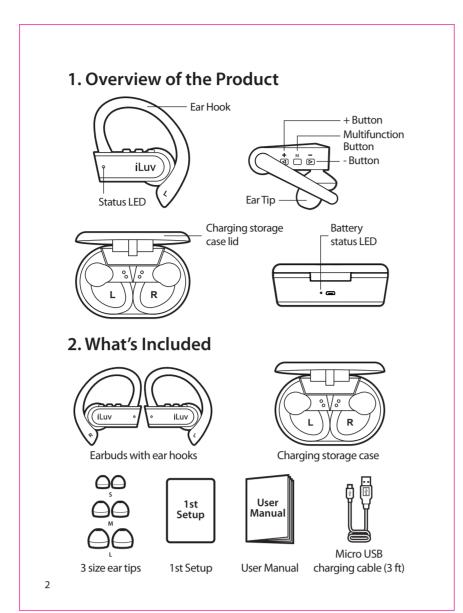
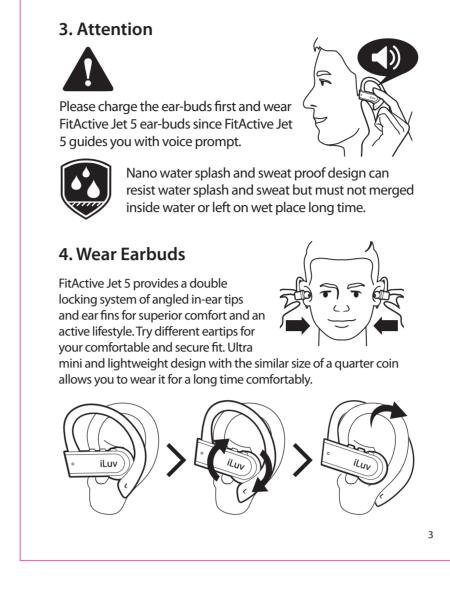
## Fit Active Jet 5 QSG 115 x 155 mm

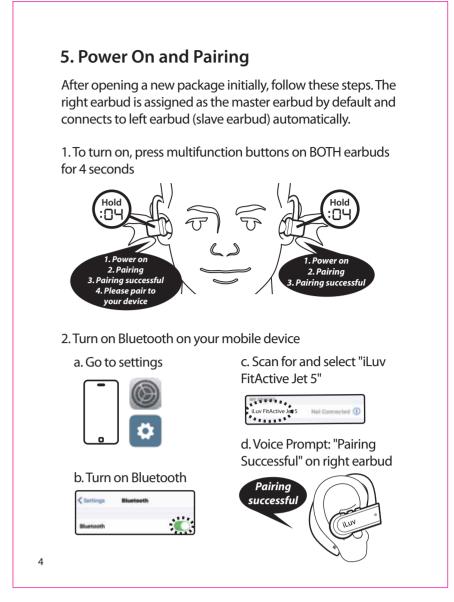


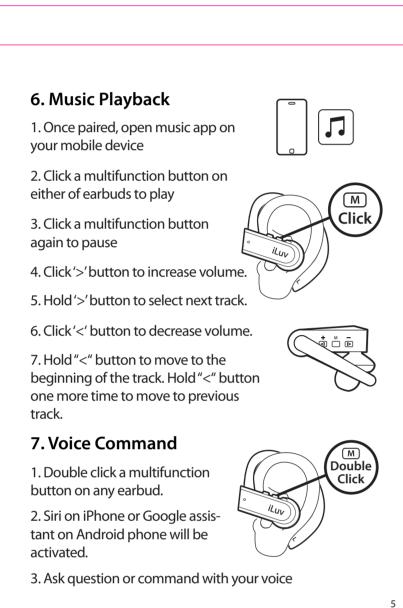
## English

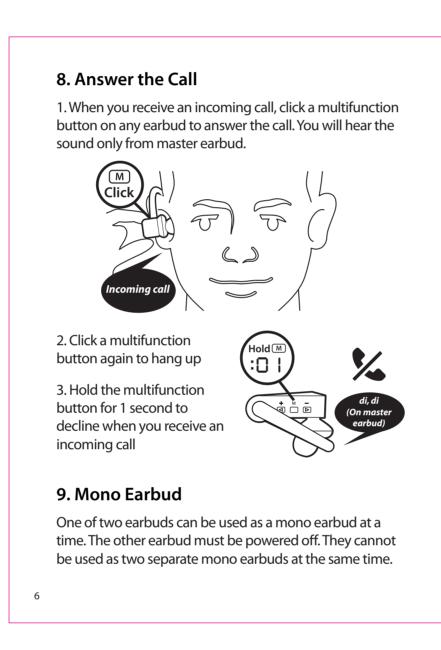


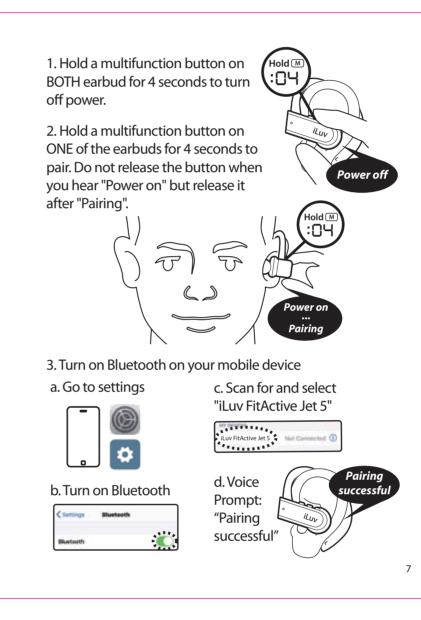


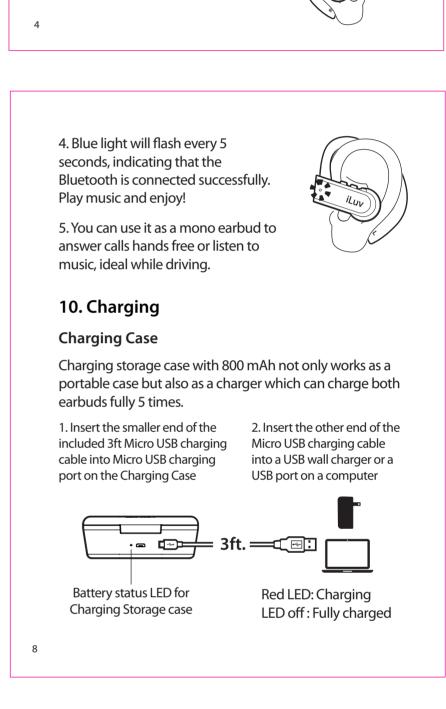


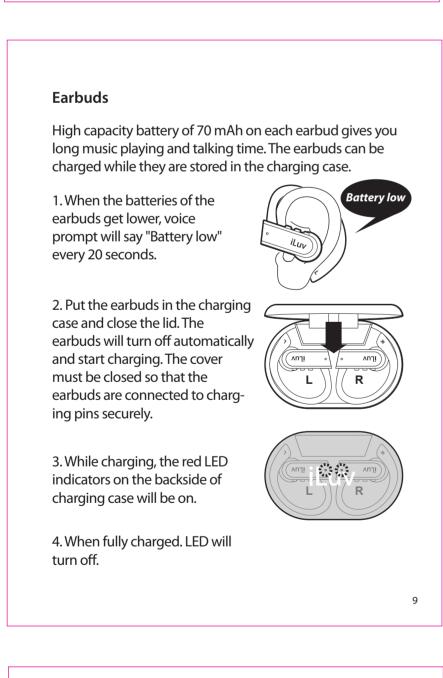


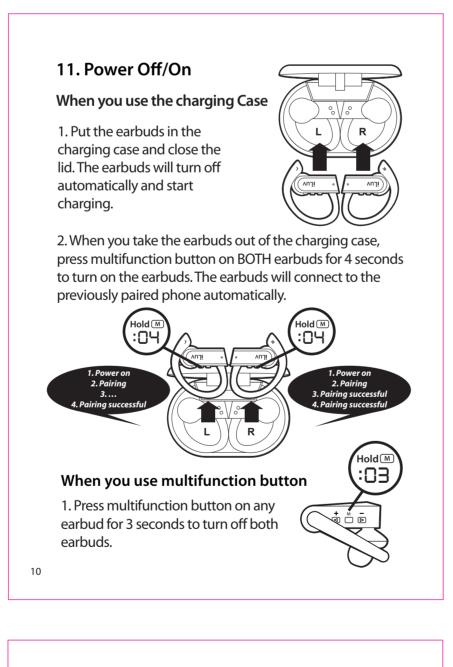


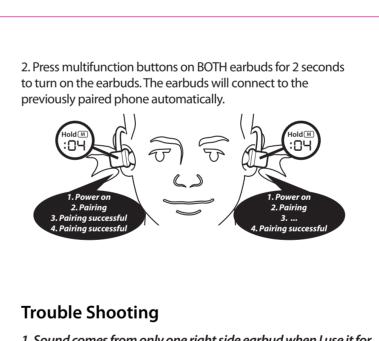












Trouble Shooting

1. Sound comes from only one right side earbud when I use it for hands free talk. Is it normal?

Yes, since only master earbud communicates with your phone, you hear the sound only from one side of master earbud, which

2. After charging earbuds from the charging case, should I connect them to my phone via Bluetooth again?

No, you don't need to. When you take them out of charging case, press multifunction buttons on BOTH earbuds to turn on. Once they are turned on, they automatically connect to your previously connected device.

11

12

is right side earbud.

Hold a multifunction button on BOTH earbud for 4 seconds to turn off power. Hold a multifunction button on LEFT earbud for 4 seconds to pair. Do not release the button when you hear "Power on" but release it after "Pairing". Turn on Bluetooth on your mobile device and pair with "iLuv FitActive Jet 5". You can use it as a mono earbud to answer calls hands free or listen to music, ideal while driving.

4. What is music play time?

When the earbuds are fully charged, you can play music or talk up to 3 hours which varies, depending on the music content and volume. Standby time is up to 20 hours.

Since the charging case can charge both earbuds 5 times, you can play music up to 15 hours with 5 times of charge.

3. Can I use the left earbud as a mono earbud?

Yes, one of two earbuds can be used as a mono earbud at a

used as two separate mono earbuds at the same time.

time. The other earbud must be powered off. They cannot be

## Register for your warranty

iLuv is committed to your full satisfaction. Please register your product at iLuv.com so that you can get warranty service. When you have issues with the product, please check enclosed manual/troubleshooting first and contact customer service at iLuv before you decide to return or make negative review.

## **Customer Service Contact**

Online Product

Product Registration: http://www.iLuv.com -> "Product Registration" menu at the bottom Customer Service: http://support.iluv.com

Email support@iLuv.com **Phone** 1-866-807-5946 Mon-Fri: 8:30 AM - 5:30 PM EST

13

We take your privacy seriously. Please visit https://www.iluv.com/pages/security-privacy-policy for more information about how we use personal information.

Inspired in New York. Designed by iLuv\*.

NOTE: This equipment has been tested and found to comply with the limits for a Class B digital device, pursuant to part 15 of the FCC Rules. These limits are designed to provide reasonable protection against harmful interference in a residential installation. This equipment generates uses and can radiate radio frequency energy and, if not installed and used in accordance with the instructions, may cause harmful interference to radio communications. However, there is no guarantee that interference will not occur in a particular installation. If this equipment does cause harmful interference to radio or television reception, which can be determined by turning the equipment off and on, the user is encouraged to try to correct the interference by one or more of the following measures:

- Reorient or relocate the receiving antenna.
- Increase the separation between the equipment and receiver.
- -Connect the equipment into an outlet on a circuit different from that to which the receiver is connected.
- -Consult the dealer or an experienced radio/TV technician for help

Changes or modifications not expressly approved by the party responsible for compliance could void the user's authority to operate the equipment. This device complies with Part 15 of the FCC Rules. Operation is subject to the following two conditions:

- (1) this device may not cause harmful interference, and
- (2) this device must accept any interference received, including interference that may cause undesired operation.