
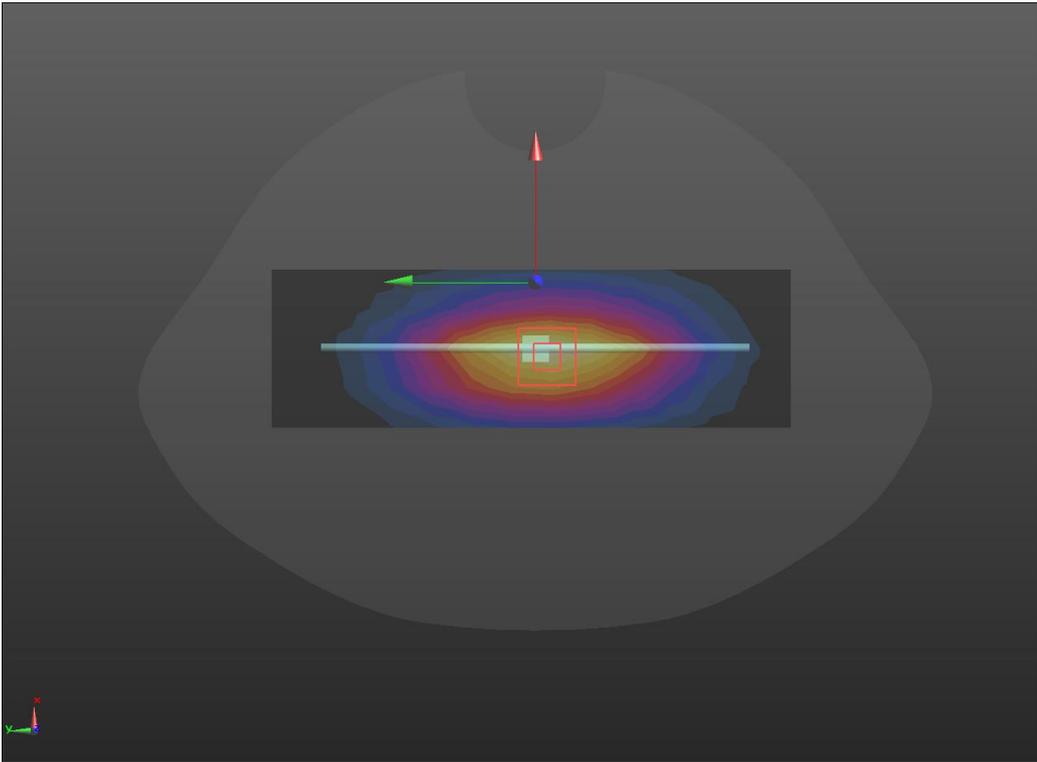
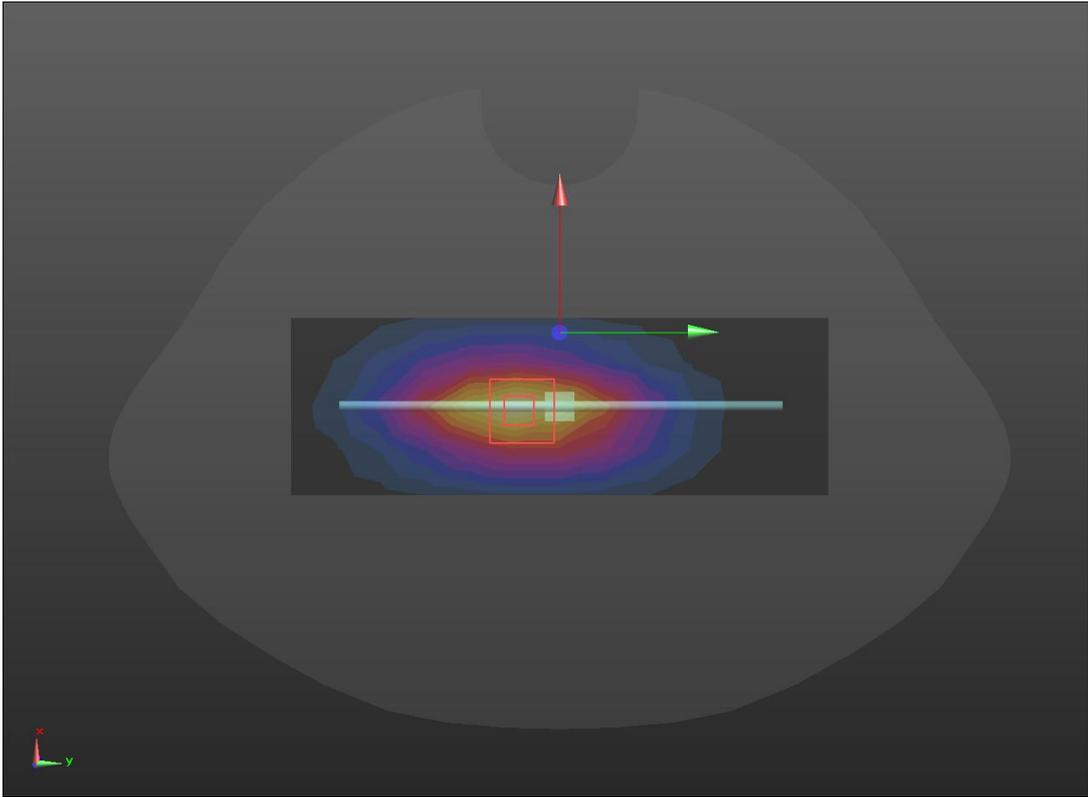


System check	750MHz(2024/1/4)
<p>Communication System: UID 0, CW (0); Frequency: 750 MHz; Duty Cycle: 1:1 Medium parameters used: $f = 750 \text{ MHz}$; $\sigma = 0.867 \text{ S/m}$; $\epsilon_r = 41.935$; $\rho = 1000 \text{ kg/m}^3$ Phantom section: Flat Section</p> <p>DASY5 Configuration:</p> <ul style="list-style-type: none"> Probe: EX3DV4 - SN3708; ConvF(9.34, 9.34, 9.34); Calibrated: 10/30/2023; Sensor-Surface: 1.4mm (Mechanical Surface Detection) Electronics: DAE4 Sn546; Calibrated: 9/14/2023 Phantom: Twin-SAM 1559; Type: QD 000 P40 CD; Serial: 1559 Measurement SW: DASY52, Version 52.10 (4); SEMCAD X Version 14.6.14 (7483) <p>750/Dipole 750MHz/Area Scan (5x15x1): Measurement grid: $dx=15\text{mm}$, $dy=15\text{mm}$ Maximum value of SAR (measured) = 2.68 W/kg</p> <p>750/Dipole 750MHz/Zoom Scan (5x5x7)/Cube 0: Measurement grid: $dx=8\text{mm}$, $dy=8\text{mm}$, $dz=5\text{mm}$ Reference Value = 58.93 V/m; Power Drift = -0.15 dB Peak SAR (extrapolated) = 3.04 W/kg SAR(1 g) = 2.02 W/kg; SAR(10 g) = 1.33 W/kg Maximum value of SAR (measured) = 2.69 W/kg</p> 	

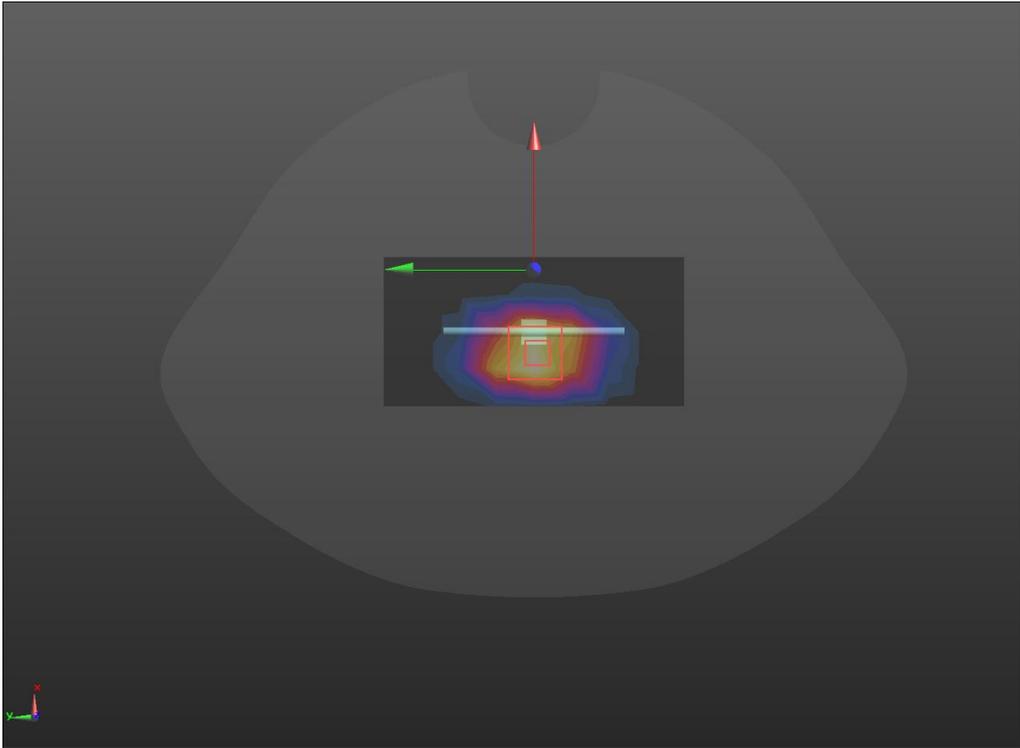
SRTC performed system check by using 250mw at antenna port

System check	835MHz(2024/1/4)
<p>Communication System: UID 0, CW (0); Frequency: 835 MHz; Duty Cycle: 1:1 Medium parameters used (interpolated): $f = 835 \text{ MHz}$; $\sigma = 0.902 \text{ S/m}$; $\epsilon_r = 42.639$; $\rho = 1000 \text{ kg/m}^3$ Phantom section: Flat Section</p> <p>DASY5 Configuration:</p> <ul style="list-style-type: none"> Probe: EX3DV4 - SN3708; ConvF(9.23, 9.23, 9.23); Calibrated: 10/30/2023; Sensor-Surface: 1.4mm (Mechanical Surface Detection) Electronics: DAE4 Sn546; Calibrated: 9/14/2023 Phantom: Twin-SAM 1559; Type: QD 000 P40 CD; Serial: 1559 Measurement SW: DASY52, Version 52.10 (4); SEMCAD X Version 14.6.14 (7483) <p>D835/Dipole 835MHz/Area Scan (5x14x1): Measurement grid: dx=15mm, dy=15mm Maximum value of SAR (measured) = 3.22 W/kg</p> <p>D835/Dipole 835MHz/Zoom Scan (5x5x7)/Cube 0: Measurement grid: dx=8mm, dy=8mm, dz=5mm Reference Value = 62.50 V/m; Power Drift = 0.05 dB Peak SAR (extrapolated) = 3.75 W/kg SAR(1 g) = 2.48 W/kg; SAR(10 g) = 1.62 W/kg Maximum value of SAR (measured) = 3.33 W/kg</p> 	

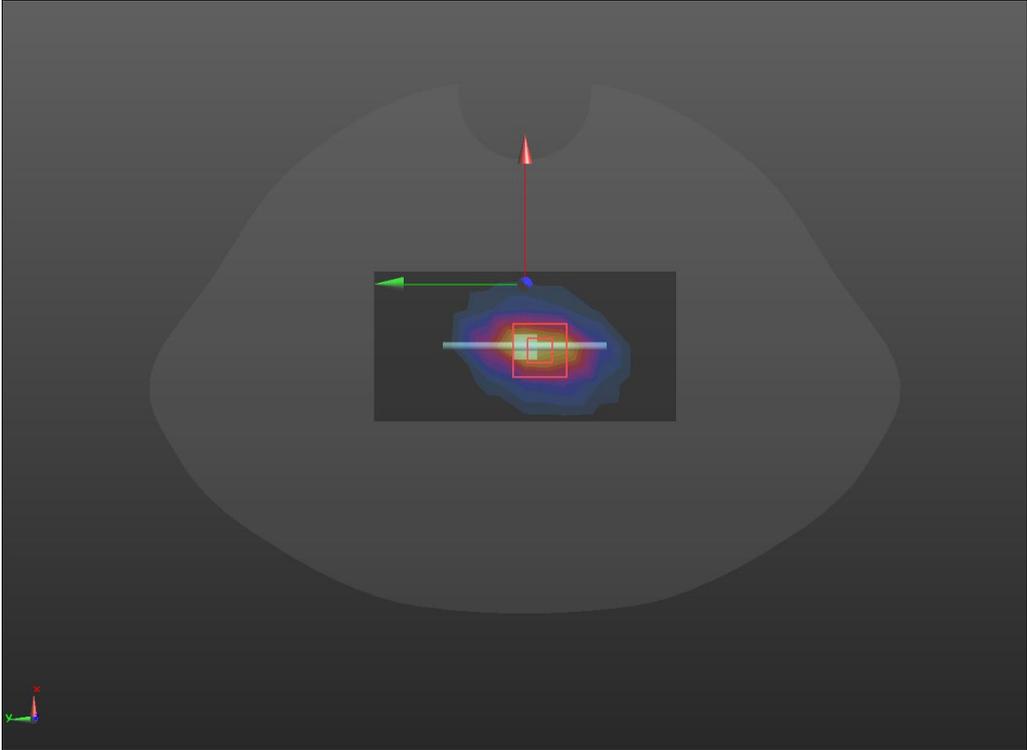
SRTC performed system check by using 250mw at antenna port

System check	900MHz(2024/1/4)
<p>Communication System: UID 0, CW (0); Frequency: 900 MHz; Duty Cycle: 1:1 Medium parameters used: $f = 900 \text{ MHz}$; $\sigma = 0.992 \text{ S/m}$; $\epsilon_r = 43.018$; $\rho = 1000 \text{ kg/m}^3$ Phantom section: Flat Section</p> <p>DASY5 Configuration:</p> <ul style="list-style-type: none"> • Probe: EX3DV4 - SN3708; ConvF(9.22, 9.22, 9.22); Calibrated: 10/30/2023; • Sensor-Surface: 1.4mm (Mechanical Surface Detection) • Electronics: DAE4 Sn546; Calibrated: 9/14/2023 • Phantom: Twin-SAM 1559; Type: QD 000 P40 CD; Serial: 1559 • Measurement SW: DASY52, Version 52.10 (4); SEMCAD X Version 14.6.14 (7483) <p>D900/Dipole 900MHz/Area Scan (5x13x1): Measurement grid: dx=15mm, dy=15mm Maximum value of SAR (measured) = 5.80 W/kg</p> <p>D900/Dipole 900MHz/Zoom Scan (5x5x7)/Cube 0: Measurement grid: dx=8mm, dy=8mm, dz=5mm Reference Value = 76.48 V/m; Power Drift = 0.05 dB Peak SAR (extrapolated) = 7.06 W/kg SAR(1 g) = 2.86 W/kg; SAR(10 g) = 1.86 W/kg Maximum value of SAR (measured) = 5.87 W/kg</p> 	

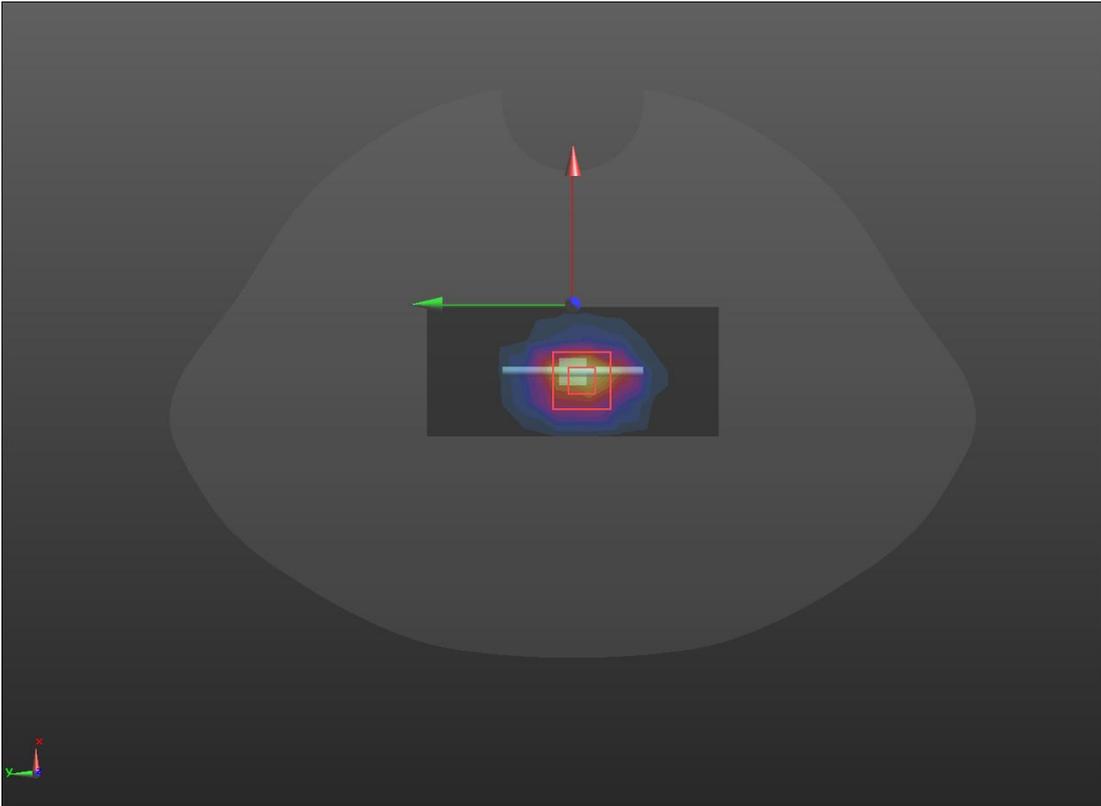
SRTC performed system check by using 250mw at antenna port

System check	1800MHz(2024/1/8)
<p>Communication System: UID 0, CW (0); Frequency: 1800 MHz; Duty Cycle: 1:1 Medium parameters used: $f = 1800 \text{ MHz}$; $\sigma = 1.419 \text{ S/m}$; $\epsilon_r = 39.083$; $\rho = 1000 \text{ kg/m}^3$ Phantom section: Flat Section</p> <p>DASY5 Configuration:</p> <ul style="list-style-type: none"> Probe: EX3DV4 - SN3708; ConvF(8.13, 8.13, 8.13); Calibrated: 10/30/2023; Sensor-Surface: 1.4mm (Mechanical Surface Detection) Electronics: DAE4 Sn546; Calibrated: 9/14/2023 Phantom: Twin-SAM 1559; Type: QD 000 P40 CD; Serial: 1559 Measurement SW: DASY52, Version 52.10 (4); SEMCAD X Version 14.6.14 (7483) <p>D1800/Dipole 1800MHz/Area Scan (5x9x1): Measurement grid: dx=15mm, dy=15mm Maximum value of SAR (measured) = 9.81 W/kg</p> <p>D1800/Dipole 1800MHz/Zoom Scan (5x5x7)/Cube 0: Measurement grid: dx=8mm, dy=8mm, dz=5mm Reference Value = 83.70 V/m; Power Drift = 0.13 dB Peak SAR (extrapolated) = 16.0 W/kg SAR(1 g) = 9.74 W/kg; SAR(10 g) = 4.87 W/kg Maximum value of SAR (measured) = 13.4 W/kg</p> 	

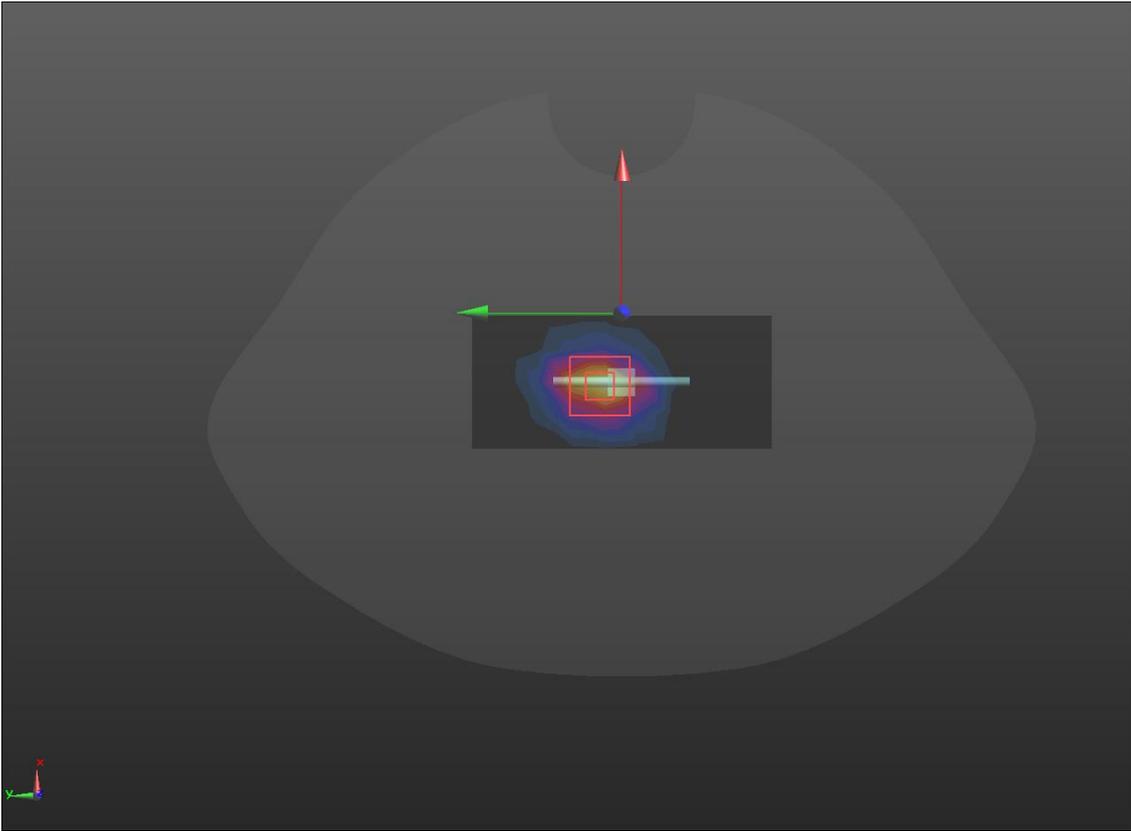
SRTC performed system check by using 250mw at antenna port

System check	2000MHz(2024/1/8)
<p>Communication System: UID 0, CW (0); Frequency: 2000 MHz; Duty Cycle: 1:1 Medium parameters used: $f = 2000 \text{ MHz}$; $\sigma = 1.47 \text{ S/m}$; $\epsilon_r = 40.135$; $\rho = 1000 \text{ kg/m}^3$ Phantom section: Flat Section</p> <p>DASY5 Configuration:</p> <ul style="list-style-type: none"> Probe: EX3DV4 - SN3708; ConvF(7.92, 7.92, 7.92); Calibrated: 10/30/2023; Sensor-Surface: 1.4mm (Mechanical Surface Detection) Electronics: DAE4 Sn546; Calibrated: 9/14/2023 Phantom: Twin-SAM 1559; Type: QD 000 P40 CD; Serial: 1559 Measurement SW: DASY52, Version 52.10 (4); SEMCAD X Version 14.6.14 (7483) <p>D2000/Dipole 2000MHz/Area Scan (5x9x1): Measurement grid: dx=15mm, dy=15mm Maximum value of SAR (measured) = 14.4 W/kg</p> <p>D2000/Dipole 2000MHz/Zoom Scan (5x5x7)/Cube 0: Measurement grid: dx=8mm, dy=8mm, dz=5mm Reference Value = 105.4 V/m; Power Drift = 0.04 dB Peak SAR (extrapolated) = 18.3 W/kg SAR(1 g) = 9.73 W/kg; SAR(10 g) = 4.95 W/kg Maximum value of SAR (measured) = 15.4 W/kg</p> 	


SRTC performed system check by using 250mw at antenna port

System check	2450MHz(2024/1/8)
<p>Communication System: UID 0, CW (0); Frequency: 2450 MHz; Duty Cycle: 1:1 Medium parameters used: $f = 2450$ MHz; $\sigma = 1.89$ S/m; $\epsilon_r = 40.7$; $\rho = 1000$ kg/m³ Phantom section: Flat Section</p> <p>DASY5 Configuration:</p> <ul style="list-style-type: none"> • Probe: EX3DV4 - SN3708; ConvF(7.58, 7.58, 7.58); Calibrated: 10/30/2023; • Sensor-Surface: 1.4mm (Mechanical Surface Detection) • Electronics: DAE4 Sn546; Calibrated: 9/14/2023 • Phantom: Twin-SAM 1559; Type: QD 000 P40 CD; Serial: 1559 • Measurement SW: DASY52, Version 52.10 (4); SEMCAD X Version 14.6.14 (7483) <p>D2450/Dipole 2450MHz/Area Scan (5x10x1): Measurement grid: dx=12mm, dy=12mm Maximum value of SAR (measured) = 19.7 W/kg</p> <p>D2450/Dipole 2450MHz/Zoom Scan (5x5x7)/Cube 0: Measurement grid: dx=8mm, dy=8mm, dz=5mm Reference Value = 106.7 V/m; Power Drift = 0.20 dB Peak SAR (extrapolated) = 26.2 W/kg SAR(1 g) = 12.9 W/kg; SAR(10 g) = 6.07 W/kg Maximum value of SAR (measured) = 21.2 W/kg</p> 	


SRTC performed system check by using 250mw at antenna port

System check	2600MHz(2024/1/8)
<p>Communication System: UID 0, CW (0); Frequency: 2600 MHz; Duty Cycle: 1:1 Medium parameters used: $f = 2600$ MHz; $\sigma = 1.95$ S/m; $\epsilon_r = 38.12$; $\rho = 1000$ kg/m³ Phantom section: Flat Section</p> <p>DASY5 Configuration:</p> <ul style="list-style-type: none"> • Probe: EX3DV4 - SN3708; ConvF(7.43, 7.43, 7.43); Calibrated: 10/30/2023; • Sensor-Surface: 1.4mm (Mechanical Surface Detection) • Electronics: DAE4 Sn546; Calibrated: 9/14/2023 • Phantom: Twin-SAM 1559; Type: QD 000 P40 CD; Serial: 1559 • Measurement SW: DASY52, Version 52.10 (4); SEMCAD X Version 14.6.14 (7483) <p>2600/Dipole 2600MHz/Area Scan (5x10x1): Measurement grid: dx=12mm, dy=12mm Maximum value of SAR (measured) = 21.5 W/kg</p> <p>2600/Dipole 2600MHz/Zoom Scan (5x5x7)/Cube 0: Measurement grid: dx=8mm, dy=8mm, dz=5mm Reference Value = 102.2 V/m; Power Drift = 0.19 dB Peak SAR (extrapolated) = 29.5 W/kg SAR(1 g) = 13.8 W/kg; SAR(10 g) = 6.21 W/kg Maximum value of SAR (measured) = 23.2 W/kg</p> 	

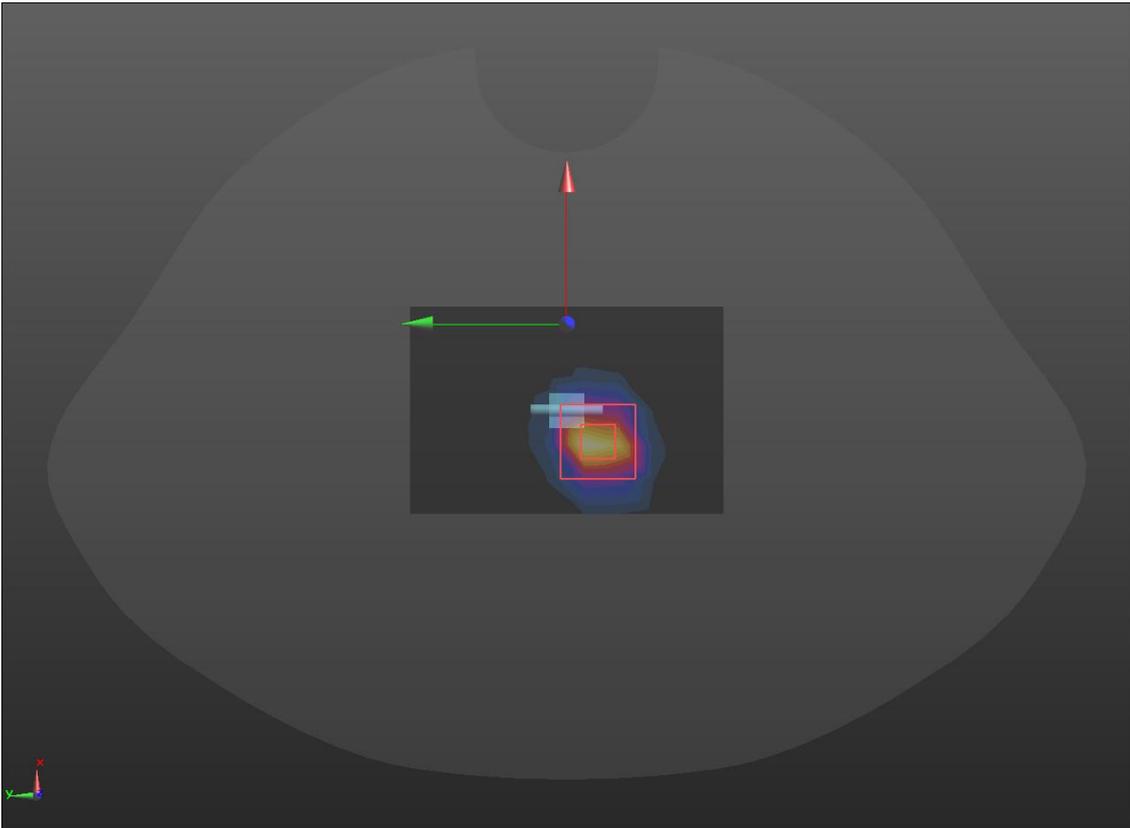
SRTC performed system check by using 250mw at antenna port

System check	5200MHz(2024/1/11)
<p>Communication System: UID 0, CW (0); Frequency: 5200 MHz; Duty Cycle: 1:1 Medium parameters used: $f = 5200$ MHz; $\sigma = 4.56$ S/m; $\epsilon_r = 37.36$; $\rho = 1000$ kg/m³ Phantom section: Flat Section</p> <p>DASY5 Configuration:</p> <ul style="list-style-type: none"> • Probe: EX3DV4 - SN3708; ConvF(5.69, 5.69, 5.69); Calibrated: 10/30/2023; • Sensor-Surface: 1.4mm (Mechanical Surface Detection) • Electronics: DAE4 Sn546; Calibrated: 9/14/2023 • Phantom: Twin-SAM 1559; Type: QD 000 P40 CD; Serial: 1559 • Measurement SW: DASY52, Version 52.10 (4); SEMCAD X Version 14.6.14 (7483) <p>D5G/D5200 SYSTEM CHECK1/Area Scan (7x10x1): Measurement grid: dx=10mm, dy=10mm Maximum value of SAR (measured) = 13.9 W/kg</p> <p>D5G/D5200 SYSTEM CHECK1/Zoom Scan (7x7x12)/Cube 0: Measurement grid: dx=4mm, dy=4mm, dz=2mm Reference Value = 53.80 V/m; Power Drift = 0.14 dB Peak SAR (extrapolated) = 29.4 W/kg SAR(1 g) = 7.37 W/kg; SAR(10 g) = 2.16 W/kg Maximum value of SAR (measured) = 18.2 W/kg</p> 	


SRTC performed system check by using 100mw at antenna port

System check	5300MHz(2024/1/11)
<p>Communication System: UID 0, CW (0); Frequency: 5300 MHz; Duty Cycle: 1:1 Medium parameters used: $f = 5300$ MHz; $\sigma = 4.77$ S/m; $\epsilon_r = 37.64$; $\rho = 1000$ kg/m³ Phantom section: Flat Section</p> <p>DASY5 Configuration:</p> <ul style="list-style-type: none"> Probe: EX3DV4 - SN3708; ConvF(5.57, 5.57, 5.57); Calibrated: 10/30/2023; Sensor-Surface: 1.4mm (Mechanical Surface Detection) Electronics: DAE4 Sn546; Calibrated: 9/14/2023 Phantom: Twin-SAM 1559; Type: QD 000 P40 CD; Serial: 1559 Measurement SW: DASY52, Version 52.10 (4); SEMCAD X Version 14.6.14 (7483) <p>D5G/D5300 SYSTEM CHECK/Area Scan (7x9x1): Measurement grid: dx=10mm, dy=10mm Maximum value of SAR (measured) = 12.6 W/kg</p> <p>D5G/D5300 SYSTEM CHECK/Zoom Scan (7x7x12)/Cube 0: Measurement grid: dx=4mm, dy=4mm, dz=2mm Reference Value = 47.01 V/m; Power Drift = 0.13 dB Peak SAR (extrapolated) = 31.0 W/kg SAR(1 g) = 7.71 W/kg; SAR(10 g) = 2.24 W/kg Maximum value of SAR (measured) = 19.0 W/kg</p> 	

SRTC performed system check by using 100mw at antenna port


System check	5600MHz(2024/1/15)
<p>Communication System: UID 0, CW (0); Frequency: 5600 MHz; Duty Cycle: 1:1 Medium parameters used: $f = 5600$ MHz; $\sigma = 5.3$ S/m; $\epsilon_r = 33.92$; $\rho = 1000$ kg/m³ Phantom section: Flat Section</p> <p>DASY5 Configuration:</p> <ul style="list-style-type: none"> • Probe: EX3DV4 - SN3708; ConvF(5.00, 5.00, 5.00); Calibrated: 10/30/2023; • Sensor-Surface: 1.4mm (Mechanical Surface Detection) • Electronics: DAE4 Sn546; Calibrated: 9/14/2023 • Phantom: Twin-SAM 1559; Type: QD 000 P40 CD; Serial: 1559 • Measurement SW: DASY52, Version 52.10 (4); SEMCAD X Version 14.6.14 (7483) <p>D5G/D5600 SYSTEM CHECK/Area Scan (7x10x1): Measurement grid: dx=10mm, dy=10mm Maximum value of SAR (measured) = 15.3 W/kg</p> <p>D5G/D5600 SYSTEM CHECK/Zoom Scan (7x7x12)/Cube 0: Measurement grid: dx=4mm, dy=4mm, dz=2mm Reference Value = 36.06 V/m; Power Drift = -0.17 dB Peak SAR (extrapolated) = 31.9 W/kg SAR(1 g) = 7.37 W/kg; SAR(10 g) = 2.19 W/kg Maximum value of SAR (measured) = 18.5 W/kg</p> 	

SRTC performed system check by using 100mw at antenna port

System check	5800MHz(2024/1/15)
<p>Communication System: UID 0, CW (0); Frequency: 5800 MHz; Duty Cycle: 1:1 Medium parameters used: $f = 5800$ MHz; $\sigma = 5.24$ S/m; $\epsilon_r = 35.35$; $\rho = 1000$ kg/m³ Phantom section: Flat Section</p> <p>DASY5 Configuration:</p> <ul style="list-style-type: none"> Probe: EX3DV4 - SN3708; ConvF(5.21, 5.21, 5.21); Calibrated: 10/30/2023; Sensor-Surface: 1.4mm (Mechanical Surface Detection) Electronics: DAE4 Sn546; Calibrated: 9/14/2023 Phantom: Twin-SAM 1559; Type: QD 000 P40 CD; Serial: 1559 Measurement SW: DASY52, Version 52.10 (4); SEMCAD X Version 14.6.14 (7483) <p>D5G/D5800 SYSTEM CHECK/Area Scan 2 (7x10x1): Measurement grid: dx=10mm, dy=10mm Maximum value of SAR (measured) = 18.3 W/kg</p> <p>D5G/D5800 SYSTEM CHECK/Zoom Scan (7x7x12)/Cube 0: Measurement grid: dx=4mm, dy=4mm, dz=2mm Reference Value = 47.41 V/m; Power Drift = 0.17 dB Peak SAR (extrapolated) = 36.5 W/kg SAR(1 g) = 7.96 W/kg; SAR(10 g) = 2.14 W/kg Maximum value of SAR (measured) = 20.6 W/kg</p> 	

SRTC performed system check by using 100mw at antenna port

GSM 850

Hotspot	Back(2024/1/4)
<p>Communication System: UID 10021 - DAC, GSM-FDD (TDMA, GMSK); Frequency: 836.6 MHz; Duty Cycle: 1:8 Medium parameters used (interpolated): $f = 836.6$ MHz; $\sigma = 0.905$ S/m; $\epsilon_r = 41.528$; $\rho = 1000$ kg/m³ Phantom section: Flat Section</p> <p>DASY5 Configuration:</p> <ul style="list-style-type: none"> Probe: EX3DV4 - SN3708; ConvF(9.23, 9.23, 9.23) @ 836.6 MHz; Calibrated: 10/30/2023 Sensor-Surface: 1.4mm (Mechanical Surface Detection) Electronics: DAE4 Sn546; Calibrated: 9/14/2023 Phantom: Twin-SAM 1559; Type: QD 000 P40 CD; Serial: 1559 Measurement SW: DASY52, Version 52.10 (4); SEMCAD X Version 14.6.14 (7483) <p>Back/GSM 850/Area Scan (8x8x1): Measurement grid: dx=15mm, dy=15mm Maximum value of SAR (measured) = 0.671 W/kg</p> <p>Back/GSM 850/Zoom Scan (5x5x7)/Cube 0: Measurement grid: dx=8mm, dy=8mm, dz=5mm Reference Value = 12.07 V/m; Power Drift = 0.05 dB Peak SAR (extrapolated) = 0.838 W/kg SAR(1 g) = 0.402 W/kg; SAR(10 g) = 0.245 W/kg Smallest distance from peaks to all points 3 dB below = 15.1 mm Ratio of SAR at M2 to SAR at M1 = 59.5% Maximum value of SAR (measured) = 0.724 W/kg</p> 	

GSM 1900


Hotspot

Bottom(2024/1/8)


Communication System: UID 10021 - DAC, GSM-FDD (TDMA, GMSK); Frequency: 1880 MHz; Duty Cycle: 1:8
 Medium parameters used (interpolated): $f = 1880$ MHz; $\sigma = 1.4$ S/m; $\epsilon_r = 40$; $\rho = 1000$ kg/m³
 Phantom section: Flat Section

DASY5 Configuration:

- Probe: EX3DV4 - SN3708; ConvF(8.41, 8.41, 8.41) @ 1880 MHz; Calibrated: 10/30/2023
 - Sensor-Surface: 1.4mm (Mechanical Surface Detection)
 - Electronics: DAE4 Sn546; Calibrated: 9/14/2023
 - Phantom: Twin-SAM 1559; Type: QD 000 P40 CD; Serial: 1559
 - Measurement SW: DASY52, Version 52.10 (4); SEMCAD X Version 14.6.14 (7483)
- Bottom/GSM 1900/Area Scan (5x8x1):** Measurement grid: dx=15mm, dy=15mm
 Maximum value of SAR (measured) = 0.533 W/kg
- Bottom/GSM 1900/Zoom Scan (5x5x7)/Cube 0:** Measurement grid: dx=8mm, dy=8mm, dz=5mm
 Reference Value = 19.80 V/m; Power Drift = -0.10 dB
 Peak SAR (extrapolated) = 0.705 W/kg
SAR(1 g) = 0.405 W/kg; SAR(10 g) = 0.225 W/kg
 Smallest distance from peaks to all points 3 dB below = 11.2 mm
 Ratio of SAR at M2 to SAR at M1 = 58.5%
 Maximum value of SAR (measured) = 0.597 W/kg



WCDMA II

Hotspot	Bottom(2024/1/8)
<p>Communication System: UID 10011 - CAB, UMTS-FDD (WCDMA); Frequency: 1880 MHz; Duty Cycle: 1:1 Medium parameters used (interpolated): $f = 1880$ MHz; $\sigma = 1.4$ S/m; $\epsilon_r = 40$; $\rho = 1000$ kg/m³ Phantom section: Flat Section</p> <p>DASY5 Configuration:</p> <ul style="list-style-type: none"> • Probe: EX3DV4 - SN3708; ConvF(8.41, 8.41, 8.41) @ 1880 MHz; Calibrated: 10/30/2023 • Sensor-Surface: 1.4mm (Mechanical Surface Detection) • Electronics: DAE4 Sn546; Calibrated: 9/14/2023 • Phantom: Twin-SAM 1559; Type: QD 000 P40 CD; Serial: 1559 • Measurement SW: DASY52, Version 52.10 (4); SEMCAD X Version 14.6.14 (7483) <p>Bottom/WCDMA II/Area Scan (5x8x1): Measurement grid: dx=15mm, dy=15mm Maximum value of SAR (measured) = 0.717 W/kg</p> <p>Bottom/WCDMA II/Zoom Scan (5x5x7)/Cube 0: Measurement grid: dx=8mm, dy=8mm, dz=5mm Reference Value = 21.79 V/m; Power Drift = -0.00 dB Peak SAR (extrapolated) = 0.918 W/kg SAR(1 g) = 0.505 W/kg; SAR(10 g) = 0.282 W/kg Smallest distance from peaks to all points 3 dB below = 11.2 mm Ratio of SAR at M2 to SAR at M1 = 59.3% Maximum value of SAR (measured) = 0.760 W/kg</p> 	

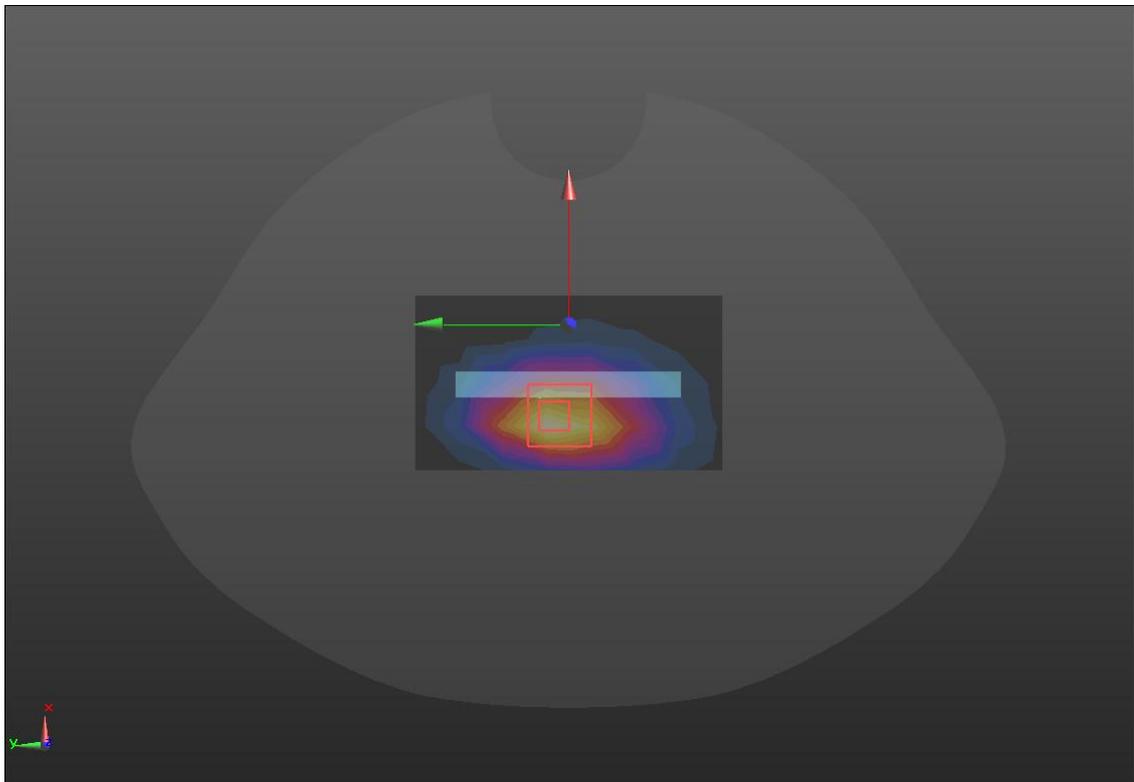
WCDMA IV

Hotspot	Bottom(2024/1/8)
---------	------------------

Communication System: UID 10011 - CAB, UMTS-FDD (WCDMA); Frequency: 1732.6 MHz; Duty Cycle: 1:1
 Medium parameters used (interpolated): $f = 1732.6$ MHz; $\sigma = 1.376$ S/m; $\epsilon_r = 40.07$; $\rho = 1000$ kg/m³
 Phantom section: Flat Section

DASY5 Configuration:

- Probe: EX3DV4 - SN3708; ConvF(8.38, 8.38, 8.38) @ 1732.6 MHz; Calibrated: 10/30/2023
 - Sensor-Surface: 1.4mm (Mechanical Surface Detection)
 - Electronics: DAE4 Sn546; Calibrated: 9/14/2023
 - Phantom: Twin-SAM 1559; Type: QD 000 P40 CD; Serial: 1559
 - Measurement SW: DASY52, Version 52.10 (4); SEMCAD X Version 14.6.14 (7483)
- Bottom/WCDMA IV/Area Scan (5x8x1):** Measurement grid: dx=15mm, dy=15mm
 Maximum value of SAR (measured) = 0.851 W/kg
- Bottom/WCDMA IV/Zoom Scan (5x5x7)/Cube 0:** Measurement grid: dx=8mm, dy=8mm, dz=5mm
 Reference Value = 23.76 V/m; Power Drift = 0.06 dB
 Peak SAR (extrapolated) = 1.09 W/kg
SAR(1 g) = 0.582 W/kg; SAR(10 g) = 0.332 W/kg
 Smallest distance from peaks to all points 3 dB below = 11.3 mm
 Ratio of SAR at M2 to SAR at M1 = 59.9%
 Maximum value of SAR (measured) = 0.900 W/kg



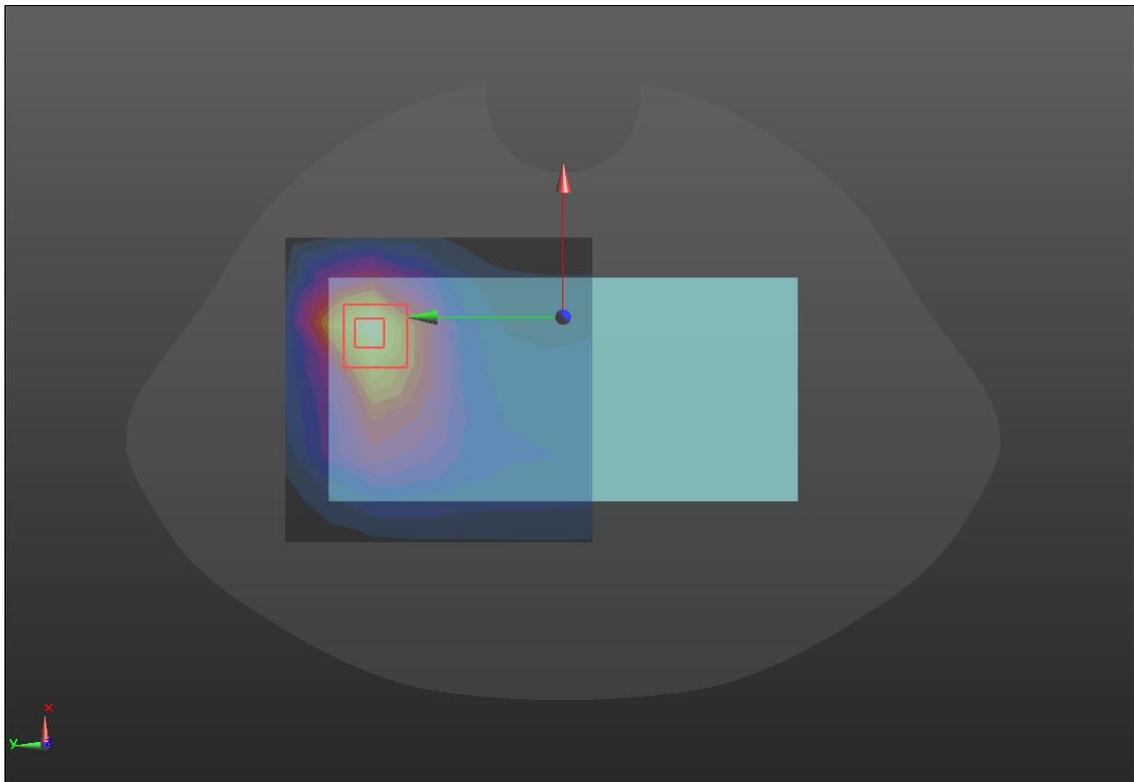
WCDMA V

Hotspot	Back(2024/1/4)
---------	----------------

Communication System: UID 10011 - CAB, UMTS-FDD (WCDMA); Frequency: 836.6 MHz; Duty Cycle: 1:1
 Medium parameters used (interpolated): $f = 836.6$ MHz; $\sigma = 0.905$ S/m; $\epsilon_r = 41.528$; $\rho = 1000$ kg/m³
 Phantom section: Flat Section

DASY5 Configuration:

- Probe: EX3DV4 - SN3708; ConvF(9.23, 9.23, 9.23) @ 836.6 MHz; Calibrated: 10/30/2023
 - Sensor-Surface: 1.4mm (Mechanical Surface Detection)
 - Electronics: DAE4 Sn546; Calibrated: 9/14/2023
 - Phantom: Twin-SAM 1559; Type: QD 000 P40 CD; Serial: 1559
 - Measurement SW: DASY52, Version 52.10 (4); SEMCAD X Version 14.6.14 (7483)
- Back/WCDMA V/Area Scan (8x8x1):** Measurement grid: dx=15mm, dy=15mm
 Maximum value of SAR (measured) = 0.723 W/kg
- Back/WCDMA V/Zoom Scan (5x5x7)/Cube 0:** Measurement grid: dx=8mm, dy=8mm, dz=5mm
 Reference Value = 12.78 V/m; Power Drift = -0.15 dB
 Peak SAR (extrapolated) = 0.849 W/kg
SAR(1 g) = 0.421 W/kg; SAR(10 g) = 0.256 W/kg
 Smallest distance from peaks to all points 3 dB below = 14.8 mm
 Ratio of SAR at M2 to SAR at M1 = 60%
 Maximum value of SAR (measured) = 0.736 W/kg



LTE Band 2


Hotspot

Bottom(2024/1/8)


Communication System: UID 10169 - CAE, LTE-FDD (SC-FDMA, 1 RB, 20 MHz, QPSK);
 Frequency: 1880 MHz; Duty Cycle: 1:1
 Medium parameters used (interpolated): $f = 1880$ MHz; $\sigma = 1.4$ S/m; $\epsilon_r = 40$; $\rho = 1000$ kg/m³
 Phantom section: Flat Section

DASY5 Configuration:


- Probe: EX3DV4 - SN3708; ConvF(8.41, 8.41, 8.41) @ 1880 MHz; Calibrated: 10/30/2023
 - Sensor-Surface: 1.4mm (Mechanical Surface Detection)
 - Electronics: DAE4 Sn546; Calibrated: 9/14/2023
 - Phantom: Twin-SAM 1559; Type: QD 000 P40 CD; Serial: 1559
 - Measurement SW: DASY52, Version 52.10 (4); SEMCAD X Version 14.6.14 (7483)
- Bottom/LTE B2/Area Scan (5x8x1):** Measurement grid: dx=15mm, dy=15mm
 Maximum value of SAR (measured) = 0.740 W/kg
- Bottom/LTE B2/Zoom Scan (5x5x7)/Cube 0:** Measurement grid: dx=8mm, dy=8mm, dz=5mm
 Reference Value = 21.95 V/m; Power Drift = -0.13 dB
 Peak SAR (extrapolated) = 0.882 W/kg
SAR(1 g) = 0.507 W/kg; SAR(10 g) = 0.282 W/kg
 Smallest distance from peaks to all points 3 dB below = 11.2 mm
 Ratio of SAR at M2 to SAR at M1 = 59%
 Maximum value of SAR (measured) = 0.730 W/kg



LTE Band 4

Hotspot	Bottom(2024/1/8)
<p>Communication System: UID 10169 - CAE, LTE-FDD (SC-FDMA, 1 RB, 20 MHz, QPSK); Frequency: 1732.5 MHz; Duty Cycle: 1:1 Medium parameters used (interpolated): $f = 1732.5$ MHz; $\sigma = 1.375$ S/m; $\epsilon_r = 40.07$; $\rho = 1000$ kg/m³ Phantom section: Flat Section</p> <p>DASY5 Configuration:</p> <ul style="list-style-type: none"> Probe: EX3DV4 - SN3708; ConvF(8.38, 8.38, 8.38) @ 1732.5 MHz; Calibrated: 10/30/2023 Sensor-Surface: 1.4mm (Mechanical Surface Detection) Electronics: DAE4 Sn546; Calibrated: 9/14/2023 Phantom: Twin-SAM 1559; Type: QD 000 P40 CD; Serial: 1559 Measurement SW: DASY52, Version 52.10 (4); SEMCAD X Version 14.6.14 (7483) <p>Bottom/LTE B4/Area Scan (5x8x1): Measurement grid: dx=15mm, dy=15mm Maximum value of SAR (measured) = 0.737 W/kg</p> <p>Bottom/LTE B4/Zoom Scan (5x5x7)/Cube 0: Measurement grid: dx=8mm, dy=8mm, dz=5mm Reference Value = 22.07 V/m; Power Drift = -0.02 dB Peak SAR (extrapolated) = 0.939 W/kg SAR(1 g) = 0.522 W/kg; SAR(10 g) = 0.294 W/kg Smallest distance from peaks to all points 3 dB below = 11.6 mm Ratio of SAR at M2 to SAR at M1 = 59.3% Maximum value of SAR (measured) = 0.788 W/kg</p> 	

LTE Band 5

Hotspot	Back(2024/1/4)
<p>Communication System: UID 10175 - CAG, LTE-FDD (SC-FDMA, 1 RB, 10 MHz, QPSK); Frequency: 836.5 MHz;Duty Cycle: 1:1 Medium parameters used (interpolated): $f = 836.5$ MHz; $\sigma = 0.905$ S/m; $\epsilon_r = 41.528$; $\rho = 1000$ kg/m³ Phantom section: Flat Section</p> <p>DASY5 Configuration:</p> <ul style="list-style-type: none"> Probe: EX3DV4 - SN3708; ConvF(9.23, 9.23, 9.23) @ 836.5 MHz; Calibrated: 10/30/2023 Sensor-Surface: 1.4mm (Mechanical Surface Detection) Electronics: DAE4 Sn546; Calibrated: 9/14/2023 Phantom: Twin-SAM 1559; Type: QD 000 P40 CD; Serial: 1559 Measurement SW: DASY52, Version 52.10 (4); SEMCAD X Version 14.6.14 (7483) <p>Back/LTE B5/Area Scan (8x8x1): Measurement grid: dx=15mm, dy=15mm Maximum value of SAR (measured) = 0.711 W/kg</p> <p>Back/LTE B5/Zoom Scan (5x5x7)/Cube 0: Measurement grid: dx=8mm, dy=8mm, dz=5mm Reference Value = 10.97 V/m; Power Drift = -0.17 dB Peak SAR (extrapolated) = 0.832 W/kg SAR(1 g) = 0.365 W/kg; SAR(10 g) = 0.224 W/kg Smallest distance from peaks to all points 3 dB below = 16 mm Ratio of SAR at M2 to SAR at M1 = 60.5% Maximum value of SAR (measured) = 0.719 W/kg</p> 	

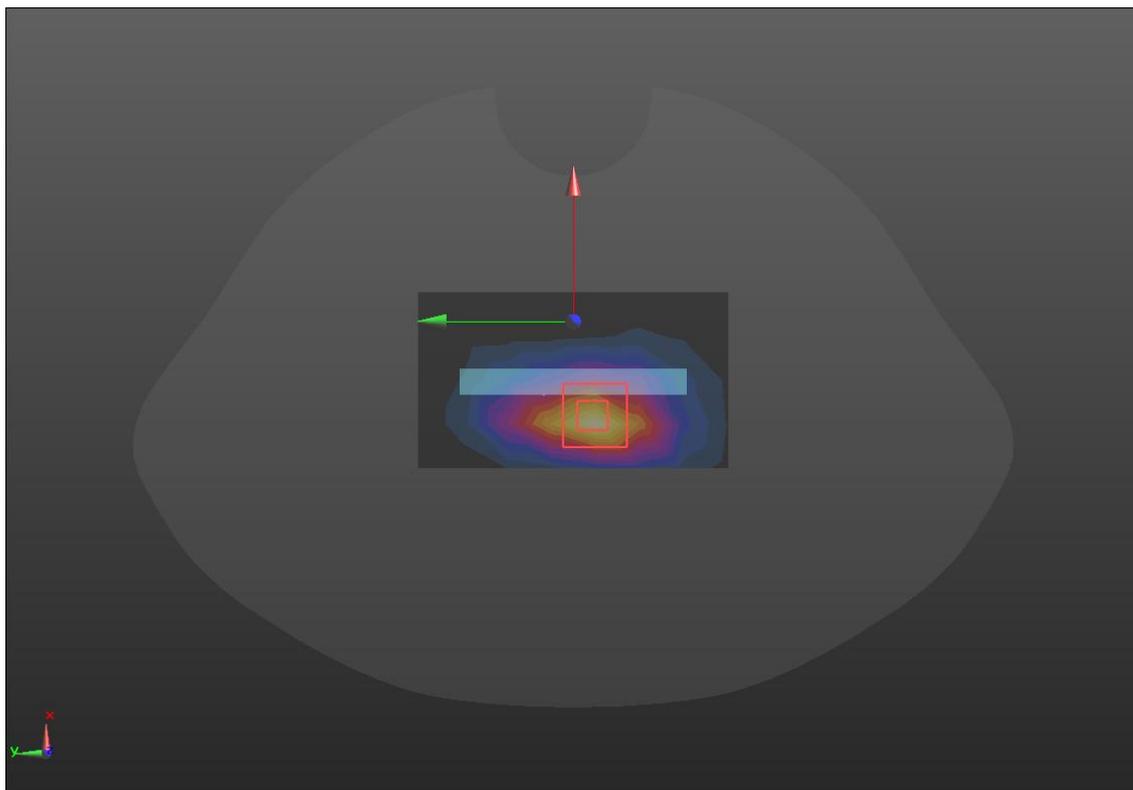
LTE Band 7

Hotspot	Bottom(2024/1/8)
---------	------------------

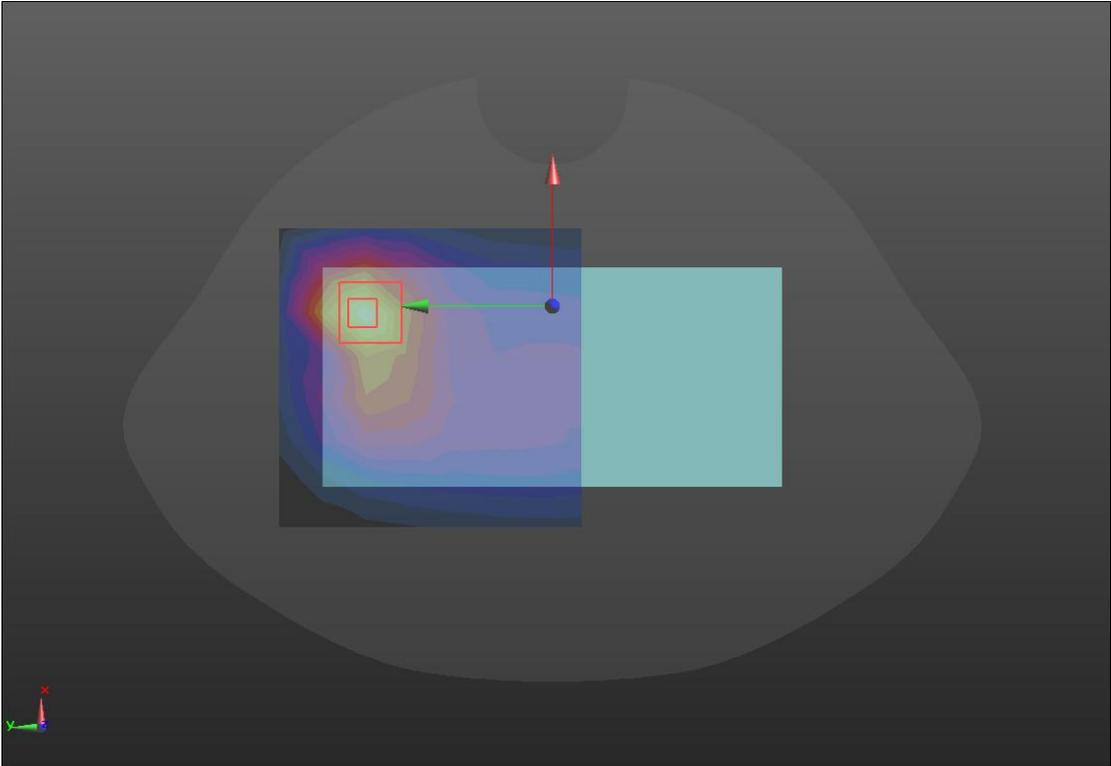
Communication System: UID 10169 - CAE, LTE-FDD (SC-FDMA, 1 RB, 20 MHz, QPSK);
 Frequency: 2535 MHz; Duty Cycle: 1:1
 Medium parameters used (interpolated): $f = 2535$ MHz; $\sigma = 1.888$ S/m; $\epsilon_r = 39.084$; $\rho = 1000$ kg/m³
 Phantom section: Flat Section

DASY5 Configuration:

- Probe: EX3DV4 - SN3708; ConvF(7.43, 7.43, 7.43) @ 2535 MHz; Calibrated: 10/30/2023
 - Sensor-Surface: 1.4mm (Mechanical Surface Detection)
 - Electronics: DAE4 Sn546; Calibrated: 9/14/2023
 - Phantom: Twin-SAM 1559; Type: QD 000 P40 CD; Serial: 1559
 - Measurement SW: DASY52, Version 52.10 (4); SEMCAD X Version 14.6.14 (7483)
- Bottom/LTE B7/Area Scan (5x8x1):** Measurement grid: dx=15mm, dy=15mm
 Maximum value of SAR (measured) = 0.899 W/kg
- Bottom/LTE B7/Zoom Scan (5x5x7)/Cube 0:** Measurement grid: dx=8mm, dy=8mm, dz=5mm
 Reference Value = 19.30 V/m; Power Drift = 0.17 dB
 Peak SAR (extrapolated) = 1.17 W/kg
SAR(1 g) = 0.613 W/kg; SAR(10 g) = 0.308 W/kg
 Smallest distance from peaks to all points 3 dB below = 10.1 mm
 Ratio of SAR at M2 to SAR at M1 = 53.4%
 Maximum value of SAR (measured) = 0.963 W/kg



LTE Band 12

Hotspot	Back(2024/1/4)
<p>Communication System: UID 10175 - CAG, LTE-FDD (SC-FDMA, 1 RB, 10 MHz, QPSK); Frequency: 707.5 MHz; Duty Cycle: 1:1 Medium parameters used (interpolated): $f = 707.5$ MHz; $\sigma = 0.887$ S/m; $\epsilon_r = 42.115$; $\rho = 1000$ kg/m³ Phantom section: Flat Section</p> <p>DASY5 Configuration:</p> <ul style="list-style-type: none"> Probe: EX3DV4 - SN3708; ConvF(9.34, 9.34, 9.34) @ 707.5 MHz; Calibrated: 10/30/2023 Sensor-Surface: 1.4mm (Mechanical Surface Detection) Electronics: DAE4 Sn546; Calibrated: 9/14/2023 Phantom: Twin-SAM 1559; Type: QD 000 P40 CD; Serial: 1559 Measurement SW: DASY52, Version 52.10 (4); SEMCAD X Version 14.6.14 (7483) <p>Back/LTE B12/Area Scan (8x8x1): Measurement grid: dx=15mm, dy=15mm Maximum value of SAR (measured) = 0.297 W/kg</p> <p>Back/LTE B12/Zoom Scan (5x5x7)/Cube 0: Measurement grid: dx=8mm, dy=8mm, dz=5mm Reference Value = 11.37 V/m; Power Drift = 0.04 dB Peak SAR (extrapolated) = 0.357 W/kg SAR(1 g) = 0.145 W/kg; SAR(10 g) = 0.087 W/kg Smallest distance from peaks to all points 3 dB below = 13.6 mm Ratio of SAR at M2 to SAR at M1 = 55.5% Maximum value of SAR (measured) = 0.299 W/kg</p> 	

LTE Band 13

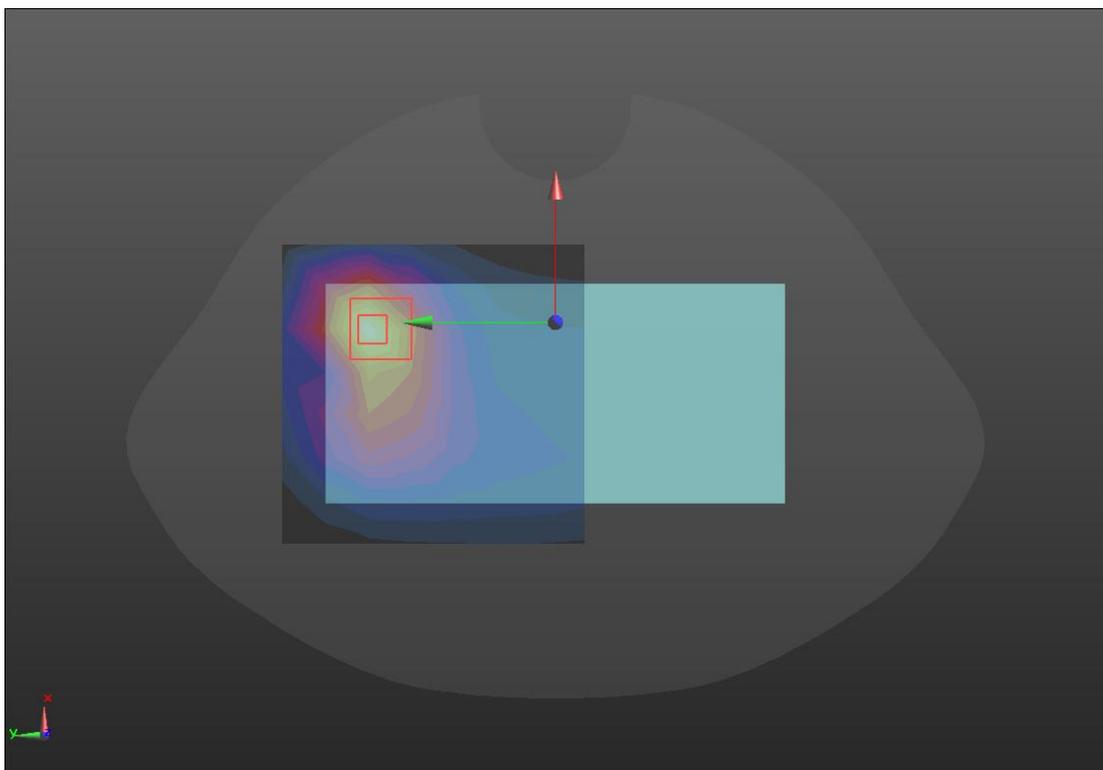
Hotspot

Back(2024/1/4)

Communication System: UID 10175 - CAG, LTE-FDD (SC-FDMA, 1 RB, 10 MHz, QPSK);
 Frequency: 782 MHz; Duty Cycle: 1:1
 Medium parameters used (interpolated): $f = 782 \text{ MHz}$; $\sigma = 0.893 \text{ S/m}$; $\epsilon_r = 41.712$; $\rho = 1000 \text{ kg/m}^3$
 Phantom section: Flat Section

DASY5 Configuration:

- Probe: EX3DV4 - SN3708; ConvF(9.34, 9.34, 9.34) @ 782 MHz; Calibrated: 10/30/2023
 - Sensor-Surface: 1.4mm (Mechanical Surface Detection)
 - Electronics: DAE4 Sn546; Calibrated: 9/14/2023
 - Phantom: Twin-SAM 1559; Type: QD 000 P40 CD; Serial: 1559
 - Measurement SW: DASY52, Version 52.10 (4); SEMCAD X Version 14.6.14 (7483)
- Back/LTE B13/Area Scan (8x8x1):** Measurement grid: dx=15mm, dy=15mm
 Maximum value of SAR (measured) = 0.590 W/kg
- Back/LTE B13/Zoom Scan (5x5x7)/Cube 0:** Measurement grid: dx=8mm, dy=8mm, dz=5mm
 Reference Value = 11.94 V/m; Power Drift = -0.05 dB
 Peak SAR (extrapolated) = 0.691 W/kg
SAR(1 g) = 0.404 W/kg; SAR(10 g) = 0.244 W/kg
 Smallest distance from peaks to all points 3 dB below = 13.6 mm
 Ratio of SAR at M2 to SAR at M1 = 58.4%
 Maximum value of SAR (measured) = 0.590 W/kg



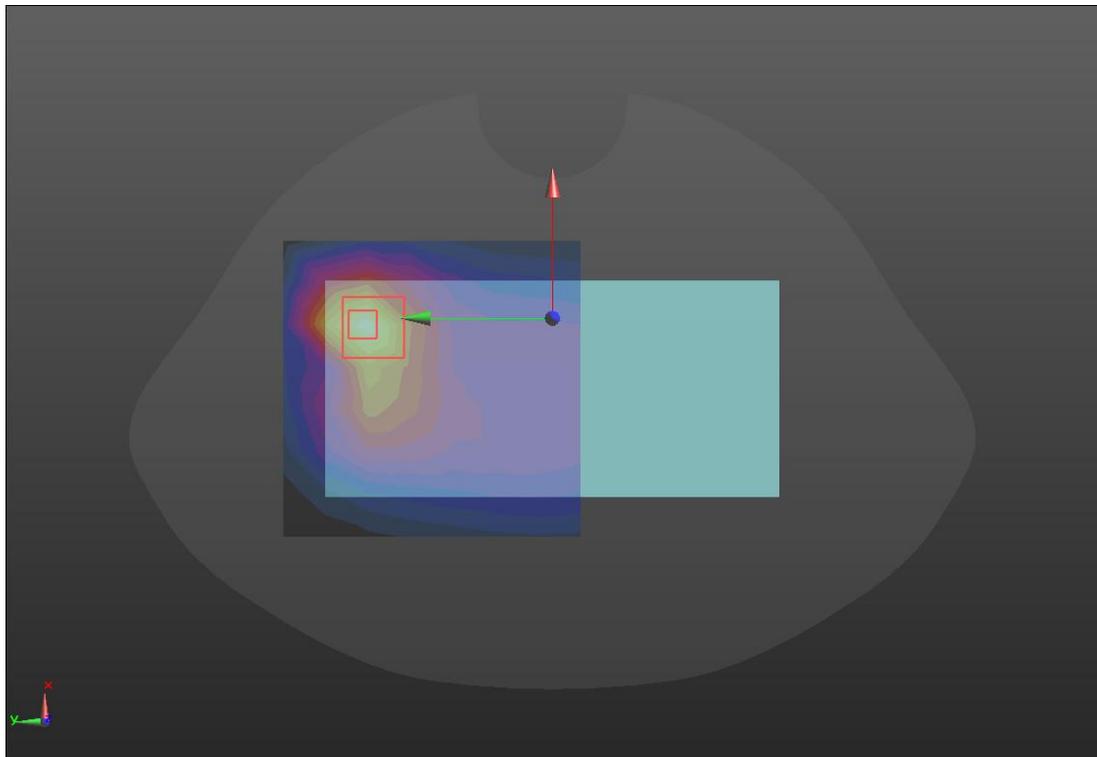
LTE Band 17

Hotspot	Back(2024/1/4)
---------	----------------


Communication System: UID 10175 - CAG, LTE-FDD (SC-FDMA, 1 RB, 10 MHz, QPSK);
 Frequency: 710 MHz; Duty Cycle: 1:1
 Medium parameters used (interpolated): $f = 710 \text{ MHz}$; $\sigma = 0.887 \text{ S/m}$; $\epsilon_r = 42.102$; $\rho = 1000 \text{ kg/m}^3$
 Phantom section: Flat Section

DASY5 Configuration:

- Probe: EX3DV4 - SN3708; ConvF(9.34, 9.34, 9.34) @ 710 MHz; Calibrated: 10/30/2023
 - Sensor-Surface: 1.4mm (Mechanical Surface Detection)
 - Electronics: DAE4 Sn546; Calibrated: 9/14/2023
 - Phantom: Twin-SAM 1559; Type: QD 000 P40 CD; Serial: 1559
 - Measurement SW: DASY52, Version 52.10 (4); SEMCAD X Version 14.6.14 (7483)
- Back/LTE B17/Area Scan (8x8x1):** Measurement grid: dx=15mm, dy=15mm
 Maximum value of SAR (measured) = 0.271 W/kg
- Back/LTE B17/Zoom Scan (5x5x7)/Cube 0:** Measurement grid: dx=8mm, dy=8mm, dz=5mm
 Reference Value = 11.52 V/m; Power Drift = 0.06 dB
 Peak SAR (extrapolated) = 0.331 W/kg
SAR(1 g) = 0.150 W/kg; SAR(10 g) = 0.090 W/kg
 Smallest distance from peaks to all points 3 dB below = 13.6 mm
 Ratio of SAR at M2 to SAR at M1 = 56.4%
 Maximum value of SAR (measured) = 0.277 W/kg



LTE Band 38

Hotspot	Bottom(2024/1/8)
<p>Communication System: UID 10172 - CAG, LTE-TDD (SC-FDMA, 1 RB, 20 MHz, QPSK); Frequency: 2595 MHz;Duty Cycle: 0.633:1 Medium parameters used (interpolated): $f = 2595$ MHz; $\sigma = 1.954$ S/m; $\epsilon_r = 39.006$; $\rho = 1000$ kg/m³ Phantom section: Flat Section</p> <p>DASY5 Configuration:</p> <ul style="list-style-type: none"> Probe: EX3DV4 - SN3708; ConvF(7.43, 7.43, 7.43) @ 2595 MHz; Calibrated: 10/30/2023 Sensor-Surface: 1.4mm (Mechanical Surface Detection) Electronics: DAE4 Sn546; Calibrated: 9/14/2023 Phantom: Twin-SAM 1559; Type: QD 000 P40 CD; Serial: 1559 Measurement SW: DASY52, Version 52.10 (4); SEMCAD X Version 14.6.14 (7483) <p>Bottom/LTE B38/Area Scan (5x8x1): Measurement grid: dx=15mm, dy=15mm Maximum value of SAR (measured) = 0.667 W/kg</p> <p>Bottom/LTE B38/Zoom Scan (5x5x7)/Cube 0: Measurement grid: dx=8mm, dy=8mm, dz=5mm Reference Value = 15.97 V/m; Power Drift = 0.18 dB Peak SAR (extrapolated) = 0.856 W/kg SAR(1 g) = 0.433 W/kg; SAR(10 g) = 0.212 W/kg Smallest distance from peaks to all points 3 dB below = 9.6 mm Ratio of SAR at M2 to SAR at M1 = 54% Maximum value of SAR (measured) = 0.683 W/kg</p> 	

LTE Band 41

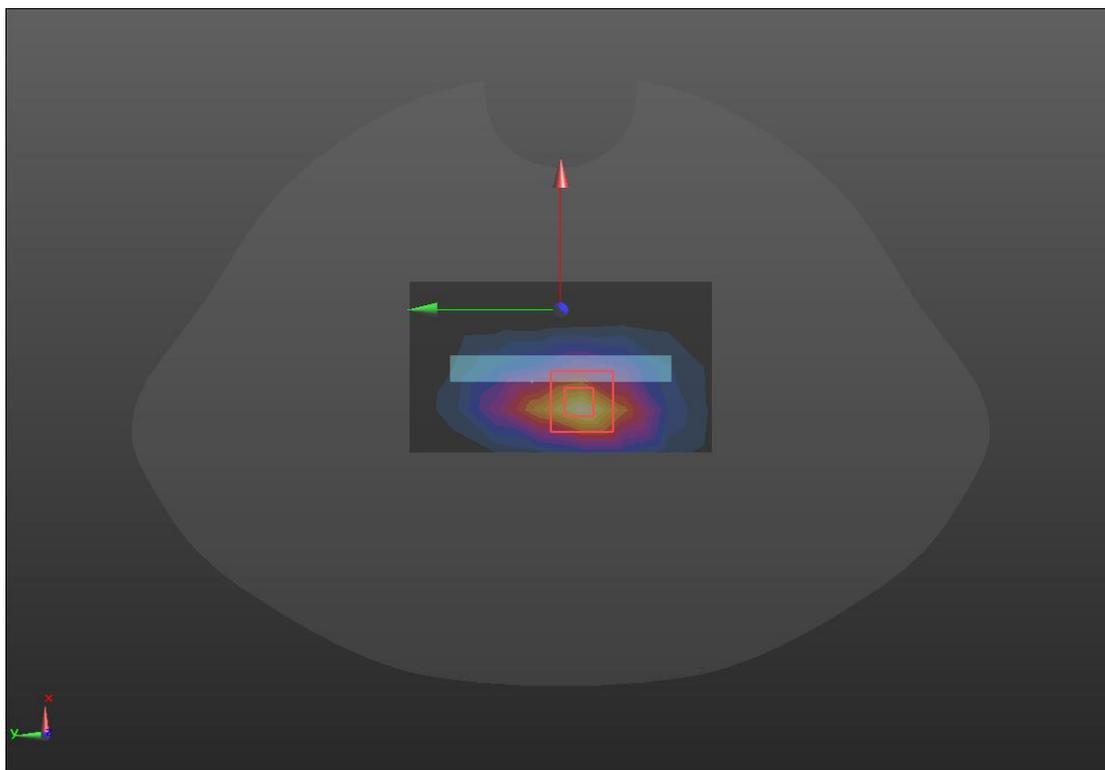
Hotspot

Bottom(2024/1/8)

Communication System: UID 10172 - CAG, LTE-TDD (SC-FDMA, 1 RB, 20 MHz, QPSK);
 Frequency: 2593 MHz; Duty Cycle: 0.633:1
 Medium parameters used (interpolated): $f = 2593$ MHz; $\sigma = 1.952$ S/m; $\epsilon_r = 39.009$; $\rho = 1000$ kg/m³
 Phantom section: Flat Section

DASY5 Configuration:

- Probe: EX3DV4 - SN3708; ConvF(7.43, 7.43, 7.43) @ 2593 MHz; Calibrated: 10/30/2023
 - Sensor-Surface: 1.4mm (Mechanical Surface Detection)
 - Electronics: DAE4 Sn546; Calibrated: 9/14/2023
 - Phantom: Twin-SAM 1559; Type: QD 000 P40 CD; Serial: 1559
 - Measurement SW: DASY52, Version 52.10 (4); SEMCAD X Version 14.6.14 (7483)
- Bottom/LTE B41/Area Scan (5x8x1):** Measurement grid: dx=15mm, dy=15mm
 Maximum value of SAR (measured) = 0.776 W/kg
- Bottom/LTE B41/Zoom Scan (5x5x7)/Cube 0:** Measurement grid: dx=8mm, dy=8mm, dz=5mm
 Reference Value = 17.24 V/m; Power Drift = 0.20 dB
 Peak SAR (extrapolated) = 0.979 W/kg
SAR(1 g) = 0.512 W/kg; SAR(10 g) = 0.252 W/kg
 Smallest distance from peaks to all points 3 dB below = 9.6 mm
 Ratio of SAR at M2 to SAR at M1 = 53.3%
 Maximum value of SAR (measured) = 0.810 W/kg



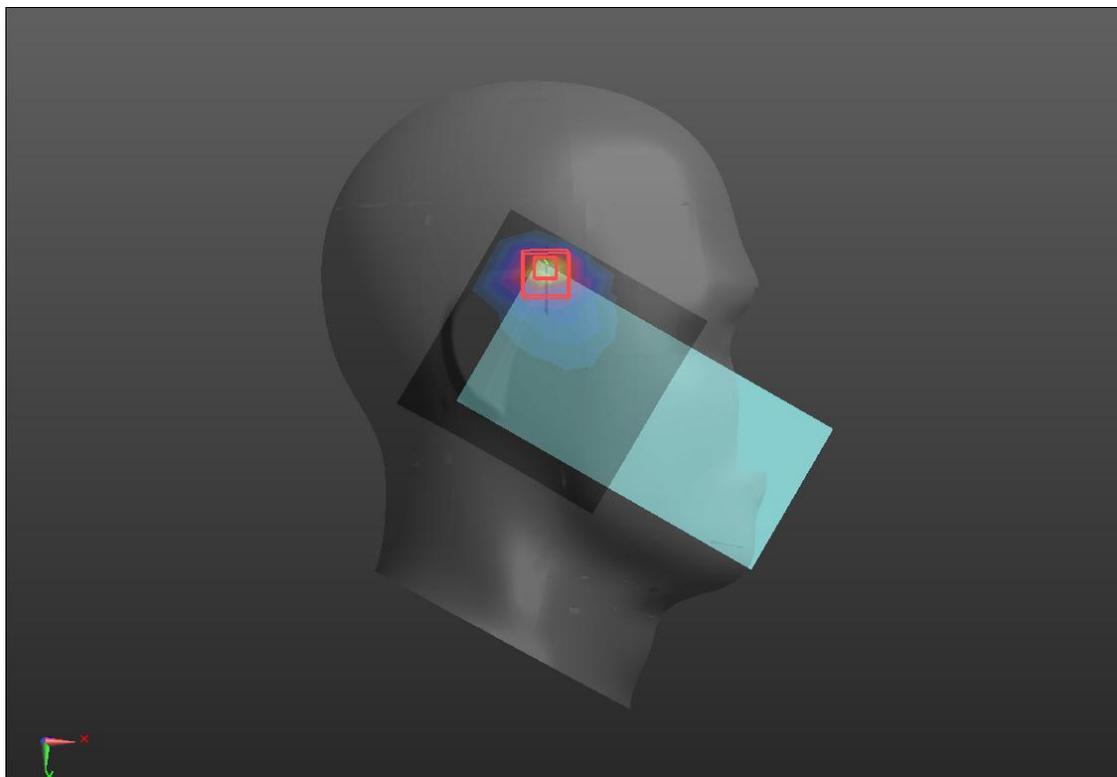
Wi-Fi2.4GHz

Head	Right Cheek(2024/1/8)
------	-----------------------

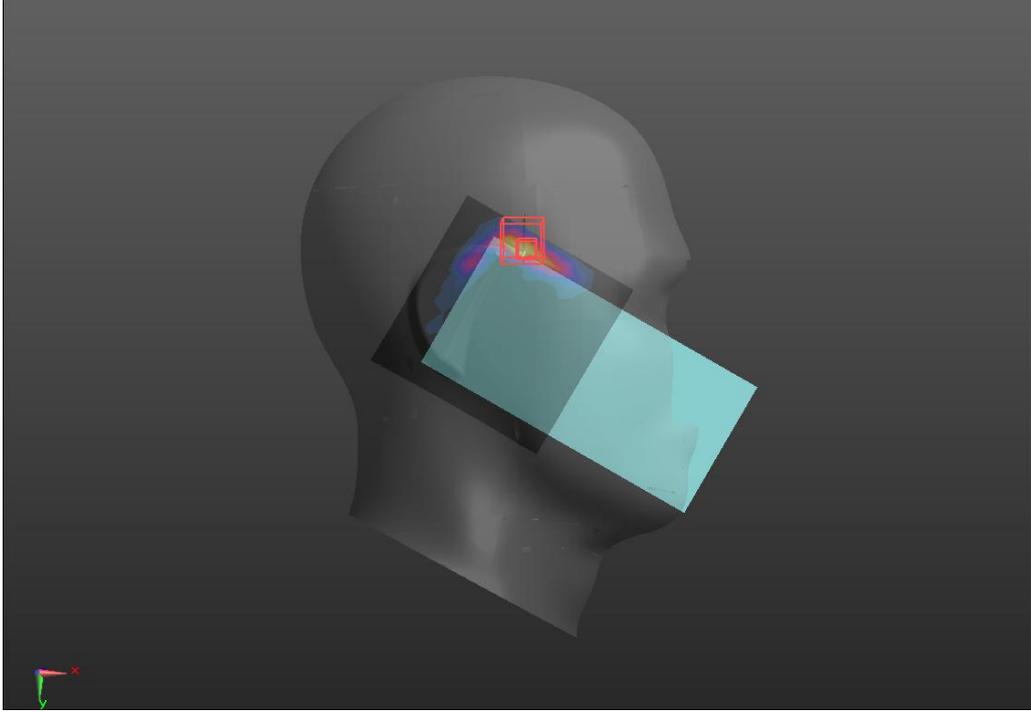
Communication System: UID 10415 - AAA, IEEE 802.11b WiFi 2.4 GHz (DSSS, 1 Mbps, 99pc duty cycle); Frequency: 2437 MHz; Duty Cycle: 1:1
 Medium parameters used (interpolated): $f = 2437$ MHz; $\sigma = 1.788$ S/m; $\epsilon_r = 39.219$; $\rho = 1000$ kg/m³
 Phantom section: Right Section

DASY5 Configuration:

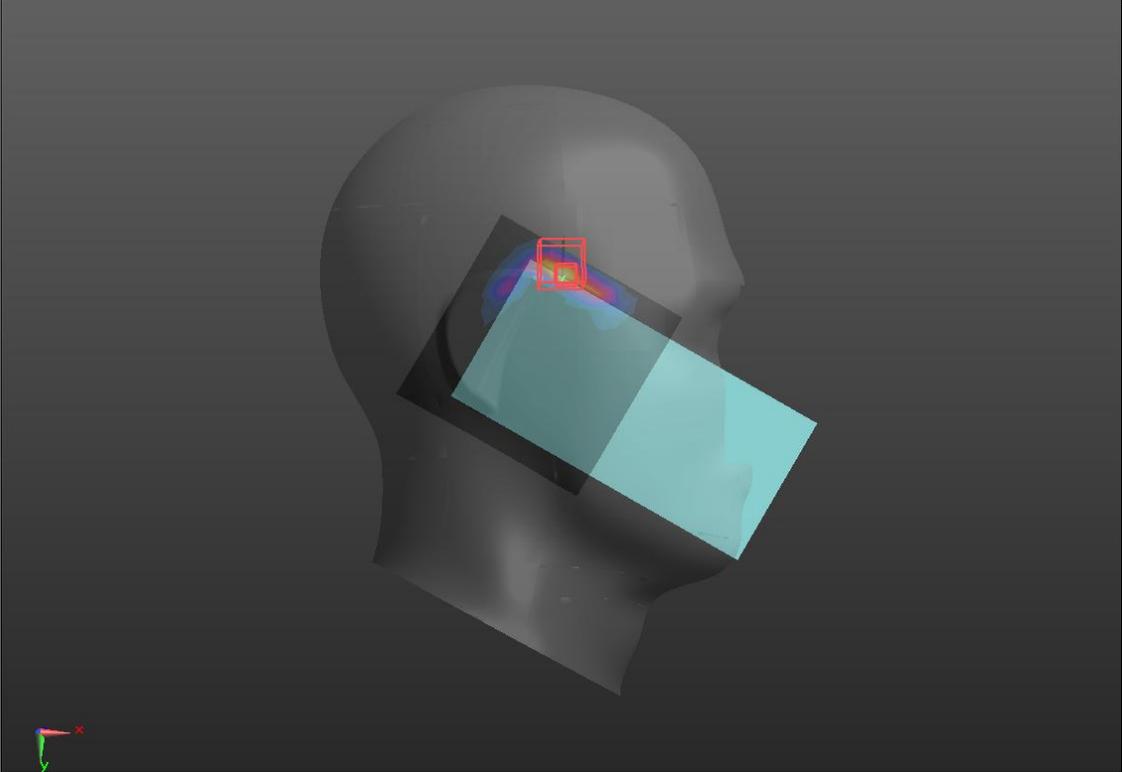
- Probe: EX3DV4 - SN3708; ConvF(7.58, 7.58, 7.58) @ 2437 MHz; Calibrated: 10/30/2023
 - Sensor-Surface: 1.4mm (Mechanical Surface Detection)
 - Electronics: DAE4 Sn546; Calibrated: 9/14/2023
 - Phantom: Twin-SAM 1559; Type: QD 000 P40 CD; Serial: 1559
 - Measurement SW: DASY52, Version 52.10 (4); SEMCAD X Version 14.6.14 (7483)
- Right Cheek/Wi-Fi 2.4G/Area Scan (8x8x1):** Measurement grid: dx=15mm, dy=15mm
 Maximum value of SAR (measured) = 0.388 W/kg
Right Cheek/Wi-Fi 2.4G/Zoom Scan (5x5x7)/Cube 0: Measurement grid: dx=8mm, dy=8mm, dz=5mm
 Reference Value = 2.802 V/m; Power Drift = 0.16 dB
 Peak SAR (extrapolated) = 0.462 W/kg
SAR(1 g) = 0.094 W/kg; SAR(10 g) = 0.045 W/kg
 Smallest distance from peaks to all points 3 dB below = 6.5 mm
 Ratio of SAR at M2 to SAR at M1 = 48%
 Maximum value of SAR (measured) = 0.333 W/kg



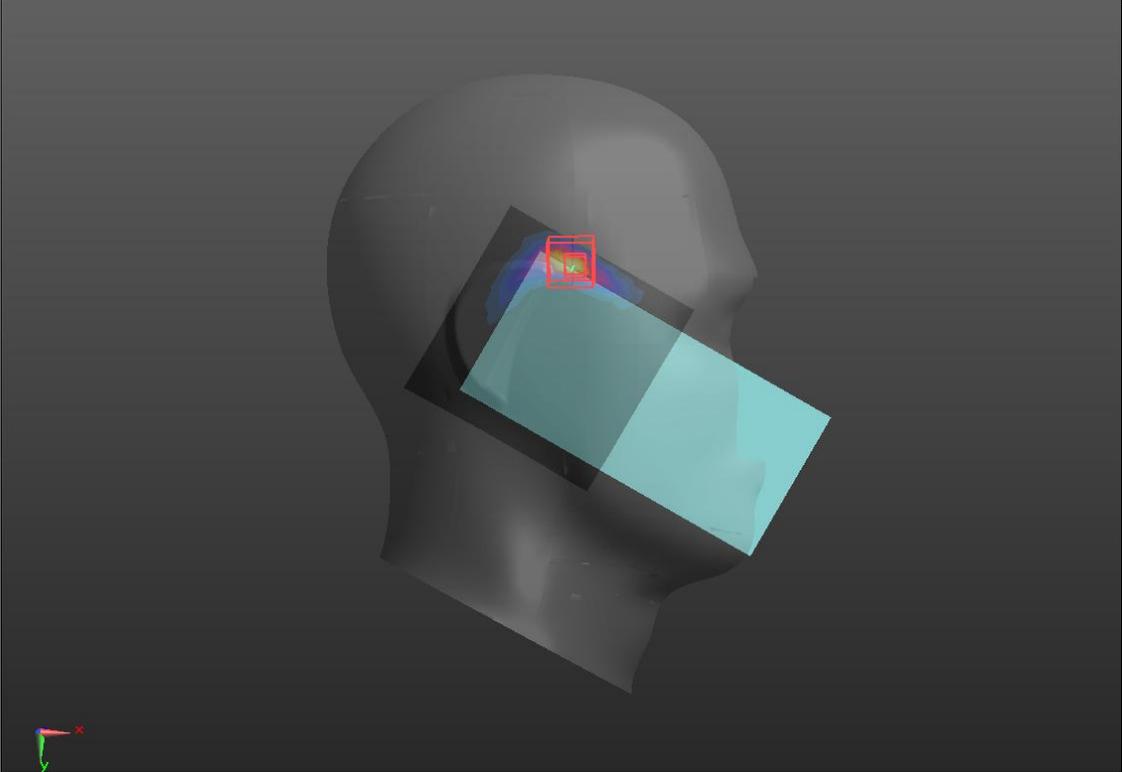
Wi-Fi5.2GHz

Head	Right Cheek(2024/1/11)
<p>Communication System: UID 10317 - AAD, IEEE 802.11a WiFi 5 GHz (OFDM, 6 Mbps, 96pc duty cycle); Frequency: 5220 MHz;Duty Cycle: 1:1 Medium parameters used (interpolated): f = 5220 MHz; $\sigma = 4.68$ S/m; $\epsilon_r = 35.98$; $\rho = 1000$ kg/m³ Phantom section: Right Section</p> <p>DASY5 Configuration:</p> <ul style="list-style-type: none"> Probe: EX3DV4 - SN3708; ConvF(5.69, 5.69, 5.69) @ 5220 MHz; Calibrated: 10/30/2023 Sensor-Surface: 1.4mm (Mechanical Surface Detection) Electronics: DAE4 Sn546; Calibrated: 9/14/2023 Phantom: Twin-SAM 1559; Type: QD 000 P40 CD; Serial: 1559 Measurement SW: DASY52, Version 52.10 (4); SEMCAD X Version 14.6.14 (7483) <p>Right Cheek/Wi-Fi 5.2G/Area Scan (11x11x1): Measurement grid: dx=10mm, dy=10mm Maximum value of SAR (measured) = 0.355 W/kg</p> <p>Right Cheek/Wi-Fi 5.2G/Zoom Scan (7x7x11)/Cube 0: Measurement grid: dx=4mm, dy=4mm, dz=2mm Reference Value = 3.854 V/m; Power Drift = -0.11 dB Peak SAR (extrapolated) = 0.678 W/kg SAR(1 g) = 0.088 W/kg; SAR(10 g) = 0.021 W/kg Smallest distance from peaks to all points 3 dB below = 3.6 mm Ratio of SAR at M2 to SAR at M1 = 48.4% Maximum value of SAR (measured) = 0.387 W/kg</p> 	

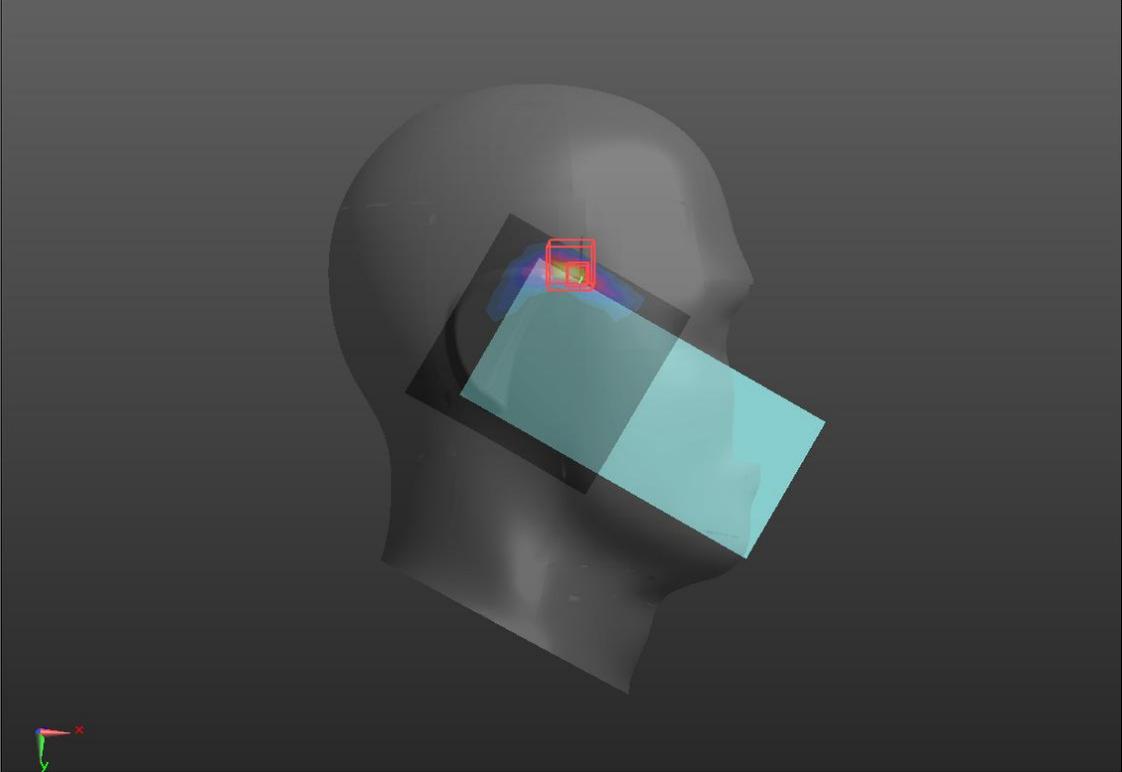
Wi-Fi5.3Hz

Head	Right Cheek(2024/1/11)
<p>Communication System: UID 10317 - AAD, IEEE 802.11a WiFi 5 GHz (OFDM, 6 Mbps, 96pc duty cycle); Frequency: 5280 MHz;Duty Cycle: 1:1 Medium parameters used (interpolated): $f = 5280$ MHz; $\sigma = 4.74$ S/m; $\epsilon_r = 35.92$; $\rho = 1000$ kg/m³ Phantom section: Right Section</p> <p>DASY5 Configuration:</p> <ul style="list-style-type: none"> Probe: EX3DV4 - SN3708; ConvF(5.57, 5.57, 5.57) @ 5280 MHz; Calibrated: 10/30/2023 Sensor-Surface: 1.4mm (Mechanical Surface Detection) Electronics: DAE4 Sn546; Calibrated: 9/14/2023 Phantom: Twin-SAM 1559; Type: QD 000 P40 CD; Serial: 1559 Measurement SW: DASY52, Version 52.10 (4); SEMCAD X Version 14.6.14 (7483) <p>Right Cheek/Wi-Fi 5.3G/Area Scan (11x11x1): Measurement grid: dx=10mm, dy=10mm Maximum value of SAR (measured) = 0.431 W/kg</p> <p>Right Cheek/Wi-Fi 5.3G/Zoom Scan (7x7x11)/Cube 0: Measurement grid: dx=4mm, dy=4mm, dz=2mm Reference Value = 4.727 V/m; Power Drift = 0.09 dB Peak SAR (extrapolated) = 0.703 W/kg SAR(1 g) = 0.205 W/kg; SAR(10 g) = 0.046 W/kg Smallest distance from peaks to all points 3 dB below = 4.1 mm Ratio of SAR at M2 to SAR at M1 = 48.7% Maximum value of SAR (measured) = 0.412 W/kg</p> 	

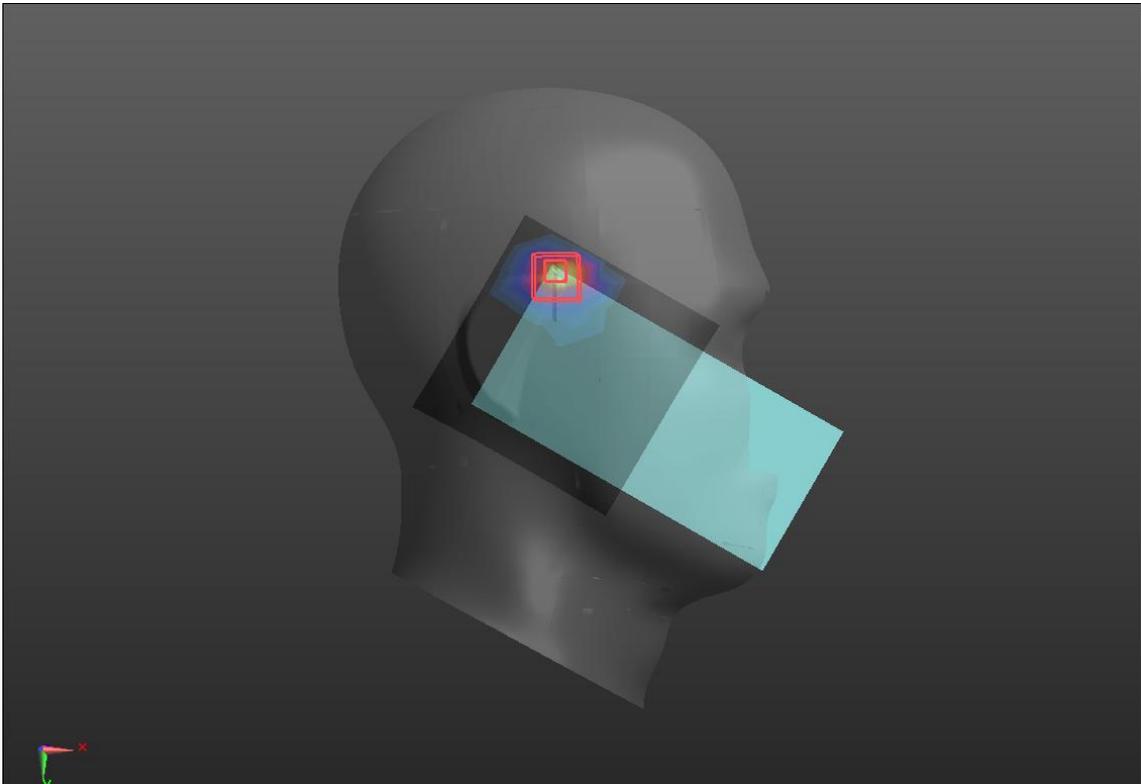
Wi-Fi5.6Hz

Head	Right Cheek(2024/1/15)
<p>Communication System: UID 10317 - AAD, IEEE 802.11a WiFi 5 GHz (OFDM, 6 Mbps, 96pc duty cycle); Frequency: 5580 MHz;Duty Cycle: 1:1 Medium parameters used (interpolated): $f = 5580$ MHz; $\sigma = 5.049$ S/m; $\epsilon_r = 35.526$; $\rho = 1000$ kg/m³ Phantom section: Right Section</p> <p>DASY5 Configuration:</p> <ul style="list-style-type: none"> Probe: EX3DV4 - SN3708; ConvF(5, 5, 5) @ 5580 MHz; Calibrated: 10/30/2023 Sensor-Surface: 1.4mm (Mechanical Surface Detection) Electronics: DAE4 Sn546; Calibrated: 9/14/2023 Phantom: Twin-SAM 1559; Type: QD 000 P40 CD; Serial: 1559 Measurement SW: DASY52, Version 52.10 (4); SEMCAD X Version 14.6.14 (7483) <p>Right Cheek/Wi-Fi 5.6G/Area Scan (11x11x1): Measurement grid: dx=10mm, dy=10mm Maximum value of SAR (measured) = 0.481 W/kg</p> <p>Right Cheek/Wi-Fi 5.6G/Zoom Scan (7x7x11)/Cube 0: Measurement grid: dx=4mm, dy=4mm, dz=2mm Reference Value = 4.831 V/m; Power Drift = 0.08 dB Peak SAR (extrapolated) = 1.51 W/kg SAR(1 g) = 0.278 W/kg; SAR(10 g) = 0.069 W/kg Smallest distance from peaks to all points 3 dB below = 3.5 mm Ratio of SAR at M2 to SAR at M1 = 49.7% Maximum value of SAR (measured) = 0.503 W/kg</p> 	

Wi-Fi5.8Hz

Head	Right Cheek(2024/1/15)
<p>Communication System: UID 10317 - AAD, IEEE 802.11a WiFi 5 GHz (OFDM, 6 Mbps, 96pc duty cycle); Frequency: 5785 MHz;Duty Cycle: 1:1 Medium parameters used (interpolated): $f = 5785$ MHz; $\sigma = 5.255$ S/m; $\epsilon_r = 35.315$; $\rho = 1000$ kg/m³ Phantom section: Right Section</p> <p>DASY5 Configuration:</p> <ul style="list-style-type: none"> Probe: EX3DV4 - SN3708; ConvF(5.21, 5.21, 5.21) @ 5785 MHz; Calibrated: 10/30/2023 Sensor-Surface: 1.4mm (Mechanical Surface Detection) Electronics: DAE4 Sn546; Calibrated: 9/14/2023 Phantom: Twin-SAM 1559; Type: QD 000 P40 CD; Serial: 1559 Measurement SW: DASY52, Version 52.10 (4); SEMCAD X Version 14.6.14 (7483) <p>Right Cheek/Wi-Fi 5.8G/Area Scan (11x11x1): Measurement grid: dx=10mm, dy=10mm Maximum value of SAR (measured) = 0.711 W/kg</p> <p>Right Cheek/Wi-Fi 5.8G/Zoom Scan (7x7x11)/Cube 0: Measurement grid: dx=4mm, dy=4mm, dz=2mm Reference Value = 4.764 V/m; Power Drift = 0.10 dB Peak SAR (extrapolated) = 1.84 W/kg SAR(1 g) = 0.316 W/kg; SAR(10 g) = 0.069 W/kg Smallest distance from peaks to all points 3 dB below = 2.9 mm Ratio of SAR at M2 to SAR at M1 = 48.1% Maximum value of SAR (measured) = 0.729 W/kg</p> 	

BT

Head	Right Cheek(2024/1/8)
<p>Communication System: UID 10032 - CAA, IEEE 802.15.1 Bluetooth (GFSK, DH5); Frequency: 2441 MHz;Duty Cycle: 0.79:1 Medium parameters used (interpolated): $f = 2441$ MHz; $\sigma = 1.792$ S/m; $\epsilon_r = 39.213$; $\rho = 1000$ kg/m³ Phantom section: Right Section</p> <p>DASY5 Configuration:</p> <ul style="list-style-type: none"> Probe: EX3DV4 - SN3708; ConvF(7.58, 7.58, 7.58) @ 2441 MHz; Calibrated: 10/30/2023 Sensor-Surface: 1.4mm (Mechanical Surface Detection) Electronics: DAE4 Sn546; Calibrated: 9/14/2023 Phantom: Twin-SAM 1559; Type: QD 000 P40 CD; Serial: 1559 Measurement SW: DASY52, Version 52.10 (4); SEMCAD X Version 14.6.14 (7483) <p>Right Cheek/BT/Area Scan (8x8x1): Measurement grid: dx=15mm, dy=15mm Maximum value of SAR (measured) = 0.0728 W/kg</p> <p>Right Cheek/BT/Zoom Scan (5x5x7)/Cube 0: Measurement grid: dx=8mm, dy=8mm, dz=5mm Reference Value = 1.429 V/m; Power Drift = -0.07 dB Peak SAR (extrapolated) = 0.0920 W/kg SAR(1 g) = 0.051 W/kg; SAR(10 g) = 0.021 W/kg Smallest distance from peaks to all points 3 dB below: Larger than measurement grid Ratio of SAR at M2 to SAR at M1 = 41.5% Maximum value of SAR (measured) = 0.0729 W/kg</p> 	

Note: All the modulated signal with different PAR (refers to RF WWAN report) already take into account, but not mentioned in this inherent log file template.