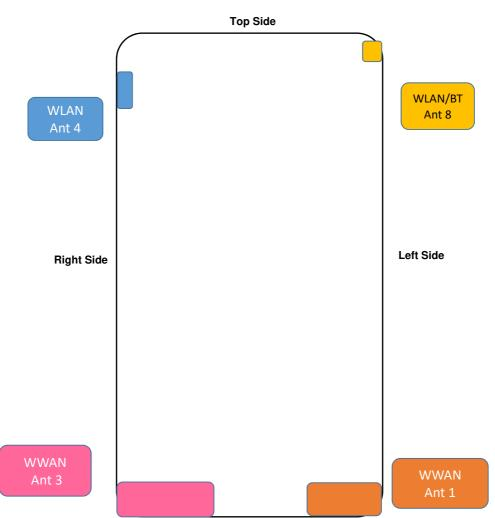
Photographs of EUT Setup and Antenna Location

The photographs of EUT and setup for SAR testing are shown as follows.


< Rear Face View >




Bottom Side

Tx Antenna	To Top Side (mm)	To Bottom Side (mm)	To Left Side (mm)	To Right Side (mm)	Support Band
WWAN Ant 1	140.96	3.57	0.00	59.20	GSM1900 WCDMA II / IV LTE B2 / 4 / 7 / 38 / 41
WWAN Ant 3	140.44	3.57	44.90	0.00	GSM850 WCDMA V LTE B5 / 12 / 13 / 17
WLAN Ant 4	17.15	138.60	69.12	0.00	WLAN 2.4G / 5G
WLAN/BT Ant 8	5.60	147.41	0.00	69.16	WLAN 2.4G / 5G & BT

<Photographs of Head SAR Test Setup>



<Photographs of Body-worn SAR Test Setup>



<Photographs of Hotspot SAR Test Setup>



<Photographs of Product Specific SAR Test Setup>

