


JQA File No. : KL80130334 Issue Date : October 1, 2013 Model No. : SH-01F FCC ID : APYHRO00197

Standard : CFR 47 FCC Rules and Regulations Part 22


Page 42 of 43

## 7.9 Test Setup (Photographs)

## Radiated Emission



-X-axis-




-Y-axis-



JQA File No. : KL80130334 Issue Date : October 1, 2013 Model No. : SH-01F FCC ID : APYHRO00197

Standard : CFR 47 FCC Rules and Regulations Part 22

Page 43 of 43



-Z-axis-

Photograph present configuration with maximum emission

The EUT position of the maximum emission at Horizontal Polarization is X-axis. The EUT position of the maximum emission at Vertical Polarization is Y-axis.