Measurement Report for Device, FRONT, D2450, UID 0 -, Channel 50 (2450.0MHz)

Device under Test Properties

 Model, Manufacturer
 Dimensions [mm]
 IMEI
 DUT Type

 Device,
 100.0 x 20.0 x 10.0
 Phone

Exposure Conditions

Phantom Section, TSL	Position, Test Distance [mm]	Band	Group, UID	Frequency [MHz], Channel Number	Conversion Factor	TSL Conductivity [S/m]	TSL Permittivity
Flat,	FRONT,	D2450	CW,	2450.0,	8.18	1.83	39.6
HSI	0.00		0	50			

Hardware Setup

Phantom	TSL, Measured Date			Probe, Calibration Date	DAE, Calibration Date
ELI V8.0 (20deg probe tilt) - 2178	HSL600-10000 2022-Aug-30	Charge:	xxxx,	EX3DV4 - SN7733, 2022-08-02	DAE4 Sn1739, 2022-07-29

Scan Setup

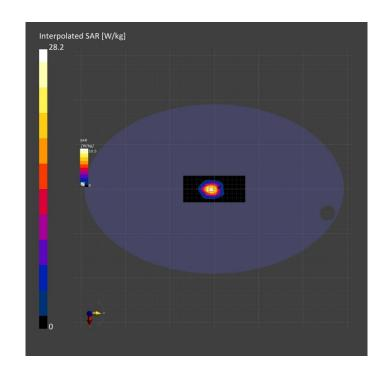
-	Area Scan	Zoom Scan
Grid Extents [mm]	60.0 x 140.0	30.0 x 30.0 x 30.0
Grid Steps [mm]	10.0 x 10.0	5.0 x 5.0 x 1.5
Sensor Surface [mm]	3.0	1.4
Graded Grid	Yes	Yes
Grading Ratio	1.5	1.5
MAIA	N/A	N/A
Surface Detection	VMS + 6p	All points
Scan Method	Measured	Measured

Measurement Results

	Area Scan	Zoom Scan
Date	2022-08-31, 10:02	2022-08-31, 10:16
psSAR1g [W/kg]	9.37	13.9
psSAR10g [W/kg]	4.51	6.52
Power Drift [dB]	0.01	0.01
Power Scaling	Disabled	Disabled
Scaling Factor [dB]		
TSL Correction	No correction	No correction
M2/M1 [%]		80.6
Dist 3dB Peak [mm]		9.0

Warning(s) / Error(s)

Details Area Scan Zoom Scan



Measurement Report for Device, FRONT, D5GHz, UID 0 -, Channel 25 (5250.0MHz)

Device under Test Properties

 Model, Manufacturer
 Dimensions [mm]
 IMEI
 DUT Type

 Device,
 100.0 x 20.0 x 10.0
 Phone

Exposure Conditions

Phantom Section, TSL	Position, Test Distance [mm]	Band	Group, UID	Frequency [MHz], Channel Number	Conversion Factor	TSL Conductivity [S/m]	TSL Permittivity
Flat,	FRONT,	D5GHz	CW,	5250.0,	5.92	4.72	36.5
⊔CI	5.00		0	25			

Hardware Setup

Phantom	TSL, Measured Date			Probe, Calibration Date	DAE, Calibration Date
ELI V8.0 (20deg probe tilt) - 2178	HSL600-10000 2022-Aug-30	Charge:	xxxx,	EX3DV4 - SN7733, 2022-08-02	DAE4 Sn1739, 2022-07-29

Scan Setup

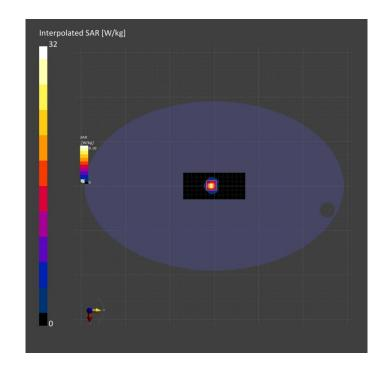
	Area Scan	Zoom Scan
Grid Extents [mm]	60.0 x 140.0	22.0 x 22.0 x 22.0
Grid Steps [mm]	10.0 x 10.0	4.0 x 4.0 x 1.4
Sensor Surface [mm]	3.0	1.4
Graded Grid	Yes	Yes
Grading Ratio	1.5	1.4
MAIA	N/A	N/A
Surface Detection	VMS + 6p	VMS + 6p
Scan Method	Measured	Measured

Measurement Results

	Area Scan	Zoom Scan
Date	2022-09-01, 11:28	2022-09-01, 11:36
psSAR1g [W/kg]	7.55	8.20
psSAR10g [W/kg]	2.31	2.36
Power Drift [dB]	0.00	0.00
Power Scaling	Disabled	Disabled
Scaling Factor [dB]		
TSL Correction	No correction	No correction
M2/M1 [%]		64.7
Dist 3dB Peak [mm]		7.2

Warning(s) / Error(s)

Details Area Scan Zoom Scan



Measurement Report for Device, FRONT, D5GHz, UID 0 -, Channel 60 (5600.0MHz)

Device under Test Properties

Model, Manufacturer	Dimensions [mm]	IMEI	DUT Type
Device,	100.0 x 20.0 x 10.0		Phone

Exposure Conditions

Phantom Section, TSL	Position, Te Distance [mm]	st Band	Group, UID	Frequency [MHz], Channel Number	Conversion Factor	TSL Conductivity [S/m]	TSL Permittivity
Flat,	FRONT,	D5GHz	CW,	5600.0,	5.08	4.95	36.0
HSI	0.00		0	60			

Hardware Setup

Phantom	TSL, Measured Date			Probe, Calibration Date	DAE, Calibration Date
ELI V8.0 (20deg probe tilt) - 2178	HSL600-10000 2022-Aug-30	Charge:	xxxx,	EX3DV4 - SN7733, 2022-08-02	DAE4 Sn1739, 2022-07-29

Scan Setup

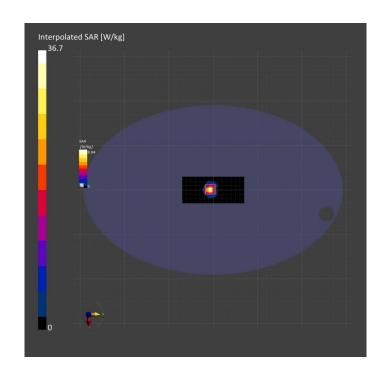
-	Area Scan	Zoom Scan
Grid Extents [mm]	60.0 x 140.0	22.0 x 22.0 x 22.0
Grid Steps [mm]	10.0 x 10.0	4.0 x 4.0 x 1.4
Sensor Surface [mm]	3.0	1.4
Graded Grid	Yes	Yes
Grading Ratio	1.5	1.4
MAIA	N/A	N/A
Surface Detection	VMS + 6p	VMS + 6p
Scan Method	Measured	Measured

Measurement Results

	Area Scan	Zoom Scan
Date	2022-09-01, 13:08	2022-09-01, 13:16
psSAR1g [W/kg]	7.98	8.70
psSAR10g [W/kg]	2.38	2.48
Power Drift [dB]	0.01	-0.00
Power Scaling	Disabled	Disabled
Scaling Factor [dB]		
TSL Correction	No correction	No correction
M2/M1 [%]		61.9
Dist 3dB Peak [mm]		7.2

Warning(s) / Error(s)

Details Area Scan Zoom Scan



Measurement Report for Device, FRONT, D5GHz, UID 0 -, Channel 75 (5750.0MHz)

Device under Test Properties

 Model, Manufacturer
 Dimensions [mm]
 IMEI
 DUT Type

 Device,
 100.0 x 20.0 x 10.0
 Phone

Exposure Conditions

Phantom Section, TSL	Position, Test Distance [mm]	Band	Group, UID	Frequency [MHz], Channel Number	Conversion Factor	TSL Conductivity [S/m]	TSL Permittivity
Flat,	FRONT,	D5GHz	CW,	5750.0,	5.15	5.16	36.1
HSI	0.00		0	75			

Hardware Setup

Phantom	TSL, Measured Date			Probe, Calibration Date	DAE, Calibration Date
ELI V8.0 (20deg probe tilt) - 2178	HSL600-10000 2022-Aug-30	Charge:	xxxx,	EX3DV4 - SN7733, 2022-08-02	DAE4 Sn1739, 2022-07-29

Scan Setup

· ·	Area Scan	Zoom Scan
Grid Extents [mm]	60.0 x 140.0	22.0 x 22.0 x 22.0
Grid Steps [mm]	10.0 x 10.0	4.0 x 4.0 x 1.4
Sensor Surface [mm]	3.0	1.4
Graded Grid	Yes	Yes
Grading Ratio	1.5	1.4
MAIA	N/A	N/A
Surface Detection	VMS + 6p	VMS + 6p
Scan Method	Measured	Measured

Measurement Results

	Area Scan	Zoom Scan
Date	2022-09-01, 14:19	2022-09-01, 14:27
psSAR1g [W/kg]	6.76	7.53
psSAR10g [W/kg]	2.05	2.15
Power Drift [dB]	-0.00	-0.03
Power Scaling	Disabled	Disabled
Scaling Factor [dB]		
TSL Correction	No correction	No correction
M2/M1 [%]		60.5
Dist 3dB Peak [mm]		7.2

Warning(s) / Error(s)

Details Area Scan Zoom Scan

