Figure 7
The EUT-Inside View



Figure 8
PCB of The EUT-Front View (Antenna)




Figure 9
PCB of The EUT-Back View (Antenna)




Figure 10 PCB of The EUT-Front View




Figure 11 PCB of The EUT-Back View




Figure 12 PCB of The Module View

