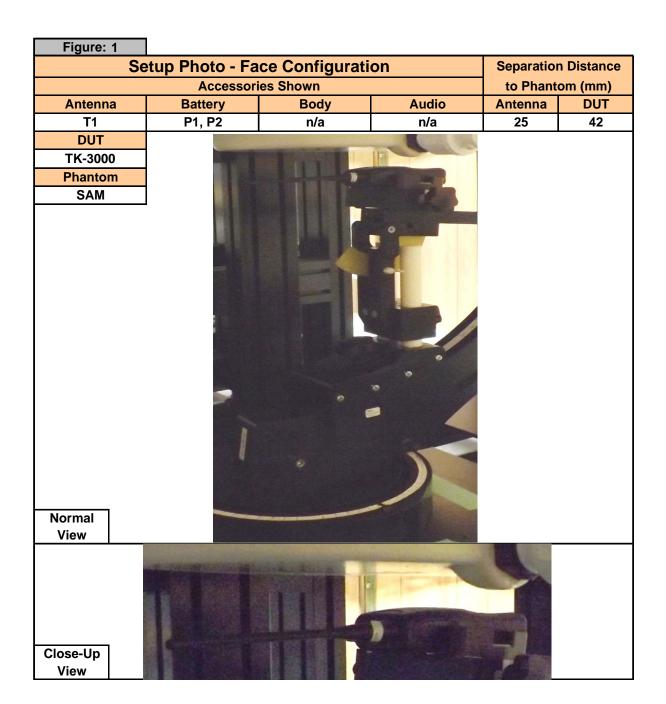
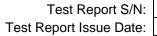
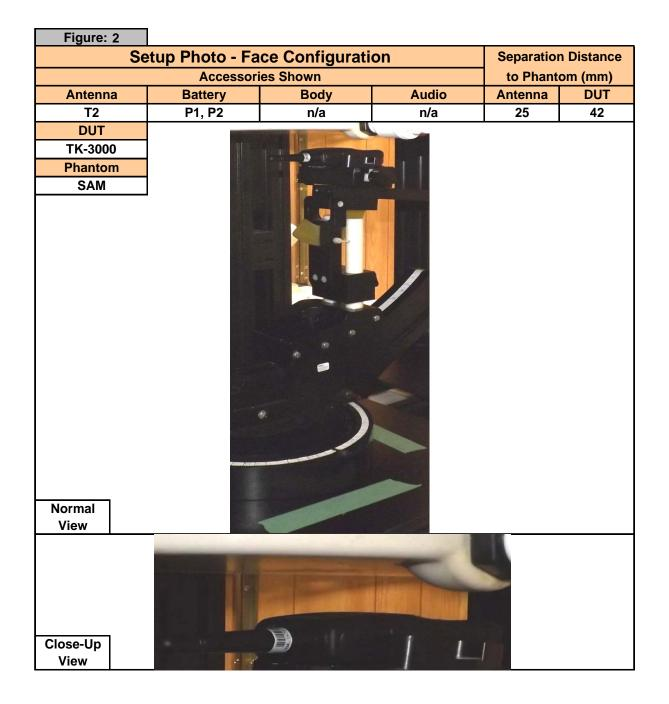


APPENDIX C - SETUP PHOTOS









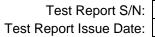




Figure: 3					
S	etup Photo - Fa		on	Separation	Distance
	Accessories Shown			to Phantom (mm)	
Antenna	Battery	Body	Audio	Antenna DUT	
Т3	P1, P2	n/a	n/a	25	42
DUT					
TK-3000	1	1			
Phantom		5	LI		
Normal					
View					
			1 4		
Close-Up View					

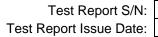




Figure: 4					
Setup Photo - Body Configuration				Separation Distance	
Accessories Shown			to Phantom (mm)		
Antenna	Battery	Body	Audio	Antenna DUT	
T1	P1, P2	B1	A1	0	38
DUT					
TK-3000					
Phantom SAM					
Normal					
View					
Close-Up View				1	






Figure: 5					
Setup Photo - Body Configuration				Separation Distance	
Accessories Shown			to Phantom (mm)		
Antenna	Battery Body Audio			Antenna	DUT
T2	P1, P2	B1	A1	0	38
DUT		-			
TK-3000					
Phantom					
SAM					
Normal View Close-Up View					






Figure: 6	<u> </u>				
Setup Photo - Body Configuration			Separation Distance		
	Accessories Shown			to Phantom (mm)	
Antenna	Battery	Body	Audio	Antenna	DUT
Т3	P1, P2	B1	A1	0	38
DUT					
TK-3000					
Phantom SAM					
Normal			5		
View					
Close-Up View			1	LI	