


Page: 61 / 66 **Report No.:** T181002N03-RP1-2 Rev.: 00

# **APPENDIX I SETUP PHOTOS**

### **RADIATED EMISSION MEASUREMENT SETUP**


**Below 1GHz** 








 Report No.:
 T181002N03-RP1-2
 Page: 62 / 66 Rev.: 00






**Report No.:** T181002N03-RP1-2


Page: 63 / 66 Rev.: 00







Page: 64 / 66 **Report No.:** T181002N03-RP1-2 Rev.: 00



# RF CONDUCTED SETUP





Page: 65 / 66 **Report No.:** T181002N03-RP1-2 Rev.: 00

# **CONDUCTED EMISSION MEASUREMENT SETUP**

**MODE: LINE** 







Page: 66 / 66 **Report No.:** T181002N03-RP1-2 Rev.: 00

### **CONDUCTED EMISSION MEASUREMENT SETUP**

### **MODE: PHONO**



