
### Specification of Antenna

### 1. Information

- Antenna Type:
- Antenna name:
- Antenna number:
- Antenna Gain:
- Outline:


IFA ANT3(PWB printed antenna) Type\_51-301 2400-2500 MHz 3.0dBi max 5150-5850 MHz 5.0dBi max



Sony Interactive Entertainment Inc. Anechoic Chamber Measurement Location: 1-7-1 Konan Minato-ku Tokyo Japan Measurement date : 2022/12 • Sony Interactive Entertainment team members Test personnel (Their identities are considered confidential) Equipment : ETS-L Antenna Measurement System • Keysight E5071C(Calibration date: 2022/11) EMQuest Data Acquisition and Analysis Software Measurement Software: •

#### 2. Test Method

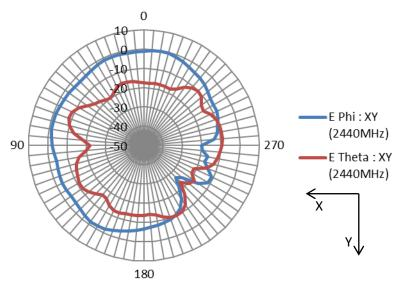
Antenna gain is measured in "ETS-L Antenna Measurement anechoic chamber". This system consists of Dual-polarized antennas arranged in a ring and RF path switch control box. Network analyzer E5071C is connected to this chamber. DUT is put on a turn table located in center of the chamber as pictured below. Characteristics of the horizontal and vertical polarization are acquired in all direction by switching antennas and rotation of the turn table.

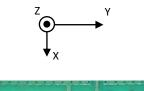


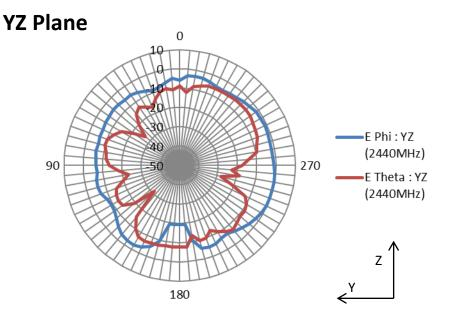
Dual-polarized antennas in a ring

#### 3. Radiation Pattern

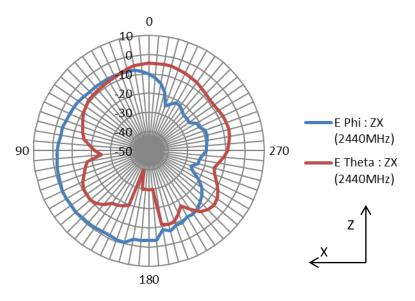
# **XY** Plane



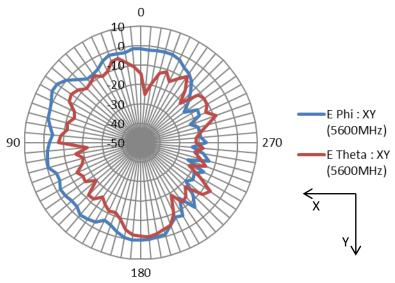


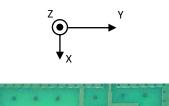


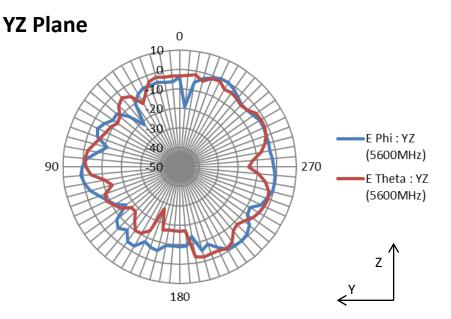
ZX Plane



# **XY** Plane







**ZX** Plane

