
10. SETUP PHOTOS

ANTENNA PORT CONDUCTED RF MEASUREMENT SETUP





RADIATED RF MEASUREMENT SETUP (BELOW 30MHz)






RADIATED RF MEASUREMENT SETUP (BELOW 1 GHz)






RADIATED RF MEASUREMENT SETUP (ABOVE 1 GHz)






IC: 3232A-BA2


RADIATED RF MEASUREMENT SETUP FOR PORTABLE CONFIGURATION














REPORT NO: 15M22294-E5V2 DATE: March 1, 2016 FCC ID: A94BA2B IC: 3232A-BA2

POWERLINE CONDUCTED EMISSIONS MEASUREMENT SETUP





END OF REPORT

Page 54 of 54