

# 11. SETUP PHOTOS

## ANTENNA PORT CONDUCTED RF MEASUREMENT SETUP




DATE: 2016-05-20

#### RADIATED RF MEASUREMENT SETUP (BELOW 1 GHz)




DATE: 2016-05-20




#### RADIATED RF MEASUREMENT SETUP (ABOVE 1 GHz)




DATE: 2016-05-20



## RADIATED RF MEASUREMENT SETUP FOR PORTABLE CONFIGURATION




DATE: 2016-05-20



IC: 3232A-AI1

12 Laboratory Dr., RTP, NC 27709 TEL: (919) 549-1

This report shall not be reproduced except in full, without the written approval of UL LLC.



IC: 3232A-AI1

12 Laboratory Dr., RTP, NC 27709 TEL: (919) 549-1

This report shall not be reproduced except in full, without the written approval of UL LLC.

# **END OF REPORT**

DATE: 2016-05-20