
#### 11. **SETUP PHOTOS**

#### ANTENNA PORT CONDUCTED RF MEASUREMENT SETUP




DATE: JULY 22, 2015

IC: 10395A-RUXJ42


## **RADIATED RF MEASUREMENT SETUP (BELOW 1 GHz)**





## **RADIATED RF MEASUREMENT SETUP (ABOVE 1 GHz)**






DATE: JULY 22, 2015


IC: 10395A-RUXJ42

## RADIATED RF MEASUREMENT SETUP FOR WORST CONFIGURATION







DATE: JULY 22, 2015 IC: 10395A-RUXJ42



### POWERLINE CONDUCTED EMISSIONS MEASUREMENT SETUP





# **END OF REPORT**

Page 232 of 232

DATE: JULY 22, 2015

IC: 10395A-RUXJ42