

Report No.: FG220421002

FCC Part 96.47 TEST REPORT

FCC ID : A4RGE2AE

Equipment : Phone

Applicant : Google LLC

1600 Amphitheatre Parkway,

Mountain View, California, 94043 USA

Standard : FCC Part 96.47

RF Interface : NR n48

The product was received on Mar. 05, 2022, and testing was performed from Apr. 05, 2022 to Apr. 05, 2022. We, Sporton International (USA) Inc., would like to declare that the tested sample has been evaluated in accordance with the test procedures and has been in compliance with the applicable technical standards.

The test results in this report apply exclusively to the tested model / sample. Without written approval of Sporton International (USA) Inc., the test report shall not be reproduced except in full.

Approved by: Neil Kao

Mil Kao

Sporton International (USA) Inc.

1175 Montague Expressway, Milpitas, CA 95035

TEL: 408 9043300 Page Number: 1 of 11
Report Template No.: BU5-FGLTE96.47 Version 2.0 Issued Date: Jun. 07, 2022

Report Version : 02

Table of Contents

Hi	story (of this test report	3		
		ry of Test Result			
		eral Description			
	1 1	Product Feature of Equipment Under Test	Į.		
	1.2	Modification of EUT	F.		
	—	Testing Location	6		
		Applicable Standards			
2	Test Configuration of Equipment Under Test				
		Connection Diagram of Test System			
3		User Device additional requirement			
		Test Requirement			
		Test Procedure			
		Test Result			
4	List	of Measuring Equipment	11		
Δr	nendi	ix Δ. Setun Photographs			

Report Version : 02

History of this test report

Report No.	Version	Description	Issued Date
FG220421002	01	Initial issue of report	May 06, 2022
FG220421002	1. Revise Table of Contents 2. Remove model name		Jun. 07, 2022

 TEL: 408 9043300
 Page Number
 : 3 of 11

 Report Template No.: BU5-FGLTE96.47 Version 2.0
 Issued Date
 : Jun. 07, 2022

Report Version : 02

Summary of Test Result

Report Clause	Ref Std. Clause	Test Items	Result (PASS/FAIL)	Remark
3	96.47	End User Device additional requirement	Pass	•

Conformity Assessment Condition:

The test results (PASS/FAIL) with all measurement uncertainty excluded are presented in accordance with the regulation limits or requirements declared by manufacturers. It's means measurement values may risk exceeding the limit of regulation standards, if measurement uncertainty is include in test results.

Comments and Explanations:

The product specifications of the EUT presented in the report are declared by the manufacturer who shall take full responsibility for the authenticity.

TEL: 408 9043300 Page Number : 4 of 11

Report Template No.: BU5-FGLTE96.47 Version 2.0 Issued Date : Jun. 07, 2022

Report Version : 02

1 General Description

1.1 Product Feature of Equipment Under Test

Product Feature				
Equipment	Phone			
FCC ID	A4RGE2AE			
EUT supports Radios application	GSM/EGPRS/WCDMA/HSPA/LTE/5G NR/ NFC/GNSS/WPC/WPT/UWB WLAN 11b/g/n HT20 WLAN 11a/n HT20/HT40 WLAN 11ac VHT20/VHT40/VHT80/VHT160 WLAN 11ax HE20/HE40/HE80/HE160 Bluetooth BR/EDR/LE			

Remark: The above EUT's information is declared by manufacturer. Please refer to Comments and Explanations in report summary.

EUT Information List			
S/N	Performed Test Item		
1C281FDH30005U	Conducted Measurement		

1.2 Modification of EUT

No modifications are made to the EUT during all test items.

TEL: 408 9043300 Page Number : 5 of 11

Report Template No.: BU5-FGLTE96.47 Version 2.0 Issued Date : Jun. 07, 2022

Report Version : 02

1.3 Testing Location

Test Site	Sporton International (USA) Inc.
Test Site Location	1175 Montague Expressway, Milpitas, CA 95035 TEL: 408 9043300
Test Site No.	Sporton Site No.
rest site No.	TH01-CA
Test Engineer	Kaying Xiong
Temperature	17 ~ 20 °C
Relative Humidity	39 ~ 43 %

1.4 Applicable Standards

- FCC Part 96.47
- FCC KDB 940660 D01 Part 96 CBRS Eqpt v03
- WINNF-TS-0122-V1.0.2 CBRS CBSD Test Specification

Remark:

- 1. All test items were verified and recorded according to the standards and without any deviation during the test.
- 2. The A2LA code is not including all the FCC KDB listed without accreditation.

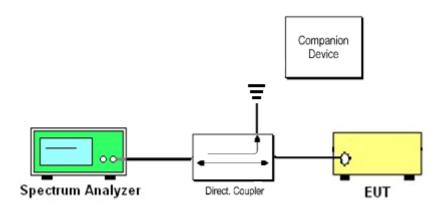
TEL: 408 9043300 Page Number : 6 of 11

Report Template No.: BU5-FGLTE96.47 Version 2.0 Issued Date : Jun. 07, 2022

Report Version : 02

2 Test Configuration of Equipment Under Test

2.1 Connection Diagram of Test System



The companion device is certified CBSD (FCC ID: S9GQ710US02)

 TEL: 408 9043300
 Page Number
 : 7 of 11

 Report Template No.: BU5-FGLTE96.47 Version 2.0
 Issued Date
 : Jun. 07, 2022

Report Version : 02

3 End User Device additional requirement

3.1 Test Requirement

FCC Part 96.47

- (a) End User Devices may operate only if they can positively receive and decode an authorization signal transmitted by a CBSD, including the frequencies and power limits for their operation.
- (1) An End User Device must discontinue operations, change frequencies, or change its operational power level within 10 seconds of receiving instructions from its associated CBSD.

3.2 Test Procedure

Following procedure can be done by applying WINNF-TS-0122-V1.0.2 CBRS CBSD Test Specification, use the certified Airspan NR CBSD (FCC ID: PIDAS2900) as companion device to show compliance with Part 96.47 requirement for End User Device (EUD):

- 1. Setup with frequency 3570-3590MHz and power level 34dBm/MHz
- 2. Enable CBSD service from Airspan ACP management
- 3. Check EUD Tx Frequency and power
- 4. Disable CBSD service from Airspan ACP management
 - a. Check EUD stops transmission within 10seconds.
- 5. Setup with frequency 3670-3690MHz and power level 24dBm/MHz
- 6. Enable CBSD service from Airspan ACP management
- 7. Check EUD Tx Frequency and power
- 8. Disable CBSD service from Airspan ACP management
 - a. Check EUD stops transmission within 10seconds.

TEL: 408 9043300 Page Number : 8 of 11

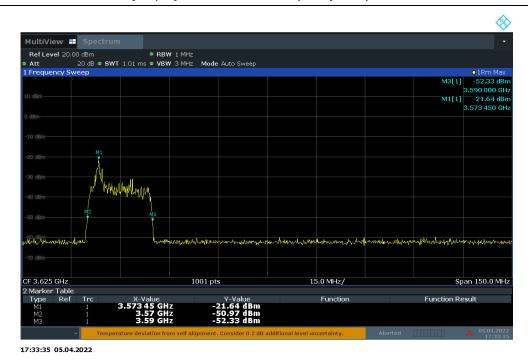
Report Template No.: BU5-FGLTE96.47 Version 2.0 Issued Date : Jun. 07, 2022

Report Version : 02

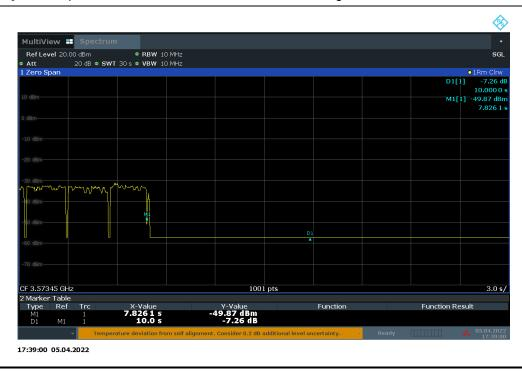
3.3 Test Result

[Step 1] Setup with frequency 3570-3590MHz and power level 34dBm/MHz

[Step 3] Check EUD Tx Frequency and power



[Step 4.a.] EUD stops transmission within 10 seconds of receiving instructions from its associated CBSD.



TEL: 408 9043300 Page Number : 9 of 11

Report Template No.: BU5-FGLTE96.47 Version 2.0 Issued Date : Jun. 07, 2022

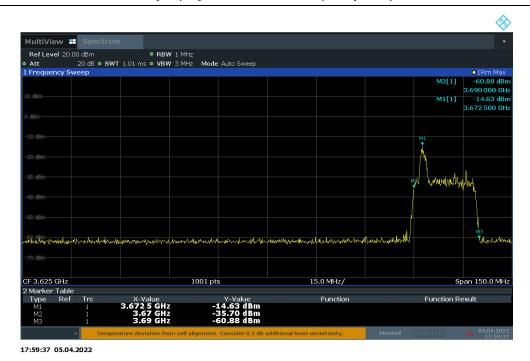
Report Version : 02



[Step 5] Setup with 3670-3690MHz & power level 24dBm/MHz

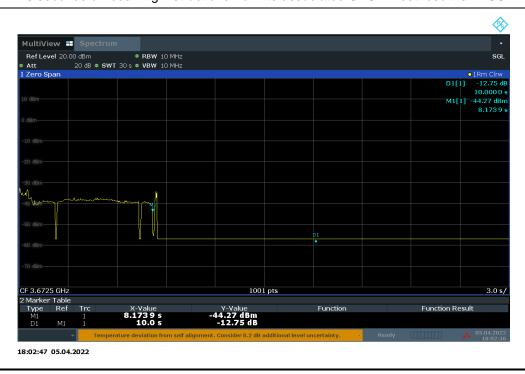
Report No.: FG220421002

[Step 7] Check EUD Tx Frequency and power



[Step 8.a.] After changing the frequency and power level,

The module (EUT) discontinues operations, change frequencies, or change its operational power level within 10 seconds of receiving instructions from its associated CBSD. Test result is PASS.



TEL: 408 9043300 Page Number : 10 of 11
Report Template No.: BU5-FGLTE96.47 Version 2.0 Issued Date : Jun. 07, 2022

Report Version : 02

4 List of Measuring Equipment

Instrument	Brand Name	Model No.	Serial No.	Characteristics	Calibration Date	Test Date	Due Date	Remark
Spectrum Analyzer	R&S	FSW43	104042	2Hz~43GHz	Nov. 18, 2021	Apr. 05, 2022	Nov. 17, 2022	TH01-CA



 TEL: 408 9043300
 Page Number
 : 11 of 11

 Report Template No.: BU5-FGLTE96.47 Version 2.0
 Issued Date
 : Jun. 07, 2022

Report Version : 02