
#### **SETUP PHOTOS** 11.


### ANTENNA PORT CONDUCTED RF MEASUREMENT SETUP



DATE: June 10, 2014 IC:: 10395A-W2


# **RADIATED RF MEASUREMENT SETUP (BELOW 1 GHz)**







DATE: June 10, 2014 IC:: 10395A-W2


## **RADIATED RF MEASUREMENT SETUP (ABOVE 1 GHz)**





## POWERLINE CONDUCTED EMISSIONS MEASUREMENT SETUP





**END OF REPORT**