

## 11. SETUP PHOTOS


# ANTENNA PORT CONDUCTED RF MEASUREMENT SETUP



DATE: June 10, 2014 IC: 10395A-W2


#### RADIATED RF MEASUREMENT SETUP (BELOW 1 GHz)







DATE: June 10, 2014 IC: 10395A-W2


### **RADIATED RF MEASUREMENT SETUP (ABOVE 1 GHz)**





#### POWERLINE CONDUCTED EMISSIONS MEASUREMENT SETUP





### **END OF REPORT**

Page 93 of 93