

11. SETUP PHOTOS


ANTENNA PORT CONDUCTED RF MEASUREMENT SETUP




DATE: MAY 13, 2015 IC: 10395A-GG1


RADIATED RF MEASUREMENT SETUP (BELOW 1 GHz)






RADIATED RF MEASUREMENT SETUP (ABOVE 1 GHz)






REPORT NO: 15U19985-E6 DATE: MAY 13, 2015 FCC ID: A4R-GG1 IC: 10395A-GG1

POWERLINE CONDUCTED EMISSIONS MEASUREMENT SETUP





END OF REPORT

Page 64 of 64