


FCC ID:A4C91005A

Test Setup Photos

1. Conducted emission main's port front view



2. Conducted emission main's port side view





3. Radiated emission (9KHz-30MHz)




4. Radiated emission (30MHz-1GHz)






5. Radiated emission (above 1GHz)



6. RF measurement setup



(BT classic)