
# 11. SETUP PHOTOS

## ANTENNA PORT CONDUCTED RF MEASUREMENT SETUP




DATE: FEBRUARY 22, 2014

IC: 649E-XE503C12


## **RADIATED RF MEASUREMENT SETUP (BELOW 1 GHz)**




Page 80 of 83




# **RADIATED RF MEASUREMENT SETUP (ABOVE 1 GHz)**






## RADIATED RF MEASUREMENT SETUP FOR PORTABLE CONFIGURATION



IC: 649E-XE503C12

# POWERLINE CONDUCTED EMISSIONS MEASUREMENT SETUP





# **END OF REPORT**

Page 83 of 83