
# 15. SETUP PHOTOS


#### ANTENNA PORT CONDUCTED RF MEASUREMENT SETUP




DATE: February 25, 2014

IC: 649E-XE503C12

## RADIATED RF MEASUREMENT SETUP (BELOW 1 GHz)






DATE: February 25, 2014 IC: 649E-XE503C12

#### RADIATED RF MEASUREMENT SETUP (ABOVE 1 GHz)






#### RADIATED RF MEASUREMENT SETUP FOR PORTABLE CONFIGURATION






### POWERLINE CONDUCTED EMISSIONS MEASUREMENT SETUP




DATE: February 25, 2014

IC: 649E-XE503C12



### **DYNAMIC FREQUENCY SELECTION MEASUREMENT SETUP**




DATE: February 25, 2014

IC: 649E-XE503C12




Page 330 of 332

## **DYNAMIC FREQUENCY SELECTION MEASUREMENT SETUP**



DATE: February 25, 2014

IC: 649E-XE503C12



# **END REPORT**