
11. **SETUP PHOTOS**


ANTENNA PORT CONDUCTED RF MEASUREMENT SETUP




DATE: February 22, 2014


IC: 649E-XE503C12


RADIATED RF MEASUREMENT SETUP (BELOW 1 GHz)






RADIATED RF MEASUREMENT SETUP (ABOVE 1 GHz)






DATE: February 22, 2014 IC: 649E-XE503C12


RADIATED RF MEASUREMENT SETUP FOR PORTABLE CONFIGURATION





POWERLINE CONDUCTED EMISSIONS MEASUREMENT SETUP





END OF REPORT

Page 54 of 54