


1. Appendix: Part 15B JBP SETUP PHOTOS(AC Conducted Test)


1) Test case 1 : Camera(Front) + Charging







2) Test case 2 : Camer(Rear) + Charging







3) Test case 5 : USB Data Communication with PC







4) Test case 6 : USB Data Communication with PC + Keyboard






5) Test case 7 : With Keyboard continuous input Key("H" Pattern) + charging







2. Appendix: Part 15B JBP SETUP PHOTOS (Radiated Test) [Below 1 GHz]


1) Test case 1 : Camera(Front) + Charging







2) Test case 2 : Camera(Rear) + Charging







3) Test case 3 : Video and Audio Play + Earphone







4) Test case 4 : Video and Audio Play + Display Out







5) Test case 5 : USB Data Communication with PC







6) Test case 6: USB Data Communication with PC + Keyboard






7) Test case 7: With Keyboard continuous input Key("H" Pattern) + charging







3. Appendix: Part 15B JBP SETUP PHOTOS (Radiated Test) [1 to 18 GHz]


1) Test case 1 : Camera(Front) + Charging







2) Test case 2 : Camera(Rear) + Charging







2) Test case 3 : Video and Audio Play + Earphone







3) Test case 4 : Video and Audio Play + Display Out





4) Test case 5 : USB Data Communication with PC





5) Test case 6: USB Data Communication with PC + Keyboard

