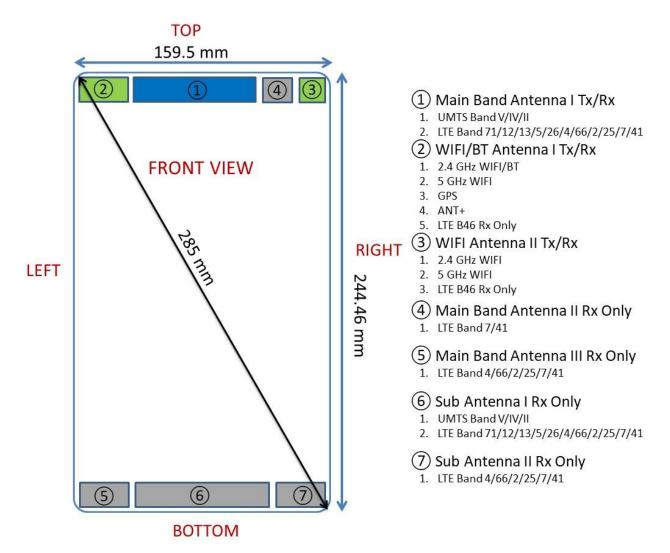
## APPENDIX F: DUT ANTENNA DIAGRAM & SAR TEST SETUP PHOTOGRAPHS


	FCC ID A3LSMT867U		SAR EVALUATION REPORT	SAMSUNG	Approved by: Quality Manager
	Test Dates:	DUT Type:			APPENDIX F:
	08/05/19 - 08/27/19	Portable Tablet			Page 1 of 7
© 201	9 PCTEST Engineering Laboratory, Ir	nc.			REV 21.3 M 02/15/2019




Note: Exact antenna dimensions and separation distances are shown in the Technical Descriptions in the FCC Filing.

Figure F-1 DUT Antenna Locations

	FCC ID A3LSMT867U		SAR EVALUATION REPORT	SAMSUNG	Approved by: Quality Manager
	Test Dates:	DUT Type:			APPENDIX F:
	08/05/19 - 08/27/19	Portable Tablet			Page 2 of 7
© 20′	9 PCTEST Engineering Laboratory, Ir	nc.			REV 21.3 M 02/15/2019




SAR Test Setup Photo 1 – Back Side at 1.6 cm




SAR Test Setup Photo 2 – Back Side at 1.5 cm

	FCC ID A3LSMT867U		SAR EVALUATION REPORT	SAMSUNG	Approved by: Quality Manager
	Test Dates:	DUT Type:			APPENDIX F:
	08/05/19 - 08/27/19	Portable Tablet			Page 3 of 7
© 201	9 PCTEST Engineering Laboratory, Ir	nc.			REV 21.3 M 02/15/2019




SAR Test Setup Photo 3 – Back Side at 0.0 cm



SAR Test Setup Photo 4 – Top Edge at 2.1 cm

FCC ID A3LSMT86		SAR EVALUATION REPORT	SAMSUNG	Approved by: Quality Manager
Test Dates:	DUT Type:			APPENDIX F:
08/05/19 - 08/27/19	Portable Tablet			Page 4 of 7
© 2019 PCTEST Engineering L	aboratory, Inc.			REV 21.3 M 02/15/2019




SAR Test Setup Photo 5 – Top Edge at 1.4 cm



SAR Test Setup Photo 6 – Top Edge at 0.0 cm

FCC ID	A3LSMT867U		SAR EVALUATION REPORT	SAMSUNG	Approved by: Quality Manager
Test Da	ates:	DUT Type:			APPENDIX F:
08/05/19	9 - 08/27/19	Portable Tablet			Page 5 of 7
© 2019 PCTES	T Engineering Laboratory, In	IC.			REV 21.3 M 02/15/2019




SAR Test Setup Photo 7 – Right Edge at 0.8 cm




SAR Test Setup Photo 8 – Right Edge at 0.0 cm

	FCC ID A3LSMT867U		SAR EVALUATION REPORT	SAMSUNG	Approved by: Quality Manager
	Test Dates:	DUT Type:			APPENDIX F:
	08/05/19 - 08/27/19	Portable Tablet			Page 6 of 7
© 201	9 PCTEST Engineering Laboratory, Ir	nc.			REV 21.3 M 02/15/2019



SAR Test Setup Photo 9 – Left Edge at 0.8 cm



SAR Test Setup Photo 10 – Left Edge at 0.0 cm

	FCC ID A3LSMT867U		SAR EVALUATION REPORT	SAMSUNG	Approved by: Quality Manager
	Test Dates:	DUT Type:			APPENDIX F:
	08/05/19 - 08/27/19	Portable Tablet			Page 7 of 7
201	2019 PCTEST Engineering Laboratory, Inc.			REV 21.3 M 02/15/2019	

©