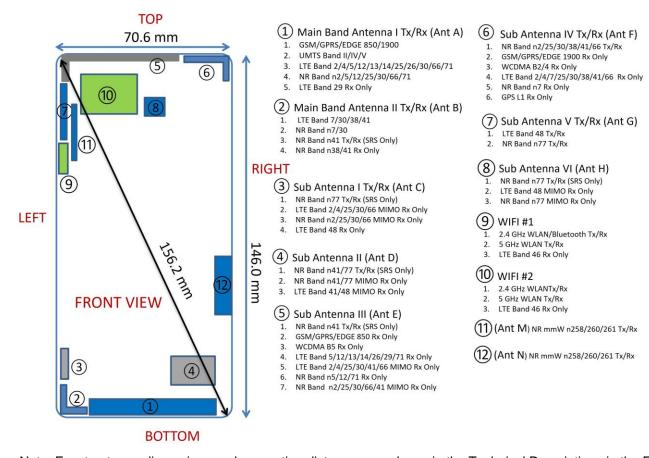
APPENDIX F: DUT ANTENNA DIAGRAM & SAR TEST SETUP PHOTOGRAPHS

FCC ID A3LSMS901U	PCTEST*	SAR EVALUATION REPORT	SAMSUNG	Approved by: Quality Manager
Test Dates:	DUT Type:			APPENDIX F:
09/12/21 - 11/08/21	Portable Handset			Page 1 of 13



Note: Exact antenna dimensions and separation distances are shown in the Technical Descriptions in the FCC Filing.

Figure F-1
DUT Antenna Locations

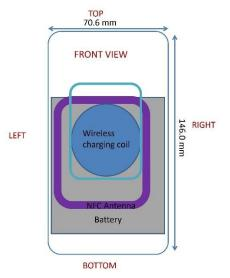




Figure F-2 NFC Antenna Locations

FCC ID A3LSMS901U	PCTEST SAR EVALUATION REPORT SAMSUNG	Approved by: Quality Manager
Test Dates:	DUT Type:	APPENDIX F:
09/12/21 - 11/08/21	Portable Handset	Page 2 of 13




SAR Test Setup Photo 1 - Head, Right Cheek, 0 mm




SAR Test Setup Photo 2 - Head, Right Tilt, 0 mm

FCC ID A3LSMS901U	Proof to be part of @ diement	SAR EVALUATION REPORT	SAMSUNG	Approved by: Quality Manager
Test Dates:	DUT Type:			APPENDIX F:
09/12/21 - 11/08/21	Portable Handset			Page 3 of 13





SAR Test Setup Photo 3 - Head, Left Cheek, 0 mm




SAR Test Setup Photo 4 - Head, Left Tilt, 0 mm

FCC ID A3LSMS901U	PCTEST SAR EV	ALUATION REPORT	NSUNG	Approved by: Quality Manager
Test Dates:	DUT Type:			APPENDIX F:
09/12/21 - 11/08/21	Portable Handset			Page 4 of 13






FCC ID A3LSMS901U	PCTEST SAR EVALUATION REPORT	Approved by: Quality Manager
Test Dates:	DUT Type:	APPENDIX F:
09/12/21 - 11/08/21	Portable Handset	Page 5 of 13




SAR Test Setup Photo 7 - Phablet, Back Side at 8mm




SAR Test Setup Photo 8 - Phablet, Back Side at 0mm

FCC ID A3LSMS901U	Proof to be part of @ diament	SAR EVALUATION REPORT	SAMSUNG	Approved by: Quality Manager
Test Dates:	DUT Type:			APPENDIX F:
09/12/21 - 11/08/21	Portable Handset			Page 6 of 13




SAR Test Setup Photo 9 – Hotspot, Front Side at 10mm




SAR Test Setup Photo 10 - Phablet, Front Side at 6mm

FCC ID A3LSMS901U	Proud to be part of @ element	SAR EVALUATION REPORT	SAMSUNG	Approved by: Quality Manager
Test Dates:	DUT Type:			APPENDIX F:
09/12/21 - 11/08/21	Portable Handset			Page 7 of 13




SAR Test Setup Photo 11 - Phablet, Front Side at 0mm




SAR Test Setup Photo 12 – Hotspot, Top Edge at 10mm

FCC ID A3LSMS901U	PCTEST* Prood to be part of @ element	SAR EVALUATION REPORT	SAMSUNG	Approved by: Quality Manager
Test Dates:	DUT Type:			APPENDIX F:
09/12/21 - 11/08/21	Portable Handset			Page 8 of 13




SAR Test Setup Photo 13 – Phablet, Top Edge at 0mm




SAR Test Setup Photo 14 – Phablet, Bottom Edge at 11mm

FCC ID A3LSMS901U	PCTEST SAR EVALUATION REPOR	T	Approved by: Quality Manager
Test Dates:	DUT Type:		APPENDIX F:
09/12/21 - 11/08/21	Portable Handset		Page 9 of 13




SAR Test Setup Photo 15 – Hotspot, Bottom Edge at 10mm




SAR Test Setup Photo 16 - Phablet, Bottom Edge at 0mm

FCC ID A3LSMS901U	PCTEST SAR EVALUATION REPORT	Approved by: Quality Manager
Test Dates:	DUT Type:	APPENDIX F:
09/12/21 - 11/08/21	Portable Handset	Page 10 of 13




SAR Test Setup Photo 17 – Hotspot, Right Edge at 10mm




SAR Test Setup Photo 18 – Phablet, Right Edge at 0mm

FCC ID A3LSMS901U	PCTEST SAR EVALUATION REPORT	Approved by: Quality Manager
Test Dates:	DUT Type:	APPENDIX F:
09/12/21 - 11/08/21	Portable Handset	Page 11 of 13



SAR Test Setup Photo 19 – Hotspot, Left Edge at 10mm



FCC ID A3LSMS901U	PCTEST* Prood to be part of @element	SAR EVALUATION REPORT	SAMSUNG	Approved by: Quality Manager
Test Dates:	DUT Type:			APPENDIX F:
09/12/21 - 11/08/21	Portable Handset			Page 12 of 13



SAR Test Setup Photo 21 – Reference Lines

FCC ID A3LSMS901U	PCTEST* Thous to be part of @ stemens:	AR EVALUATION REPORT	SAMSUNG	Approved by:
			Quality Manager	
Test Dates:	DUT Type:			APPENDIX F:
09/12/21 - 11/08/21	Portable Handset			Page 13 of 13