

HCT Co., Ltd.

74, Seoicheon-ro 578beon-gil, Majang-myeon, Icheon-si, Gyeonggi-do, 17383 KOREA Tel. +82 31 634 6300 Fax. +82 31 645 6401

Appendix E: Test Setup Photo FCC ID: A3LSMP625

File No.

HCT-SR-2402-FC002-P

#### **REVISION HISTORY**

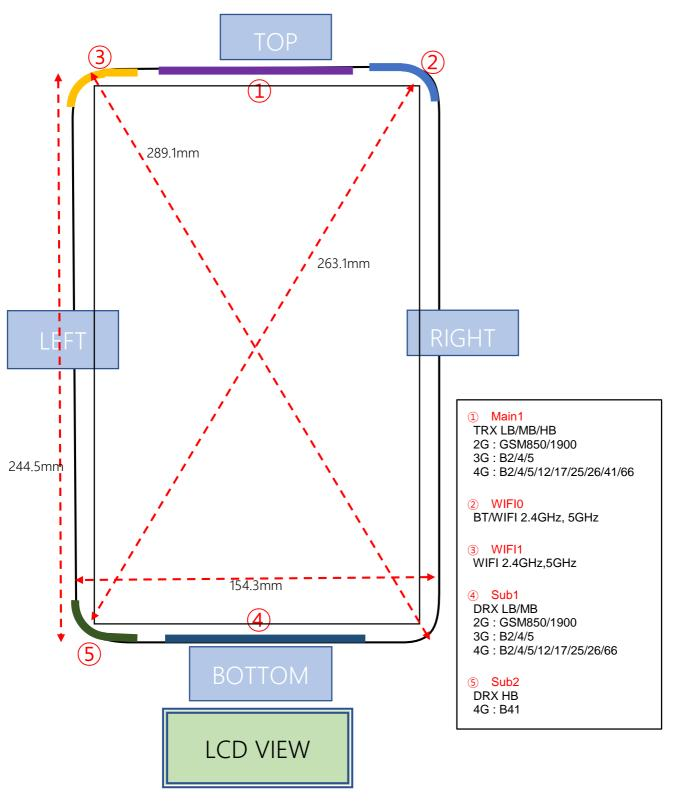
The revision history for this document is shown in table.

Revision No.	Date of Issue	Description
0	Feb. 19, 2024	Initial Release

F TP22-03 (Rev. 05) Page 1 of 10



#### - DUT Antenna Information



F TP22-03 (Rev. 05) Page 2 of 10



#### - SAR Test SETUP PHOTOGRAPHS

F TP22-03 (Rev. 05) Page 3 of 10



# 1. Body

## 1.1 Body All (ELI Phantom)




F TP22-03 (Rev. 05) Page 4 of 10



### 1.2 Body Rear




Distance of 0 mm from the EUT



Distance of 16 mm from the EUT

F TP22-03 (Rev. 05) Page 5 of 10






Distance of 13 mm from the EUT

F TP22-03 (Rev. 05) Page 6 of 10



## 1.3 Body Left



Distance of 0 mm from the EUT



Distance of 7 mm from the EUT

F TP22-03 (Rev. 05) Page 7 of 10



### 1.4 Body Right



Distance of 0 mm from the EUT



Distance of 7 mm from the EUT

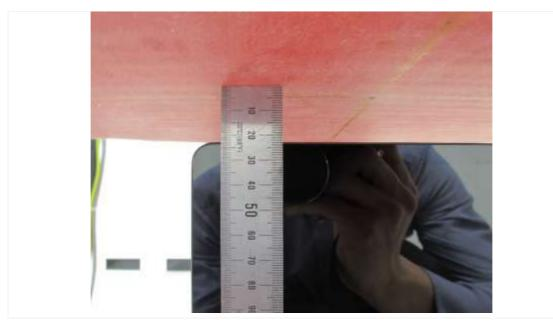
F TP22-03 (Rev. 05) Page 8 of 10



# 1.5 Body Top



Distance of 0 mm from the EUT



Distance of 23 mm from the EUT

F TP22-03 (Rev. 05) Page 9 of 10





Distance of 18 mm from the EUT

F TP22-03 (Rev. 05) Page 10 of 10