

1. Appendix: LICENSED BAND SETUP PHOTOS(Conducted Test)

1) CONDUCTED RF MEASUREMENT SETUP (WWAN)





2) CONDUCTED RF MEASUREMENT SETUP (WWAN Stability)




2. Appendix: LICENSED BAND SETUP PHOTOS(Radiated Test)


1) RADIATED RF MEASUREMENT SETUP (BELOW 1 GHz, include WWAN Receiver mode)







2) RADIATED RF MEASUREMENT SETUP (ABOVE 1 GHz)







3) RADIATED RF MEASUREMENT SETUP (ABOVE 1 GHz, WWAN Receiver mode)







4) RADIATED RF MEASUREMENT SET-UP (Axis)








5) AC LINE CONDUCTED MEASUREMENT SETUP (WWAN Receiver mode)





END OF TEST PHOTO