7. SETUP PHOTOS

Configuration 1 & 2

Edge 1 (15cm distance)



Edge 2 (15cm distance)




Edge 3 (15cm distance)




Edge 4 (15cm distance)



Top – charger above client (20cm distance)



Top – charger below client (20cm distance)





Configuration 3 & 4 Edge 1 (15cm distance)



Edge 2 (15cm distance)





Edge 3 (15cm distance)




Edge 4 (15cm distance)









Configuration 5 & 6 Edge 1 (15cm distance)



Edge 2 (15cm distance)




Edge 3 (15cm distance)




Edge 4 (15cm distance)



Top – charger below client (20cm distance)





End of Report