


13. SETUP PHOTOS

ANTENNA PORT CONDUCTED RF MEASUREMENT SETUP




Page 101 of 106





Page 102 of 106







Page 103 of 106




REPORT NO: 4788397760-E1V1





Page 104 of 106





Page 105 of 106

UL Korea, Ltd. Suwon Laboratory 218 Maeyeong-ro, Yeongtong-gu, Suwon-si, Gyeonggi-do, 16675, Korea TEL: (031) 337-9902 FAX: (031) 213-5433 UL Korea, Ltd. Confidential

This report shall not be reproduced except in full, without the written approval of UL Korea, Ltd.

POWERLINE CONDUCTED EMISSIONS MEASUREMENT SETUP





END OF REPORT

Page 106 of 106