## 16. TEST SETUP PHOTOGRAPHS

FCC ID: A3LSMJ260T1	PCTEST*	HAC (T-COIL) TEST REPORT	SAMSUNG	Approved by: Quality Manager
Filename:	Test Dates:	DUT Type:		Page 68 of 70
1M1809210181-11-R1.A3L	10/03/2018 - 10/16/2018	Portable Handset		




Figure 16-1
Test Setup for Wireless Device





Figure 16-2
Test Setup for Wireless Device

FCC ID: A3LSMJ260T1	PCTEST*	HAC (T-COIL) TEST REPORT	SAMSUNG	Approved by: Quality Manager	
Filename:	Test Dates:	DUT Type:		Page 69 of 70	
1M1809210181-11-R1.A3L	10/03/2018 - 10/16/2018	Portable Handset		Fage 09 01 70	

© 2018 PCTEST Engineering Laboratory, Inc.

REV 3.2.M 04/17/2018



Axial Radial (Transverse)
Figure 16-3

Figure 16-3
T-Coil Scan Overlay Magnetic Field Distributions

Note: Final measurement locations are indicated by a cursor on the contour plots.

FCC ID: A3LSMJ260T1	PCTEST	HAC (T-COIL) TEST REPORT	SAMSUNG	Approved by: Quality Manager	
Filename:	Test Dates:	DUT Type:		Page 70 of 70	
1M1809210181-11-R1.A3L	10/03/2018 - 10/16/2018	Portable Handset		rage 70 01 70	

© 2018 PCTEST Engineering Laboratory, Inc.

REV 3.2.M 04/17/2018