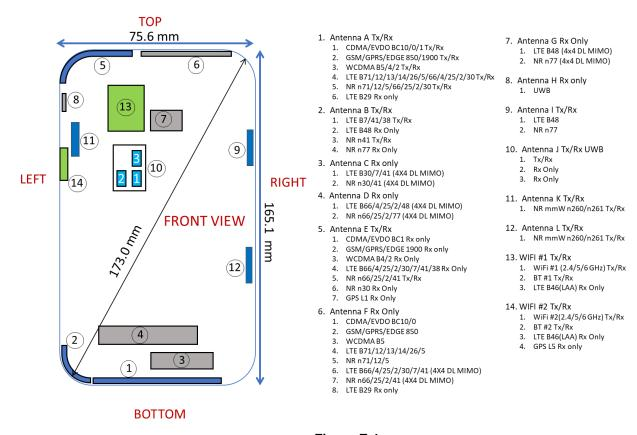
## APPENDIX E: DUT ANTENNA DIAGRAM & SAR TEST SETUP PHOTOGRAPHS

FCC ID A3LSMG998U	Proof to be part of @element	SAR EVALUATION REPORT	SAMSUNG	Approved by: Quality Manager
Test Dates:	DUT Type:			APPENDIX E:
09/29/20 - 12/14/20	Portable Handset			Page 1 of 14



## Figure E-1 DUT Antenna Locations

Note: Exact antenna dimensions and separation distances are shown in the Technical Descriptions in the FCC Filing.

FCC ID A3LSMG998U	PCTEST Proud to be part of the element	SAR EVALUATION REPORT	SAMSUNG	Approved by: Quality Manager
Test Dates:	DUT Type:			APPENDIX E:
09/29/20 - 12/14/20	Portable Handset			Page 2 of 14

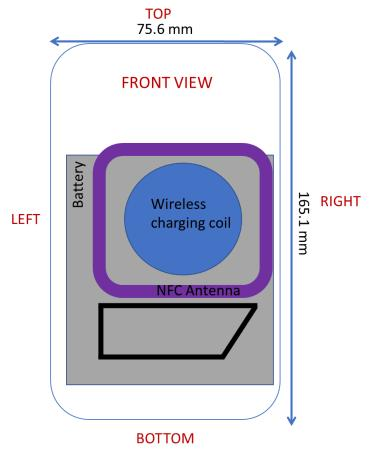
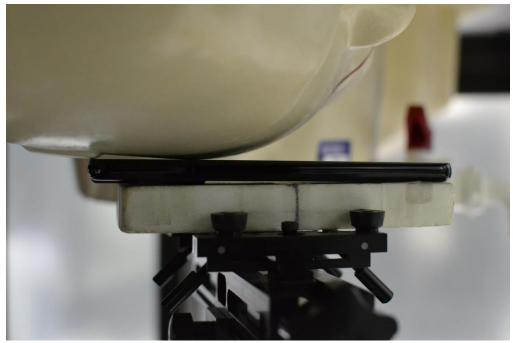



Figure E-2 NFC Antenna Locations

FCC ID A3LSMG998U	SAR EVALUATION REPORT	SAMSUNG	Approved by:  Quality Manager
Test Dates:	DUT Type:		APPENDIX E:
09/29/20 - 12/14/20	Portable Handset		Page 3 of 14




SAR Test Setup Photo 1 – Right Cheek




SAR Test Setup Photo 2 - Right Tilt

FCC ID A3LSMG998U	PCTEST* Proud to be part of @ element	SAR EVALUATION REPORT	SAMSUNG	Approved by:  Quality Manager
Test Dates:	DUT Type:			APPENDIX E:
09/29/20 - 12/14/20	Portable Handset			Page 4 of 14



SAR Test Setup Photo 3 - Left Cheek



SAR Test Setup Photo 4 - Left Tilt

FCC ID A3LSMG998U	PCTEST SAR EVALUATION REPORT	Approved by:  Quality Manager
Test Dates:	DUT Type:	APPENDIX E:
09/29/20 - 12/14/20	Portable Handset	Page 5 of 14



SAR Test Setup Photo 5 - Back Side at 15 mm



SAR Test Setup Photo 6 - Back Side at 10 mm

FCC ID A3LSMG998U	PCTEST: Noot to be port of @ same or s	Approved by: Quality Manager
Test Dates:	DUT Type:	APPENDIX E:
09/29/20 - 12/14/20	Portable Handset	Page 6 of 14




SAR Test Setup Photo 7 - Back Side at 8 mm



SAR Test Setup Photo 8 - Back Side at 0 mm

FCC ID A3LSMG998U	PCTEST* Proud to be part of @ element	SAR EVALUATION REPORT	SAMSUNG	Approved by: Quality Manager
Test Dates:	DUT Type:			APPENDIX E:
09/29/20 - 12/14/20	Portable Handset			Page 7 of 14



SAR Test Setup Photo 9 - Front Side at 10 mm



SAR Test Setup Photo 10 - Front Side at 6 mm

FCC ID A3LSMG998U	PCTEST: Noot to be port of @ same or s	Approved by: Quality Manager
Test Dates:	DUT Type:	APPENDIX E:
09/29/20 - 12/14/20	Portable Handset	Page 8 of 14




SAR Test Setup Photo 11 - Front Side at 0 mm



SAR Test Setup Photo 12 – Top Side at 10 mm

FCC ID A3LSMG998U	PCTEST: Noot to be port of @ same of the s	Approved by: Quality Manager
Test Dates:	DUT Type:	APPENDIX E:
09/29/20 - 12/14/20	Portable Handset	Page 9 of 14




SAR Test Setup Photo 13 - Top Side at 0 mm



SAR Test Setup Photo 14 – Bottom Side at 11 mm

FCC ID A3LSMG998U	PCTEST SAR EVALUATION REPORT	Approved by: Quality Manager
Test Dates:	DUT Type:	APPENDIX E:
09/29/20 - 12/14/20	Portable Handset	Page 10 of 14



SAR Test Setup Photo 15 – Bottom Side at 10 mm



SAR Test Setup Photo 16 - Bottom Side at 0 mm


FCC ID A3LSMG998U	PCTEST:  SAR EVALUATION REPORT  SAMSUNG	Approved by:  Quality Manager
Test Dates:	DUT Type:	APPENDIX E:
09/29/20 - 12/14/20	Portable Handset	Page 11 of 14



SAR Test Setup Photo 17 - Right Side at 10 mm



FCC ID A3LSMG998U	PCTEST* Proud to be part of @ element	SAR EVALUATION REPORT	SAMSUNG	Approved by:  Quality Manager
Test Dates:	DUT Type:			APPENDIX E:
09/29/20 - 12/14/20	Portable Handset			Page 12 of 14



SAR Test Setup Photo 19 - Left Side at 10 mm



SAR Test Setup Photo 20 - Left Side at 0 mm

FCC ID A3LSMG998U	PCTEST*	SAR EVALUATION REPORT	SAMSUNG	Approved by:  Quality Manager
Test Dates:	DUT Type:			APPENDIX E:
09/29/20 - 12/14/20	Portable Handset			Page 13 of 14



SAR Test Setup Photo 21 – Vertical and Horizontal Reference Lines

FCC ID A3LSMG998U	PCTEST Proud to be post of & element	SAR EVALUATION REPORT	SAMSUNG	Approved by: Quality Manager
Test Dates: 09/29/20 - 12/14/20	<b>DUT Type:</b> Portable Handset			APPENDIX E: Page 14 of 14