

HCT Co., Ltd. 74, Seoicheon-ro 578beon-gil, Majang-myeon, Icheon-si, Gyeonggi-do, 17383 KOREA Tel. +82 31 634 6300 Fax. +82 31 645 6401

Appendix A: Test Setup Photo	FCC ID A3LSMG991U File No. HCT-RF-2010-FC006-P HCT-RF-2010-FC008-P HCT-RF-2010-FC010-P HCT-RF-2010-FC012-P	HCT-RF-2010-FC007-P HCT-RF-2010-FC009-P HCT-RF-2010-FC011-P HCT-RF-2010-FC013-P	
	HCT-RF-2010-FC012-P HCT-RF-2010-FC014-P	HC1-RF-2010-FC013-P	

REVISION HISTORY


The revision history for this document is shown in table.

Revision No.	Date of Issue	Description			
0	October 29, 2020	Initial Release			




1. Radiated Test Setup Photo


Radiated spurious emissions & Restricted Band Edge (Above 1 GHz)































Radiated spurious emissions (Below 1GHz)



























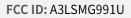




NFC Radiated Test Setup Photo for below 30 MHz:



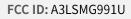











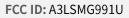

























ed Test S	etup P	hoto f	or 30 M	∕Hz ~	1 GHz	<u>:</u>					
								-	-	⊢	┝
+											
-											
-	-	-		-					-	+	+
					-	-	T	-	L	_	
		2		# # 3 -	1 .	_	-	-	-	-	
-		1	1		Y				1	-	>
	1	(1			-	8-		-		-
	15	1	-						-		1
1	//		1			10	-			1	
	/ -	_				1	_			1	1
11				1	1 1-	-		-	-	P	
-			-	1	F				1		
1	1221	1	-	-	R	1	-	1			1
1							4 14	-			

NFC Radiated Test Setup Photo for 30 MHz ~ 1 GHz



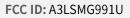

































Position: Aligned (With TA)

WPT Radiated Test Setup Photo for below 30 MHz:









































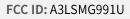
Position: Cross (With TA)









































 $\underline{\mbox{WPT Radiated Test Setup Photo for 30 \mbox{ MHz} \sim 1 \mbox{ GHz}:}$

Position: Aligned (With TA)










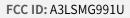



























Position: Cross (With TA)

























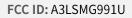

















2. Conducted Test Setup Photo








3. DFS Test Setup Photo







4. AC Power Line Conducted Test Setup Photo







WPT (Position: Aligned)





WPT (Position: Cross)