APPENDIX E: DUT ANTENNA DIAGRAM & SAR TEST SETUP PHOTOGRAPHS

FCC ID A3LSMG986W	PCTEST Proud to be part of ® democal SAR EVALUATION REPORT	SAMSUNG	Approved by: Quality Manager
Test Dates:	DUT Type:		APPENDIX E:
08/10/20	Portable Handset		Page 1 of 5

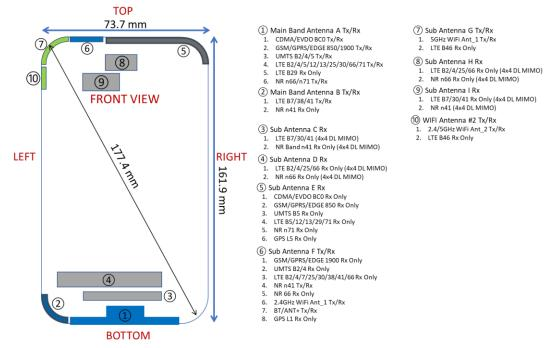


Figure E-1
DUT Antenna Locations

Note: Exact antenna dimensions and separation distances are shown in the Technical Descriptions in the FCC Filing.

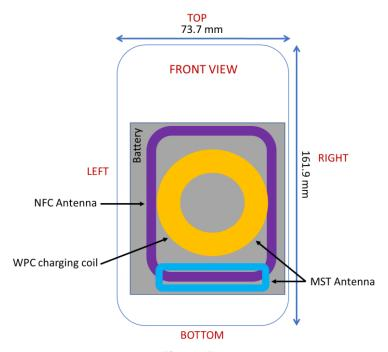

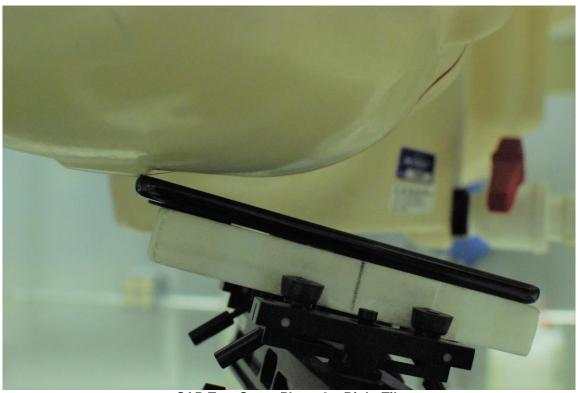


Figure E-2
WPT, NFC, MST Antenna Locations

FCC ID A3LSMG986W	PCTEST*	SAR EVALUATION REPORT	SAMSUNG	Approved by:
	Proud to be part of element			Quality Manager
Test Dates:	DUT Type:			APPENDIX E:
08/10/20	Portable Handset			Page 2 of 5




SAR Test Setup Photo 1 - Right Cheek




SAR Test Setup Photo 2 - Right Tilt

FCC ID A3LSMG986W	PCTEST SAR EVALUATION REPORT	Approved by: Quality Manager
Test Dates:	DUT Type:	APPENDIX E:
08/10/20	Portable Handset	Page 3 of 5



SAR Test Setup Photo 3 - Left Cheek



SAR Test Setup Photo 4 - Left Tilt

FCC ID A3LSMG986W	Proud to be part of @ element	SAR EVALUATION REPORT	SAMSUNG	Approved by: Quality Manager
Test Dates:	DUT Type:			APPENDIX E:
08/10/20	Portable Handset			Page 4 of 5



SAR Test Setup Photo 5 – Vertical and Horizontal Reference Lines

FCC ID A3LSMG986W	PCTEST* Proud to be part of 6 element SAR EVALUA*	TION REPORT	Approved by: Quality Manager
Test Dates:	DUT Type:		APPENDIX E:
08/10/20	Portable Handset		Page 5 of 5