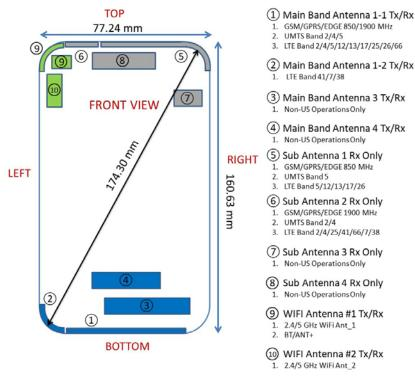
APPENDIX F: DUT ANTENNA DIAGRAM & SAR TEST SETUP PHOTOGRAPHS

FCC ID A3LSMG977KOR	PCTEST*	SAR EVALUATION REPORT	SAMSUNG	Approved by: Quality Manager
Test Dates:	DUT Type:			APPENDIX F:
04/22/19 - 05/22/19	Portable Handset			Page 1 of 11



Note: Exact antenna dimensions and separation distances are shown in the Technical Descriptions in the FCC Filing.

Figure F-1 **DUT Antenna Locations**

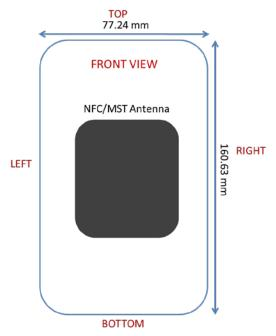




Figure F-2 **NFC Antenna Locations**

	FCC ID A3LSMG977KOR	PCTEST.	SAR EVALUATION REPORT	SAMSUNG	Approved by: Quality Manager
	Test Dates:	DUT Type:			APPENDIX F:
	04/22/19 - 05/22/19	Portable Handset			Page 2 of 11
201	9 PCTEST Engineering Laboratory, Inc.				




SAR Test Setup Photo 1 – Right Cheek




SAR Test Setup Photo 2 – Left Cheek

FCC ID A3LSMG977KOR	PCTEST*	SAR EVALUATION REPORT	SAMSUNG	Approved by: Quality Manager
Test Dates:	DUT Type:			APPENDIX F:
04/22/19 - 05/22/19	Portable Handset			Page 3 of 11



SAR Test Setup Photo 3 - Right Tilt




SAR Test Setup Photo 4 – Left Tilt

FCC ID A3LSMG977KOR	PCTEST*	SAR EVALUATION REPORT	SAMSUNG	Approved by: Quality Manager
Test Dates:	DUT Type:			APPENDIX F:
04/22/19 - 05/22/19	Portable Handset			Page 4 of 11



SAR Test Setup Photo 5 – Back Side at 1.5 cm



SAR Test Setup Photo 6 - Back Side at 1.0 cm

FCC ID A3LSMG977KOR	PCTEST'	SAR EVALUATION REPORT	SAMSUNG	Approved by: Quality Manager
Test Dates:	DUT Type:			APPENDIX F:
04/22/19 - 05/22/19	Portable Handset			Page 5 of 11




SAR Test Setup Photo 7 - Back Side at 0.7 cm



SAR Test Setup Photo 8 - Back Side at 0.0 cm

FCC ID A3LSMG977KOR	PCTEST*	SAR EVALUATION REPORT	SAMSUNG	Approved by: Quality Manager
Test Dates:	DUT Type:			APPENDIX F:
04/22/19 - 05/22/19	Portable Handset			Page 6 of 11




SAR Test Setup Photo 9 - Front Side at 1.0 cm



SAR Test Setup Photo 10 - Front Side at 0.5 cm

FCC ID A3LSMG977KOR	PCTEST SHOULD SEE LADING THE	SAR EVALUATION REPORT	SAMSUNG	Approved by: Quality Manager
Test Dates:	DUT Type:			APPENDIX F:
04/22/19 - 05/22/19	Portable Handset			Page 7 of 11



SAR Test Setup Photo 11 – Front Side at 0.0 cm



SAR Test Setup Photo 12 – Bottom Edge at 1.1 cm

FCC ID A3LSMG977KOR	PCTEST*	SAR EVALUATION REPORT	SAMSUNG	Approved by: Quality Manager
Test Dates:	DUT Type:			APPENDIX F:
04/22/19 - 05/22/19	Portable Handset			Page 8 of 11



SAR Test Setup Photo 13 – Bottom Edge at 1.0 cm




SAR Test Setup Photo 14 – Bottom Edge at 0.0 cm

FCC ID A3LSMG977KOR	PCTEST:	SAR EVALUATION REPORT	SAMSUNG	Approved by: Quality Manager
Test Dates:	DUT Type:			APPENDIX F:
04/22/19 - 05/22/19	Portable Handset			Page 9 of 11



SAR Test Setup Photo 15 – Left Edge at 1.0 cm



SAR Test Setup Photo 16 – Left Edge at 0.0 cm

FCC ID A3LSMG977KOR	PCTEST'	SAR EVALUATION REPORT	SAMSUNG	Approved by: Quality Manager
Test Dates:	DUT Type:			APPENDIX F:
04/22/19 - 05/22/19	Portable Handset			Page 10 of 11

Vertical Reference Line



SAR Test Setup Photo 17 – Vertical and Horizontal Reference Lines

FCC ID A3LSMG977KOR	PCTEST	SAR EVALUATION REPORT	SAMSUNG	Approved by: Quality Manager
Test Dates:	DUT Type:			APPENDIX F:
04/22/19 - 05/22/19	Portable Handset			Page 11 of 11