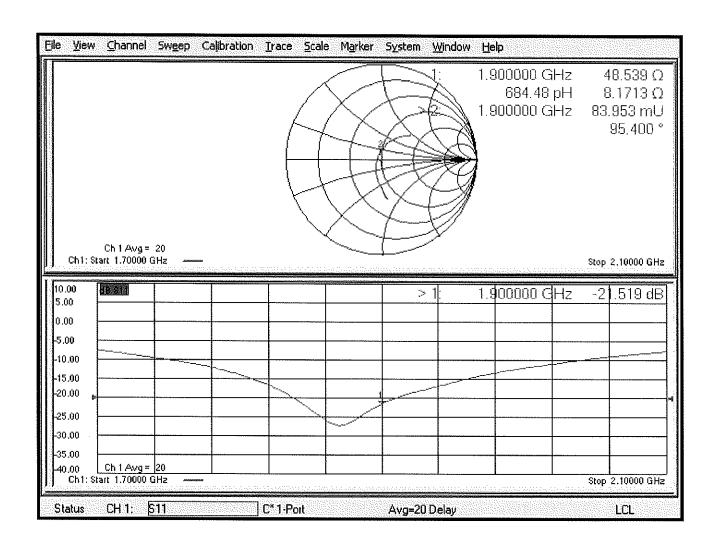
Impedance Measurement Plot for Body TSL



Calibration Laboratory of Schmid & Partner Engineering AG Zeughausstrasse 43, 8004 Zurich, Switzerland





Schweizerischer Kalibrierdienst Service suisse d'étalonnage Servizio svizzero di taratura Swiss Calibration Service

Accredited by the Swiss Accreditation Service (SAS)

The Swiss Accreditation Service is one of the signatories to the EA

Multilateral Agreement for the recognition of calibration certificates

Accreditation No.: SCS 0108

Client

PC Test

Certificate No: D2450V2-719_Aug17

CALIBRATION CERTIFICATE

Object

D2450V2 - SN:719

Calibration procedure(s)

QA CAL-05.v9 (3) A. 42-1 (444-4) (44-4)

Calibration procedure for dipole validation kits above 700 MHz

8/27/17

Extended

Calibration date:

7/19/2018

This calibration certificate documents the traceability to national standards, which realize the physical units of measurements (SI). The measurements and the uncertainties with confidence probability are given on the following pages and are part of the certificate.

All calibrations have been conducted in the closed laboratory facility: environment temperature $(22 \pm 3)^{\circ}$ C and humidity < 70%.

Calibration Equipment used (M&TE critical for calibration)

Primary Standards	ID#	Cal Date (Certificate No.)	Scheduled Calibration
Power meter NRP	SN: 104778	04-Apr-17 (No. 217-02521/02522)	Apr-18
Power sensor NRP-Z91	SN: 103244	04-Apr-17 (No. 217-02521)	Apr-18
Power sensor NRP-Z91	SN: 103245	04-Apr-17 (No. 217-02522)	Apr-18
Reference 20 d8 Attenuator	SN: 5058 (20k)	07-Apr-17 (No. 217-02528)	Apr-18
Type-N mismatch combination	SN: 5047.2 / 06327	07-Apr-17 (No. 217-02529)	Apr-18
Reference Probe EX3DV4	SN: 7349	31-May-17 (No. EX3-7349_May17)	May-18
DAE4	SN: 601	28-Mar-17 (No. DAE4-601_Mar17)	Mar-18
Secondary Standards	1D #	Check Date (in house)	Scheduled Check
Power meter EPM-442A	SN: GB37480704	07-Oct-15 (in house check Oct-16)	în house check: Oct-18
Power sensor HP 8481A	SN: US37292783	07-Oct-15 (in house check Oct-16)	In house check: Oct-18
Power sensor HP 8481A	SN: MY41092317	07-Oct-15 (in house check Oct-16)	In house check: Oct-18
RF generator R&S SMT-06	SN: 100972	15-Jun-15 (in house check Oct-16)	In house check: Oct-18
Network Analyzer HP 8753E	SN: US37390585	18-Oct-01 (in house check Oct-16)	in house check: Oct-17
	Name	Function	Signature
Calibrated by:	Michael Weber	Laboratory Technician	H.Hebes
Approved by:	Katja Pokovic	Technical Manager	All H

Issued: August 17, 2017

This calibration certificate shall not be reproduced except in full without written approval of the laboratory.

Calibration Laboratory of

Schmid & Partner
Engineering AG
Zeughausstrasse 43, 8004 Zurich, Switzerland





S Schweizerischer Kalibrierdienst
C Service suisse d'étalonnage
Servizio svizzero di taratura

Swiss Calibration Service

Accredited by the Swiss Accreditation Service (SAS)

The Swiss Accreditation Service is one of the signatories to the EA

Multilateral Agreement for the recognition of calibration certificates

Accreditation No.: SCS 0108

Glossary:

TSL

tissue simulating liquid

ConvF

sensitivity in TSL / NORM x,y,z

N/A

not applicable or not measured

Calibration is Performed According to the Following Standards:

- a) IEEE Std 1528-2013, "IEEE Recommended Practice for Determining the Peak Spatial-Averaged Specific Absorption Rate (SAR) in the Human Head from Wireless Communications Devices: Measurement Techniques", June 2013
- b) IEC 62209-1, "Measurement procedure for the assessment of Specific Absorption Rate (SAR) from hand-held and body-mounted devices used next to the ear (frequency range of 300 MHz to 6 GHz)", July 2016
- c) IEC 62209-2, "Procedure to determine the Specific Absorption Rate (SAR) for wireless communication devices used in close proximity to the human body (frequency range of 30 MHz to 6 GHz)", March 2010
- d) KDB 865664, "SAR Measurement Requirements for 100 MHz to 6 GHz"

Additional Documentation:

e) DASY4/5 System Handbook

Methods Applied and Interpretation of Parameters:

- Measurement Conditions: Further details are available from the Validation Report at the end
 of the certificate. All figures stated in the certificate are valid at the frequency indicated.
- Antenna Parameters with TSL: The dipole is mounted with the spacer to position its feed point exactly below the center marking of the flat phantom section, with the arms oriented parallel to the body axis.
- Feed Point Impedance and Return Loss: These parameters are measured with the dipole
 positioned under the liquid filled phantom. The impedance stated is transformed from the
 measurement at the SMA connector to the feed point. The Return Loss ensures low
 reflected power. No uncertainty required.
- Electrical Delay: One-way delay between the SMA connector and the antenna feed point. No uncertainty required.
- SAR measured: SAR measured at the stated antenna input power.
- SAR normalized: SAR as measured, normalized to an input power of 1 W at the antenna connector.
- SAR for nominal TSL parameters: The measured TSL parameters are used to calculate the nominal SAR result.

The reported uncertainty of measurement is stated as the standard uncertainty of measurement multiplied by the coverage factor k=2, which for a normal distribution corresponds to a coverage probability of approximately 95%.

Certificate No: D2450V2-719_Aug17

Page 2 of 8

Measurement Conditions

DASY system configuration, as far as not given on page 1.

DASY Version	DASY5	V 52.10.0
Extrapolation	Advanced Extrapolation	
Phantom	Modular Flat Phantom	
Distance Dipole Center - TSL	10 mm	with Spacer
Zoom Scan Resolution	dx, dy , $dz = 5 mm$	
Frequency	2450 MHz ± 1 MHz	

Head TSL parameters

The following parameters and calculations were applied.

	Temperature	Permittivity	Conductivity
Nominal Head TSL parameters	22.0 °C	39.2	1.80 mho/m
Measured Head TSL parameters	(22.0 ± 0.2) °C	37.8 ± 6 %	1.86 mho/m ± 6 %
Head TSL temperature change during test	< 0.5 °C		

SAR result with Head TSL

SAR averaged over 1 cm ³ (1 g) of Head TSL	Condition	
SAR measured	250 mW input power	13.3 W/kg
SAR for nominal Head TSL parameters	normalized to 1W	51.9 W/kg ± 17.0 % (k=2)

SAR averaged over 10 cm ³ (10 g) of Head TSL	condition	
SAR measured	250 mW input power	6.15 W/kg
SAR for nominal Head TSL parameters	normalized to 1W	24.3 W/kg ± 16.5 % (k=2)

Body TSL parameters

The following parameters and calculations were applied.

	Temperature	Permittivity	Conductivity
Nominal Body TSL parameters	22.0 °C	52.7	1.95 mho/m
Measured Body TSL parameters	(22.0 ± 0.2) °C	51.9 ± 6 %	2.03 mho/m ± 6 %
Body TSL temperature change during test	< 0.5 °C		

SAR result with Body TSL

SAR averaged over 1 cm ³ (1 g) of Body TSL	Condition	
SAR measured	250 mW input power	12.8 W/kg
SAR for nominal Body TSL parameters	normalized to 1W	50.1 W/kg ± 17.0 % (k=2)

SAR averaged over 10 cm ³ (10 g) of Body TSL	condition	
SAR measured	250 mW input power	6.00 W/kg
SAR for nominal Body TSL parameters	normalized to 1W	23.7 W/kg ± 16.5 % (k=2)

Certificate No: D2450V2-719_Aug17

Appendix (Additional assessments outside the scope of SCS 0108)

Antenna Parameters with Head TSL

Impedance, transformed to feed point	$55.7 \Omega + 7.0 j\Omega$
Return Loss	- 21.4 dB

Antenna Parameters with Body TSL

Impedance, transformed to feed point	51.4 Ω + 8.1 jΩ
Return Loss	- 21.8 dB

General Antenna Parameters and Design

Electrical Delay (one direction)	1.150 ns
	<u> </u>

After long term use with 100W radiated power, only a slight warming of the dipole near the feedpoint can be measured.

The dipole is made of standard semirigid coaxial cable. The center conductor of the feeding line is directly connected to the second arm of the dipole. The antenna is therefore short-circuited for DC-signals. On some of the dipoles, small end caps are added to the dipole arms in order to improve matching when loaded according to the position as explained in the "Measurement Conditions" paragraph. The SAR data are not affected by this change. The overall dipole length is still according to the Standard.

No excessive force must be applied to the dipole arms, because they might bend or the soldered connections near the feedpoint may be damaged.

Additional EUT Data

Manufactured by	SPEAG
Manufactured on	September 10, 2002

DASY5 Validation Report for Head TSL

Date: 17.08.2017

Test Laboratory: SPEAG, Zurich, Switzerland

DUT: Dipole 2450 MHz; Type: D2450V2; Serial: D2450V2 - SN: 719

Communication System: UID 0 - CW; Frequency: 2450 MHz

Medium parameters used: f = 2450 MHz; $\sigma = 1.86$ S/m; $\epsilon_r = 37.8$; $\rho = 1000$ kg/m³

Phantom section: Flat Section

Measurement Standard: DASY5 (IEEE/IEC/ANSI C63.19-2011)

DASY52 Configuration:

• Probe: EX3DV4 - SN7349; ConvF(8.12, 8.12, 8.12); Calibrated: 31.05.2017;

• Sensor-Surface: 1.4mm (Mechanical Surface Detection)

Electronics: DAE4 Sn601; Calibrated: 28.03.2017

Phantom: Flat Phantom 5.0 (front); Type: QD 000 P50 AA; Serial: 1001

DASY52 52.10.0(1446); SEMCAD X 14.6.10(7417)

Dipole Calibration for Head Tissue/Pin=250 mW, d=10mm/Zoom Scan (7x7x7)/Cube 0:


Measurement grid: dx=5mm, dy=5mm, dz=5mm

Reference Value = 112.8 V/m; Power Drift = -0.01 dB

Peak SAR (extrapolated) = 26.9 W/kg

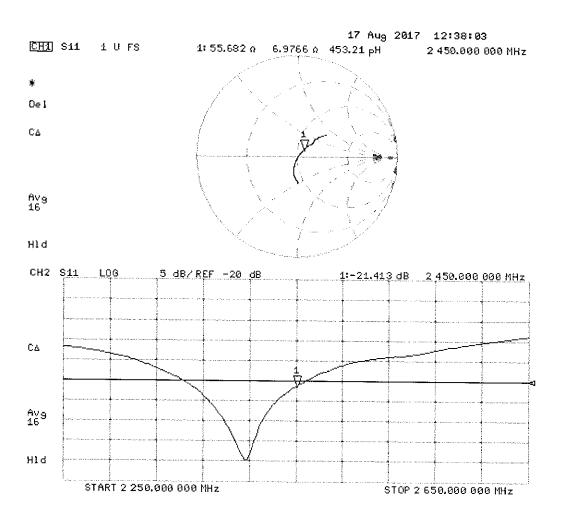
SAR(1 g) = 13.3 W/kg; SAR(10 g) = 6.15 W/kg

Maximum value of SAR (measured) = 21.6 W/kg



0 dB = 21.6 W/kg = 13.34 dBW/kg

Impedance Measurement Plot for Head TSL



DASY5 Validation Report for Body TSL

Date: 17.08.2017

Test Laboratory: SPEAG, Zurich, Switzerland

DUT: Dipole 2450 MHz; Type: D2450V2; Serial: D2450V2 - SN: 719

Communication System: UID 0 - CW; Frequency: 2450 MHz

Medium parameters used: f = 2450 MHz; $\sigma = 2.03$ S/m; $\varepsilon_r = 51.9$; $\rho = 1000$ kg/m³

Phantom section: Flat Section

Measurement Standard: DASY5 (IEEE/IEC/ANSI C63.19-2011)

DASY52 Configuration:

• Probe: EX3DV4 - SN7349; ConvF(8.1, 8.1, 8.1); Calibrated: 31.05.2017;

• Sensor-Surface: 1.4mm (Mechanical Surface Detection)

Electronics: DAE4 Sn601; Calibrated: 28.03.2017

Phantom: Flat Phantom 5.0 (back); Type: QD 000 P50 AA; Serial: 1002

• DASY52 52.10.0(1446); SEMCAD X 14.6.10(7417)

Dipole Calibration for Body Tissue/Pin=250 mW, d=10mm/Zoom Scan (7x7x7)/Cube 0:


Measurement grid: dx=5mm, dy=5mm, dz=5mm


Reference Value = 103.0 V/m; Power Drift = -0.07 dB

Peak SAR (extrapolated) = 25.2 W/kg

SAR(1 g) = 12.8 W/kg; SAR(10 g) = 6 W/kg

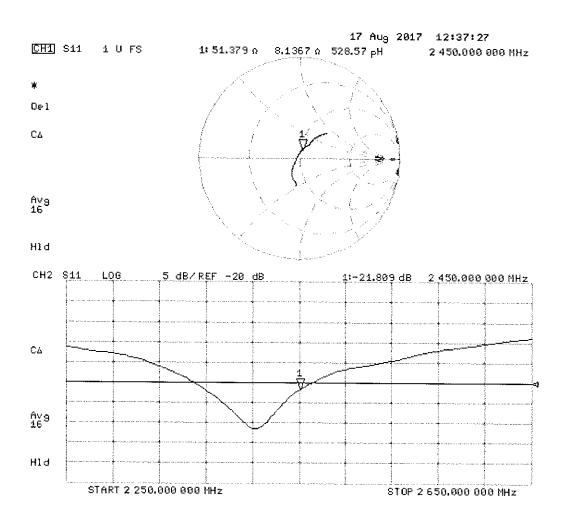
Maximum value of SAR (measured) = 19.8 W/kg





0 dB = 19.8 W/kg = 12.97 dBW/kg

Impedance Measurement Plot for Body TSL



PCTEST ENGINEERING LABORATORY, INC.



7185 Oakland Mills Road, Columbia, MD 21046 USA Tel. +1.410.290.6652 / Fax +1.410.290.6654 http://www.pctest.com



Certification of Calibration

Object D2450V2 – SN: 719

Calibration procedure(s) Procedure for Calibration Extension for SAR Dipoles.

Extended Calibration date: 07/18/2018

Description: SAR Validation Dipole at 2450 MHz.

Calibration Equipment used:

Manufacturer	Model	Description	Cal Date	Cal Interval	Cal Due	Serial Number
Agilent	E4438C	ESG Vector Signal Generator	3/24/2017	Biennial	3/24/2019	MY42082385
Agilent	8753ES	S-Parameter Network Analyzer	9/14/2017	Annual	9/14/2018	US39170118
Amplifier Research	15S1G6	Amplifier	CBT	N/A	CBT	433971
Anritsu	ML2495A	Power Meter	11/28/2017	Annual	11/28/2018	1039008
Anritsu	MA2411B	Pulse Power Sensor	3/2/2018	Annual	3/2/2019	1207364
Anritsu	MA2411B	Pulse Power Sensor	11/15/2017	Annual	11/15/2018	1339007
Control Company	4040	Therm./Clock/Humidity Monitor	3/31/2017	Biennial	3/31/2019	170232394
Control Company	4352	Ultra Long Stem Thermometer	5/2/2017	Biennial	5/2/2019	170330156
Keysight	772D	Dual Directional Coupler	CBT	N/A	CBT	MY52180215
Keysight Technologies	85033E	Standard Mechanical Calibration Kit (DC to 9GHz, 3.5mm)	6/4/2018	Annual	6/4/2019	MY53401181
Mini-Circuits	BW-N20W5+	DC to 18 GHz Precision Fixed 20 dB Attenuator	CBT	N/A	CBT	N/A
Mini-Circuits	NLP-2950+	Low Pass Filter DC to 2700 MHz	CBT	N/A	CBT	N/A
Narda	4772-3	Attenuator (3dB)	CBT	N/A	CBT	9406
Pasternack	PE2209-10	Bidirectional Coupler	CBT	N/A	CBT	N/A
Pasternack	PE5011-1	Torque Wrench	7/19/2017	Biennial	7/19/2019	N/A
SPEAG	DAE4	Dasy Data Acquisition Electronics	3/7/2018	Annual	3/7/2019	1368
SPEAG	DAE4	Dasy Data Acquisition Electronics	8/9/2017	Annual	8/9/2018	1323
SPEAG	DAK-3.5	Dielectric Assessment Kit	9/12/2017	Annual	9/12/2018	1091
SPEAG	ES3DV3	SAR Probe	3/13/2018	Annual	3/13/2019	3319
SPEAG	ES3DV3	SAR Probe	8/14/2017	Annual	8/14/2018	3332

Measurement Uncertainty = $\pm 23\%$ (k=2)

	Name	Function	Signature
Calibrated By:	Brodie Halbfoster	Test Engineer	BRODTE HALBFOSTER
Approved By:	Kaitlin O'Keefe	Senior Technical Manager	30K

Object:	Date Issued:	Dogo 1 of 4
D2450V2 – SN: 719	07/18/2018	Page 1 of 4

DIPOLE CALIBRATION EXTENSION

Per KDB 865664 D01, calibration intervals of up to three years may be considered for reference dipoles when it is demonstrated that the SAR target, impedance and return loss of a dipole have remained stable according to the following requirements:

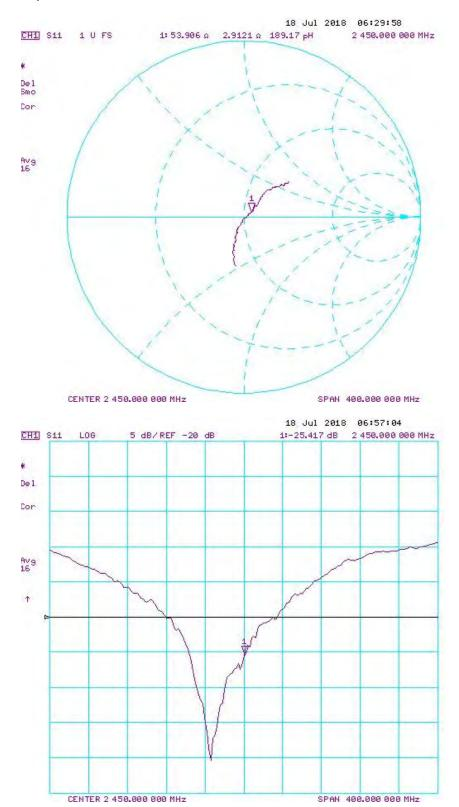
- 1. The measured SAR does not deviate more than 10% from the target on the calibration certificate.
- 2. The return-loss does not deviate more than 20% from the previous measurement and meets the required 20dB minimum return-loss requirement.
- 3. The measurement of real or imaginary parts of impedance does not deviate more than 5Ω from the previous measurement.

The following dipole was checked to pass the above 3 requirements to have 2-year calibration period from the calibration date:

Date	Extension Date	Certificate Electrical Delay (ns)	Head (1g) W/kg @ 20.0 dBm	dBm	(%)	VV/kg @ 20.0 dBm	(10g) W/kg @ 20.0 dBm		Certificate Impedance Head (Ohm) Real	Measured Impedance Head (Ohm) Real	Difference (Ohm) Real	Certificate Impedance Head (Ohm) Imaginary	Measured Impedance Head (Ohm) Imaginary	Difference (Ohm) Imaginary	Certificate Return Loss Head (dB)	Head (dB)	Deviation (%)	
8/17/2017	7/18/2018	1.150	5.19	5.46	5.20%	2.43	2.51	3.29%	55.7	53.9	1.8	7.0	2.9	4.1	-21.4	-25.4	-18.70%	PASS
Calibration Date	Extension Date	Certificate Electrical Delay (ns)		Body SAR (1g)	(9/)	Certificate SAR Target Body (10g) W/kg @ 20.0 dBm	(10a) W/ka @	Deviation 10g (%)	Certificate Impedance Body (Ohm) Real	Measured Impedance Body (Ohm) Real	Difference (Ohm) Real	Certificate Impedance Body (Ohm) Imaginary	Measured Impedance Body (Ohm) Imaginary	Difference (Ohm) Imaginary	Certificate Return Loss Body (dB)	Measured Return Loss Body (dB)	Deviation (%)	PASS/FAIL
8/17/2017	7/18/2018	1.150	5.01	5.19	3.59%	2.37	2.38	0.42%	51.4	50.2	1.2	8.1	5.9	2.2	-21.8	-24.6	-12.80%	PASS

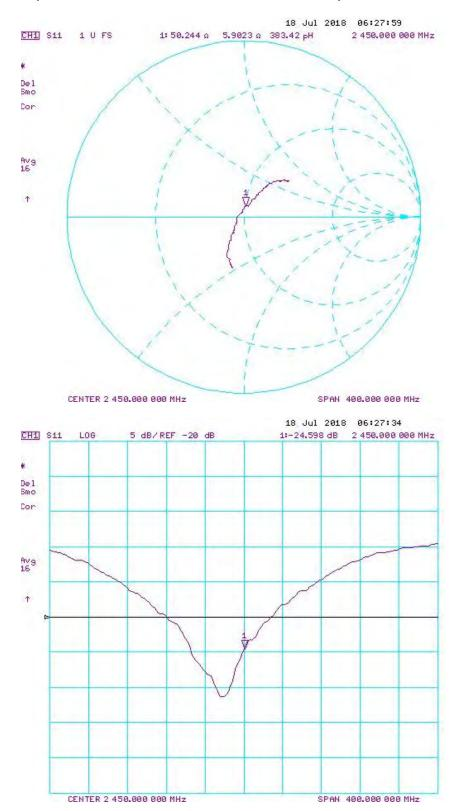
Object:	Date Issued:	Dogo 2 of 4
D2450V2 – SN: 719	07/18/2018	Page 2 of 4

Impedance & Return-Loss Measurement Plot for Head TSL



Object:	Date Issued:	Dogo 2 of 4
D2450V2 – SN: 719	07/18/2018	Page 3 of 4

Impedance & Return-Loss Measurement Plot for Body TSL



Object:	Date Issued:	Dogo 4 of 4
D2450V2 – SN: 719	07/18/2018	Page 4 of 4

DIPOLE CALIBRATION EXTENSION

Per KDB 865664 D01, calibration intervals of up to three years may be considered for reference dipoles when it is demonstrated that the SAR target, impedance and return loss of a dipole have remained stable according to the following requirements:

- The measured SAR does not deviate more than 10% from the target on the calibration certificate.
- 2. The return-loss does not deviate more than 20% from the previous measurement and meets the required 20dB minimum return-loss requirement.
- 3. The measurement of real or imaginary parts of impedance does not deviate more than 5Ω from the previous measurement.

The following dipole was checked to pass the above 3 requirements to have 2-year calibration period from the calibration date:

Culoriston	Difference Chain	Certificall Cestroal Cescy (ref)	Cartricons GAR Target Fixed (1g) W/kg (5) 31 0 dBm	How SAR (1g) Who to so o dan	Deviation to	Confloration SAR Tangest Haird (10g) Wilding to 20 G OBM	Head IAP (10)) W/Ng @ (10)) W/Ng @	Dretation (Rg (%)	Certification Impodusce Head (Chin) Real	Africanid Impoderce Hend (Crim) Real	Difference (Crum) Alleri	Certificate Impedance thad (Chrr) imaginary	Measured Impartation Head (Chirt) Impolitory	Carrientes (Ontri) Imaginary	Commission Religion Losse Helad (201)	Minimumid Firsturn Loss Heist (GD)	Dentation (%)	"Manmai(
8/17/2017	7/16/2018	1.150	5 19	2.40	0.00%	2.43	251	0.20%	56.7	63.0	1.0	7.0	2.0	- 41	-21.4	-26.4	-18.70%	PASS
Caloratory DMII	Extension Date	Certificate Electrical Carry (net	Dernicotte SAR Target Body (1g) W/ng (8 20 0 (67n	Montand Unity SAR (1)3 Who © 20.0 clary	December 10	Centrodii SARTarget Sedy (10g) Wing (§ 20.0 080)	Minnested 1907/ MAR (100) White Sir 20 0 days	Country JPg (W)	Certificale Impatitivisti (lody (Cleri) Real	Measured Imperance Body (Crini Inch	Ofference (Cherry House	Contribute Impedance Body (Chri) Iringrary	Measured impediates Blody (Chrr) Imaginary	Otherston (Other) Imaginary	Continuents Highland Loss Discy Later	Montaged Robert Lose Edity (SR)	Oceanion (M)	WASHING ME
8/17/2017	771872018	1 150	6.D1	5-1E	3.50%	2.37	7,38	0.62%	51.4	10.7	12	8.1	0.0	2.7	-21.6	524.6	-12 60%	PASS

Object:	Date Issued:	Page 2 of 4
D2450V2 - SN: 719	07/18/2018	Fage 2 014

Calibration Laboratory of Schmid & Partner **Engineering AG** Zeughausstrasse 43, 8004 Zurich, Switzerland





Schweizerischer Kallbrierdienst Service suisse d'étalonnage Servizio svizzero di taratura **Swiss Calibration Service**

Accredited by the Swiss Accreditation Service (SAS) The Swiss Accreditation Service is one of the signatories to the EA Multilateral Agreement for the recognition of calibration certificates Accreditation No.: SCS 0108

PC Test

Certificate No: D2450V2-797_Sep17

CALIBRATION CERTIFICATE

Object

D2450V2 - SN:797

Calibration procedure(s)

QA CAL-05.v9

Calibration procedure for dipole validation kits above 700 MHz

Calibration date:

September 11, 2017

700 MHz 360 17 10/03/2019 Extended PMV J/20/2018

This calibration certificate documents the traceability to national standards, which realize the physical units of measurements (SI). The measurements and the uncertainties with confidence probability are given on the following pages and are part of the certificate.

All calibrations have been conducted in the closed laboratory facility; environment temperature (22 ± 3) °C and humidity < 70%.

Calibration Equipment used (M&TE critical for calibration)

Primary Standards	ID#	Cal Date (Certificate No.)	Scheduled Calibration
Power meter NRP	SN: 104778	04-Apr-17 (No. 217-02521/02522)	Apr-18
Power sensor NRP-Z91	SN: 103244	04-Apr-17 (No. 217-02521)	Apr-18
Power sensor NRP-Z91	SN: 103245	04-Apr-17 (No. 217-02522)	Apr-18
Reference 20 dB Attenuator	SN: 5058 (20k)	07-Apr-17 (No. 217-02528)	Apr-18
Type-N mismatch combination	SN: 5047,2 / 08327	07-Apr-17 (No. 217-02529)	Apr-18
Reference Probe EX3DV4	SN: 7349	31-May-17 (No. EX3-7349_May17)	May-18
DAE4	SN: 601	28-Mar-17 (No. DAE4-601_Mar17)	Mar-18
Secondary Standards	ID#	Check Date (in house)	Scheduled Check
Power meter EPM-442A	SN: GB37480704	07-Oct-15 (in house check Oct-16)	In house check: Oct-18
Power sensor HP 8481A	SN; US37292783	07-Oct-15 (in house check Oct-16)	In house check: Oct-18
Power sensor HP 8481A	SN: MY41092317	07-Oct-15 (in house check Oct-16)	In house check: Oct-18
RF generator R&S SMT-08	SN: 100972	15-Jun-15 (in house check Oct-16)	in house check: Oct-18
Network Analyzer HP 8753E	SN: US37390585	18-Oct-01 (in house check Oct-16)	In house check: Oct-17
	Name	Function	Signature
Calibrated by:	Michael Weber	Laboratory Technician	MULCO
			11110X
Approved by:	Katja Pokovic	Technical Manager	DOM.
		· · · · · · · · · · · · · · · · · · ·	10-00

Issued: September 11, 2017

Certificate No: D2450V2-797_Sep17

This calibration certificate shall not be reproduced except in full without written approval of the laboratory.

Calibration Laboratory of

Schmid & Partner Engineering AG Zeughausstrasse 43, 8004 Zurich, Switzerland





Schweizerlscher Kalibrierdienst S Service suisse d'étalonnage C Servizio svizzero di taratura **Swiss Calibration Service**

Accreditation No.: SCS 0108

Accredited by the Swiss Accreditation Service (SAS) The Swiss Accreditation Service is one of the signatories to the EA Multilateral Agreement for the recognition of calibration certificates

Glossarv:

TSL

tissue simulating liquid

ConvF

sensitivity in TSL / NORM x,v,z

N/A

not applicable or not measured

Calibration is Performed According to the Following Standards:

- a) IEEE Std 1528-2013, "IEEE Recommended Practice for Determining the Peak Spatial-Averaged Specific Absorption Rate (SAR) in the Human Head from Wireless Communications Devices: Measurement Techniques", June 2013
- b) IEC 62209-1, "Measurement procedure for the assessment of Specific Absorption Rate (SAR) from hand-held and body-mounted devices used next to the ear (frequency range of 300 MHz to 6 GHz)", July 2016
- c) IEC 62209-2, "Procedure to determine the Specific Absorption Rate (SAR) for wireless communication devices used in close proximity to the human body (frequency range of 30 MHz to 6 GHz)", March 2010
- d) KDB 865664, "SAR Measurement Requirements for 100 MHz to 6 GHz"

Additional Documentation:

e) DASY4/5 System Handbook

Methods Applied and Interpretation of Parameters:

- Measurement Conditions: Further details are available from the Validation Report at the end of the certificate. All figures stated in the certificate are valid at the frequency indicated.
- Antenna Parameters with TSL: The dipole is mounted with the spacer to position its feed point exactly below the center marking of the flat phantom section, with the arms oriented parallel to the body axis.
- Feed Point Impedance and Return Loss: These parameters are measured with the dipole positioned under the liquid filled phantom. The impedance stated is transformed from the measurement at the SMA connector to the feed point. The Return Loss ensures low reflected power. No uncertainty required.
- Electrical Delay: One-way delay between the SMA connector and the antenna feed point. No uncertainty required.
- SAR measured: SAR measured at the stated antenna input power.
- SAR normalized: SAR as measured, normalized to an input power of 1 W at the antenna connector.
- SAR for nominal TSL parameters: The measured TSL parameters are used to calculate the nominal SAR result,

The reported uncertainty of measurement is stated as the standard uncertainty of measurement multiplied by the coverage factor k=2, which for a normal distribution corresponds to a coverage probability of approximately 95%.

Measurement Conditions

DASY system configuration, as far as not given on page 1.

DASY Version	DASY5	V52.10,0
Extrapolation	Advanced Extrapolation	
Phantom	Modular Flat Phantom	-
Distance Dipole Center - TSL	10 mm	with Spacer
Zoom Scan Resolution	dx, dy , $dz = 5 mm$	
Frequency	2450 MHz ± 1 MHz	

Head TSL parameters

The following parameters and calculations were applied.

	Temperature	Permittivity	Conductivity
Nominal Head TSL parameters	22.0 °C	39.2	1.80 mho/m
Measured Head TSL parameters	(22.0 ± 0.2) °C	37.8 ± 6 %	1.86 mho/m ± 6 %
Head TSL temperature change during test	< 0.5 °C		

SAR result with Head TSL

SAR averaged over 1 cm ³ (1 g) of Head TSL	Condition	
SAR measured	250 mW input power	13.5 W/kg
SAR for nominal Head TSL parameters	normalized to 1W	52.7 W/kg ± 17.0 % (k=2)

SAR averaged over 10 cm ³ (10 g) of Head TSL	condition	
SAR measured	250 mW input power	6.28 W/kg
SAR for nominal Head TSL parameters	normalized to 1W	24.8 W/kg ± 16.5 % (k=2)

à

Body TSL parameters

The following parameters and calculations were applied.

	Temperature	Permittivity	Conductivity
Nominal Body TSL parameters	22.0 °C	52.7	. 1.95 mho/m
Measured Body TSL parameters	(22.0 ± 0.2) °C	51.9 ± 6 %	2.04 mho/m ± 6 %
Body TSL temperature change during test	< 0.5 °C	Military and	

SAR result with Body TSL

SAR averaged over 1 cm³ (1 g) of Body TSL	Condition	
SAR measured	250 mW input power	13.1 W/kg
SAR for nominal Body TSL parameters	normalized to 1W	51.1 W/kg ± 17.0 % (k≃2)

SAR averaged over 10 cm ³ (10 g) of Body TSL	condition	
SAR measured	250 mW input power	6.14 W/kg
SAR for nominal Body TSL parameters	normalized to 1W	24.2 W/kg ± 16.5 % (k=2)

Appendix (Additional assessments outside the scope of SCS 0108)

Antenna Parameters with Head TSL

Impedance, transformed to feed point	53.8 Ω + 7.4 jΩ
Return Loss	- 21.9 dB

Antenna Parameters with Body TSL

Impedance, transformed to feed point	49.7 Ω + 9.1 jΩ
Return Loss	- 20,9 dB

General Antenna Parameters and Design

	<u>,</u>
I Floatrical Delay (one direction)	l 1.152 ns l
Electrical Delay (one direction)	I 1.152 ns I

After long term use with 100W radiated power, only a slight warming of the dipole near the feedpoint can be measured.

The dipole is made of standard semirigid coaxial cable. The center conductor of the feeding line is directly connected to the second arm of the dipole. The antenna is therefore short-circuited for DC-signals. On some of the dipoles, small end caps are added to the dipole arms in order to improve matching when loaded according to the position as explained in the "Measurement Conditions" paragraph. The SAR data are not affected by this change. The overall dipole length is still according to the Standard.

No excessive force must be applied to the dipole arms, because they might bend or the soldered connections near the feedpoint may be damaged.

Additional EUT Data

Manufactured by	SPEAG		
Manufactured on	January 24, 2006		

-در در در

DASY5 Validation Report for Head TSL

Date: 11.09.2017

Test Laboratory: SPEAG, Zurich, Switzerland

DUT: Dipole 2450 MHz; Type: D2450V2; Serial: D2450V2 - SN: 797

Communication System: UID 0 - CW; Frequency: 2450 MHz

Medium parameters used: f = 2450 MHz; $\sigma = 1.86$ S/m; $\varepsilon_r = 37.8$; $\rho = 1000$ kg/m³

Phantom section: Flat Section

Measurement Standard: DASY5 (IEEE/IEC/ANSI C63.19-2011)

DASY52 Configuration:

• Probe: EX3DV4 - SN7349; ConvF(8.12, 8.12, 8.12); Calibrated: 31.05.2017;

• Sensor-Surface: 1.4mm (Mechanical Surface Detection)

Electronics: DAE4 Sn601; Calibrated: 28.03.2017

Phantom: Flat Phantom 5.0 (front); Type: QD 000 P50 AA; Serial: 1001

DASY52 52.10.0(1446); SEMCAD X 14.6.10(7417)

Dipole Calibration for Head Tissue/Pin=250 mW, d=10mm/Zoom Scan (7x7x7)/Cube 0:

Measurement grid: dx=5mm, dy=5mm, dz=5mm

Reference Value = 113.5 V/m; Power Drift = -0.08 dB

Peak SAR (extrapolated) = 26.9 W/kg

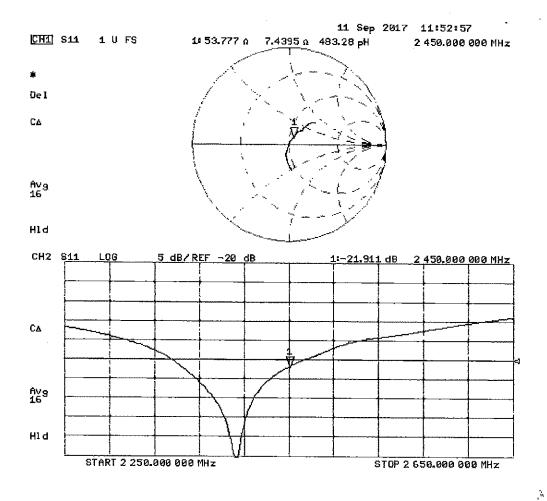
SAR(1 g) = 13.5 W/kg; SAR(10 g) = 6.28 W/kg

Maximum value of SAR (measured) = 21.6 W/kg



0 dB = 21.6 W/kg = 13.34 dBW/kg

Impedance Measurement Plot for Head TSL



DASY5 Validation Report for Body TSL

Date: 11.09.2017

Test Laboratory: SPEAG, Zurich, Switzerland

DUT: Dipole 2450 MHz; Type: D2450V2; Serial: D2450V2 - SN: 797

Communication System: UID 0 - CW; Frequency: 2450 MHz

Medium parameters used: f = 2450 MHz; $\sigma = 2.04$ S/m; $\epsilon_r = 51.9$; $\rho = 1000$ kg/m³

Phantom section: Flat Section

Measurement Standard: DASY5 (IEEE/IEC/ANSI C63.19-2011)

DASY52 Configuration:

Probe: EX3DV4 - SN7349; ConvF(8.1, 8.1, 8.1); Calibrated: 31.05.2017;

Sensor-Surface: 1.4mm (Mechanical Surface Detection)

Electronics: DAE4 Sn601; Calibrated: 28.03.2017

Phantom: Flat Phantom 5.0 (back); Type: QD 000 P50 AA; Serial: 1002

DASY52 52.10.0(1446); SEMCAD X 14.6.10(7417)

Dipole Calibration for Body Tissue/Pin=250 mW, d=10mm/Zoom Scan (7x7x7)/Cube 0:


Measurement grid: dx=5mm, dy=5mm, dz=5mm

Reference Value = 105.4 V/m; Power Drift = -0.08 dB

Peak SAR (extrapolated) = 25.6 W/kg

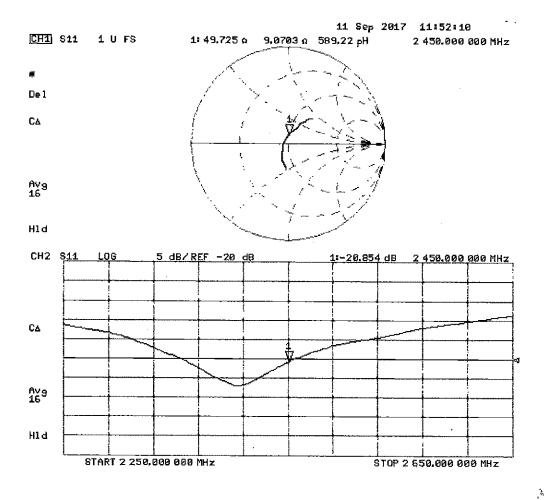
SAR(1 g) = 13.1 W/kg; SAR(10 g) = 6.14 W/kg

Maximum value of SAR (measured) = 20.3 W/kg



0 dB = 20.3 W/kg = 13.07 dBW/kg

Impedance Measurement Plot for Body TSL



PCTEST ENGINEERING LABORATORY, INC.



18855 Adams Ct, Morgan Hill, CA 95037 USA Tel, +1.410.290.6652 / Fax +1.410.290.6654 http://www.pctest.com



Certification of Calibration

Object

D2450V2 - SN: 797

Calibration procedure(s)

Procedure for Calibration Extension for SAR Dipoles.

Extended Calibration date:

September 11, 2018

Description:

SAR Validation Dipole at 2450 MHz.

Calibration Equipment used:

Manufacturer	Model	Description	Cal Date	Cal Interval	Cal Due	Serial Number
Control Company	4040	Therm./Clock/Humidity Monitor	3/31/2017	Biennial	3/31/2019	170232394
Control Company	4352	Ultra Long Stem Thermometer	5/2/2017	Biennial	5/2/2019	170330156
Amplifier Research	15S1G6	Amplifier	CBT	N/A	CBT	433971
Narda	4772-3	Attenuator (3dB)	CBT	N/A	CBT	9406
Keysight	7720	Dual Directional Coupler	CBT	N/A	CBT	MY52180215
Keysight Technologies	85033E	Standard Mechanical Calibration Kit (DC to 9GHz, 3.5mm)	6/4/2018	Annuai	6/4/2019	MY53401181
Agilent	8753ES	S-Parameter Vector Network Analyzer	8/30/2018	Annuai	8/30/2019	MY40003841
Mini-Circuits	BW-N20W5+	DC to 18 GHz Precision Fixed 20 dB Attenuator	CBT .	N/A	CBT	N/A
SPEAG	DAK-3,5	Dielectric Assessment Kit	5/15/2018	Annual	5/15/2019	1070
SPEAG	EX3DV4	SAR Probe	7/20/2018	Annual	7/20/2019	7410
SPEAG	DAE4	Dasy Data Acquisition Electronics	7/11/2018	Annual	7/11/2019	1322
SPEAG	ES3DV3	SAR Probe	3/13/2018	Annual	3/13/2019	3319
SPEAG	DAE4	Dasy Data Acquisition Electronics	3/7/2018	Annual	3/7/2019	1368
Anritsu	MA2411B	Pulse Power Sensor	3/2/2018	Annual	3/2/2019	1207364
Anritsu	MA2411B	Puise Power Sensor	3/2/2018	Annual	3/2/2019	1339018
Anritsu	ML2495A	Power Meter	10/22/2017	Annual	10/22/2018	1328004
Aglient	N5182A	MXG Vector Signal Generator	4/18/2018	Annual	4/18/2019	MY47420800
Seekonk	NC-100	Torque Wrench	7/11/2018	Annual	7/11/2019	N/A
MiniCircuits	VLF-6000+	Low Pass Filter	CBT	N/A	СВТ	N/A
Narda	4014C-6	4 - 8 GHz SMA 6 dB Directional Coupler	СВТ	N/A	CBT	N/A

Note: CBT (Calibrated Before Testing). Prior to testing, the measurement paths containing a cable, amplifier, attenuator, coupler or filter were connected to a calibrated source (i.e. a signal generator) to determine the losses of the measurement path.

Measurement Uncertainty = $\pm 23\%$ (k=2)

	Name	Function	Signature
Calibrated By:	Brodie Halbfoster	Team Lead Engineer	BAOPTE HALBFOSTER
Approved By:	Kaitlin O'Keefe	Senior Technical Manager	20K

Object:	Date Issued:	Page 1 of 4
D2450V2 – SN; 797	09/11/2018	

DIPOLE CALIBRATION EXTENSION

Per KDB 865664 D01, calibration intervals of up to three years may be considered for reference dipoles when it is demonstrated that the SAR target, impedance and return loss of a dipole have remained stable according to the following requirements:

- The measured SAR does not deviate more than 10% from the target on the calibration certificate.
- 2. The return-loss does not deviate more than 20% from the previous measurement and meets the required 20dB minimum return-loss requirement.
- 3. The measurement of real or imaginary parts of impedance does not deviate more than 5Ω from the previous measurement.

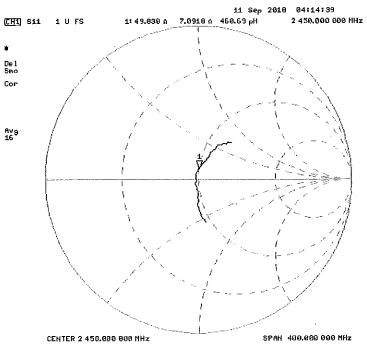
The following dipole was checked to pass the above 3 requirements to have 2-year calibration period from the calibration date:

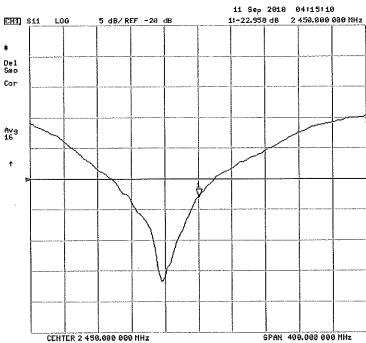
Calibration Date	Extension Date	Certificate Electrical Delay (ns)	Certificate SAR Target Head (1g) W/kg @ 20.0 dBm	Measured Head SAR (1g) W/kg @ 20.0 dBm	Devation (b)	Certificata SAR Target Head (10g) W/kg @ 20.0 dBm	Measured Head SAR (10g) W/kg @ 20.0 dBm	Deviation 10g (%)	Certificate Impedance Head (Ohm) Real	Measured Impedance Head (Ohm) Real	Difference (Ohm) Real	Gertficate (Impedance Head (Chm) Imaginary	Measured Impedance Head (Ohin) Imaginary	Difference (Ohm) Imaginary	Certificate Return Loss Head (dB)	Measured Return Loss Head (dB)	Deviation (%6)	PASS/FAIL
9/11/2017	9/11/2018	1.152	5.27	5.52	4.74%	2.48	2.54	2.42%	53.8	49.8	4	7.4	7.1	0.3	-21.9	-23	-4, 80%	PASS

Calibration Date	Extension Onte	Certificate Electrical Delay (ns)	Certificate SAR Target Body (1g) W/kg @ 20.0 dBm	JAIN OF CO.	Deviation 1g (%)	Gertificate SAR Target Body (10g) W/kg @ 20.0 dBm	Measured Body SAR (10g) W/kg @ 20,0 dBm	Deviation 10g (%)	Gertificate Impedance Body (Ohm) Real	Measured Impedance Body (Ohm) Real	Difference (Ohm) Real	Information	Measured Impedance Body (Ohm) Imaginary	10hml	Certificate Return Loss Body (dB)	Measured Return Loss Body (dB)	Deviation (%)	PASS/FAIL
9/11/2017	9/11/2016	1.152	5.11	5.17	1.17%	2.42	2.37	-2.07%	49.7	49.6	0.1	9.1	7.2	1.9	-20.9	-22.6	-6.20%	PASS

Object:	Date Issued:	Page 2 of 4
D2450V2 - SN: 797	09/11/2018	Page 2 of 4

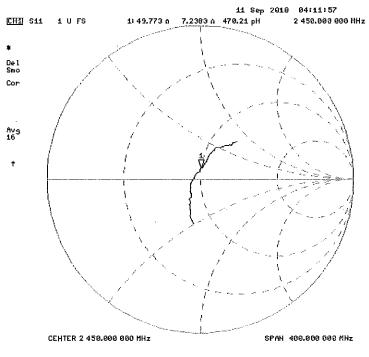
Impedance & Return-Loss Measurement Plot for Head TSL

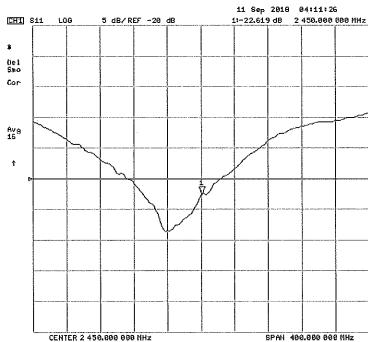




Object:	Date Issued:	Page 3 of 4
D2450V2 SN: 797	09/11/2018	r ago o or r

Impedance & Return-Loss Measurement Plot for Body TSL





Object:	Date Issued:	Page 4 of 4	ĺ
D2450V2 - SN: 797	09/11/2018	lage 4 01 4	

DIPOLE CALIBRATION EXTENSION

Per KDB 865664 D01, calibration intervals of up to three years may be considered for reference dipoles when it is demonstrated that the SAR target, impedance and return loss of a dipole have remained stable according to the following requirements:

- The measured SAR does not deviate more than 10% from the target on the calibration certificate.
- 2. The return-loss does not deviate more than 20% from the previous measurement and meets the required 20dB minimum return-loss requirement.
- 3. The measurement of real or imaginary parts of impedance does not deviate more than 5Ω from the previous measurement.

The following dipole was checked to pass the above 3 requirements to have 2-year calibration period from the calibration date:

Calibration Date	Extension Diffe	Certificate Electrical Delay (ns)	Certificate SAR Target Head (fg) W/kg @ 20.0 d8m	Measured Head SAR (1g) W/kg @ 20.0 d8m		Certificate SAR Yarget Head (10g) W/kg @ 20.0 dBm	Measured Head SAR (10g) W/kg @ 20.0 dBm	Deviation 10g (%)	Certificate Impedance Head (Ohm) Real	Measured Impedance Head (Ohm) Real	(Ohm) Real	Head (Ohm)	Measured Impedance Head (Chm) Imaginary	Eiffgrance (Ohm) (maginary	Coreficate Return Loss Head (dB)	Measured Return Loss Head (dB)	Deviation (%)	PASS/FAIL
9/11/2017	9/11/2018	1.152	5.27	5.52	4.74%	2.48	2.54	2.42%	53.8	49.8	4.	7.4	7.1	0,3	+21.9	+23	-4,80%	PASS

Calibration Date	Extension Date	Certificate Electrical Delay (ns)	Certificate SAR Target Body (1g) W/kg @ 20.0 dBm	Measured Body SAR (1g) W/kg @ 20.0 dBm	Deviation 1g (%)	Certificate SAR Target Body (10g) Wikg @ 20.0 dBm		Deviation 10g (%)	Certificate Impedance Body (Ohm) Real	Measured Impedence Body (Chm) Real	Difference (Ohm) Real	Certificate Impedance Body (Ohm) Imaginary	Measured Impedance Body (Ohm) Imaginary	Difference (Ohm) Imaginary	Certificate Return Loss Body (dB)	Measured Return Loss Body (dB)	Deviation (%)	PASS/FAII
9/11/2017	9/11/2018	1.152	5.11	5.17	1.17%	2.42	2.37	-2.07%	49.7	49.8	0.1	9.1	7.2	1.9	-20.9	-22.6	-8.20%	PASS

Object:	Date Issued:	Dema 2 of 4
D2450V2 - SN: 797	09/11/2018	Page 2 of 4

Calibration Laboratory of Schmid & Partner

Engineering AG Zeughausstrasse 43, 8004 Zurich, Switzerland





Schweizerischer Kalibrierdienst Service suisse d'étalonnage Servizio svizzero di taratura **Swiss Calibration Service**

Accredited by the Swiss Accreditation Service (SAS) The Swiss Accreditation Service is one of the signatories to the EA Multilateral Agreement for the recognition of calibration certificates

Accreditation No.: SCS 0108

Client

PC Test

! Certificate No: D2600V2-1071_Sep16

CALIBRATION CERTIFICATE

Object

D2600V2 - SN:1071

Calibration procedure(s)

QA CAL-05.v9

Calibration procedure for dipole validation kits above 700 MHz

Calibration date:

September 13, 2016

Extended PM \
9/20/2018

This callbration certificate documents the traceability to national standards, which realize the physical units of measurements (SI). The measurements and the uncertainties with confidence probability are given on the following pages and are part of the certificate,

All calibrations have been conducted in the closed laboratory facility; environment temperature (22 \pm 3)°C and humidity < 70%.

Calibration Equipment used (M&TE critical for calibration)

Primary Standards	ID#	Cal Date (Certificate No.)	Scheduled Calibration
Power meter NRP	SN: 104778	06-Apr-16 (No. 217-02288/02289)	Apr-17
Power sensor NRP-Z91	SN: 103244	06-Apr-16 (No. 217-02288)	Apr-17
Power sensor NRP-Z91	SN: 103245	06-Apr-16 (No. 217-02289)	Apr-17
Reference 20 dB Attenuator	SN: 5058 (20k)	05-Apr-16 (No. 217-02292)	Apr-17
Type-N mismatch combination	SN: 5047.2 / 06327	05-Apr-16 (No. 217-02295)	Apr-17
Reference Probe EX3DV4	SN: 7349	15-Jun-16 (No. EX3-7349_Jun16)	Jun-17
DAE4	SN: 601	30-Dec-15 (No. DAE4-601_Dec15)	Dec-16
Secondary Standards	וו מו	Check Date (in house)	Scheduled Check
Power meter EPM-442A	SN: GB37480704	07-Oct-15 (No. 217-02222)	In house check: Oct-16
Power sensor HP 8481A	SN: US37292783	07-Oct-15 (No. 217-02222)	In house check: Oct-18
Power sensor HP 8481A	SN: MY41092317	07-Oct-15 (No. 217-02223)	In house check: Oct-16
RF generator R&S SMT-06	SN: 100972	15-Jun-15 (in house check Jun-15)	In house check: Oct-16
Network Analyzer HP 8753E	SN: US37390585	18-Oct-01 (in house check Oct-15)	In house check: Oct-16
	Name	Function	Signature 2
Calibrated by:	Jeton Kastrati	Laboratory Technician	121/1
	•		9
Approved by:	, Kalja Pokovic	Technical Manager	1811C
		· · · · · · /	- Colored

issued: September 13, 2016

This calibration certificate shall not be reproduced except in full without written approval of the laboratory.

Certificate No: D2600V2-1071_Sep16

Page 1 of 8

Calibration Laboratory of

Schmid & Partner
Engineering AG
Zeughausstrasse 43, 8004 Zurlch, Switzerland





C

Sohweizerischer Kalibrierdienst Service suisse d'étalonnage Servizio svizzero di taratura Swiss Calibration Service

Accreditation No.: SCS 0108

Accredited by the Swiss Accreditation Service (SAS)

The Swiss Accreditation Service is one of the signatories to the EA Multilateral Agreement for the recognition of calibration certificates

Glossary:

TSL

tissue simulating liquid

ConvF N/A sensitivity in TSL / NORM x,y,z not applicable or not measured

Calibration is Performed According to the Following Standards:

- a) IEEE Std 1528-2013, "IEEE Recommended Practice for Determining the Peak Spatial-Averaged Specific Absorption Rate (SAR) in the Human Head from Wireless Communications Devices: Measurement Techniques", June 2013
- b) IEC 62209-1, "Procedure to measure the Specific Absorption Rate (SAR) for hand-held devices used in close proximity to the ear (frequency range of 300 MHz to 3 GHz)", February 2005
- c) IEC 62209-2, "Procedure to determine the Specific Absorption Rate (SAR) for wireless communication devices used in close proximity to the human body (frequency range of 30 MHz to 6 GHz)". March 2010
- d) KDB 865664, "SAR Measurement Requirements for 100 MHz to 6 GHz"

Additional Documentation:

e) DASY4/5 System Handbook

Methods Applied and Interpretation of Parameters:

- Measurement Conditions: Further details are available from the Validation Report at the end
 of the certificate. All figures stated in the certificate are valid at the frequency indicated.
- Antenna Parameters with TSL: The dipole is mounted with the spacer to position its feed point exactly below the center marking of the flat phantom section, with the arms oriented parallel to the body axis.
- Feed Point Impedance and Return Loss: These parameters are measured with the dipole
 positioned under the liquid filled phantom. The impedance stated is transformed from the
 measurement at the SMA connector to the feed point. The Return Loss ensures low
 reflected power. No uncertainty required.
- Electrical Delay: One-way delay between the SMA connector and the antenna feed point.
 No uncertainty required.
- SAR measured: SAR measured at the stated antenna input power.
- SAR normalized: SAR as measured, normalized to an input power of 1 W at the antenna connector.
- SAR for nominal TSL parameters: The measured TSL parameters are used to calculate the nominal SAR result.

The reported uncertainty of measurement is stated as the standard uncertainty of measurement multiplied by the coverage factor k=2, which for a normal distribution corresponds to a coverage probability of approximately 95%.

Measurement Conditions

DASY system configuration, as far as not given on page 1.

DASY Version	DASY5	V52.8.8
Extrapolation	Advanced Extrapolation	
Phantom	Modular Flat Phantom	
Distance Dipole Center - TSL	10 mm	with Spacer
Zoom Scan Resolution	dx, dy, dz = 5 mm	
Frequency	2600 MHz ± 1 MHz	

Head TSL parameters

The following parameters and calculations were applied.

	Temperature	Permittivity	Conductivity
Nominal Head TSL parameters	22.0 °C	39.0	1.96 mho/m
Measured Head TSL parameters	(22.0 ± 0.2) °C	37.3 ± 6 %	2.05 mho/m ± 6 %
Head TSL temperature change during test	< 0.5 °C		bà nà âr ann

SAR result with Head TSL

SAR averaged over 1 cm ³ (1 g) of Head TSL	Condition	
SAR measured	250 mW input power	14.5 W/kg
SAR for nominal Head TSL parameters	normalized to 1W	56.3 W/kg ± 17.0 % (k=2)

SAR averaged over 10 cm ³ (10 g) of Head TSL	condition	
SAR measured	250 mW input power	6.45 W/kg
SAR for nominal Head TSL parameters	normalized to 1W	25.3 W/kg ± 16.5 % (k=2)

Body TSL parameters

The following parameters and calculations were applied.

	Temperature	Permittivity	Conductivity
Nominal Body TSL parameters	22.0 °C	52.5	2,16 mho/m
Measured Body TSL parameters	(22.0 ± 0.2) °C	51.1 ± 6 %	2.22 mho/m ± 6 %
Body TSL temperature change during test	< 0.5 °C	. 14 16-44	

SAR result with Body TSL

SAR averaged over 1 cm ³ (1 g) of Body TSL	Condition	
SAR measured	250 mW Input power	13.8 W/kg
SAR for nominal Body TSL parameters	normalized to 1W	54.2 W/kg ± 17.0 % (k=2)

SAR averaged over 10 cm ³ (10 g) of Body TSL	condition	
SAR measured	250 mW input power	6.20 W/kg
SAR for nominal Body TSL parameters	normalized to 1W	24,5 W/kg ± 16.5 % (k=2)

Appendix (Additional assessments outside the scope of SCS 0108)

Antenna Parameters with Head TSL

Impedance, transformed to feed point	49.9 Ω - 6.7]Ω
Return Loss	- 23.5 dB

Antenna Parameters with Body TSL

Impedance, transformed to feed point	46.1 Ω - 2.1 jΩ
Return Loss	-26.7 dB

General Antenna Parameters and Design

Electrical Delay (one direction)	1.153 ns

After long term use with 100W radiated power, only a slight warming of the dipole near the feedpoint can be measured.

The dipole is made of standard semirigid coaxial cable. The center conductor of the feeding line is directly connected to the second arm of the dipole. The antenna is therefore short-circuited for DC-signals. On some of the dipoles, small end caps are added to the dipole arms in order to improve matching when loaded according to the position as explained in the "Measurement Conditions" paragraph. The SAR data are not affected by this change. The overall dipole length is still according to the Standard.

No excessive force must be applied to the dipole arms, because they might bend or the soldered connections near the feedpoint may be damaged.

Additional EUT Data

Manufactured by	SPEAG
Manufactured on	July 17, 2013

DASY5 Validation Report for Head TSL

Date: 13.09.2016

Test Laboratory: SPEAG, Zurich, Switzerland

DUT: Dipole 2600 MHz; Type: D2600V2; Serial: D2600V2 - SN:1071

Communication System: UID 0 - CW; Frequency: 2600 MHz

Medium parameters used: f = 2600 MHz; $\sigma = 2.05 \text{ S/m}$; $\varepsilon_r = 37.3$; $\rho = 1000 \text{ kg/m}^3$

Phantom section: Flat Section

Measurement Standard: DASY5 (IEEE/IEC/ANSI C63.19-2011)

DASY52 Configuration:

• Probe: EX3DV4 - SN7349; ConvF(7.56, 7.56, 7.56); Calibrated: 15.06.2016;

• Sensor-Surface: 1.4mm (Mechanical Surface Detection)

• Electronics: DAE4 Sn601; Calibrated: 30.12.2015

• Phantom: Flat Phantom 5.0 (front); Type: QD000P50AA; Serial: 1001

DASY52 52.8.8(1258); SEMCAD X 14.6.10(7372)

Dipole Calibration for Head Tissue/Pin=250 mW, d=10mm/Zoom Scan (7x7x7)/Cube 0:


Measurement grid: dx=5mm, dy=5mm, dz=5mm

Reference Value = 115.1 V/m; Power Drift = -0.02 dB

Peak SAR (extrapolated) = 30.4 W/kg

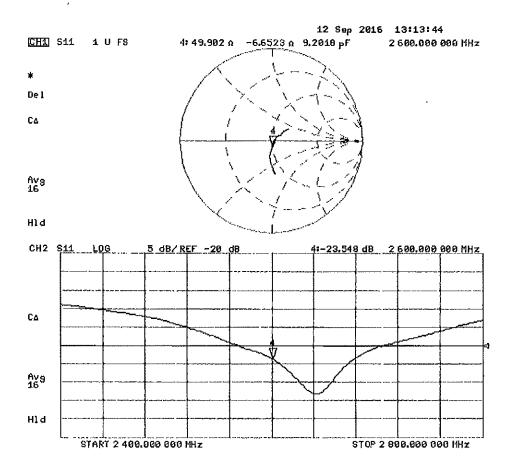
SAR(1 g) = 14.5 W/kg; SAR(10 g) = 6.45 W/kg

Maximum value of SAR (measured) = 24.6 W/kg



0 dB = 24.6 W/kg = 13.91 dBW/kg

Impedance Measurement Plot for Head TSL



DASY5 Validation Report for Body TSL

Date: 13.09.2016

Test Laboratory: SPEAG, Zurich, Switzerland

DUT: Dipole 2600 MHz; Type: D2600V2; Serial: D2600V2 - SN:1071

Communication System: UID 0 - CW; Frequency: 2600 MHz

Medium parameters used: f = 2600 MHz; $\sigma = 2.22 \text{ S/m}$; $\epsilon_r = 51.1$; $\rho = 1000 \text{ kg/m}^3$

Phantom section: Flat Section

Measurement Standard: DASY5 (IEEE/IEC/ANSI C63.19-2011)

DASY52 Configuration:

Probe: EX3DV4 - SN7349; ConvF(7.48, 7.48, 7.48); Calibrated: 15.06.2016;

Sensor-Surface: 1.4mm (Mechanical Surface Detection)

Electronics: DAE4 Sn601; Calibrated: 30.12.2015

Phantom: Flat Phantom 5.0 (back); Type: QD000P50AA; Serial: 1002

• DASY52 52.8.8(1258); SEMCAD X 14.6.10(7372)

Dipole Calibration for Body Tissue/Pin=250 mW, d=10mm/Zoom Scan (7x7x7)/Cube 0:


Measurement grid: dx=5mm, dy=5mm, dz=5mm

Reference Value = 107.7 V/m; Power Drift = -0.03 dB

Peak SAR (extrapolated) = 28.3 W/kg

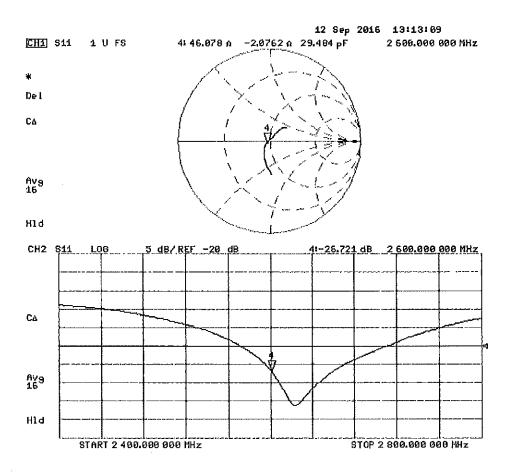
SAR(1 g) = 13.8 W/kg; SAR(10 g) = 6.2 W/kg

Maximum value of SAR (measured) = 23.3 W/kg



0 dB = 23.3 W/kg = 13.67 dBW/kg

Impedance Measurement Plot for Body TSL



PCTEST ENGINEERING LABORATORY, INC.



7185 Oakland Mills Road, Columbia, MD 21046 USA Tel. +1.410.290.6652 / Fax +1.410.290.6654 http://www.pctest.com



Certification of Calibration

Object

D2600V2 - SN: 1071

Calibration procedure(s)

Procedure for Calibration Extension for SAR Dipoles.

Calibration date:

09/07/2017

Description:

SAR Validation Dipole at 2600 MHz.

Calibration Equipment used:

Manufacturer	Model	Description	Cal Date	Cal Interval	Cal Due	Serial Number
Control Company	4040	Therm./Clock/Humidity Monitor	3/31/2017	Biennial	3/31/2019	170232394
Control Company	4352	Ultra Long Stem Thermometer	5/2/2017	Biennial	5/2/2019	170330156
Amplifier Research	15S1G6	Amplifier	CBT	N/A	CBT	433971
Narda	4772-3	Attenuator (3dB)	CBT	N/A	CBT	9406
Keysight	7720	Dual Directional Coupler	CBT	N/A	CBT	MY52180215
Keysight Technologies	85033E	Standard Mechanical Calibration Kit (DC to 9GHz, 3.5mm)	6/1/2017	Annual	6/1/2018	MY53401181
Agilent	8753ES	S-Parameter Network Analyzer	10/26/2016	Annual	10/26/2017	US39170118
Mini-Circuits	BW-N20W5+	DC to 18 GHz Precision Fixed 20 dB Attenuator	CBT	N/A	C8T	N/A
SPEAG	DAE4	Dasy Data Acquisition Electronics	7/13/2017	Annuai	7/13/2018	1322
SPEAG	DAK-3,5	Dielectric Assessment Kit	5/10/2017	Annual	5/10/2018	1070
SPEAG	EX3DV4	SAR Probe	7/17/2017	Annual	7/17/2018	7410
Anritsu	MA2411B	Pulse Power Sensor	2/10/2017	Annual	2/10/2018	1207364
Anritsu	MA24118	Pulse Power Sensor	2/10/2017	Annual	2/10/2018	1339018
Anritsu	ML2495A	Power Meter	10/16/2015	Biennial	10/16/2017	941001
Agilent	N5182A	MXG Vector Signal Generator	2/28/2017	Annual	2/28/2018	MY47420800
Seekonk	NC-100	Torque Wrench	11/6/2015	Biennial	11/6/2017	N/A
Mini-Circuits	NLP-2950+	Low Pass Filter DC to 2700 MHz	CBT	N/A	CBT	N/A

Note: CBT (Calibrated Before Testing). Prior to testing, the measurement paths containing a cable, amplifier, attenuator, coupler or filter were connected to a calibrated source (i.e. a signal generator) to determine the losses of the measurement path.

Measurement Uncertainty = ±23% (k=2)

	Name	Function	Signature
Calibrated By:	Brodie Halbfoster	Test Engineer	BAOPTE HALBFOSTER
Approved By:	Kaitlin O'Keefe	Senior Technical Manager	3704

Object:	Date Issued:	Page 1 of 4
D2600V2 SN: 1071	09/07/2017	rage (014

DIPOLE CALIBRATION EXTENSION

Per KDB 865664 D01, calibration intervals of up to three years may be considered for reference dipoles when it is demonstrated that the SAR target, impedance and return loss of a dipole have remained stable according to the following requirements:

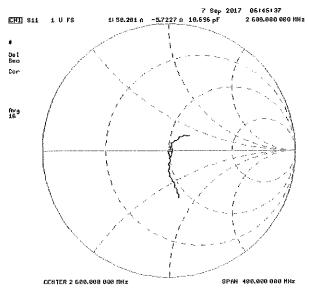
- 1. The measured SAR does not deviate more than 10% from the target on the calibration certificate.
- 2. The return-loss does not deviate more than 20% from the previous measurement and meets the required 20dB minimum return-loss requirement.
- 3. The measurement of real or imaginary parts of impedance does not deviate more than 5Ω from the previous measurement.

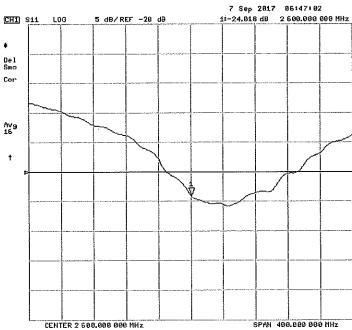
The following dipole was checked to pass the above 3 requirements to have 2-year calibration period from the calibration date:

Calibration Date	Extension Date	Certificate Electrical Delay (ns)	Certificate SAR Target Head (1g) W/kg @ 20.0 dBm	Measured Head SAR (1g) W/kg @ 20.0 dBm	70/)	Certificate SAR Target Head (10g) W/kg @ 20.0 dBm	Measured Head SAR (10g) W/kg @ 20.0 dBm	Deviation 10g (%)	Certificate Impedance Head (Ohm) Real	Measured Impedance Head (Ohm) Real	Difference (Ohm) Real	Certificate Impedance Head (Ohm) Imaginary	Measured Impedance Head (Ohm) Imaginary	Difference (Ohm) Imaginary	Certificate Return Loss Head (dB)	Measured Return Loss Head (dB)	Deviation (%)	PASS/FAIL
9/13/2016	9/7/2017	1.153	5.63	5.73	1.78%	2.53	2.52	-0.40%	49.9	50.3	0.4	-6.7	-5.7	1.0	-23.5	-24.0	-2.10%	PASS
Calibration Date	Extension Date	Certificate Electrical Delay (ns)	Certificate SAR Target Body (1g) W/kg @ 20.0 dBm	Measured Body SAR (1g) W/kg @ 20.0 dBm	Deviation 1g (%)	Certificate SAR Target Body (10g) W/kg @ 20.0 dBm		Deviation 10g (%)	Certificate Impedance Body (Ohm) Real	Measured Impedance Body (Ohm) Real	Difference (Ohm) Real	Certificate Impedance Body (Ohm) Imaginary	Measured Impedance Body (Ohm) Imaginary	Difference (Ohm) Imaginary	Certificate Return Loss Body (dB)	Measured Return Loss Body (dB)	Deviation (%)	PASS/FAIL
9/13/2016	9/7/2017	1.153	5.42	5.34	-1.48%	2.45	2.33	-4.90%	46.1	47.9	1.8	-2.1	-5.3	3.2	-26.7	-25.0	6.40%	PASS

Object:	Date Issued:	Page 2 of 4
D2600V2 - SN: 1071	09/07/2017	Page 2 of 4

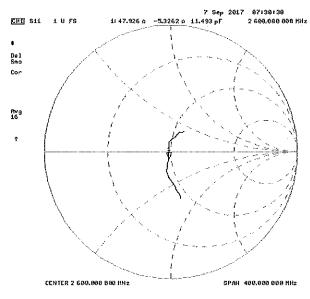
Impedance & Return-Loss Measurement Plot for Head TSL

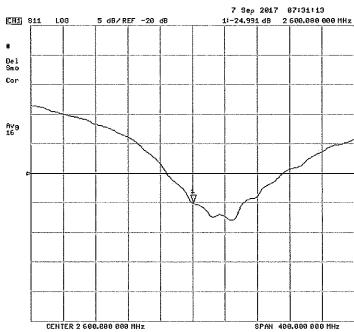




Object:	Date Issued:	Page 3 of 4
D2600V2 - SN: 1071	09/07/2017	rage 5 or 4

Impedance & Return-Loss Measurement Plot for Body TSL





Object:	Date Issued:	Page 4 of 4	
D2600V2 - SN: 1071	09/07/2017	1 age 4 01 4	

PCTEST ENGINEERING LABORATORY, INC. 7185 Oakland Mills Road, Columbia, MD 21046 USA



7185 Oakland Mills Road, Columbia, MD 21046 USA Tel. +1.410.290.6652 / Fax +1.410.290.6654 http://www.pctest.com



Certification of Calibration

Object

D2600V2 - SN: 1071

Calibration procedure(s)

Procedure for Calibration Extension for SAR Dipoles.

Calibration date:

09/11/2018

Description:

SAR Validation Dipole at 2600 MHz.

Calibration Equipment used:

			8 1485533555555		ECONOMIC TO THE PARTY OF THE PA	
Manufacturer	Model	Description	Cal Date	Cal Interval	Cal Due	Serial Number
Control Company 4040		Therm./Clock/Humidity Monitor	3/31/2017	Biennial	3/31/2019	170232394
Control Company	4352	Ultra Long Stem Thermometer	5/2/2017	Biennlal	5/2/2019	170330156
Amplifier Research	15S1G6	Amplifier	CBT	N/A	CBT	433971
Narda	4772-3	Attenuator (3dB)	CBT	N/A	CBT	9405
Keysight	7720	Dual Directional Coupler	CBT	N/A	CBT	MY52180215
Keysight Technologies	B5033E	Standard Mechanical Calibration Kit (DC to 9GHz, 3.5mm)	6/4/2018	Annual	6/4/2019	MY53401181
Agilent	8753ES	S-Parameter Vector Network Analyzer	8/30/2018	Annยอl	8/30/2019	MY40003841
Mini-Circuits	8W-N20W5+	DC to 18 GHz Precision Fixed 20 dB Attenuator	CBT	N/A	CBT	N/A
SPEAG	DAK-3.5	Dielectric Assessment Kit	5/15/2018	Annual	5/15/2019	1070
SPEAG	EX3DV4	SAR Probe	7/20/2018	Annual	7/20/2019	7410
SPEAG	DAE4	Dasy Data Acquisition Electronics	7/11/2018	Annual	7/11/2019	1322
SPEAG	ES3DV3	SAR Probe	3/13/2018	Annual	3/13/2019	3319
SPEAG	DAE4	Dasy Data Acquisition Electronics	3/7/2018	Annual	3/7/2019	1368
Anritsu	MA24118	Pulse Power Sensor	3/2/2018	Annual	3/2/2019	1207364
Anritsu	MA2411B	Pulse Power Sensor	3/2/2018	Annual	3/2/2019	1339018
Anritsu	ML2495A	Power Meter	10/22/2017	Annual	10/22/2018	1328004
Agilent	N5182A	MXG Vector Signal Generator	4/18/2018	Annual	4/18/2019	MY47420800
Seekonk NC-100		Torque Wrench	7/11/2018	Annual	7/11/2019	N/A
MiniCircuits	V£F-6000+	Low Pass Filter	CBT	N/A	CBT	N/A
Narda	4014C-6	4 - 8 GHz SMA 6 dB Directional Coupler	CBT	N/A	CBT	N/A

Note: CBT (Calibrated Before Testing). Prior to testing, the measurement paths containing a cable, amplifier, attenuator, coupler or filter were connected to a calibrated source (i.e. a signal generator) to determine the losses of the measurement path.

Measurement Uncertainty = ±23% (k=2)

	Name	Function	Signature
Calibrated By:	Brodie Halbfoster	Test Engineer	BAODIE HALBFOSTER
Approved By:	Kaitlin O'Keefe	Senior Technical Manager	30K

Object:	Date Issued:	D 4 -5.4
D2600V2 SN: 1071	09/11/2018	Page 1 of 4

DIPOLE CALIBRATION EXTENSION

Per KDB 865664 D01, calibration intervals of up to three years may be considered for reference dipoles when it is demonstrated that the SAR target, impedance and return loss of a dipole have remained stable according to the following requirements:

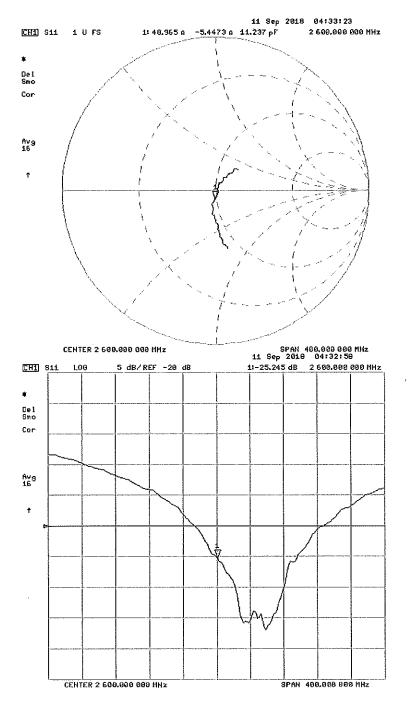
- 1. The measured SAR does not deviate more than 10% from the target on the calibration certificate.
- 2. The return-loss does not deviate more than 20% from the previous measurement and meets the required 20dB minimum return-loss requirement.
- 3. The measurement of real or imaginary parts of impedance does not deviate more than 5Ω from the previous measurement.

The following dipole was checked to pass the above 3 requirements to have 3-year calibration period from the calibration date:

9/13/2016 9/11/2018 1.153 5.63 5.52 -1.95% 2.53 2.47 -2.37% 49.9 49 0.9 -6.7 -5.4 1.3 -23.5 -25.2 -7.40% PASS Calibration Date Extension Date Extension Date Delay (ns) Delay (n	Calibration Date	Extension Date	Certificate Electrical Delay (ns)		Measured Head SAR (1g) W/kg @ 20.0 dBm			(10a) W/ka @	Deviation 10g (%)	Certificate Impedance Head (Ohm) Real	Measured Impedance Head (Ohm) Real	Difference (Ohm) Real	Certificate Impedance Head (Ohm) Imaginary	Measured Impedance Head (Ohm) Imaginary	Difference (Ohm) Imaginary	Certificate Return Loss Head (dB)	Measured Return Loss Head (dB)	Deviation (%)	PASS/FAIL
Calibration Date Date Delay (ns) Delay	9/13/2016	9/11/2018	1.153	5.63	5.52	-1.95%	2.53	2.47	-2.37%	49.9	49	0.9	-6.7	-5.4	1.3	-23.5	-25.2	-7.40%	PASS
		Extension Date	Electrical	SAR Target Body (1g) W/kg @ 20.0	Body SAR (1g) W/kg @ 20.0		SAR Target Body (10g) W/kg @ 20.0	Body SAR (10g) W/kg @		Impedance Body (Ohm)	Impedance Body (Ohm)		Impedance Body (Ohm)	Impedance Body (Ohm)	(Ohm)	Return Loss	Return Loss	Deviation (%)	PASS/FAIL
9/13/2016 9/11/2018 1.153 5.42 5.57 2.77% 2.45 2.46 0.41% 46.1 47.7 1.6 -2.1 -4.6 2.5 -26.7 -25.6 4.30% PASS	9/13/2016	9/11/2018	1.153	5.42	5.57	2.77%	2.45	2.46	0.41%	46.1	47.7	1.6	-2.1	-4.6	2.5	-26.7	-25.6	4.30%	PASS

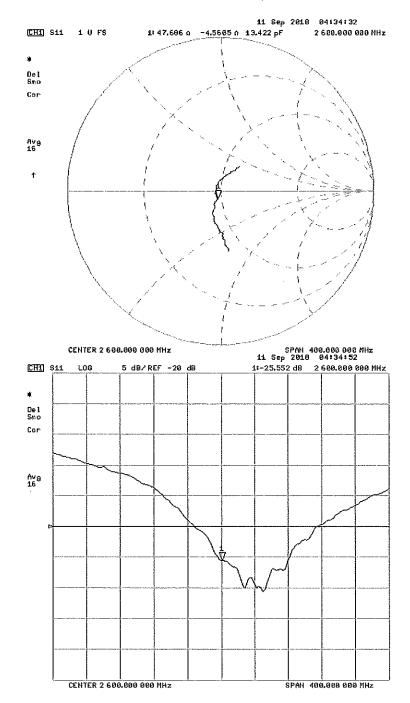
Object:	Date Issued:	Page 2 of 4
D2600V2 – SN: 1071	09/11/2018	rage 2 01 4

Impedance & Return-Loss Measurement Plot for Head TSL



Object:	Date Issued:	Page 3 of 4
D2600V2 - SN: 1071	09/11/2018	9

Impedance & Return-Loss Measurement Plot for Body TSL



Object:	Date Issued:	Page 4 of 4
D2600V2 - SN: 1071	09/11/2018	Page 4 of 4

Calibration Laboratory of Schmid & Partner Engineering AG Zeughausstrasse 43, 8004 Zurich, Switzerland





S Schweizerischer Kalibrierdienst
C Service suisse d'étalonnage
Servizio svizzero di taratura
Swiss Calibration Service

Accreditation No.: SCS 0108

Accredited by the Swiss Accreditation Service (SAS)

The Swiss Accreditation Service is one of the signatories to the EA Multilateral Agreement for the recognition of calibration certificates

Client

PC Test

Certificate No: ES3-3287_Oct18

CALIBRATION CERTIFICATE

Object

ES3DV3 - SN:3287

Calibration procedure(s)

QA CAL-01.v9, QA CAL-23.v5, QA CAL-25.v6 Calibration procedure for dosimetric E-field probes BNV 10-30-201

Calibration date:

October 22, 2018

This calibration certificate documents the traceability to national standards, which realize the physical units of measurements (SI).

The measurements and the uncertainties with confidence probability are given on the following pages and are part of the certificate.

All calibrations have been conducted in the closed laboratory facility: environment temperature (22 ± 3)°C and humidity < 70%.

Calibration Equipment used (M&TE critical for calibration)

Primary Standards	ID	Cal Date (Certificate No.)	Scheduled Calibration
Power meter NRP	SN: 104778	04-Apr-18 (No. 217-02672/02673)	Apr-19
Power sensor NRP-Z91	SN: 103244	04-Apr-18 (No. 217-02672)	Apr-19
Power sensor NRP-Z91	SN: 103245	04-Apr-18 (No. 217-02673)	Apr-19
Reference 20 dB Attenuator	SN: S5277 (20x)	04-Apr-18 (No. 217-02682)	Apr-19
Reference Probe ES3DV2	SN: 3013	30-Dec-17 (No. ES3-3013_Dec17)	Dec-18
DAE4	SN: 660	21-Dec-17 (No. DAE4-660_Dec17)	Dec-18
Secondary Standards	ID	Check Date (in house)	Scheduled Check
Power meter E4419B	SN: GB41293874	06-Apr-16 (in house check Jun-18)	In house check: Jun-20
Power sensor E4412A	SN: MY41498087	06-Apr-16 (in house check Jun-18)	In house check: Jun-20
Power sensor E4412A	SN: 000110210	06-Apr-16 (in house check Jun-18)	In house check: Jun-20
RF generator HP 8648C	SN: US3642U01700	04-Aug-99 (in house check Jun-18)	In house check: Jun-20
Network Analyzer E8358A	SN: US41080477	31-Mar-14 (in house check Oct-18)	In house check: Oct-19

Calibrated by:

Claudio Leubler

Laboratory Technician

Approved by:

Katja Pokovic

Technical Manager

Issued: October 23, 2018

This calibration certificate shall not be reproduced except in full without written approval of the laboratory.

Calibration Laboratory of

Schmid & Partner
Engineering AG
Zeughausstrasse 43, 8004 Zurich, Switzerland





S Schweizerischer Kalibrierdienst
C Service suisse d'étalonnage
Servizio svizzero di taratura
Swiss Calibration Service

Accreditation No.: SCS 0108

Accredited by the Swiss Accreditation Service (SAS)

The Swiss Accreditation Service is one of the signatories to the EA Multilateral Agreement for the recognition of calibration certificates

Glossary:

TSL NORMx,y,z tissue simulating liquid sensitivity in free space

ConvF DCP sensitivity in TSL / NORMx,y,z diode compression point

CF

crest factor (1/duty_cycle) of the RF signal modulation dependent linearization parameters

A, B, C, D Polarization φ

φ rotation around probe axis

Polarization 9

3 rotation around an axis that is in the plane normal to probe axis (at measurement center),

i.e., 9 = 0 is normal to probe axis

Connector Angle

information used in DASY system to align probe sensor X to the robot coordinate system

Calibration is Performed According to the Following Standards:

- a) IEEE Std 1528-2013, "IEEE Recommended Practice for Determining the Peak Spatial-Averaged Specific Absorption Rate (SAR) in the Human Head from Wireless Communications Devices: Measurement Techniques", June 2013
- b) IEC 62209-1, ", "Measurement procedure for the assessment of Specific Absorption Rate (SAR) from handheld and body-mounted devices used next to the ear (frequency range of 300 MHz to 6 GHz)", July 2016
- c) IEC 62209-2, "Procedure to determine the Specific Absorption Rate (SAR) for wireless communication devices used in close proximity to the human body (frequency range of 30 MHz to 6 GHz)", March 2010
- d) KDB 865664, "SAR Measurement Requirements for 100 MHz to 6 GHz"

Methods Applied and Interpretation of Parameters:

- NORMx,y,z: Assessed for E-field polarization θ = 0 (f ≤ 900 MHz in TEM-cell; f > 1800 MHz: R22 waveguide). NORMx,y,z are only intermediate values, i.e., the uncertainties of NORMx,y,z does not affect the E²-field uncertainty inside TSL (see below ConvF).
- NORM(f)x,y,z = NORMx,y,z * frequency_response (see Frequency Response Chart). This linearization is implemented in DASY4 software versions later than 4.2. The uncertainty of the frequency response is included in the stated uncertainty of ConvF.
- DCPx,y,z: DCP are numerical linearization parameters assessed based on the data of power sweep with CW signal (no uncertainty required). DCP does not depend on frequency nor media.
- PAR: PAR is the Peak to Average Ratio that is not calibrated but determined based on the signal characteristics
- Ax,y,z; Bx,y,z; Cx,y,z; Dx,y,z; VRx,y,z: A, B, C, D are numerical linearization parameters assessed based on the data of power sweep for specific modulation signal. The parameters do not depend on frequency nor media. VR is the maximum calibration range expressed in RMS voltage across the diode.
- ConvF and Boundary Effect Parameters: Assessed in flat phantom using E-field (or Temperature Transfer Standard for f ≤ 800 MHz) and inside waveguide using analytical field distributions based on power measurements for f > 800 MHz. The same setups are used for assessment of the parameters applied for boundary compensation (alpha, depth) of which typical uncertainty values are given. These parameters are used in DASY4 software to improve probe accuracy close to the boundary. The sensitivity in TSL corresponds to NORMx,y,z * ConvF whereby the uncertainty corresponds to that given for ConvF. A frequency dependent ConvF is used in DASY version 4.4 and higher which allows extending the validity from ± 50 MHz to ± 100 MHz.
- Spherical isotropy (3D deviation from isotropy): in a field of low gradients realized using a flat phantom exposed by a patch antenna.
- Sensor Offset: The sensor offset corresponds to the offset of virtual measurement center from the probe tip (on probe axis). No tolerance required.
- Connector Angle: The angle is assessed using the information gained by determining the NORMx (no uncertainty required).

October 22, 2018

Probe ES3DV3

SN:3287

Manufactured: June 7, 2010

Calibrated:

October 22, 2018

Calibrated for DASY/EASY Systems

(Note: non-compatible with DASY2 system!)

DASY/EASY - Parameters of Probe: ES3DV3 - SN:3287

Basic Calibration Parameters

	Sensor X	Sensor Y	Sensor Z	Unc (k=2)
Norm $(\mu V/(V/m)^2)^A$	0.88	0.99	1.01	± 10.1 %
DCP (mV) ^B	106.5	104.5	106.2	

Modulation Calibration Parameters

מוט	Communication System Name		A dB	B dB√uV	С	D dB	VR mV	Unc ^{l:} (k=2)
0	CW	X	0.0	0.0	1.0	0.00	170.5	±3.3 %
		Y	0.0	0.0	1.0		183.9	
		Z	0.0	0.0	1.0		185.7	

Note: For details on UID parameters see Appendix.

Sensor Model Parameters

	C1	C2	α	T1	T2	T3	T4	T5	T6
	fF	fF	V-1	ms.V⁻²	ms.V⁻¹	ms	V-2	V-1	
X	63.21	438.0	33.52	29.02	2.824	5.044	1.538	0.382	1.009
Y	66.95	483.3	35.70	29.79	3.474	5.100	0.294	0.696	1.011
Z	55.14	387.3	34.16	28.13	2.433	5.100	1.594	0.322	1.010

The reported uncertainty of measurement is stated as the standard uncertainty of measurement multiplied by the coverage factor k=2, which for a normal distribution corresponds to a coverage probability of approximately 95%.

B Numerical linearization parameter: uncertainty not required.

[^] The uncertainties of Norm X,Y,Z do not affect the E²-field uncertainty inside TSL (see Pages 5 and 6).

E Uncertainty is determined using the max, deviation from linear response applying rectangular distribution and is expressed for the square of the field value.

DASY/EASY - Parameters of Probe: ES3DV3 - SN:3287

Calibration Parameter Determined in Head Tissue Simulating Media

f (MHz) ^C	Relative Permittivity ^F	Conductivity (S/m) F	ConvF X	ConvF Y	ConvF Z	Alpha ^G	Depth ^G (mm)	Unc (k=2)
750	41.9	0.89	6.76	6.76	6.76	0.28	1.78	± 12.0 %
835	41.5	0.90	6.61	6.61	6.61	0.60	1.20	± 12.0 %
1750	40.1	1.37	5.48	5.48	5.48	0.53	1.28	± 12.0 %
1900	40.0	1.40	5.24	5.24	5.24	0.41	1.52	± 12.0 %
2300	39.5	1.67	4.82	4.82	4.82	0.42	1.57	± 12.0 %
2450	39.2	1.80	4.63	4.63	4.63	0.55	1.39	± 12.0 %
2600	39.0	1.96	4.38	4.38	4.38	0.58	1.43	± 12.0 %

^c Frequency validity above 300 MHz of ± 100 MHz only applies for DASY v4.4 and higher (see Page 2), else it is restricted to ± 50 MHz. The uncertainty is the RSS of the ConvF uncertainty at calibration frequency and the uncertainty for the indicated frequency band. Frequency validity below 300 MHz is ± 10, 25, 40, 50 and 70 MHz for ConvF assessments at 30, 64, 128, 150 and 220 MHz respectively. Above 5 GHz frequency validity can be extended to ± 110 MHz.

Certificate No: ES3-3287_Oct18

F At frequencies below 3 GHz, the validity of tissue parameters (ε and σ) can be relaxed to \pm 10% if liquid compensation formula is applied to measured SAR values. At frequencies above 3 GHz, the validity of tissue parameters (ε and σ) is restricted to \pm 5%. The uncertainty is the RSS of the ConvE uncertainty for indicated target tissue parameters.

the ConvF uncertainty for indicated target tissue parameters.

Galpha/Depth are determined during calibration. SPEAG warrants that the remaining deviation due to the boundary effect after compensation is always less than ± 1% for frequencies below 3 GHz and below ± 2% for frequencies between 3-6 GHz at any distance larger than half the probe tip diameter from the boundary.

DASY/EASY - Parameters of Probe: ES3DV3 - SN:3287

Calibration Parameter Determined in Body Tissue Simulating Media

f (MHz) ^C	Relative Permittivity ^F	Conductivity (S/m) F	ConvF X	ConvF Y	ConvF Z	Alpha ^G	Depth ^G (mm)	Unc (k=2)
750	55.5	0.96	6.43	6.43	6.43	0.72	1.15	± 12.0 %
835	55.2	0.97	6.34	6.34	6.34	0.52	1.32	± 12.0 %
1750	53.4	1.49	4.98	4.98	4.98	0.28	2.12	± 12.0 %
1900	53.3	1.52	4.83	4.83	4.83	0.43	1.57	± 12.0 %
2300	52.9	1.81	4.55	4.55	4.55	0.62	1.36	± 12.0 %
2450	52.7	1.95	4.29	4.29	4.29	0.72	1.17	± 12.0 %
2600	52.5	2.16	4.19	4.19	4.19	0.50	1.20	± 12.0 %

^c Frequency validity above 300 MHz of ± 100 MHz only applies for DASY v4.4 and higher (see Page 2), else it is restricted to ± 50 MHz. The uncertainty is the RSS of the ConvF uncertainty at calibration frequency and the uncertainty for the indicated frequency band. Frequency validity below 300 MHz is ± 10, 25, 40, 50 and 70 MHz for ConvF assessments at 30, 64, 128, 150 and 220 MHz respectively. Above 5 GHz frequency validity can be extended to ± 110 MHz.

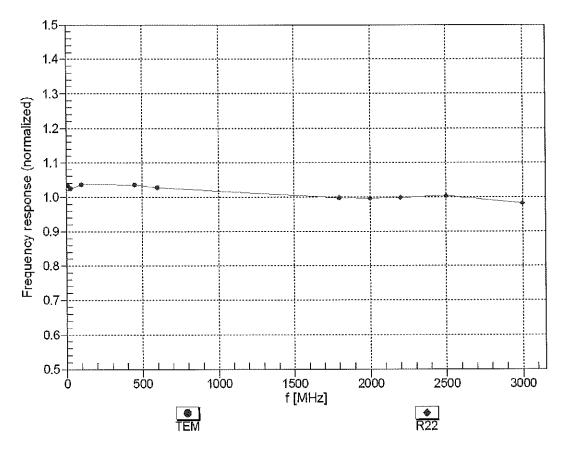
Page 6 of 39

validity can be extended to ± 110 MHz.

At frequencies below 3 GHz, the validity of tissue parameters (ε and σ) can be relaxed to ± 10% if liquid compensation formula is applied to measured SAR values. At frequencies above 3 GHz, the validity of tissue parameters (ε and σ) is restricted to ± 5%. The uncertainty is the RSS of the ConvF uncertainty for indicated target tissue parameters.

⁶ Alpha/Depth are determined during calibration. SPEAG warrants that the remaining deviation due to the boundary effect after compensation is always less than ± 1% for frequencies below 3 GHz and below ± 2% for frequencies between 3-6 GHz at any distance larger than half the probe tip diameter from the boundary.

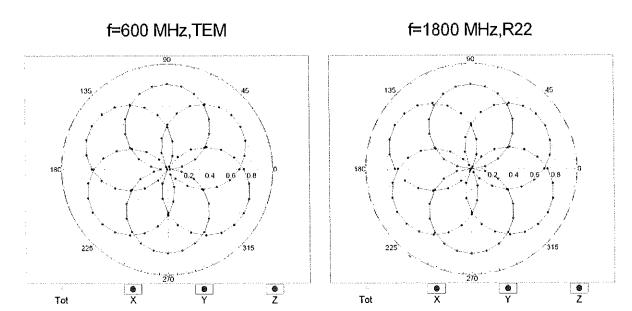
Frequency Response of E-Field (TEM-Cell:ifi110 EXX, Waveguide: R22)

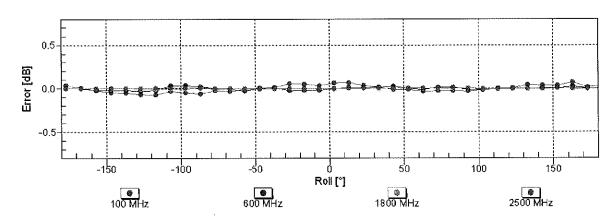


Uncertainty of Frequency Response of E-field: ± 6.3% (k=2)

October 22, 2018

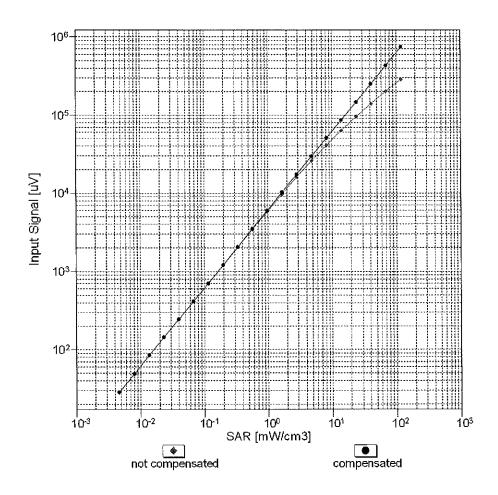
Receiving Pattern (ϕ), $\vartheta = 0^{\circ}$

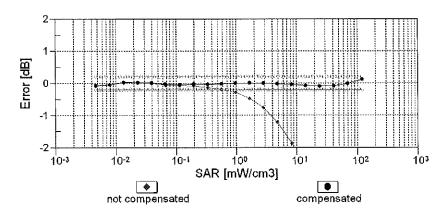




Uncertainty of Axial Isotropy Assessment: ± 0.5% (k=2)

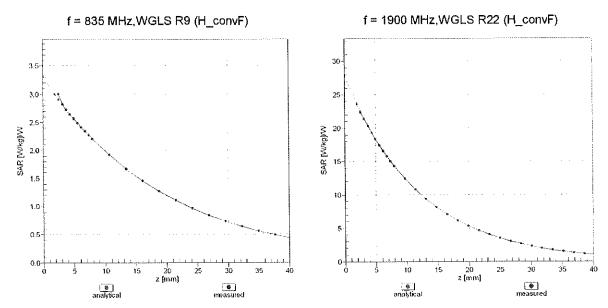
Dynamic Range f(SAR_{head}) (TEM cell , f_{eval}= 1900 MHz)



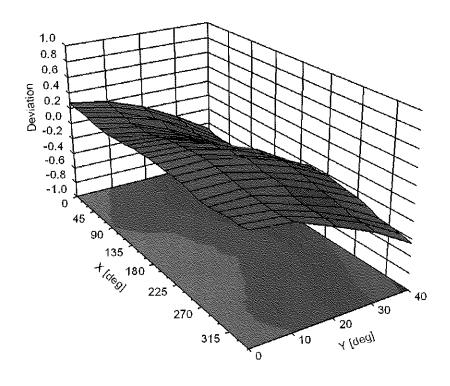


Uncertainty of Linearity Assessment: ± 0.6% (k=2)

Conversion Factor Assessment



Deviation from Isotropy in Liquid Error (ϕ , ϑ), f = 900 MHz



DASY/EASY - Parameters of Probe: ES3DV3 - SN:3287

Other Probe Parameters

Sensor Arrangement	Triangular
Connector Angle (°)	93.1
Mechanical Surface Detection Mode	enabled
Optical Surface Detection Mode	disabled
Probe Overall Length	337 mm
Probe Body Diameter	10 mm
Tip Length	10 mm
Tip Diameter	4 mm
Probe Tip to Sensor X Calibration Point	2 mm
Probe Tip to Sensor Y Calibration Point	2 mm
Probe Tip to Sensor Z Calibration Point	2 mm
Recommended Measurement Distance from Surface	3 mm

Appendix: Modulation Calibration Parameters

ÜID	ix: Modulation Calibration Paran Communication System Name		A dB	B dBõV	С	D dB	VR mV	Max Unc ^E (k≃2)
0	CW	Х	0.00	0.00	1.00	0.00	170.5	± 3.3 %
		Υ	0.00	0.00	1.00		183.9	
		Z	0.00	0.00	1.00		185.7	
10010- CAA	SAR Validation (Square, 100ms, 10ms)	×	7.53	77.06	17.83	10.00	25.0	± 9.6 %
		Υ	8.14	78.38	19.04		25.0	
		Z	9.25	80.89	19.28		25.0	
10011- CAB	UMTS-FDD (WCDMA)	Х	1.43	73.85	18.87	0.00	150.0	± 9.6 %
		Y	0.97	66.02	14.16		150.0	
10012-	IEEE 000 44h W/Ei 2 4 CUz /DCCC 4	Z X	1.09 1.37	68.86 66.92	15.96 17.13	0.41	150.0 150.0	± 9.6 %
CAB	IEEE 802.11b WiFi 2.4 GHz (DSSS, 1 Mbps)					U.4 I	150.0	± 9.0 /6
		Y	1.26	64.41	15.18 16.10		150.0	
10013-	IEEE 802.11g WiFi 2.4 GHz (DSSS-	Z X	1.30 5.15	65.60 67.38	17.44	1,46	150.0	± 9.6 %
CAB	OFDM, 6 Mbps)	Y	5.15	67.06	17.44	07,1	150.0	± 0.0 /0
			5.18	67.06	17.28		150.0	
10021- DAC	GSM-FDD (TDMA, GMSK)	Z X	14.53	88.52	23.56	9.39	50.0	± 9.6 %
		Υ	14.96	89.86	24.90		50.0	
		Z	31.90	102.69	28.16		50.0	
10023- DAC	GPRS-FDD (TDMA, GMSK, TN 0)	Х	13.53	87.25	23.18	9.57	50.0	± 9.6 %
		Υ	14.02	88.59	24.52		50.0	,
		Z	26.42	99.51	27.28		50.0	
10024- DAC	GPRS-FDD (TDMA, GMSK, TN 0-1)	Х	52.08	107.25	27.36	6.56	60.0	± 9.6 %
		Υ	41.48	106.06	28.00		60.0	
		Z	100.00	118.06	30.27		60.0	
10025- DAC	EDGE-FDD (TDMA, 8PSK, TN 0)	X	16.26	99.58	37.07	12.57	50.0	± 9.6 %
		Y	13.58	93.24 110.76	34.70 41.97		50.0 50.0	
10026- DAC	EDGE-FDD (TDMA, 8PSK, TN 0-1)	Z X	21.87 18.41	99.97	33.81	9.56	60.0	± 9.6 %
DAG		Y	15.35	95.05	32.27		60.0	<u> </u>
		Z	21.72	105.96	36.44		60.0	
10027- DAC	GPRS-FDD (TDMA, GMSK, TN 0-1-2)	X	100.00	115.09	28.07	4.80	80.0	± 9.6 %
		Y	100.00	117.60	29.52		80.0	
		Z	100.00	116.87	28.79		80.0	
10028- DAC	GPRS-FDD (TDMA, GMSK, TN 0-1-2-3)	Х	100.00	115.09	27.27	3.55	100.0	± 9.6 %
		Y	100.00	116.90	28.32		100.0	
		Z	100.00	116.94	28.01		100.0	
10029- DAC	EDGE-FDD (TDMA, 8PSK, TN 0-1-2)	X	13.44	93.53	30.58	7.80	80.0	± 9.6 %
		Y	11.59	89.61	29.29		80.0 80.0	<u> </u>
10030- CAA	IEEE 802.15.1 Bluetooth (GFSK, DH1)	Z X	14.19 100.00	96.32 114.89	32.08 28.31	5.30	70.0	± 9.6 %
O/M		Υ	92.82	116.56	29.65		70.0	
		Z	100.00	116.45	28.94		70.0	
10031- CAA	IEEE 802.15.1 Bluetooth (GFSK, DH3)	X	100.00	116.79	26.49	1.88	100.0	± 9.6 %
		Υ	100.00	115.79	26.19		100.0	
		Z	100.00	117.41	26.65		100.0	

10032- CAA	IEEE 802.15.1 Bluetooth (GFSK, DH5)	Х	100.00	123.13	28.06	1.17	100.0	± 9.6 %
Orvi		Y	100.00	116.53	25.36		100.0	
		Z	100.00	121.10			100.0	
10033- CAA	IEEE 802.15.1 Bluetooth (PI/4-DQPSK, DH1)	X	15.49	93.49	27.07 25.39	5.30	100.0 70.0	± 9.6 %
		Y	12.09	89.66	24.64		70.0	
		Z	22.85	100.72	27.71		70.0	
10034- CAA	IEEE 802.15.1 Bluetooth (PI/4-DQPSK, DH3)	X	11.69	94.03	24.43	1.88	100.0	± 9.6 %
		Υ	5.21	81.43	20.33		100.0	1
		Z	10.45	92.04	23.50		100.0	
10035- CAA	IEEE 802.15.1 Bluetooth (PI/4-DQPSK, DH5)	Х	7.19	89.07	22.83	1.17	100.0	± 9.6 %
		Υ	3.19	76.15	18.09		100.0	
		Z	5.32	84.13	20.72		100.0	
10036- CAA	IEEE 802.15.1 Bluetooth (8-DPSK, DH1)	Х	18.47	96.50	26.38	5.30	70.0	± 9.6 %
		Υ	13.77	92.00	25.46		70.0	
		Z	29.42	105.03	29.00		70.0	
10037- CAA	IEEE 802.15.1 Bluetooth (8-DPSK, DH3)	Х	11,12	93.30	24.16	1.88	100.0	± 9.6 %
		Υ	5.06	81.04	20.15		100.0	
		Z	9.78	91.13	23.19		100.0	
10038- CAA	IEEE 802.15.1 Bluetooth (8-DPSK, DH5)	Х	7.70	90.38	23.33	1.17	100.0	± 9.6 %
		Υ	3.27	76.73	18.38		100.0	
		Ζ	5.57	85.06	21.13		100.0	
10039- CAB	CDMA2000 (1xRTT, RC1)	Х	3.68	82.65	21.02	0.00	150.0	±9.6%
		Υ	1.70	69.59	15.11		150.0	
		Z	2,11	74.03	16.84		150.0	
10042- CAB	IS-54 / IS-136 FDD (TDMA/FDM, PI/4- DQPSK, Halfrate)	Х	23.70	95.06	24.07	7.78	50.0	± 9.6 %
		Υ	21.98	95.27	24.98		50.0	
		Z	100.00	116.88	29.97		50.0	
10044- CAA	IS-91/EIA/TIA-553 FDD (FDMA, FM)	Х	0.00	115.10	1.28	0.00	150.0	± 9.6 %
		Υ	0.01	122.01	1.58		150.0	
		Ζ	0.00	110.42	5.98		150.0	
10048- CAA	DECT (TDD, TDMA/FDM, GFSK, Full Slot, 24)	Х	9.90	79.84	22.32	13.80	25.0	± 9.6 %
		Υ	10.52	80.91	23.58		25.0	
		Z	12.94	86.06	24.76		25.0	
10049- CAA	DECT (TDD, TDMA/FDM, GFSK, Double Slot, 12)	X	11.07	83.29	22.21	10.79	40.0	± 9.6 %
		Y	11.66	84.62	23.55		40.0	
40050	LIMITO TOD (TO COOKIN 1 2222	Z	15.99	90.77	24.97		40.0	
10056- CAA	UMTS-TDD (TD-SCDMA, 1.28 Mcps)	X	11.47	84.45	23.20	9.03	50.0	± 9.6 %
		Y	11.19	84.08	23.66		50.0	
10058-	EDGE EDD (TDMA CDG)(This continue	Z	14.67	89.92	25.31		50.0	
DAC	EDGE-FDD (TDMA, 8PSK, TN 0-1-2-3)	X	10.29	88.76	28.24	6.55	100.0	± 9.6 %
		Y	9.12	85.50	27.09	, , , , , , , , , , , , , , , , , , ,	100.0	
10059- CAB	IEEE 802.11b WiFi 2.4 GHz (DSSS, 2 Mbps)	Z X	10.20 1.61	89.78 69.65	29.04 18.33	0.61	100.0 110.0	± 9.6 %
		Y	1.43	66.43	16.16		110.0	
		Z	1.49	68.00	17.26		110.0	
10060- CAB	IEEE 802.11b WiFi 2.4 GHz (DSSS, 5.5 Mbps)	X	100.00	131.01	33.54	1.30	110.0	± 9.6 %
	1 2	Υ	22.84	107.12	27.36		110.0	
		Z	100.00	130.89	33.42		110.0	
	<u> </u>		100.00	100.00	JU.42		110.0	L

10061- CAB	IEEE 802.11b WiFi 2.4 GHz (DSSS, 11 Mbps)	Х	18.52	105.45	29.38	2.04	110.0	± 9.6 %
		Y	6.96	88.43	24.11	··············	110.0	
	A	Ż	15.38	103.23	28.94		110.0	
10062- CAC	IEEE 802.11a/h WiFi 5 GHz (OFDM, 6 Mbps)	X	4.90	67.27	16.85	0.49	100.0	± 9.6 %
		Y	4.89	66.79	16.55		100.0	
		Z	4.81	67.12	16.71		100.0	
10063- CAC	IEEE 802.11a/h WiFi 5 GHz (OFDM, 9 Mbps)	X	4.93	67.42	16.97	0.72	100.0	± 9.6 %
		Y	4.94	66.96	16.70		100.0	
		Z	4.85	67.28	16.85		100.0	
10064- CAC	IEEE 802.11a/h WiFi 5 GHz (OFDM, 12 Mbps)	X	5.27	67.73	17.21	0.86	100.0	±9.6 %
		Y	5.30	67.34	16.98		100.0	
		Z	5.17	67.59	17.11		100.0	
10065- CAC	IEEE 802.11a/h WIFi 5 GHz (OFDM, 18 Mbps)	X	5.17	67.74	17.34	1.21	100.0	± 9.6 %
		Υ	5.20	67.39	17.15		100.0	
		Z	5.08	67.64	17.28		100.0	
10066- CAC	IEEE 802.11a/h WiFi 5 GHz (OFDM, 24 Mbps)	Х	5.22	67.85	17.55	1.46	100.0	± 9.6 %
		Υ	5.26	67.54	17.39		100.0	
		Z	5.14	67.77	17.52		100.0	
10067- CAC	IEEE 802.11a/h WiFi 5 GHz (OFDM, 36 Mbps)	Х	5.52	67.92	17.94	2.04	100.0	± 9.6 %
		Y	5.59	67.70	17.86		100.0	
		Z	5.46	67.96	17.98		100.0	
10068- CAC	IEEE 802.11a/h WiFi 5 GHz (OFDM, 48 Mbps)	Х	5.67	68.31	18.30	2.55	100.0	± 9.6 %
		Y	5.76	68.13	18.25		100.0	
		Z	5.59	68.29	18.34		100.0	
10069- CAC	IEEE 802.11a/h WiFi 5 GHz (OFDM, 54 Mbps)	X	5.74	68.18	18.44	2.67	100.0	± 9.6 %
		Y	5.83	68.02	18.41		100.0	
		Z	5.67	68.25	18.53		100.0	
10071- CAB	IEEE 802.11g WiFi 2.4 GHz (DSSS/OFDM, 9 Mbps)	X	5.29	67.59	17.79	1.99	100.0	± 9.6 %
		Y	5.34	67.32	17.67		100.0	
		Z	5.24	67.60	17.81		100.0	
10072- CAB	IEEE 802.11g WiFi 2.4 GHz (DSSS/OFDM, 12 Mbps)	X	5.36	68.17	18.10	2.30	100.0	± 9.6 %
		Y	5.42	67.91	18.00		100.0	
		Z	5.30	68.17	18.14		100.0	T
10073- CAB	IEEE 802.11g WiFi 2.4 GHz (DSSS/OFDM, 18 Mbps)	Х	5.49	68.49	18.48	2.83	100.0	± 9.6 %
		Y	5.57	68.29	18.43		100.0	
		Z	5.44	68.53	18.57		100.0	
10074- CAB	IEEE 802.11g WiFi 2.4 GHz (DSSS/OFDM, 24 Mbps)	X	5,52	68.57	18.73	3.30	100.0	± 9.6 %
		Y	5.62	68.40	18.71		100.0	
		Z	5.48	68.62	18.83		100.0	
10075- CAB	IEEE 802.11g WiFi 2.4 GHz (DSSS/OFDM, 36 Mbps)	Х	5.69	69.08	19.21	3.82	90.0	± 9.6 %
		Υ	5.81	68.98	19.24		90.0	
		Z	5.63	69.10	19.33		90.0	
10076- CAB	IEEE 802.11g WiFi 2.4 GHz (DSSS/OFDM, 48 Mbps)	X	5.69	68.85	19.30	4.15	90.0	± 9.6 %
		Y	5.82	68.76	19.35		90.0	
		Z	5.65	68,92	19.46	1	90.0	
10077- CAB	IEEE 802.11g WiFi 2.4 GHz (DSSS/OFDM, 54 Mbps)	Х	5.73	68.94	19.41	4.30	90.0	± 9.6 %
		Y	5.86	68.86	19.45		90.0	
		Z	5.70	69.02	19.57	1	90.0	

10081- CAB	CDMA2000 (1xRTT, RC3)	X	1.50	74.73	17.78	0.00	150.0	± 9.6 %
		Υ	0.85	64.97	12.38		150.0	
· · · · · · · · · · · · · · · · · · ·		Z	0.93	67.53	13.57		150.0	<u> </u>
10082- CAB	IS-54 / IS-136 FDD (TDMA/FDM, PI/4- DQPSK, Fullrate)	X	2.13	63.53	8.53	4.77	80.0	± 9.6 %
		Y	2.34	64.23	9.30		80.0	
		Z	2.05	63.65	8.54		80.0	
10090- DAC	GPRS-FDD (TDMA, GMSK, TN 0-4)	Х	49.50	106.58	27.22	6.56	60.0	± 9.6 %
·		Υ	40.33	105.69	27.94		60.0	
7.0.0.		Z	100.00	118.15	30.33		60.0	
10097- CAB	UMTS-FDD (HSDPA)	X	2.07	70.20	17.39	0.00	150.0	± 9.6 %
		Y	1.76	66.51	15.04		150.0	
40000	LINTO FEED AND THE CONTRACTOR	Z	1.86	68.23	16.00		150.0	
10098- CAB	UMTS-FDD (HSUPA, Subtest 2)	X	2.03	70.21	17.38	0.00	150.0	± 9.6 %
		Υ	1.72	66.45	14.99		150.0	
10000	FDOE FDD /TDLL	Z	1.83	68.21	15.97		150.0	
10099- DAC	EDGE-FDD (TDMA, 8PSK, TN 0-4)	X	18.31	99.80	33.74	9.56	60.0	± 9.6 %
		Υ	15.30	94.94	32.23	ļ	60.0	
40400	LTE EDD (OO ED)(A 1000(DD 00	Z	21.61	105.78	36.38		60.0	
10100- CAE	LTE-FDD (SC-FDMA, 100% RB, 20 MHz, QPSK)	Х	3.71	73.39	18.12	0.00	150.0	±9.6%
		Y	3.14	69.82	16.14		150.0	
40404	LTE EDD (OC EDILL)	Z	3.27	71,18	16.96		150.0	
10101- CAE	LTE-FDD (SC-FDMA, 100% RB, 20 MHz, 16-QAM)	X	3.51	69.02	16.73	0.00	150.0	± 9.6 %
		Y	3.32	67.43	15.69		150.0	
		Z	3.32	68.05	16.10		150.0	
10102- CAE	LTE-FDD (SC-FDMA, 100% RB, 20 MHz, 64-QAM)	Х	3.59	68.86	16.77	0.00	150.0	± 9.6 %
		Y	3.42	67.38	15.79		150.0	
		Z	3.42	67.96	16.18		150.0	
10103- CAG	LTE-TDD (SC-FDMA, 100% RB, 20 MHz, QPSK)	X	8.68	77.91	20.86	3.98	65.0	± 9.6 %
		Υ	8.39	76.97	20.64		65.0	
		Z	8.88	79.01	21.52		65.0	
10104- CAG	LTE-TDD (SC-FDMA, 100% RB, 20 MHz, 16-QAM)	X	8.68	76.81	21.30	3.98	65.0	± 9.6 %
		Υ	8.50	76.03	21.10		65.0	
40405		Z	8.59	77.26	21.68		65.0	
10105- CAG	LTE-TDD (SC-FDMA, 100% RB, 20 MHz, 64-QAM)	X	8.09	75.44	21.00	3.98	65.0	± 9.6 %
		Υ	7.65	73.94	20.48		65.0	
40400	LITE EDD (OO EDMA (OCC) ED 15	Z	7.67	75.03	21.01		65.0	
10108- CAG	LTE-FDD (SC-FDMA, 100% RB, 10 MHz, QPSK)	Х	3.25	72.47	17.95	0.00	150.0	± 9.6 %
···		Υ	2.79	69.04	15.96		150.0	
40400	LITE FIRE (CO FINAL COLUMN	Z	2.87	70.38	16.80		150.0	
10109- CAG	LTE-FDD (SC-FDMA, 100% RB, 10 MHz, 16-QAM)	X	3.18	68.93	16.75	0.00	150.0	± 9.6 %
		Y	2.99	67.17	15.59		150.0	
10110	LTC EDD (OO EDMA 1000) TO THE	Z	2.98	67.88	16.03		150.0	
10110- CAG	LTE-FDD (SC-FDMA, 100% RB, 5 MHz, QPSK)	Х	2.67	71.57	17.72	0.00	150.0	± 9.6 %
		Υ	2.28	68.03	15.59		150.0	
10144	LTE EDD (OO ED) (A COCK ET ET	Z	2.34	69.49	16.47		150.0	
10111- CAG	LTE-FDD (SC-FDMA, 100% RB, 5 MHz, 16-QAM)	X	2.93	69.90	17.29	0.00	150.0	± 9.6 %
		Υ	2.67	67.50	15.78		150.0	
		Z	2.69	68.60	16.34			

10112- CAG	LTE-FDD (SC-FDMA, 100% RB, 10 MHz, 64-QAM)	Х	3.29	68,76	16.73	0.00	150.0	± 9.6 %
<i>5</i> , (<i>5</i>	1 TELEGRAPH OF SEPTIFF	Y	3.11	67.13	15.65		150.0	
		ż	3.10	67.82	16.07		150.0	
10113- CAG	LTE-FDD (SC-FDMA, 100% RB, 5 MHz, 64-QAM)	X	3.07	69.85	17.32	0.00	150.0	± 9.6 %
~/ 1 m²		Y	2.83	67.62	15.92		150.0	
		Z	2.84	68.68	16.45		150.0	
10114- CAC	IEEE 802.11n (HT Greenfield, 13.5 Mbps, BPSK)	X	5.26	67.69	16.67	0.00	150.0	± 9.6 %
		Y	5.23	67.13	16.29		150.0	
		Z	5.17	67.44	16.47		150.0	
10115- CAC	IEEE 802.11n (HT Greenfield, 81 Mbps, 16-QAM)	Х	5.63	67.96	16.80	0.00	150.0	± 9.6 %
		Υ	5.62	67.49	16.48		150.0	
		Ζ	5.52	67.74	16.63		150.0	
10116- CAC	IEEE 802.11n (HT Greenfield, 135 Mbps, 64-QAM)	Х	5.39	67.95	16.72	0.00	150.0	± 9.6 %
		Y	5.36	67.40	16.35		150.0	
		Z	5.29	67.69	16.52		150.0	
10117- CAC	IEEE 802.11n (HT Mixed, 13.5 Mbps, BPSK)	X	5.27	67.71	16.70	0.00	150.0	± 9.6 %
		Y	5.24	67.16	16.33		150.0	
		Z	5.16	67.39	16.47		150.0	
10118- CAC	IEEE 802.11n (HT Mixed, 81 Mbps, 16-QAM)	Х	5.69	68.10	16.87	0.00	150.0	± 9.6 %
		Υ	5.66	67.55	16.52		150.0	
		Z	5.60	67.91	16.73		150.0	
10119- CAC	IEEE 802,11n (HT Mixed, 135 Mbps, 64-QAM)	Х	5.36	67.90	16.71	0.00	150.0	± 9.6 %
		Υ	5.33	67.36	16.35		150.0	
		Z	5.26	67.63	16.50		150.0	
10140- CAE	LTE-FDD (SC-FDMA, 100% RB, 15 MHz, 16-QAM)	Х	3.65	68.85	16.68	0.00	150.0	± 9.6 %
		Y	3.47	67.39	15.72		150.0	
		Z	3.46	67.97	16.10	•	150.0	
10141- CAE	LTE-FDD (SC-FDMA, 100% RB, 15 MHz, 64-QAM)	Х	3.76	68.83	16.80	0.00	150.0	± 9.6 %
		Y	3.60	67.45	15.88		150.0	
		Z	3.58	68.02	16.25		150.0	
10142- CAE	LTE-FDD (SC-FDMA, 100% RB, 3 MHz, QPSK)	X	2.48	71.91	17.76	0.00	150.0	± 9.6 %
,,,,,		Y	2.05	67.79	15.33		150.0	
		Z	2.12	69.52	16.24		150.0	
10143- CAE	LTE-FDD (SC-FDMA, 100% RB, 3 MHz, 16-QAM)	X	2.90	71.18	17.49	0.00	150.0	± 9.6 %
		Υ	2.52	67.93	15.59		150.0	
		Z	2.57	69.41	16.20		150.0	
10144- CAE	LTE-FDD (SC-FDMA, 100% RB, 3 MHz, 64-QAM)	X	2.62	68.68	15.85	0.00	150.0	± 9.6 %
		Y	2.38	66.30	14.35		150.0	
		Z	2.36	67.27	14.69		150.0	
10145- CAF	LTE-FDD (SC-FDMA, 100% RB, 1.4 MHz, QPSK)	X	2.00	71.99	16.45	0.00	150.0	± 9.6 %
		Υ	1.42	65.89	13.07		150.0	
		Z	1.41	66.95	13.17		150.0	
10146- CAF	LTE-FDD (SC-FDMA, 100% RB, 1.4 MHz, 16-QAM)	X	5.79	80.59	18.98	0,00	150.0	± 9.6 %
		Y	3.05	71.20	15.41		150.0	
		Z	3.43	73.13	15.30		150.0	
10147- CAF	LTE-FDD (SC-FDMA, 100% RB, 1.4 MHz, 64-QAM)	X	9.98	88.43	21.82	0.00	150.0	± 9.6 %
		Y	3.72	74.13	16.84		150.0	

10149- CAE	LTE-FDD (SC-FDMA, 50% RB, 20 MHz, 16-QAM)	X	3.19	69.00	16.80	0.00	150.0	± 9.6 %
		Y	3.00	67.22	15.63		150.0	
		Z	2.99	67.94	16.08		150.0	
10150- CAE	LTE-FDD (SC-FDMA, 50% RB, 20 MHz, 64-QAM)	Х	3.30	68.82	16.78	0.00	150.0	±9.6%
		Y	3.12	67.17	15.69		150.0	
		Z	3.11	67.87	16.11		150.0	
10151- CAG	LTE-TDD (SC-FDMA, 50% RB, 20 MHz, QPSK)	Х	9.20	80.06	21.79	3.98	65.0	± 9.6 %
		Υ	8.68	78.68	21.42		65.0	
		Z	9.50	81.45	22.55		65.0	Į
10152- CAG	LTE-TDD (SC-FDMA, 50% RB, 20 MHz, 16-QAM)	X	8.32	76.99	21.17	3.98	65.0	± 9.6 %
		Y	8.10	76.11	20.95		65.0	
40450	LTC TDD (OO EDMA CON DD OO MILL	Z	8.24	77.53	21.54		65.0	
10153- CAG	LTE-TDD (SC-FDMA, 50% RB, 20 MHz, 64-QAM)	Х	8.68	77.73	21.81	3.98	65.0	± 9.6 %
····		Υ	8.45	76.81	21.57		65.0	
40454	LTE EDD (OO EDW) 500 TO 10 TO	Z	8.63	78.31	22.20		65.0	
10154- CAG	LTE-FDD (SC-FDMA, 50% RB, 10 MHz, QPSK)	X	2.76	72.22	18.09	0.00	150.0	± 9.6 %
		Y	2.34	68.47	15.87		150.0	
40455	LTE FOR (OO FOLIA CON DR 40 ANA	Z	2.39	69.94	16.75		150.0	
10155- CAG	LTE-FDD (SC-FDMA, 50% RB, 10 MHz, 16-QAM)	Х	2.93	69.90	17.30	0.00	150,0	± 9.6 %
		Y	2.67	67.50	15.78		150.0	
10156-	LTE EDD (OC EDMA CON DD E MIL	Z	2.69	68.61	16.35		150.0	
CAG	LTE-FDD (SC-FDMA, 50% RB, 5 MHz, QPSK)	X	2.40	72.73	18.02	0.00	150.0	±9.6%
		Υ	1.91	67.88	15.23		150.0	
40457	LIE FOR (CO FROM FOR	Z	1.98	69.77	16.17		150.0	
10157- CAG	LTE-FDD (SC-FDMA, 50% RB, 5 MHz, 16-QAM)	Х	2,54	69.89	16.32	0.00	150.0	± 9.6 %
		Υ	2,20	66.71	14.41		150.0	
40450		Z	2.21	67.97	14.84		150.0	
10158- CAG	LTE-FDD (SC-FDMA, 50% RB, 10 MHz, 64-QAM)	X	3.08	69.91	17.37	0.00	150.0	± 9.6 %
		Υ	2.83	67.66	15.96		150.0	
10150		Ζ	2.85	68.73	16.49		150.0	
10159- CAG	LTE-FDD (SC-FDMA, 50% RB, 5 MHz, 64-QAM)	Х	2.68	70.46	16.65	0.00	150.0	± 9.6 %
		Υ	2.30	67.13	14.70		150.0	
40400		Z	2.33	68.43	15.13		150.0	
10160- CAE	LTE-FDD (SC-FDMA, 50% RB, 15 MHz, QPSK)	X	3.08	70.59	17.38	0.00	150.0	± 9.6 %
		Y	2.80	68.13	15.84		150.0	
10161-	LTE EDD (OC EDMA FOX ED 45.40)	Z	2.83	69.23	16.52		150.0	
CAE	LTE-FDD (SC-FDMA, 50% RB, 15 MHz, 16-QAM)	Х	3.19	68.74	16.75	0.00	150.0	± 9.6 %
		Y	3.01	67.04	15.62		150.0	
10162-	LITE EDD (SO EDMA FOR DD 45 MI)	Z	3.00	67.79	16.05		150.0	
CAE	LTE-FDD (SC-FDMA, 50% RB, 15 MHz, 64-QAM)	X	3.29	68.74	16.78	0.00	150.0	± 9.6 %
		Y	3.12	67.09	15.70	·····	150.0	
10166- CAF	LTE-FDD (SC-FDMA, 50% RB, 1.4 MHz, QPSK)	Z	3.11 4.20	67.88 71.91	16.13 20.30	3.01	150.0 150.0	± 9.6 %
~ . 11		Y	3.97	69.88	10.00		450.0	
		Z	4.01	71.48	19.20		150.0	
10167-	LTE-FDD (SC-FDMA, 50% RB, 1.4 MHz,	X	5.82		20.04	2 04	150.0	1000
CAF	16-QAM)			76.43	21.33	3.01	150.0	± 9.6 %
		Y	5.06	72.83	19.70		150.0	
		Z	5.46	75.92	21.03		150.0	

October 22, 2018

10168- CAF	LTE-FDD (SC-FDMA, 50% RB, 1.4 MHz, 64-QAM)	Х	6.57	79.03	22,72	3.01	150.0	± 9.6 %
	,	Y	5.52	74.71	20.84		150.0	
		Z	6.17	78.53	22.43		150.0	
10169- CAE	LTE-FDD (SC-FDMA, 1 RB, 20 MHz, QPSK)	X	4.18	75.15	21,66	3.01	150.0	± 9.6 %
<u> </u>	3. 5.7	Y	3.68	71.43	19.79		150.0	
		Z	3.71	73.29	20.84		150.0	
10170- CAE	LTE-FDD (SC-FDMA, 1 RB, 20 MHz, 16-QAM)	X	8.28	87.06	25.72	3.01	150.0	± 9.6 %
O/ (L.	10 00 (111)	Y	5.41	77.71	22.06		150.0	
		ż	6.71	83.81	24.55		150.0	
10171- AAE	LTE-FDD (SC-FDMA, 1 RB, 20 MHz, 64-QAM)	X	5.78	79.38	21.89	3.01	150.0	± 9.6 %
		Y	4.38	73.23	19.30		150.0	
		Z	4.93	77.24	21.04		150.0	
10172- CAG	LTE-TDD (SC-FDMA, 1 RB, 20 MHz, QPSK)	Х	34.48	110.68	33.22	6.02	65.0	± 9.6 %
		Υ	19.27	99.23	30.20		65.0	
		Z	64.25	125.69	37.96		65.0	
10173- CAG	LTE-TDD (SC-FDMA, 1 RB, 20 MHz, 16-QAM)	X	43.93	109.49	31.07	6.02	65.0	± 9.6 %
		Υ	20.84	96.83	28.02		65.0	
		Z	100.00	126.58	36.03		65.0	
10174- CAG	LTE-TDD (SC-FDMA, 1 RB, 20 MHz, 64-QAM)	Х	30.93	102.12	28.52	6.02	65.0	± 9.6 %
		Y	17.32	92.53	26.25		65.0	
		Z	61.98	116.33	32.90		65.0	
10175- CAG	LTE-FDD (SC-FDMA, 1 RB, 10 MHz, QPSK)	Х	4.10	74.63	21.33	3.01	150.0	± 9.6 %
		Y	3.62	71.04	19.52		150.0	
		Z	3.65	72.87	20.55		150.0	
10176- CAG	LTE-FDD (SC-FDMA, 1 RB, 10 MHz, 16-QAM)	X	8.30	87.09	25.74	3.01	150.0	± 9.6 %
		Y	5.42	77.74	22.07		150.0	
		Ż	6.72	83.85	24.57		150.0	
10177- CAI	LTE-FDD (SC-FDMA, 1 RB, 5 MHz, QPSK)	X	4.15	74.88	21.47	3.01	150.0	± 9.6 %
		Y	3.66	71.24	19.64		150.0	
		Z	3.69	73.07	20.66		150.0	
10178- CAG	LTE-FDD (SC-FDMA, 1 RB, 5 MHz, 16-QAM)	X	8.06	86.52	25.50	3.01	150.0	± 9.6 %
		Y	5.33	77.40	21.91		150.0	
		Ż	6.59	83.44	24.39		150.0	
10179- CAG	LTE-FDD (SC-FDMA, 1 RB, 10 MHz, 64-QAM)	Х	6.83	82.82	23.58	3.01	150.0	± 9.6 %
		Υ	4.83	75.24	20.50		150.0	
		Z	5.71	80.26	22.61		150.0	
10180- CAG	LTE-FDD (SC-FDMA, 1 RB, 5 MHz, 64-QAM)	X	5.73	79.20	21.80	3.01	150.0	± 9.6 %
Cont		Y	4.36	73.12	19.23		150.0	
	·	Z	4.90	77.11	20.97		150.0	
10181- CAE	LTE-FDD (SC-FDMA, 1 RB, 15 MHz, QPSK)	Х	4.14	74.86	21.46	3.01	150.0	± 9.6 %
		Υ	3.65	71.22	19.63		150.0	ļ
,,,,,,,,,,,,,,,,,,,,,,,,,,,,,,,,,,,,,,,		Z	3.68	73.05	20.65		150.0	
10182- CAE	LTE-FDD (SC-FDMA, 1 RB, 15 MHz, 16-QAM)	X	8.05	86.48	25.49	3.01	150.0	± 9.6 %
		Y	5.32	77.37	21.89		150.0	
		Z	6.57	83.40	24.38		150.0	
10183- AAD	LTE-FDD (SC-FDMA, 1 RB, 15 MHz, 64-QAM)	X	5.72	79.16	21.78	3.01	150.0	± 9.6 %
AAD	51 50 (11)	Y	4.35	73.09	19.22	_	150.0	
	*	1 T	4.30	1 (0.00	J.Z.Z.		100.0	1

10184- CAE	LTE-FDD (SC-FDMA, 1 RB, 3 MHz, QPSK)	Х	4.16	74.92	21.48	3.01	150.0	± 9.6 %
		Υ	3.67	71.26	19.65		150.0	<u> </u>
		Z	3.70	73.10	20.68		150.0	
10185- CAE	LTE-FDD (SC-FDMA, 1 RB, 3 MHz, 16-QAM)	X	8.10	86.60	25.54	3.01	150.0	± 9.6 %
		Y	5.35	77.45	21.93		150.0	
		Z	6.62	83.51	24.42		150.0	
10186- AAE	LTE-FDD (SC-FDMA, 1 RB, 3 MHz, 64-QAM)	Х	5.76	79.27	21.83	3.01	150.0	± 9.6 %
		Υ	4.38	73.16	19.26		150.0	
40407	LTE EDD (OO ED)(O d DD (d DD)	Z	4.92	77.18	21.00		150.0	
10187- CAF	LTE-FDD (SC-FDMA, 1 RB, 1.4 MHz, QPSK)	X	4.17	74.96	21.54	3.01	150.0	± 9.6 %
		Y	3.67	71.29	19.69		150.0	
10188-	LTE CDD (CC CDMA 4 DD 4 4 MUL	Z	3.71	73.16	20.74		150.0	
CAF	LTE-FDD (SC-FDMA, 1 RB, 1.4 MHz, 16-QAM)	X	8.67	87.99	26.14	3.01	150.0	± 9.6 %
		Y	5.56	78.25	22.35		150.0	
10189-	LTE EDD (CO EDMA 4 DD 4 4 MIL	Z	6.98	84.62	24.93	L	150.0	
AAF	LTE-FDD (SC-FDMA, 1 RB, 1.4 MHz, 64-QAM)	X	5.99	80.05	22.22	3.01	150.0	± 9.6 %
		Y	4.49	73.64	19.55		150.0	
10193-	IEEE 000 44 - (UT Cook 5 1 5 5 1	Z	5.09	77.84	21.35		150.0	
CAC	IEEE 802.11n (HT Greenfield, 6.5 Mbps, BPSK)	X	4.70	67.14	16.49	0.00	150.0	± 9.6 %
		Y	4.65	66,50	16.06		150.0	
10194-	IEEE 000 44 - /UE O	Z	4.58	66,86	16.22		150.0	
CAC	IEEE 802.11n (HT Greenfield, 39 Mbps, 16-QAM)	X	4.90	67.52	16.60	0.00	150.0	± 9.6 %
		Υ	4.86	66.88	16.17		150.0	
40155		Z	4.77	67.20	16.34		150.0	
10195- CAC	IEEE 802.11n (HT Greenfield, 65 Mbps, 64-QAM)	Х	4.94	67.52	16.60	0.00	150.0	± 9.6 %
····		Υ	4.90	66.89	16.18		150.0	
10100		Z	4.81	67.23	16.35		150.0	
10196- CAC	IEEE 802.11n (HT Mixed, 6.5 Mbps, BPSK)	X	4.72	67.25	16.53	0.00	150.0	± 9.6 %
		Υ	4.68	66.61	16.10		150.0	
15.1.=		Z	4.60	66.94	16.25		150.0	
10197- CAC	IEEE 802.11n (HT Mixed, 39 Mbps, 16-QAM)	Х	4.91	67.54	16.61	0.00	150.0	± 9.6 %
		Υ	4.87	66.90	16.18		150.0	
40400		Z	4.78	67.23	16.35		150.0	
10198- CAC	IEEE 802.11n (HT Mixed, 65 Mbps, 64-QAM)	×	4.94	67.54	16.61	0.00	150,0	± 9.6 %
		Υ	4.90	66.90	16.19		150.0	
10219-	IEEE 802.11n (HT Mixed, 7.2 Mbps,	X	4.81 4.67	67.24 67.27	16.37 16.50	0.00	150.0 150.0	± 9.6 %
CAC	BPSK)	\ <u></u>	4.00	00.00	10.00			
		Y	4.63	66.62	16.06		150.0	
10220-	IEEE 902 14p // IT Missal 40 0 Missal 40	Z	4.54	66.96	16.22		150.0	
CAC	IEEE 802.11n (HT Mixed, 43.3 Mbps, 16-QAM)	X	4.91	67.53	16.61	0.00	150.0	±9.6%
		Y	4.87	66.90	16.18		150.0	
10221- CAC	IEEE 802.11n (HT Mixed, 72.2 Mbps, 64-QAM)	Z X	4.78 4.95	67.21 67.46	16.35 16.60	0.00	150.0 150.0	± 9.6 %
<i>31</i> 10	OC 11VI)	Υ	4.91	66.05	10.40		4500	
		Z	4.91	66.85	16.18		150.0	
10222-	IEEE 802.11n (HT Mixed, 15 Mbps,	X	5.25	67.17	16.35	0.00	150.0	1000
CAC	BPSK)			67.74	16.71	0.00	150.0	± 9.6 %
		Y	5.22	67.19	16.33		150.0	
	<u>L</u>	Ζ	5.14	67.40	16.47	L	150.0	

10223-	IEEE 802.11n (HT Mixed, 90 Mbps, 16-	Х	5.62	68.04	16.87	0.00	150.0	± 9.6 %
CAC	QAM)						450.0	
		Y	5.61	67.57	16.55		150.0 150.0	
40004	IEEE OOO 44- ALT BEWEEK 450 BAN CA	Z	5.46	67.62	16.59	0.00		+0.6.9/
10224- CAC	IEEE 802.11n (HT Mixed, 150 Mbps, 64-QAM)	Х	5.30	67.86	16.69	0.00	150.0	± 9.6 %
		Υ	5.27	67.29	16.31		150.0	
		Ζ	5.18	67.50	16.44		150.0	
10225- CAB	UMTS-FDD (HSPA+)	Х	3.00	67.11	16.18	0.00	150.0	± 9.6 %
		Υ	2.89	65.79	15.26		150.0	
		Ζ	2.86	66.46	15.54		150.0	
10226- CAA	LTE-TDD (SC-FDMA, 1 RB, 1.4 MHz, 16-QAM)	X	47.57	111.04	31.57	6.02	65.0	± 9.6 %
		Y	21.77	97.71	28.37		65.0	
		Z	100.00	126.78	36.17		65.0	
10227- CAA	LTE-TDD (SC-FDMA, 1 RB, 1.4 MHz, 64-QAM)	Х	33.21	103.47	29.00	6.02	65.0	± 9.6 %
		Y	18.61	93.88	26.76		65.0	
		Z	72.01	119.09	33.69		65.0	
10228- CAA	LTE-TDD (SC-FDMA, 1 RB, 1.4 MHz, QPSK)	Х	43.41	115.45	34.63	6.02	65.0	± 9.6 %
		Υ	21.18	101.54	31.02		65.0	
		Z	73.36	128.78	38.85		65.0	
10229- CAC	LTE-TDD (SC-FDMA, 1 RB, 3 MHz, 16-QAM)	Х	43.98	109.51	31.08	6.02	65.0	± 9.6 %
		Y	20.89	96.85	28.04		65.0	
		Z	100.00	126.58	36.04		65.0	
10230- CAC	LTE-TDD (SC-FDMA, 1 RB, 3 MHz, 64-QAM)	X	31.28	102.35	28.60	6.02	65.0	± 9.6 %
		Y	17.95	93.18	26.47		65.0	
		Ż	65.65	117.34	33.17		65.0	
10231- CAC	LTE-TDD (SC-FDMA, 1 RB, 3 MHz, QPSK)	X	40.51	113.99	34.16	6.02	65.0	± 9.6 %
OAO	QI OI()	Y	20.32	100.64	30.68		65.0	†
		Ż	66.72	126.73	38.25		65.0	
10232- CAF	LTE-TDD (SC-FDMA, 1 RB, 5 MHz, 16-QAM)	X	43.98	109.51	31.08	6.02	65.0	± 9.6 %
UNI	- QAIVI)	Y	20.87	96.85	28.04		65.0	1
		T Z	100.00	126.58	36.04		65.0	
10233- CAF	LTE-TDD (SC-FDMA, 1 RB, 5 MHz, 64-QAM)	X	31.31	102.37	28.61	6.02	65.0	± 9.6 %
<u>OAI</u>	(AIVI)	Y	17.95	93.19	26.47		65.0	1
		Ż	65.78	117.38	33.18		65.0	
10234- CAF	LTE-TDD (SC-FDMA, 1 RB, 5 MHz, QPSK)	X	37.61	112.37	33.61	6.02	65.0	± 9.6 %
1-		Y	19.46	99.66	30.29		65.0	
		Z	60.59	124.57	37.59		65.0	
10235- CAF	LTE-TDD (SC-FDMA, 1 RB, 10 MHz, 16-QAM)	X	44.16	109.59	31.10	6.02	65.0	± 9.6 %
		Y	20.90	96.88	28.05	1	65.0	
		Z	100.00	126.59	36.05		65.0	
10236- CAF	LTE-TDD (SC-FDMA, 1 RB, 10 MHz, 64-QAM)	X	31.57	102.49	28.64	6.02	65.0	±9.6 %
		Y	18.06	93.27	26.50		65.0	T
		│ Z	66.68	117.58	33.22		65.0	
10237- CAF	LTE-TDD (SC-FDMA, 1 RB, 10 MHz, QPSK)	X	40.98	114.23	34.22	6.02	65.0	± 9.6 %
		Y	20.43	100.76	30.72		65.0	
		Z	67.89	127.10	38.35		65.0	
10238-	LTE-TDD (SC-FDMA, 1 RB, 15 MHz,	X	44.02	109.54	31.08	6.02	65.0	± 9.6 %
	16-ΩAM)		1					
CAF	16-QAM)	Y	20.87	96.85	28.04		65.0	

10239- CAF	LTE-TDD (SC-FDMA, 1 RB, 15 MHz, 64-QAM)	Х	31.34	102.40	28.62	6.02	65.0	± 9.6 %
,		Υ	17.95	93.19	26.48		65.0	
		Z	65.90	117.43	33.19		65.0	
10240- CAF	LTE-TDD (SC-FDMA, 1 RB, 15 MHz, QPSK)	X	40.84	114.17	34.21	6.02	65.0	± 9.6 %
		Υ	20.37	100.72	30.70		65.0	
		Z	67.60	127.02	38.33		65.0	
10241- CAA	LTE-TDD (SC-FDMA, 50% RB, 1.4 MHz, 16-QAM)	Х	13.50	87.98	27.59	6.98	65.0	± 9.6 %
~~~		Υ	11.90	84.56	26.53		65.0	
		Z	14.12	90.28	28.72		65.0	
10242- CAA	LTE-TDD (SC-FDMA, 50% RB, 1.4 MHz, 64-QAM)	X	13.27	87.58	27.38	6.98	65.0	± 9.6 %
***************************************		Υ	11,12	83.03	25.85		65.0	
40040		Z	12.87	88.25	27.90		65.0	
10243- CAA	LTE-TDD (SC-FDMA, 50% RB, 1.4 MHz, QPSK)	Х	9.24	81.69	25.97	6,98	65.0	± 9.6 %
		Υ	9.29	80.98	25.85		65.0	
40044	LTC TDD (OO FD) (O	Z	9.97	84.60	27.47		65.0	
10244- CAC	LTE-TDD (SC-FDMA, 50% RB, 3 MHz, 16-QAM)	Х	10.07	81,06	21.15	3.98	65.0	±9.6%
		Y	9.37	79.84	21.15		65.0	
40045	1.TF TDD (0.0 FT) 1.1	Z	10.40	82.17	21.43		65.0	
10245- CAC	LTE-TDD (SC-FDMA, 50% RB, 3 MHz, 64-QAM)	Х	9.92	80.58	20.93	3.98	65.0	± 9.6 %
		Υ	9.29	79.47	20.97		65.0	
40040	LTE TOP (OO FOLIA FOR TO ON TO ON THE	Z	10.13	81.50	21.13		65.0	
10246- CAC	LTE-TDD (SC-FDMA, 50% RB, 3 MHz, QPSK)	X	9.36	82.64	21.70	3.98	65.0	± 9.6 %
		Y	8.42	80.73	21.28		65.0	
40045		Z	9.87	84.16	22.17		65.0	
10247- CAF	LTE-TDD (SC-FDMA, 50% RB, 5 MHz, 16-QAM)	Х	7.85	77.75	20.44	3.98	65.0	± 9.6 %
		Υ	7.56	76.79	20.29		65.0	
		Z	7.78	78.21	20.53		65.0	
10248- CAF	LTE-TDD (SC-FDMA, 50% RB, 5 MHz, 64-QAM)	X	7.84	77.28	20,24	3.98	65.0	± 9.6 %
		Υ	7.59	76.41	20.13		65.0	
		Z	7.72	77.63	20.29		65.0	
10249- CAF	LTE-TDD (SC-FDMA, 50% RB, 5 MHz, QPSK)	Х	10.16	84.10	22.78	3.98	65.0	± 9.6 %
· · · · · · · · · · · · · · · · · · ·		Υ	9.02	81.83	22.19		65.0	
10050		Z	11.03	86.34	23.62		65.0	
10250- CAF	LTE-TDD (SC-FDMA, 50% RB, 10 MHz, 16-QAM)	Х	8.66	79,41	22.21	3.98	65.0	± 9.6 %
		Υ	8.28	78.20	21.90		65.0	
40054	LITE TOD (OO EDIM FOR EDIM	Z	8.69	80.22	22.63		65.0	
10251- CAF	LTE-TDD (SC-FDMA, 50% RB, 10 MHz, 64-QAM)	Х	8.19	77.31	21.11	3.98	65.0	± 9.6 %
·····		Y	7.93	76.33	20.88		65.0	
10050	LITE TOD (OO FOLIA FOR FOLIA	Z	8.16	77.97	21.45	<u>.</u>	65.0	
10252- CAF	LTE-TDD (SC-FDMA, 50% RB, 10 MHz, QPSK)	X	9.91	83.04	22.96	3.98	65.0	± 9.6 %
		Y	9.02	81.03	22.39		65.0	
10253- CAF	LTE-TDD (SC-FDMA, 50% RB, 15 MHz, 16-QAM)	Z X	10.55 8.10	85.09 76.42	23.89 20.99	3.98	65.0 65.0	± 9.6 %
<i>5/</i> ()	10 S(AIVI)	Υ	7.04	75.57	20.70		05.0	
		Z	7.91	75.57	20.78		65.0	
10254-	LTE-TDD (SC-FDMA, 50% RB, 15 MHz,		8.03	76.94	21.33	200	65.0	1000
CAF	64-QAM)	X	8.47	77.16	21.59	3.98	65.0	± 9.6 %
		Y	8.27	76.28	21.37		65.0	
		Ζ	8.42	77.71	21.94		65.0	

10255- CAF	LTE-TDD (SC-FDMA, 50% RB, 15 MHz, QPSK)	X	8.92	79.74	21.91	3.98	65.0	± 9.6 %
		Υ	8.44	78.38	21.54		65.0	
		Z	9.16	81.05	22.63		65.0	
10256- CAA	LTE-TDD (SC-FDMA, 100% RB, 1.4 MHz, 16-QAM)	Х	8.96	78.82	19.56	3.98	65.0	± 9.6 %
		Υ	8.66	78.38	19.92		65.0	
		Z	8.87	79.14	19.45		65.0	
10257- CAA	LTE-TDD (SC-FDMA, 100% RB, 1.4 MHz, 64-QAM)	X	8.76	78.15	19.23	3.98	65.0	± 9.6 %
		Υ	8.57	77.86	19.65		65.0	
		Z	8.54	78.21	19.01		65.0	
10258- CAA	LTE-TDD (SC-FDMA, 100% RB, 1.4 MHz, QPSK)	X	8.23	80.27	20.30	3.98	65.0	± 9.6 %
		Y	7.69	79.06	20.18		65.0	
10050	/ TE TEE (00 FEB. 4 4000/ PER 0.4 W.)	Z	8.13	80.56	20.22	0.00	65.0	
10259- CAC	LTE-TDD (SC-FDMA, 100% RB, 3 MHz, 16-QAM)	X	8.16	78.29	21.04	3.98	65.0	± 9.6 %
		Y	7.83	77.23	20.83		65.0	
40000		Z	8.14	78.91	21.27		65.0	
10260- CAC	LTE-TDD (SC-FDMA, 100% RB, 3 MHz, 64-QAM)	X	8.18	78.05	20.97	3.98	65.0	± 9.6 %
		Υ	7.89	77.07	20.79		65.0	
		Z	8.12	78.59	21.15		65.0	
10261- CAC	LTE-TDD (SC-FDMA, 100% RB, 3 MHz, QPSK)	X	9.70	83.10	22.69	3.98	65.0	± 9.6 %
		Y	8.75	81.03	22.13		65.0	
10000	1 1 1 1 1 1 1 1 1 1 1 1 1 1 1 1 1 1 1	Z	10.33	85.06	23.50	0.00	65.0	1000
10262- CAF	LTE-TDD (SC-FDMA, 100% RB, 5 MHz, 16-QAM)	Х	8.65	79.37	22.18	3.98	65.0	± 9.6 %
		Y	8.27	78.16	21.87		65.0	
		Z	8.68	80.17	22.59		65.0	
10263- CAF	LTE-TDD (SC-FDMA, 100% RB, 5 MHz, 64-QAM)	×	8.18	77.31	21.11	3.98	65.0	± 9.6 %
		Υ	7.93	76.34	20.88		65.0	
		Z	8.15	77.96	21.45		65.0	
10264- CAF	LTE-TDD (SC-FDMA, 100% RB, 5 MHz, QPSK)	X	9.85	82.90	22.89	3.98	65.0	± 9.6 %
		Υ	8.97	80.91	22.33		65.0	
		Z	10.47	84.92	23.82		65.0	
10265- CAF	LTE-TDD (SC-FDMA, 100% RB, 10 MHz, 16-QAM)	X	8.32	77.00	21.17	3.98	65.0	± 9.6 %
		Υ	8.10	76.11	20.95		65.0	
		Z	8.24	77.53	21.55		65.0	1
10266- CAF	LTE-TDD (SC-FDMA, 100% RB, 10 MHz, 64-QAM)	X	8.68	77.72	21.80	3.98	65.0	± 9.6 %
		Υ	8.45	76.80	21.57		65.0	
		Z	8.63	78.31	22.20	<u> </u>	65.0	
10267- CAF	LTE-TDD (SC-FDMA, 100% RB, 10 MHz, QPSK)	X	9.19	80.02	21.78	3.98	65.0	± 9.6 %
		Y	8.67	78.65	21.41	ļ	65.0	
		Z	9.48	81.42	22.54		65.0	
10268- CAF	LTE-TDD (SC-FDMA, 100% RB, 15 MHz, 16-QAM)	X	8.76	76.52	21.32	3.98	65.0	± 9.6 %
-		Υ	8.60	75.79	21.15		65.0	
		Z	8.66	76.94	21.68	<u> </u>	65.0	<del> </del>
10269- CAF	LTE-TDD (SC-FDMA, 100% RB, 15 MHz, 64-QAM)	X	8.68	76.12	21.24	3.98	65.0	±9.6%
		Υ	8.54	75.43	21.08		65.0	<u> </u>
		Z	8.58	76.51	21.57		65.0	
10270- CAF	LTE-TDD (SC-FDMA, 100% RB, 15 MHz, QPSK)	X	8.76	77.59	20.98	3.98	65.0	± 9.6 %
		Y	8.48	76.66	20.76		65.0	
		Z	8.82	78.43	21.53		65.0	

10274- CAB	UMTS-FDD (HSUPA, Subtest 5, 3GPP Rel8.10)	Х	2.75	67.54	16.13	0.00	150.0	± 9.6 %
		Υ	2.59	65.84	14.97		150.0	1
******		Z	2.62	66.79	15.44		150.0	
10275- CAB	UMTS-FDD (HSUPA, Subtest 5, 3GPP Rel8.4)	X	1.98	71.72	17.77	0.00	150.0	±9.6%
		Υ	1.57	66.85	14.80		150.0	
		Z	1.68	68.85	15.99		150.0	
10277- CAA	PHS (QPSK)	Х	5,52	68.98	13.68	9.03	50.0	± 9.6 %
		Υ	6.18	70.61	15.13		50.0	
		Z	5.33	69.04	13.51		50.0	
10278- CAA	PHS (QPSK, BW 884MHz, Rolloff 0.5)	X	8.68	78.27	19.91	9.03	50.0	±9.6 %
		Υ	9.24	79.43	21.04		50.0	
10070		Z	9.06	79.61	20.36		50.0	
10279- CAA	PHS (QPSK, BW 884MHz, Rolloff 0.38)	Х	8.84	78.47	20.00	9.03	50.0	± 9.6 %
		Y	9.40	79.62	21.12		50.0	
40000	ODM40000 BQ1 BQ55 = ""	Z	9.21	79.79	20.45		50.0	
10290- AAB	CDMA2000, RC1, SO55, Full Rate	X	2,53	76.75	18.53	0.00	150.0	± 9.6 %
		Y	1.47	67.51	13.90		150.0	
40004	ODIMOSOS DOS DESCRIPTIONS	Z	1.65	70.41	15.02		150.0	
10291- AAB	CDMA2000, RC3, SO55, Full Rate	Х	1.44	74.15	17.52	0.00	150.0	± 9.6 %
		Υ	0.84	64.78	12.27	<u> </u>	150.0	
40000	001110000 000 0000 0000	Ζ	0.91	67.24	13.41		150.0	
10292- AAB	CDMA2000, RC3, SO32, Full Rate	X	2,94	86.43	22.66	0.00	150.0	± 9.6 %
		Υ	0.94	67.21	13.88		150.0	
40000		Z	1.25	72.55	16.26		150.0	
10293- AAB	CDMA2000, RC3, SO3, Full Rate	Х	8.52	104.26	28.75	0.00	150.0	± 9.6 %
		Y	1.19	70.50	15.89		150.0	
		Z	2.08	80,22	19.81		150.0	
10295- AAB	CDMA2000, RC1, SO3, 1/8th Rate 25 fr.	Х	9.77	81.63	23.08	9.03	50.0	± 9.6 %
		Y	9.82	81.44	23.46		50.0	
		Z	11.19	84.96	24.41		50.0	
10297- AAD	LTE-FDD (SC-FDMA, 50% RB, 20 MHz, QPSK)	Х	3.27	72.60	18.02	0.00	150.0	± 9.6 %
		Υ	2.80	69.13	16.02		150.0	
		Z	2.88	70.48	16.86		150.0	
10298- AAD	LTE-FDD (SC-FDMA, 50% RB, 3 MHz, QPSK)	X	2.28	73.12	17.57	0.00	150.0	± 9.6 %
		Υ	1.68	67.21	14.31		150.0	
10000	LITE EDD (OO FDIII FOO)	Z	1.73	69.06	15.02		150.0	
10299- AAD	LTE-FDD (SC-FDMA, 50% RB, 3 MHz, 16-QAM)	Х	5.83	80.69	19.80	0.00	150.0	± 9.6 %
		Y	3.42	72.22	16.49		150.0	
40000	LITE EDD (OO EDM) TOO TO THE	Z	4.30	76.07	17.39		150.0	
10300- AAD	LTE-FDD (SC-FDMA, 50% RB, 3 MHz, 64-QAM)	X	3.42	71.78	15.52	0.00	150.0	± 9.6 %
		Y	2.69	67.85	13.82		150.0	
10301- AAA	IEEE 802.16e WIMAX (29:18, 5ms, 10MHz, QPSK, PUSC)	Z	2.73 5.57	68.87 67.67	13.61 18.57	4.17	150.0 80.0	± 9.6 %
, , , ,	TOWER, OR OR, FUOU)	Υ	5.78	67.00	10.57		00.0	
		Z	5.78	67.86	18.57		80.0	
10302- AAA	IEEE 802.16e WiMAX (29:18, 5ms, 10MHz, QPSK, PUSC, 3 CTRL symbols)	X	6.16	68.56 68.78	18.87 19.58	4.96	80.0 80.0	± 9.6 %
	Town 12, QLON, FUSU, SUTINE SYMDOIS)	Υ	6 20	60.54	40.00		00.0	
		Z	6.30	68,51	19.30		80.0	
		1 4	6.18	69.12	19.60		80.0	

10303-	IEEE 802.16e WIMAX (31:15, 5ms,	Х	6.02	68.90	19.67	4.96	80.0	± 9.6 %
AAA	10MHz, 64QAM, PUSC)	<b>├</b> .,		00.0-	40.00			
		Y	6.17	68.65	19.39		80.0	
40004	JEEE 000 40 - WAAAN (00 40 E	Z	6.04	69.21	19.66	4 4	80.0	. 0.00
10304- AAA	IEEE 802.16e WiMAX (29:18, 5ms, 10MHz, 64QAM, PUSC)	Х	5.66	68.19	18.86	4.17	80.0	± 9.6 %
		Y	5.77	67.85	18.54		80.0	
		Z	5.66	68.44	18.81		80.0	
10305- AAA	IEEE 802.16e WiMAX (31:15, 10ms, 10MHz, 64QAM, PUSC, 15 symbols)	Х	7.03	75.37	23.25	6.02	50.0	± 9.6 %
		Υ	9.48	82.40	26.40		50.0	
		Z	9.45	83.47	26.75		50.0	
10306- AAA	IEEE 802.16e WIMAX (29:18, 10ms, 10MHz, 64QAM, PUSC, 18 symbols)	X	6.41	71.60	21.68	6.02	50.0	± 9.6 %
		Y	6.61	71.33	21.32		50.0	
10007		Z	6.53	72.26	21.74		50.0	
10307- AAA	IEEE 802.16e WiMAX (29:18, 10ms, 10MHz, QPSK, PUSC, 18 symbols)	Х	6.53	72.42	21.88	6.02	50.0	± 9.6 %
		Υ	6.71	72.00	21.44		50.0	
		Z	6.64	73.01	21.90		50.0	
10308- AAA	IEEE 802.16e WIMAX (29:18, 10ms, 10MHz, 16QAM, PUSC)	X	6.58	72.85	22.10	6.02	50.0	± 9.6 %
		Y	7.88	77.20	24.23		50.0	
		Z	6.72	73.52	22.14	,,,,	50.0	
10309- AAA	IEEE 802.16e WIMAX (29:18, 10ms, 10MHz, 16QAM, AMC 2x3, 18 symbols)	X	6.53	71.94	21.86	6.02	50.0	± 9.6 %
		Y	6.73	71.62	21.48		50.0	
		Z	6.64	72.61	21.93		50.0	
10310- AAA	IEEE 802.16e WIMAX (29:18, 10ms, 10MHz, QPSK, AMC 2x3, 18 symbols)	Х	6.43	71.87	21.71	6.02	50.0	± 9.6 %
		Y	6.62	71.53	21.32		50.0	
		Z	6.55	72.54	21.77		50.0	
10311- AAD	LTE-FDD (SC-FDMA, 100% RB, 15 MHz, QPSK)	Х	3.66	71.76	17.57	0.00	150.0	± 9.6 %
		Υ	3.14	68.49	15.73		150.0	
		Z	3.24	69.73	16.49		150.0	
10313- AAA	IDEN 1:3	Х	6.89	76.52	17.70	6.99	70.0	± 9.6 %
		Υ	6.61	75.87	17.81		70.0	
		Z	7.80	79.06	18.82		70.0	
10314- AAA	iDEN 1:6	X	8.95	82.07	22.06	10.00	30.0	± 9.6 %
		Υ	7.91	79.82	21.63		30.0	
		Z	10.67	86.11	23.72		30.0	
10315- AAB	IEEE 802.11b WiFi 2.4 GHz (DSSS, 1 Mbps, 96pc duty cycle)	Х	1.22	66.52	17.02	0.17	150.0	± 9.6 %
		Υ	1.11	63.83	14.85		150.0	
		Z	1.15	65.06	15.82		150.0	
10316- AAB	IEEE 802.11g WiFi 2.4 GHz (ERP- OFDM, 6 Mbps, 96pc duty cycle)	X	4.79	67.26	16.63	0.17	150.0	± 9.6 %
		Y	4.77	66.71	16.27		150.0	
		Z	4.69	67.06	16.44	<u> </u>	150.0	
10317- AAC	IEEE 802.11a WiFi 5 GHz (OFDM, 6 Mbps, 96pc duty cycle)	Х	4.79	67.26	16.63	0.17	150.0	± 9.6 %
		Y	4.77	66.71	16.27		150.0	
		Z	4.69	67.06	16.44		150.0	
10400- AAD	IEEE 802.11ac WiFi (20MHz, 64-QAM, 99pc duty cycle)	×	4.91	67.58	16.59	0.00	150.0	± 9.6 %
		Υ	4.87	66.94	16.16		150.0	
		Z	4.77	67.27	16.35		150.0	
10401- AAD	IEEE 802.11ac WiFi (40MHz, 64-QAM, 99pc duty cycle)	X	5.51	67.53	16.59	0.00	150.0	± 9.6 %
		Y	5.48	67.02	16.26		150.0	
		Z	5.43	67.39	16.46		150.0	

10402- AAD	IEEE 802.11ac WiFi (80MHz, 64-QAM, 99pc duty cycle)	Х	5.82	68.12	16.73	0.00	150.0	± 9.6 %
		Υ	5.79	67.61	16.40		150.0	
		Z	5.71	67.82	16.52		150.0	-
10403- AAB	CDMA2000 (1xEV-DO, Rev. 0)	Х	2.53	76.75	18.53	0.00	115.0	± 9.6 %
		Υ	1.47	67.51	13.90		115.0	W. Carlotte
		Z	1.65	70.41	15.02		115.0	
10404- AAB	CDMA2000 (1xEV-DO, Rev. A)	Х	2.53	76.75	18,53	0.00	115.0	±9.6 %
		Υ	1.47	67.51	13.90		115.0	
		Z	1.65	70.41	15.02		115.0	
10406- AAB	CDMA2000, RC3, SO32, SCH0, Full Rate	X	100.00	121.33	30.70	0.00	100.0	± 9.6 %
		Υ	17.68	98.28	25.62		100.0	
40440		Z	100.00	119.36	29.52		100.0	
10410- AAF	LTE-TDD (SC-FDMA, 1 RB, 10 MHz, QPSK, UL Subframe=2,3,4,7,8,9, Subframe Conf=4)	X	100,00	117.12	29.14	3.23	80.0	± 9.6 %
	··-	Υ	100.00	119.43	30.56		80.0	
40445		Z	100.00	119.33	29.99		80.0	
10415- AAA	IEEE 802.11b WiFi 2.4 GHz (DSSS, 1 Mbps, 99pc duty cycle)	X	1.05	64.70	16.09	0.00	150.0	± 9.6 %
		Y	0.96	62.34	13.96		150.0	
10110		Z	1.00	63.43	14.88		150.0	
10416- AAA	IEEE 802.11g WiFi 2.4 GHz (ERP- OFDM, 6 Mbps, 99pc duty cycle)	Х	4.70	67.17	16.53	0.00	150.0	± 9.6 %
		Y	4.65	66.53	16.09		150.0	
40447		Z	4.59	66.90	16.28		150.0	
10417- AAB	IEEE 802.11a/h WiFi 5 GHz (OFDM, 6 Mbps, 99pc duty cycle)	X	4.70	67.17	16.53	0.00	150.0	± 9.6 %
		Υ	4.65	66.53	16.09		150.0	
40440	1=== 0.00 // 100 // 100 // 100 // 100 // 100 // 100 // 100 // 100 // 100 // 100 // 100 // 100 // 100 // 100 // 100 // 100 // 100 // 100 // 100 // 100 // 100 // 100 // 100 // 100 // 100 // 100 // 100 // 100 // 100 // 100 // 100 // 100 // 100 // 100 // 100 // 100 // 100 // 100 // 100 // 100 // 100 // 100 // 100 // 100 // 100 // 100 // 100 // 100 // 100 // 100 // 100 // 100 // 100 // 100 // 100 // 100 // 100 // 100 // 100 // 100 // 100 // 100 // 100 // 100 // 100 // 100 // 100 // 100 // 100 // 100 // 100 // 100 // 100 // 100 // 100 // 100 // 100 // 100 // 100 // 100 // 100 // 100 // 100 // 100 // 100 // 100 // 100 // 100 // 100 // 100 // 100 // 100 // 100 // 100 // 100 // 100 // 100 // 100 // 100 // 100 // 100 // 100 // 100 // 100 // 100 // 100 // 100 // 100 // 100 // 100 // 100 // 100 // 100 // 100 // 100 // 100 // 100 // 100 // 100 // 100 // 100 // 100 // 100 // 100 // 100 // 100 // 100 // 100 // 100 // 100 // 100 // 100 // 100 // 100 // 100 // 100 // 100 // 100 // 100 // 100 // 100 // 100 // 100 // 100 // 100 // 100 // 100 // 100 // 100 // 100 // 100 // 100 // 100 // 100 // 100 // 100 // 100 // 100 // 100 // 100 // 100 // 100 // 100 // 100 // 100 // 100 // 100 // 100 // 100 // 100 // 100 // 100 // 100 // 100 // 100 // 100 // 100 // 100 // 100 // 100 // 100 // 100 // 100 // 100 // 100 // 100 // 100 // 100 // 100 // 100 // 100 // 100 // 100 // 100 // 100 // 100 // 100 // 100 // 100 // 100 // 100 // 100 // 100 // 100 // 100 // 100 // 100 // 100 // 100 // 100 // 100 // 100 // 100 // 100 // 100 // 100 // 100 // 100 // 100 // 100 // 100 // 100 // 100 // 100 // 100 // 100 // 100 // 100 // 100 // 100 // 100 // 100 // 100 // 100 // 100 // 100 // 100 // 100 // 100 // 100 // 100 // 100 // 100 // 100 // 100 // 100 // 100 // 100 // 100 // 100 // 100 // 100 // 100 // 100 // 100 // 100 // 100 // 100 // 100 // 100 // 100 // 100 // 100 // 100 // 100 // 100 // 100 // 100 // 100 // 100 // 100 // 100 // 100 // 100 // 100 // 100 // 100 // 100 // 100 // 100 // 100 // 100 // 100 // 100 // 100 // 100 // 100 // 100 // 100 // 100 // 100	Ζ	4.59	66.90	16.28		150.0	
10418- AAA	IEEE 802.11g WiFi 2.4 GHz (DSSS- OFDM, 6 Mbps, 99pc duty cycle, Long preambule)	Х	4.69	67.33	16.54	0.00	150.0	± 9.6 %
		Υ	4.64	66.65	16.08		150.0	
		Z	4.57	67.05	16.29		150.0	
10419- AAA	IEEE 802.11g WiFi 2.4 GHz (DSSS- OFDM, 6 Mbps, 99pc duty cycle, Short preambule)	Х	4.71	67.28	16.55	0.00	150.0	± 9.6 %
		Υ	4.66	66.62	16.10		150.0	
		Z	4.60	67.00	16.30		150.0	
10422- AAB	IEEE 802.11n (HT Greenfield, 7.2 Mbps, BPSK)	Х	4.83	67.27	16.55	0.00	150.0	± 9.6 %
		Υ	4.79	66.64	16.13		150.0	
		Z	4.72	67.01	16.31		150.0	
10423- AAB	IEEE 802.11n (HT Greenfield, 43.3 Mbps, 16-QAM)	Х	5.04	67.66	16.69	0.00	150.0	± 9.6 %
		Υ	5.01	67.04	16.28		150.0	
1010:		Z	4.90	67.36	16.44		150.0	
10424- AAB	IEEE 802.11n (HT Greenfield, 72.2 Mbps, 64-QAM)	Х	4.95	67.60	16.66	0.00	150.0	±9.6%
		Y	4.91	66.97	16.23		150.0	-
40.405	JEET 000 // " = 0	Z	4.82	67.30	16.41		150.0	
10425- AAB	IEEE 802.11n (HT Greenfield, 15 Mbps, BPSK)	X	5.50	67.84	16.74	0.00	150.0	± 9.6 %
		Y	5.49	67.38	16.43		150.0	
40400	IEEE 000 44 // IEE	Z	5.41	67.63	16.57		150.0	
10426- AAB	IEEE 802.11n (HT Greenfield, 90 Mbps, 16-QAM)	X	5.52	67.88	16.76	0.00	150.0	± 9.6 %
	144	Υ	5.51	67.41	16.44		150.0	
		Z	5.41	67.63	16.57		150.0	

10427- AAB	IEEE 802.11n (HT Greenfield, 150 Mbps, 64-QAM)	Х	5.54	67.91	16.77	0.00	150.0	± 9.6 %
-V-D	VT-SCAIVI)	Y	5.52	67.43	16.44		150.0	
		Z	5.42	67.62	16.56		150.0	
10430-	LTE-FDD (OFDMA, 5 MHz, E-TM 3.1)	X	4.52	71.31	18.76	0.00	150.0	± 9.6 %
AAD	LTE-FDD (OFDINA, 5 MILZ, E-TWI 5.1)					0.00		± 9.0 /6
		Y	4.32	69.77	17.85		150.0	
		Z	4.28	70.66	18.14		150.0	
10431- AAD	LTE-FDD (OFDMA, 10 MHz, E-TM 3.1)	Х	4,46	67.83	16.68	0.00	150.0	± 9.6 %
		Υ	4.39	67.02	16.13		150.0	
		Z	4.30	67.47	16.32		150.0	
10432- AAC	LTE-FDD (OFDMA, 15 MHz, E-TM 3.1)	×	4.74	67.68	16.66	0.00	150.0	± 9.6 %
		Υ	4.69	66.98	16.18		150.0	
		Z	4.59	67.35	16.37		150.0	
10433- AAC	LTE-FDD (OFDMA, 20 MHz, E-TM 3.1)	Х	4.97	67.65	16.69	0.00	150.0	± 9.6 %
		Y	4.93	67.02	16.26		150.0	
		Z	4.83	67.34	16.43		150.0	
10434- AAA	W-CDMA (BS Test Model 1, 64 DPCH)	Х	4.66	72.23	18.86	0.00	150.0	± 9.6 %
		Υ	4,38	70.37	17.81		150.0	
		Z	4.38	71.47	18.13		150.0	
10435- AAF	LTE-TDD (SC-FDMA, 1 RB, 20 MHz, QPSK, UL Subframe=2,3,4,7,8,9)	X	100.00	116.95	29.06	3.23	80.0	± 9.6 %
		Y	100.00	119.28	30.50		80.0	
		Z	100.00	119.16	29.91		80.0	
10447- AAD	LTE-FDD (OFDMA, 5 MHz, E-TM 3.1, Clipping 44%)	Х	3.81	68.11	16.36	0.00	150.0	± 9.6 %
		Y	3.69	66.93	15.60		150.0	
		Z	3.61	67.54	15.77		150.0	
10448- AAD	LTE-FDD (OFDMA, 10 MHz, E-TM 3.1, Clippin 44%)	X	4.28	67.62	16.54	0.00	150.0	± 9.6 %
7010	Oliophi 1770	Y	4.20	66.78	15.97		150.0	
		Ż	4.13	67.25	16.18		150.0	
10449- AAC	LTE-FDD (OFDMA, 15 MHz, E-TM 3.1, Cliping 44%)	X	4.52	67.52	16.57	0.00	150.0	± 9.6 %
7010	Onping 1170	Y	4.46	66.78	16.07	<u> </u>	150.0	<b>-</b>
		Z	4.39	67.18	16.27	<del>                                     </del>	150.0	
10450- AAC	LTE-FDD (OFDMA, 20 MHz, E-TM 3.1, Clipping 44%)	X	4.69	67.43	16.56	0.00	150.0	± 9.6 %
7010	Outpoint 1170/	İΥ	4.64	66.74	16.10		150.0	
		Z	4.58	67.10	16.28		150.0	
10451- AAA	W-CDMA (BS Test Model 1, 64 DPCH, Clipping 44%)	X	3.77	68.52	16.20	0.00	150.0	± 9.6 %
		Y	3.62	67.16	15.35		150.0	
		Ż	3.52	67.79	15.46	1	150.0	<u> </u>
10456- AAB	IEEE 802.11ac WiFi (160MHz, 64-QAM, 99pc duty cycle)	X	6,36	68.45	16.90	0.00	150.0	± 9.6 %
		TY	6.35	68.04	16.63		150.0	
		Ż	6.26	68.19	16.72		150.0	
10457- AAA	UMTS-FDD (DC-HSDPA)	X	3.87	65.81	16.29	0.00	150.0	± 9.6 %
		Y	3.82	65.17	15.81	1	150.0	
		Z	3.80	65.53	16.00	1	150.0	
10458- AAA	CDMA2000 (1xEV-DO, Rev. B, 2 carriers)	X	4.22	71.17	18.26	0.00	150.0	± 9.6 %
, , , , , , , , , , , , , , , , , , , ,	3	Y	3.94	69.22	17.15		150.0	-
		Ż	4.01	70.71	17.59	1	150.0	1
10459-		<del></del>			18.33	0.00	150.0	± 9.6 %
	CDMA2000 (1xEV-DO, Rev. B, 3	X	5.26	68.17	10.55	0.00	100.0	1 20.0 %
10459- AAA	CDMA2000 (1xEV-DO, Rev. B, 3 carriers)	X	5.26	67.29	17.83	0.00	150.0	20.0 %

10460- AAA	UMTS-FDD (WCDMA, AMR)	Х	1.33	76.50	20.68	0.00	150.0	± 9.6 %
		Υ	0.81	66.18	14.61		150.0	
		Z	0.95	69.86	16.92		150.0	
10461- AAA	LTE-TDD (SC-FDMA, 1 RB, 1.4 MHz, QPSK, UL Subframe=2,3,4,7,8,9)	Х	100.00	120.53	30.78	3.29	80.0	± 9.6 %
		Y	100.00	120.99	31.37		80.0	
		Z	100.00	124.03	32.20		80.0	
104 <del>6</del> 2- AAA	LTE-TDD (SC-FDMA, 1 RB, 1.4 MHz, 16-QAM, UL Subframe=2,3,4,7,8,9)	X	100.00	105.89	23.78	3.23	80.0	± 9.6 %
		Y	68.65	104.80	24.72		80.0	
40400	LTE TOD (OO EDMA 4 DD 4 4 AM)	Z	100.00	107.80	24.46		80.0	
10463- AAA	LTE-TDD (SC-FDMA, 1 RB, 1.4 MHz, 64-QAM, UL Subframe=2,3,4,7,8,9)	X	34.22	92.48	19.99	3.23	80.0	± 9.6 %
		Y	20.78	89.39	20.30		80.0	
10464-	LTE TOD (CC FOMA 4 DD O MU)	Z	100.00	104.65	22.95		80.0	
AAB	LTE-TDD (SC-FDMA, 1 RB, 3 MHz, QPSK, UL Subframe=2,3,4,7,8,9)	X	100.00	118.59	29.74	3.23	80.0	± 9.6 %
		Y	100.00	119.30	30.44		80.0	
10465-	LTE TDD /SC EDMA 4 DD QAME 40	Z	100.00	122.02	31.12		80.0	
10465- AAB	LTE-TDD (SC-FDMA, 1 RB, 3 MHz, 16- QAM, UL Subframe=2,3,4,7,8,9)	X	100.00	105.43	23.55	3.23	80.0	± 9.6 %
		Y	36.42	97.15	22.76		80.0	
40400	LTE TOD (OO FDAM A DD O M)	Z	100.00	107.28	24.20		80.0	
10466- AAB	LTE-TDD (SC-FDMA, 1 RB, 3 MHz, 64- QAM, UL Subframe=2,3,4,7,8,9)	X	17.89	85.74	18.15	3.23	80.0	± 9.6 %
		Y	13.99	84.78	18.93		80.0	
10107	LTE TOP (CO FOMA 4 DD 5 MI)	Z	100.00	104.18	22.73		80.0	
10467- AAE	LTE-TDD (SC-FDMA, 1 RB, 5 MHz, QPSK, UL Subframe=2,3,4,7,8,9)	X	100.00	118.79	29.83	3.23	80.0	± 9.6 %
		Y	100.00	119.47	30.52		80.0	
40400	LITE TOP (00 FD)	Z	100.00	122.25	31.22		80.0	
10468- AAE	LTE-TDD (SC-FDMA, 1 RB, 5 MHz, 16- QAM, UL Subframe=2,3,4,7,8,9)	Х	100.00	105.55	23.61	3.23	80.0	± 9.6 %
		Y	42.04	98.90	23.22		80.0	
40400	1.75 700 (00 500)	Z	100.00	107.44	24.27		80.0	
10469- AAE	LTE-TDD (SC-FDMA, 1 RB, 5 MHz, 64- QAM, UL Subframe=2,3,4,7,8,9)	×	18,42	86.04	18.22	3.23	80.0	± 9.6 %
		Υ	14.20	84.95	18.97		80.0	
40.180		Z	100.00	104.18	22.73		80.0	
10470- AAE	LTE-TDD (SC-FDMA, 1 RB, 10 MHz, QPSK, UL Subframe=2,3,4,7,8,9)	Х	100.00	118.81	29.83	3.23	80.0	± 9.6 %
		Υ	100.00	119.49	30.52		80.0	
40474		Z	100.00	122.27	31.22		80.0	
10471- AAE	LTE-TDD (SC-FDMA, 1 RB, 10 MHz, 16- QAM, UL Subframe=2,3,4,7,8,9)	Х	100.00	105.50	23.58	3,23	80.0	± 9.6 %
		Y	42.06	98.87	23.20		80.0	
10472-	LITE TOD (OC EDMA 4 DD 40 ML) 04	Z	100.00	107.39	24.25		80.0	<u> </u>
AAE	LTE-TDD (SC-FDMA, 1 RB, 10 MHz, 64- QAM, UL Subframe=2,3,4,7,8,9)	Х	18.24	85.92	18.18	3.23	80.0	± 9.6 %
		Y	14.18	84.92	18.95		80.0	
10473-	LITE TOD (SO FOMM 4 DD 45 MILE	Z	100.00	104.13	22.70		80.0	
AAE	LTE-TDD (SC-FDMA, 1 RB, 15 MHz, QPSK, UL Subframe=2,3,4,7,8,9)	X	100.00	118.78	29.81	3.23	80.0	±9.6 %
		Y	100.00	119.47	30.51		80.0	
10474	LIE TOD (OO FDMA 4 DD 47 III)	Z	100.00	122.24	31.21		80.0	
10474- AAE	LTE-TDD (SC-FDMA, 1 RB, 15 MHz, 16- QAM, UL Subframe=2,3,4,7,8,9)	X	100.00	105.51	23.58	3.23	80.0	± 9.6 %
		Υ	41.44	98.71	23.16		80.0	
40475	LITE TOP (OO SOLA A SECTION	Z	100.00	107.39	24.25		80.0	
10475- AAE	LTE-TDD (SC-FDMA, 1 RB, 15 MHz, 64- QAM, UL Subframe=2,3,4,7,8,9)	×	18.00	85.79	18.14	3,23	80.0	± 9.6 %
		Υ	14.03	84.82	18.92		80.0	
		Ζ	100.00	104.14	22.70		80.0	

10477-	LTE-TDD (SC-FDMA, 1 RB, 20 MHz, 16-	Χ	100.00	105.36	23.51	3.23	80.0	± 9.6 %
AAF	QAM, UL Subframe=2,3,4,7,8,9)		07.47	07.45	00.00		90.0	
		Y Z	37.47	97.45	22.82		80.0	
10470	LECTOD (CC CDMA 4 DD 20 MUz 64		100.00	107.23	24.17	2 22	80.0	1069/
10478- AAF	LTE-TDD (SC-FDMA, 1 RB, 20 MHz, 64- QAM, UL Subframe=2,3,4,7,8,9)	Х	17.45	85.46	18.04	3.23	80.0	± 9.6 %
		Υ	13.87	84.66	18.87		80.0	
		Z	100.00	104.09	22.68		80.0	
10479- AAA	LTE-TDD (SC-FDMA, 50% RB, 1.4 MHz, QPSK, UL Subframe=2,3,4,7,8,9)	Х	19.39	97.98	26.98	3.23	80.0	± 9.6 %
		Υ	9.97	87.11	23.93		80.0	
		Z	31.86	106.57	29.32		80.0	
10480- AAA	LTE-TDD (SC-FDMA, 50% RB, 1.4 MHz, 16-QAM, UL Subframe=2,3,4,7,8,9)	Х	21.21	93.58	24.05	3.23	80.0	±9.6%
		Υ	10.89	84.18	21.64		80.0	
		Z	36.29	101.38	25.98		80.0	
10481- AAA	LTE-TDD (SC-FDMA, 50% RB, 1.4 MHz, 64-QAM, UL Subframe=2,3,4,7,8,9)	Х	17.21	89.86	22.63	3.23	80.0	± 9.6 %
		Y	9.94	82.29	20.73		80.0	
	Washington and the state of the	Z	25.83	95.66	24.06		80.0	
10482- AAB	LTE-TDD (SC-FDMA, 50% RB, 3 MHz, QPSK, UL Subframe=2,3,4,7,8,9)	X	7.29	82.03	20.94	2,23	80.0	± 9.6 %
		Υ	4.92	75.71	18.70		80.0	
<del> </del>		Z	6.76	81.31	20.47		80.0	
10483- AAB	LTE-TDD (SC-FDMA, 50% RB, 3 MHz, 16-QAM, UL Subframe=2,3,4,7,8,9)	Х	10.85	84.57	21.63	2.23	80.0	± 9.6 %
		Υ	7.87	79.68	20.28		80.0	
		Z	11.75	85.89	21.77		80.0	
10484- AAB	LTE-TDD (SC-FDMA, 50% RB, 3 MHz, 64-QAM, UL Subframe=2,3,4,7,8,9)	X	9.90	83.05	21.15	2.23	80.0	± 9.6 %
	0: 0: 111, 02 000111110 2 01111, 0107	Υ	7.49	78.74	19.95		80.0	
		Z	10.27	83.81	21.11		80.0	
10485- AAE	LTE-TDD (SC-FDMA, 50% RB, 5 MHz, QPSK, UL Subframe=2,3,4,7,8,9)	X	7.24	82.21	21.64	2.23	80.0	± 9.6 %
7014	Qt Ort, OE Oddinano E,o, 1,1,0,0/	Y	5.20	76.44	19.53		80.0	
		Ż	6.79	81.80	21.44		80.0	
10486- AAE	LTE-TDD (SC-FDMA, 50% RB, 5 MHz, 16-QAM, UL Subframe=2,3,4,7,8,9)	X	5.34	74.77	18.72	2.23	80.0	± 9.6 %
7012	10 00 1111 011 0110 1110 1110 1110 1110 1110 1110 1110 1110 1110 1110 1110 1110 1110 1110 1110 1110 1110 1110 1110 1110 1110 1110 1110 1110 1110 1110 1110 1110 1110 1110 1110 1110 1110 1110 1110 1110 1110 1110 1110 1110 1110 1110 1110 1110 1110 1110 1110 1110 1110 1110 1110 1110 1110 1110 1110 1110 1110 1110 1110 1110 1110 1110 1110 1110 1110 1110 1110 1110 1110 1110 1110 1110 1110 1110 1110 1110 1110 1110 1110 1110 1110 1110 1110 1110 1110 1110 1110 1110 1110 1110 1110 1110 1110 1110 1110 1110 1110 1110 1110 1110 1110 1110 1110 1110 1110 1110 1110 1110 1110 1110 1110 1110 1110 1110 1110 1110 1110 1110 1110 1110 1110 1110 1110 1110 1110 1110 1110 1110 1110 1110 1110 1110 1110 1110 1110 1110 1110 1110 1110 1110 1110 1110 1110 1110 1110 1110 1110 1110 1110 1110 1110 1110 1110 1110 1110 1110 1110 1110 1110 1110 1110 1110 1110 1110 1110 1110 1110 1110 1110 1110 1110 1110 1110 1110 1110 1110 1110 1110 1110 1110 1110 1110 1110 1110 1110 1110 1110 1110 110 110 110 110 110 110 110 110 110 110 110 110 110 110 110 110 110 110 110 110 110 110 110 110 110 110 110 110 110 110 110 110 110 110 110 110 110 110 110 110 110 110 110 110 110 110 110 110 110 110 110 110 110 110 110 110 110 110 110 110 110 110 110 110 110 110 110 110 110 110 110 110 110 110 110 110 110 110 110 110 110 110 110 110 110 110 110 110 110 110 110 110 110 110 110 110 110 110 110 110 110 110 110 110 110 110 110 110 110 110 110 110 110 110 110 110 110 110 110 110 110 110 110 110 110 110 110 110 110 110 110 110 110 110 110 110 110 110 110 110 110 110 110 110 110 110 110 110 110 110 110 110 110 110 110 110 110 110 110 110 110 110 110 110 110 110 110 110 110 110 110 110 110 110 110 110 110 110 110 110 110 110 110 110 110 110 110 110 110 110 110 110 110 110 110 110 110 110 110 110 110 110 110 110 110 110 110 110 110 110 110 110 110 110 110 110 110 110 110 110 110 110 110 110 110 110 110 110 110 110 110 110 110 110 110 110 110 110 110 110 110 110 110 110 110 110 110 110 110 110 110 110 110 110 110 110 110 110 110 110 110 110 110 110 110 110 110 110 110 110 110 110	Y	4.58	71.87	17.58	<b></b>	80.0	
·		Z	5.06	74.40	18.37	<b></b>	80.0	
10487- AAE	LTE-TDD (SC-FDMA, 50% RB, 5 MHz, 64-QAM, UL Subframe=2,3,4,7,8,9)	X	5.26	74.21	18.50	2.23	80.0	± 9.6 %
701	0 / 30 (11) 02 Odbitatilo 2,0,11,1,0,0)	Y	4.59	71.54	17.46		80.0	
		Z	4.97	73.79	18.13		80.0	
10488- AAE	LTE-TDD (SC-FDMA, 50% RB, 10 MHz, QPSK, UL Subframe=2,3,4,7,8,9)	X	6.65	79.53	21.12	2.23	80.0	± 9.6 %
		Y	5.36	75.42	19.52		80.0	
		Z	6.19	79.05	21.03		80.0	
10489- AAE	LTE-TDD (SC-FDMA, 50% RB, 10 MHz, 16-QAM, UL Subframe=2,3,4,7,8,9)	X	5.18	73.29	18.99	2.23	80.0	± 9.6 %
- 0 1-4		TY	4.74	71.24	18.12		80.0	
		Ż	4.94	73.02	18.87		80.0	
10490- AAE	LTE-TDD (SC-FDMA, 50% RB, 10 MHz, 64-QAM, UL Subframe=2,3,4,7,8,9)	X	5.20	72.84	18.84	2.23	80.0	± 9.6 %
<u> </u>		Y	4.81	70.96	18.04		80.0	
		Z	4.98	72.63	18.73		80.0	
10491- AAE	LTE-TDD (SC-FDMA, 50% RB, 15 MHz, QPSK, UL Subframe=2,3,4,7,8,9)	X	6.09	76.27	20.02	2.23	80.0	± 9.6 %
		Y	5.32	73.47	18.88		80.0	
		Z	5.74	75.88	19.98		80.0	
10492- AAE	LTE-TDD (SC-FDMA, 50% RB, 15 MHz, 16-QAM, UL Subframe=2,3,4,7,8,9)	X	5.29	71.86	18.63	2.23	80.0	± 9.6 %
	, ,, w. am, Dubituitio &(D;T)/10/0/			+	<del>                                     </del>	+	+	
AAL		Y	5.01	70.36	17.98	1	80.0	1

ES3DV3- SN:3287

10493- AAE	LTE-TDD (SC-FDMA, 50% RB, 15 MHz, 64-QAM, UL Subframe=2,3,4,7,8,9)	Х	5.33	71.59	18.55	2.23	80.0	± 9.6 %
70L	04-QAW, OL Subilaine-2,3,4,7,6,9)	Y	5.07	70.40	47.00		000	ļ
		Z	5.12	70.18	17.93		80.0	
10494-	LTE-TDD (SC-FDMA, 50% RB, 20 MHz,	X	7.00	71.37 78.56	18.48 20.67	0.00	80.0	1000
AAF	QPSK, UL Subframe=2,3,4,7,8,9)					2,23	80.0	± 9.6 %
		Y	5.85	75.11	19.32		80.0	
40405	LEE TOD (OO FOLK TOO) OF THE	Z	6.51	77.97	20.58		80.0	
10495- AAF	LTE-TDD (SC-FDMA, 50% RB, 20 MHz, 16-QAM, UL Subframe=2,3,4,7,8,9)	X	5.43	72.52	18.88	2.23	80.0	± 9.6 %
		Y	5.10	70.90	18.18		80.0	
10100		Z	5.18	72.18	18.80		80.0	*********
10496- AAF	LTE-TDD (SC-FDMA, 50% RB, 20 MHz, 64-QAM, UL Subframe=2,3,4,7,8,9)	X	5.43	71.99	18.72	2.23	80.0	± 9.6 %
		Υ	5.15	70.54	18.08		80.0	
		Z	5.20	71.70	18.65		80.0	
10497- AAA	LTE-TDD (SC-FDMA, 100% RB, 1.4 MHz, QPSK, UL Subframe=2,3,4,7,8,9)	Х	5.92	78.88	19.20	2.23	80.0	± 9.6 %
		Υ	4.08	73.19	17.18		80.0	
		Z	5.11	76.97	18.12		80.0	
10498- AAA	LTE-TDD (SC-FDMA, 100% RB, 1.4 MHz, 16-QAM, UL Subframe=2,3,4,7,8,9)	Х	4.00	70.80	15.33	2.23	80.0	± 9.6 %
		Y	3.45	68.39	14.47		80.0	
		Z	3.24	68.34	13.80		80.0	
10499- AAA	LTE-TDD (SC-FDMA, 100% RB, 1.4 MHz, 64-QAM, UL Subframe=2,3,4,7,8,9)	Х	3.89	70.09	14.92	2.23	80.0	± 9.6 %
		Y	3.42	67.98	14.18		80.0	
		Z	3.10	67.51	13.31		80.0	
10500- AAB	LTE-TDD (SC-FDMA, 100% RB, 3 MHz, QPSK, UL Subframe=2,3,4,7,8,9)	×	6.64	80.28	21.17	2.23	80.0	± 9.6 %
		Y	5.11	75.52	19.37		80.0	
		Ζ	6.26	79.98	21.06		80.0	
10501- AAB	LTE-TDD (SC-FDMA, 100% RB, 3 MHz, 16-QAM, UL Subframe=2,3,4,7,8,9)	Х	5.23	73.99	18.74	2.23	80.0	± 9.6 %
		Y	4.64	71.50	17.74		80.0	
		Z	4.99	73.73	18.51		80.0	
10502- AAB	LTE-TDD (SC-FDMA, 100% RB, 3 MHz, 64-QAM, UL Subframe=2,3,4,7,8,9)	Х	5.24	73.65	18.58	2.23	80.0	± 9.6 %
		Y	4.68	71.29	17.63		80.0	
		Z	5.01	73.41	18.34		80.0	
10503- AAE	LTE-TDD (SC-FDMA, 100% RB, 5 MHz, QPSK, UL Subframe=2,3,4,7,8,9)	Х	6.55	79.28	21.02	2.23	80.0	± 9.6 %
		Y	5.29	75.23	19.44		80.0	
		Z	6.10	78.82	20.93		80.0	
10504- AAE	LTE-TDD (SC-FDMA, 100% RB, 5 MHz, 16-QAM, UL Subframe=2,3,4,7,8,9)	Х	5.15	73.20	18.93	2.23	80.0	± 9.6 %
		Υ	4.72	71.16	18.07		80.0	
		Z	4.91	72.93	18.81		80.0	
10505- AAE	LTE-TDD (SC-FDMA, 100% RB, 5 MHz, 64-QAM, UL Subframe=2,3,4,7,8,9)	Х	5.17	72.74	18.78	2.23	80.0	±9.6%
		Υ	4.79	70.88	17.99		80.0	
1055		Z	4.95	72.53	18.68		80.0	
10506- AAE	LTE-TDD (SC-FDMA, 100% RB, 10 MHz, QPSK, UL Subframe=2,3,4,7,8,9)	Х	6.92	78.38	20.59	2.23	80.0	± 9.6 %
		Υ	5.80	74.97	19.25	·	80.0	
10-65-		Ζ	6.45	77.80	20.51		80.0	
10507- AAE	LTE-TDD (SC-FDMA, 100% RB, 10 MHz, 16-QAM, UL Subframe=2,3,4,7,8,9)	X	5.40	72.45	18.84	2.23	80.0	± 9.6 %
	1 Capitatio 2,0,4,1,0,0							
	Cubitatio 2,0,7,1,0,0)	Y	5.08	70.84	18.14		80.0	

ES3DV3- SN:3287 October 22, 2018

10508- AAE	LTE-TDD (SC-FDMA, 100% RB, 10 MHz, 64-QAM, UL	X	5.41	71.92	18.67	2.23	80.0	± 9.6 %
	Subframe=2,3,4,7,8,9)	,	E 40	70.47	40.04		000	
		Y	5.13	70.47	18.04		80.0	
10509-	LTE-TDD (SC-FDMA, 100% RB, 15	Z	5.18 6.58	71.63 75.63	18.60 19.59	2.23	80.0 80.0	LO 6 9/
AAE	MHz, QPSK, UL Subframe=2,3,4,7,8,9)					2.23		± 9.6 %
		Y	5.87	73.25	18.62		80.0	
10510-	LTE-TDD (SC-FDMA, 100% RB, 15	Z	6.22 5.77	75.16 71.69	19.53 18.60	2.23	80.0 80.0	± 9.6 %
AAE	MHz, 16-QAM, UL Subframe=2,3,4,7,8,9)	^	5,11	71.09	10.00	2.23	60.0	± 9.0 %
		Y	5.53	70.43	18.05		80.0	
***************************************		Z	5.54	71.36	18.54		80.0	
10511- AAE	LTE-TDD (SC-FDMA, 100% RB, 15 MHz, 64-QAM, UL Subframe=2,3,4,7,8,9)	X	5.76	71.27	18.48	2.23	80.0	± 9.6 %
		Y	5.55	70.11	17.98		80.0	
		Z	5.55	70.97	18,43		80.0	
10512- AAF	LTE-TDD (SC-FDMA, 100% RB, 20 MHz, QPSK, UL Subframe=2,3,4,7,8,9)	X	7.41	78.14	20.36	2,23	80.0	± 9.6 %
		Υ	6.29	75.00	19.14		80.0	
		Z	6.91	77.49	20.25		80.0	
10513- AAF	LTE-TDD (SC-FDMA, 100% RB, 20 MHz, 16-QAM, UL Subframe=2,3,4,7,8,9)	Х	5.76	72.30	18.82	2.23	80.0	± 9.6 %
		Υ	5.46	70.89	18.20		80.0	
		Z	5.50	71.88	18.73		80.0	
10514- AAF	LTE-TDD (SC-FDMA, 100% RB, 20 MHz, 64-QAM, UL Subframe=2,3,4,7,8,9)	X	5.67	71.64	18.62	2.23	80.0	± 9.6 %
		Υ	5.42	70.37	18.07		80.0	
		Z	5.44	71.27	18.55		80.0	
10515- AAA	IEEE 802.11b WiFi 2.4 GHz (DSSS, 2 Mbps, 99pc duty cycle)	X	1.02	65.05	16.27	0.00	150.0	± 9.6 %
		Υ	0.92	62.47	13.97		150.0	
		Z	0.96	63.65	14.96		150.0	
10516- AAA	IEEE 802.11b WiFi 2.4 GHz (DSSS, 5.5 Mbps, 99pc duty cycle)	X	2.27	97.97	29.12	0.00	150.0	± 9.6 %
		Y	0.48	66.91	14.54	<u> </u>	150.0	
40547	JEEE 000 445 WIELO 4 OLE /D000 44	Z	0.71	74.58	19.09	0.00	150.0	1000
10517- AAA	IEEE 802.11b WiFi 2.4 GHz (DSSS, 11 Mbps, 99pc duty cycle)	X	0.95	69.11	18.10	0.00	150.0 150.0	± 9.6 %
		Z	0.76	63.96 66.01	14.22 15.81		150.0	
10518- AAB	IEEE 802.11a/h WiFi 5 GHz (OFDM, 9 Mbps, 99pc duty cycle)	X	0.83 4.70	67.26	16.52	0.00	150.0	± 9.6 %
		Y	4.65	66.61	16.07		150.0	
		Z	4.58	66.98	16.26		150.0	
10519- AAB	IEEE 802.11a/h WiFi 5 GHz (OFDM, 12 Mbps, 99pc duty cycle)	Х	4.92	67.55	16.65	0.00	150.0	± 9.6 %
		Y	4.88	66.92	16.23	<u> </u>	150.0	
	1999 000 44 9 000 9	Z	4.78	67.24	16.39		150.0	
10520- AAB	IEEE 802.11a/h WiFi 5 GHz (OFDM, 18 Mbps, 99pc duty cycle)	X	4.77	67.56	16.60	0.00	150.0	± 9.6 %
*****		Y	4.73	66.89	16.14	<b></b>	150.0	-
10521- AAB	IEEE 802.11a/h WiFi 5 GHz (OFDM, 24 Mbps, 99pc duty cycle)	X	4.63 4.71	67.21 67.58	16.32 16.60	0.00	150.0 150.0	± 9.6 %
· • · · ·		TY	4.66	66.89	16.12	1	150.0	
		Z	4.57	67.22	16.30		150.0	
10522- AAB	IEEE 802.11a/h WiFi 5 GHz (OFDM, 36 Mbps, 99pc duty cycle)	X	4.75	67.52	16.61	0.00	150.0	± 9.6 %
		Υ	4.70	66.83	16.14		150.0	
		Z	4.62	67.26	16.37	1	150.0	1

ES3DV3-- SN:3287

10523- AAB	IEEE 802.11a/h WiFi 5 GHz (OFDM, 48 Mbps, 99pc duty cycle)	X	4.62	67.46	16.49	0.00	150.0	± 9.6 %
		Y	4.57	66.74	16.00		150.0	
		Ż	4.50	67.13	16.21		150.0	
10524- AAB	IEEE 802.11a/h WiFi 5 GHz (OFDM, 54 Mbps, 99pc duty cycle)	X	4.70	67.49	16.61	0.00	150.0	± 9.6 %
		Υ	4.65	66.81	16.14		150.0	
		Z	4.57	67.19	16.34		150.0	
10525- AAB	IEEE 802.11ac WiFi (20MHz, MCS0, 99pc duty cycle)	Х	4.66	66.53	16.20	0.00	150.0	±9.6%
		Y	4.60	65.83	15.72		150.0	
40500	ISSE 000 44 M/S (DOLLI MODA	Z	4.54	66.22	15.93		150.0	
10526- AAB	IEEE 802.11ac WiFi (20MHz, MCS1, 99pc duty cycle)	X	4.87	66.95	16.34	0.00	150.0	± 9.6 %
		Y	4.81	66.24	15.87		150.0	
10527-	IEEE 802.11ac WiFi (20MHz, MCS2,	X	4.73	66.61	16.08	0.00	150.0	1069/
AAB	99pc duty cycle)		4.78	66.94	16.31	0.00	150.0	± 9.6 %
		Y	4.72	66.21	15.82		150.0	
10528-	IEEE 802 11aa WiEi (20MU- MCC2	Z X	4.64	66.58	16.02	0.00	150.0	
AAB	IEEE 802.11ac WiFi (20MHz, MCS3, 99pc duty cycle)	X	4.80	66.96	16.34	0.00	150.0	±9.6%
			4.74	66.23	15.85		150.0	
10529-	IEEE 802.11ac WiFi (20MHz, MCS4,	Z	4.66 4.80	66.60	16.06	0.00	150.0	1000
AAB	99pc duty cycle)			66.96	16.34	0.00	150.0	± 9.6 %
		Y Z	4.74	66.23	15.85		150.0	
10531-	IEEE 802 11cc W/Ei /20MHz, MCCC	$\frac{1}{x}$	4.66	66.60	16.06	0.00	150.0	1000
AAB	IEEE 802.11ac WiFi (20MHz, MCS6, 99pc duty cycle)		4.82	67.12	16.37	0.00	150.0	± 9.6 %
		Y	4.76	66.38	15.88		150.0	
40500	IEEE 000 44 INIEL (CONTILL LICOTE	Z	4.66	66.73	16.08		150.0	
10532- AAB	IEEE 802.11ac WiFi (20MHz, MCS7, 99pc duty cycle)	X	4.67	67.01	16.33	0.00	150.0	± 9.6 %
		<u> </u>	4.60	66.25	15.82		150.0	
40500		Z	4.52	66.59	16.02		150.0	
10533- AAB	IEEE 802.11ac WiFi (20MHz, MCS8, 99pc duty cycle)	X	4.82	66.98	16.32	0.00	150.0	± 9.6 %
		Y	4.75	66.24	15.83		150.0	
40504		Z	4.67	66.63	16.04		150.0	
10534- AAB	IEEE 802.11ac WiFi (40MHz, MCS0, 99pc duty cycle)	Х	5.30	67.05	16.34	0.00	150.0	± 9.6 %
		Y	5.26	66.45	15.95		150.0	
40505		<u>Z</u>	5.18	66.72	16.10		150.0	
10535- AAB	IEEE 802.11ac WiFi (40MHz, MCS1, 99pc duty cycle)	X	5.37	67.19	16.39	0.00	150.0	± 9.6 %
		Y	5.33	66.59	16.00		150.0	
40500		Z	5.25	66.87	16.17		150.0	
10536- AAB	IEEE 802.11ac WiFi (40MHz, MCS2, 99pc duty cycle)	Х	5.25	67.20	16.39	0.00	150.0	± 9.6 %
		Y	5.19	66.57	15.97		150.0	
40007	IEEE 000 44 - MEET (401411 MOSS)	Z	5.12	66.85	16.14		150.0	
10537- AAB	IEEE 802.11ac WiFi (40MHz, MCS3, 99pc duty cycle)	X	5.31	67.16	16.37	0.00	150.0	± 9.6 %
		Y	5.26	66.55	15.97		150.0	
10538- AAB	IEEE 802.11ac WiFi (40MHz, MCS4,	Z X	5.18 5.42	66.81 67.22	16.12 16.43	0.00	150.0 150.0	± 9.6 %
rvnD	99pc duty cycle)	Y	5.38	66.65	16.06		150.0	
		Z	5.28		16.06			
10540-	IEEE 802.11ac WiFi (40MHz, MCS6,	X	5.32	66.86 67.17	16.19	0.00	150.0 150.0	±9.6%
AAB	99pc duty cycle)					0.00		T 3.0 %
		Y	5.28	66.57	16.03		150.0	
		Z	5.20	66.84	16.19	<u> </u>	150.0	

ES3DV3- SN:3287 October 22, 2018

10541- AAB	IEEE 802.11ac WiFi (40MHz, MCS7,	X	5.31	67.10	16.39	0.00	150.0	± 9.6 %
AAD	99pc duty cycle)	+ + +	5.26	66.51	16.00		150.0	
		$\frac{1}{z}$	5.20	66.72	16.00		150.0	
10542- AAB	IEEE 802.11ac WiFi (40MHz, MCS8, 99pc duty cycle)	X	5.45	67.10	16.40	0.00	150.0	± 9.6 %
, , , ,	cope daty cycley	TY	5.41	66.53	16.03		150.0	
	•	1 ż	5.33	66.78	16.17		150.0	
10543- AAB	IEEE 802.11ac WiFi (40MHz, MCS9, 99pc duty cycle)	X	5.54	67.11	16.42	0.00	150.0	± 9.6 %
<u> </u>		Y	5.50	66.55	16.05		150.0	
		Z	5.41	66.81	16.20	···································	150.0	***************************************
10544- AAB	IEEE 802.11ac WiFi (80MHz, MCS0, 99pc duty cycle)	X	5.58	67.14	16.31	0.00	150.0	± 9.6 %
		Y	5.53	66.57	15.94		150.0	
		Z	5.48	66.82	16.09		150.0	
10545- AAB	IEEE 802.11ac WiFi (80MHz, MCS1, 99pc duty cycle)	X	5.78	67.52	16.44	0.00	150.0	± 9.6 %
		Υ	5.75	66.98	16.08		150.0	
		Z	5.68	67.24	16.24		150.0	
10546- AAB	IEEE 802.11ac WiFi (80MHz, MCS2, 99pc duty cycle)	Х	5.68	67.44	16.42	0.00	150.0	± 9.6 %
		Y	5.63	66.87	16.05		150.0	
		Z	5,56	67.08	16.18		150.0	
10547- AAB	IEEE 802.11ac WiFi (80MHz, MCS3, 99pc duty cycle)	Х	5.77	67.50	16.44	0.00	150.0	± 9.6 %
W		Y	5.72	66.94	16.07		150.0	
		Z	5.64	67.14	16.20		150.0	
10548- AAB	IEEE 802.11ac WiFi (80MHz, MCS4, 99pc duty cycle)	Х	6.03	68.45	16.88	0.00	150.0	± 9.6 %
		Υ	6.07	68.12	16.63		150.0	
		Z	5.92	68.14	16.67		150.0	
10550- AAB	IEEE 802.11ac WiFi (80MHz, MCS6, 99pc duty cycle)	Х	5.70	67.38	16.39	0.00	150.0	± 9.6 %
		Y	5.65	66.81	16.02		150.0	
		Z	5.58	67.05	16.17		150.0	
10551- AAB	IEEE 802.11ac WiFi (80MHz, MCS7, 99pc duty cycle)	X	5.71	67.48	16.40	0.00	150.0	± 9.6 %
		Y	5.68	66.94	16.05		150.0	
		Z	5.59	67.11	16.16		150.0	
10552- AAB	IEEE 802.11ac WiFi (80MHz, MCS8, 99pc duty cycle)	Х	5.61	67.24	16.31	0.00	150.0	± 9.6 %
		Υ	5.57	66.68	15.94		150.0	
		Z	5.50	66.90	16.07		150.0	
10553- AAB	IEEE 802.11ac WiFi (80MHz, MCS9, 99pc duty cycle)	X	5.71	67.29	16.35	0.00	150.0	± 9.6 %
		Υ	5.66	66.72	15.98		150.0	
		Z	5.59	66.95	16.12		150.0	<del> </del>
10554- AAC	IEEE 802.11ac WiFi (160MHz, MCS0, 99pc duty cycle)	Х	5.97	67.50	16.39	0.00	150.0	± 9.6 %
		Y	5.93	66.97	16.05		150.0	
40		Z	5.88	67.19	16.18	0.00	150.0	+ , , , , , , ,
10555- AAC	IEEE 802.11ac WiFi (160MHz, MCS1, 99pc duty cycle)	X	6.13	67.85	16.53	0.00	150.0	± 9.6 %
		Y	6.09	67.34	16.20	1	150.0	
10556- AAC	IEEE 802.11ac WiFi (160MHz, MCS2, 99pc duty cycle)	X	6.02 6.13	67.50 67.85	16.31 16.53	0.00	150.0 150.0	± 9.6 %
7770	Jopo duty Gyole)	Y	6.09	67.32	16.19		150.0	
		<u>'</u>	6.04	67.54	16.32		150.0	
10557- AAC	IEEE 802.11ac WiFi (160MHz, MCS3, 99pc duty cycle)	X	6.12	67.82	16.54	0.00	150.0	± 9.6 %
,,,,,	- Cope daty cycloj	Y	6.09	07.04	16.21	1	150.0	+
		1 Y	1 609	67.31	1 1621	1	1 100.0	

10560- IEEE 802.11a 99pc duty cyc  10561- AAC 99pc duty cyc  10562- IEEE 802.11a 99pc duty cyc  10563- AAC 99pc duty cyc  10563- AAC 99pc duty cyc  10564- AAA OFDM, 9 Mbj  10565- AAA OFDM, 12 Mi  10566- IEEE 802.11a OFDM, 18 Mi  10567- AAA OFDM, 24 Mi  10568- AAA OFDM, 36 Mi  10569- AAA OFDM, 36 Mi  10570- IEEE 802.11a AAA OFDM, 36 Mi  10571- IEEE 802.11a AAA OFDM, 36 Mi  10571- IEEE 802.11a AAA OFDM, 36 Mi  10572- AAA OFDM, 54 Mi  10573- IEEE 802.11b AAA OFDM, 54 Mi								
10561- IEEE 802.11a 99pc duty cycle 10562- IEEE 802.11a 99pc duty cycle 10563- AAC 99pc duty cycle 10564- AAC 99pc duty cycle 10565- AAA OFDM, 9 Mbj 10566- AAA OFDM, 12 Mi 10567- IEEE 802.11a OFDM, 18 Mi 10568- AAA OFDM, 24 Mi 10568- AAA OFDM, 36 Mi 10569- AAA OFDM, 36 Mi 10570- IEEE 802.11a OFDM, 36 Mi 10571- IEEE 802.11a OFDM, 48 Mi 10571- IEEE 802.11a AAA OFDM, 54 Mi 10571- IEEE 802.11b AAA OFDM, 54 Mi 10571- IEEE 802.11b AAA OFDM, 54 Mi 10571- IEEE 802.11b AAA OFDM, 54 Mi	02.11ac WiFi (160MHz, MCS4, uty cycle)	X	6.18	68.01	16.64	0.00	150.0	± 9.6 %
10561- IEEE 802.11a 99pc duty cycles 10562- IEEE 802.11a 99pc duty cycles 10563- AAC 99pc duty cycles 10564- AAA IEEE 802.11a 9pc duty cycles 10565- AAA OFDM, 9 Mbj 10566- AAA OFDM, 18 Mt 10567- AAA OFDM, 24 Mt 10568- AAA OFDM, 36 Mt 10569- AAA OFDM, 36 Mt 10570- AAA OFDM, 36 Mt 10571- IEEE 802.11a AAA OFDM, 36 Mt 10570- AAA OFDM, 36 Mt 10570- AAA OFDM, 54 Mt 10571- AAA OFDM, 54 Mt 10571- AAA OFDM, 54 Mt 10572- AAA IEEE 802.11b AAA OFDM, 54 Mt 10573- IEEE 802.11b AAA IEEE 802.1	-	Υ	6.16	67.51	16.32		150.0	<u> </u>
AAC 99pc duty cyc  10561- IEEE 802.11a 99pc duty cyc  10562- IEEE 802.11a 99pc duty cyc  10563- AAC 99pc duty cyc  10564- AAA OFDM, 9 Mbj  10566- AAA OFDM, 12 Mi  10567- IEEE 802.11a AAA OFDM, 24 Mi  10568- AAA OFDM, 24 Mi  10568- AAA OFDM, 36 Mi  10569- AAA OFDM, 36 Mi  10570- IEEE 802.11a AAA OFDM, 36 Mi  10571- IEEE 802.11a AAA OFDM, 36 Mi  10570- AAA OFDM, 36 Mi  10570- AAA OFDM, 36 Mi  10570- AAA OFDM, 54 Mi  10571- IEEE 802.11a AAA OFDM, 54 Mi  10571- IEEE 802.11a AAA OFDM, 54 Mi  10571- IEEE 802.11a AAA OFDM, 54 Mi  10573- IEEE 802.11b AAA Mbps, 90pc d		Z	6.06	67.65	16.41		150.0	
10561- IEEE 802.11a 99pc duty cycle 10562- AAC 99pc duty cycle 10563- AAC 99pc duty cycle 10564- AAC 99pc duty cycle 10565- AAA OFDM, 9 Mbj 10566- AAA OFDM, 12 Mi 10567- AAA OFDM, 18 Mi 10568- AAA OFDM, 24 Mi 10568- AAA OFDM, 36 Mi 10569- AAA OFDM, 36 Mi 10570- AAA OFDM, 48 Mi 10571- IEEE 802.11a AAA OFDM, 48 Mi 10571- IEEE 802.11a AAA OFDM, 54 Mi 10571- AAA OFDM, 54 Mi 10571- AAA OFDM, 54 Mi 10572- AAA IEEE 802.11b AAA OFDM, 54 Mi	02.11ac WiFi (160MHz, MCS6, uty cycle)	X	6.18	67.85	16.60	0.00	150.0	± 9.6 %
AAC 99pc duty cyc  10562- IEEE 802.11a 99pc duty cyc  10563- AAC 99pc duty cyc  10564- AAA OFDM, 9 Mbj  10566- AAA OFDM, 12 Mi  10567- AAA OFDM, 24 Mi  10568- AAA OFDM, 36 Mi  10569- AAA OFDM, 36 Mi  10570- IEEE 802.11a AAA OFDM, 36 Mi  10571- IEEE 802.11a AAA OFDM, 48 Mi  10571- IEEE 802.11a AAA OFDM, 54 Mi		Y	6.14	67.33	16.27		150.0	
10562- AAC 99pc duty cyc  10563- AAC 99pc duty cyc  10563- AAC 99pc duty cyc  10564- AAA OFDM, 9 Mbj  10566- AAA OFDM, 12 Mi  10567- AAA OFDM, 24 Mi  10568- AAA OFDM, 36 Mi  10569- AAA OFDM, 36 Mi  10570- AAA OFDM, 48 Mi  10571- AAA OFDM, 54 Mi  10571- AAA Mbps, 90pc d		Z	6.06	67.49	16.37	ļ	150.0	
10562- AAC 99pc duty cyc  10563- AAC 99pc duty cyc  10563- AAC 99pc duty cyc  10564- AAA OFDM, 9 Mbj  10566- AAA OFDM, 12 Mi  10567- AAA OFDM, 24 Mi  10568- AAA OFDM, 36 Mi  10569- AAA OFDM, 36 Mi  10570- AAA OFDM, 48 Mi  10571- AAA OFDM, 54 Mi  10571- AAA Mbps, 90pc d	02.11ac WiFi (160MHz, MCS7,	1 <del>x</del>	6.09	67.79	16.61	0.00	150.0	± 9.6 %
AAC 99pc duty cyc  10563-		Y	6.05	67.28	16.28	0.00	150.0	2 3.0 70
AAC 99pc duty cyc  10563- IEEE 802.11a 99pc duty cyc  10564- JEEE 802.11a AAA OFDM, 9 Mbj  10565- JEEE 802.11a AAA OFDM, 18 Mb  10566- JEEE 802.11a AAA OFDM, 18 Mb  10567- JEEE 802.11a AAA OFDM, 36 Mb  10568- JEEE 802.11a AAA OFDM, 36 Mb  10570- JEEE 802.11a AAA OFDM, 48 Mb  10571- JEEE 802.11a AAA OFDM, 54 Mb  10571- JEEE 802.11b AAA OFDM, 54 Mb  10572- JEEE 802.11b AAA Mbps, 90pc d  10573- JEEE 802.11b		Ż	5.98	67.45	16.39		150.0	
10563- IEEE 802.11g AAA OFDM, 9 Mbj  10565- AAA OFDM, 12 Mi  10566- AAA OFDM, 18 Mi  10567- AAA OFDM, 24 Mi  10568- AAA OFDM, 36 Mi  10569- AAA OFDM, 36 Mi  10570- IEEE 802.11g AAA OFDM, 36 Mi  10571- IEEE 802.11g AAA OFDM, 36 Mi  10570- IEEE 802.11g AAA OFDM, 36 Mi  10571- IEEE 802.11g AAA OFDM, 54 Mi  10571- IEEE 802.11g AAA OFDM, 54 Mi  10571- IEEE 802.11g AAA OFDM, 54 Mi	02.11ac WiFi (160MHz, MCS8,	X	6.24	68.26	16.85	0.00	150.0	± 9.6 %
10564- AAA OFDM, 9 Mbj  10565- AAA OFDM, 12 Mi  10566- AAA OFDM, 18 Mi  10567- AAA OFDM, 24 Mi  10568- AAA OFDM, 36 Mi  10569- AAA OFDM, 48 Mi  10570- AAA OFDM, 48 Mi  10571- AAA OFDM, 54 Mi  10571- AAA OFDM, 54 Mi  10572- AAA IEEE 802.11g AAA OFDM, 36 Mi  10573- IEEE 802.11g AAA OFDM, 54 Mi  10573- IEEE 802.11g AAA OFDM, 54 Mi  10573- IEEE 802.11g AAA OFDM, 54 Mi	ity cycle)	Y	6.23	67.81	16.55		450.0	
10564- AAA IEEE 802.11g OFDM, 9 Mbj  10565- AAA OFDM, 12 Mi  10566- AAA OFDM, 18 Mi  10567- AAA OFDM, 24 Mi  10568- AAA OFDM, 36 Mi  10569- AAA OFDM, 48 Mi  10570- AAA OFDM, 48 Mi  10571- AAA OFDM, 54 Mi  10571- AAA IEEE 802.11g AAA OFDM, 54 Mi  10571- AAA OFDM, 54 Mi  10571- AAA IEEE 802.11g AAA OFDM, 54 Mi  10573- IEEE 802.11g AAA OFDM, 54 Mi		Z	6.12	67.89	16.61		150.0 150.0	
10564- AAA IEEE 802.11g OFDM, 9 Mbj  10565- AAA OFDM, 12 Mi  10566- AAA OFDM, 18 Mi  10567- AAA OFDM, 24 Mi  10568- AAA OFDM, 36 Mi  10569- AAA OFDM, 48 Mi  10570- AAA OFDM, 48 Mi  10571- AAA OFDM, 54 Mi  10571- AAA IEEE 802.11g AAA OFDM, 54 Mi  10571- AAA OFDM, 54 Mi  10571- AAA IEEE 802.11g AAA OFDM, 54 Mi  10573- IEEE 802.11g AAA OFDM, 54 Mi	02.11ac WiFi (160MHz, MCS9,	X	6.53	68.65	16.98	0.00	150.0	1000
10565- AAA OFDM, 9 Mbj 10565- AAA OFDM, 12 Mi 10566- AAA OFDM, 18 Mi 10567- AAA OFDM, 24 Mi 10568- AAA OFDM, 36 Mi 10569- AAA OFDM, 36 Mi 10570- AAA OFDM, 48 Mi 10571- AAA OFDM, 54 Mi 10571- AAA Mbps, 90pc d 10572- AAA Mbps, 90pc d	ity cycle)					0.00		± 9.6 %
10565- AAA OFDM, 9 Mbj 10565- AAA OFDM, 12 Mi 10566- AAA OFDM, 18 Mi 10567- AAA OFDM, 24 Mi 10568- AAA OFDM, 36 Mi 10569- AAA OFDM, 36 Mi 10570- AAA OFDM, 48 Mi 10571- AAA OFDM, 54 Mi 10571- AAA Mbps, 90pc d 10572- AAA Mbps, 90pc d		Y	6.51	68.18	16.68		150.0	
10565- AAA OFDM, 9 Mbj 10565- AAA OFDM, 12 Mi 10566- AAA OFDM, 18 Mi 10567- AAA OFDM, 24 Mi 10568- AAA OFDM, 36 Mi 10569- AAA OFDM, 36 Mi 10570- AAA OFDM, 48 Mi 10571- AAA OFDM, 54 Mi 10571- AAA Mbps, 90pc d 10572- AAA Mbps, 90pc d	20.44 - MUELO 4.011 / 7.000	Z	6.46	68.48	16.85		150.0	
10566- IEEE 802.116 AAA OFDM, 12 Mi  10566- IEEE 802.116 OFDM, 18 Mi  10567- IEEE 802.116 AAA OFDM, 36 Mi  10569- IEEE 802.116 AAA OFDM, 48 Mi  10570- IEEE 802.116 AAA OFDM, 54 Mi  10571- IEEE 802.116 AAA Mbps, 90pc d  10572- IEEE 802.116 AAA Mbps, 90pc d	02.11g WiFi 2.4 GHz (DSSS- 9 Mbps, 99pc duty cycle)	Х	5.03	67.33	16.65	0.46	150.0	± 9.6 %
10566- IEEE 802.116 AAA OFDM, 12 Mi  10566- IEEE 802.116 OFDM, 18 Mi  10567- IEEE 802.116 AAA OFDM, 36 Mi  10569- IEEE 802.116 AAA OFDM, 48 Mi  10570- IEEE 802.116 AAA OFDM, 54 Mi  10571- IEEE 802.116 AAA Mbps, 90pc d  10572- IEEE 802.116 AAA Mbps, 90pc d		Υ	5.00	66.77	16.28		150.0	
10566- IEEE 802.116 AAA OFDM, 12 Mi  10566- IEEE 802.116 OFDM, 18 Mi  10567- IEEE 802.116 AAA OFDM, 36 Mi  10569- IEEE 802.116 AAA OFDM, 48 Mi  10570- IEEE 802.116 AAA OFDM, 54 Mi  10571- IEEE 802.116 AAA Mbps, 90pc d  10572- IEEE 802.116 AAA Mbps, 90pc d		Z	4.92	67.10	16.44		150.0	
10567- IEEE 802.11g AAA OFDM, 24 Mit  10568- IEEE 802.11g AAA OFDM, 36 Mit  10569- IEEE 802.11g AAA OFDM, 48 Mit  10570- IEEE 802.11g AAA OFDM, 54 Mit  10571- IEEE 802.11t AAA Mbps, 90pc d  10572- IEEE 802.11t AAA Mbps, 90pc d	02.11g WiFi 2.4 GHz (DSSS- 12 Mbps, 99pc duty cycle)	Х	5.29	67.82	16.98	0.46	150.0	± 9.6 %
10567- IEEE 802.11g AAA OFDM, 24 Mis  10568- IEEE 802.11g AAA OFDM, 36 Mis  10569- IEEE 802.11g AAA OFDM, 48 Mis  10570- IEEE 802.11g AAA OFDM, 54 Mis  10571- IEEE 802.11g AAA Mbps, 90pc d  10572- IEEE 802.11t AAA Mbps, 90pc d		Υ	5.27	67.28	16.62		150.0	
10567- IEEE 802.11g AAA OFDM, 24 Mit  10568- IEEE 802.11g AAA OFDM, 36 Mit  10569- IEEE 802.11g AAA OFDM, 48 Mit  10570- IEEE 802.11g AAA OFDM, 54 Mit  10571- IEEE 802.11t AAA Mbps, 90pc d  10572- IEEE 802.11t AAA Mbps, 90pc d		Z	5.16	67.55	16.76		150.0	
10567- IEEE 802.11g AAA OFDM, 24 Mit  10568- IEEE 802.11g AAA OFDM, 36 Mit  10569- IEEE 802.11g AAA OFDM, 48 Mit  10570- IEEE 802.11g AAA OFDM, 54 Mit  10571- IEEE 802.11t AAA Mbps, 90pc d  10572- IEEE 802.11t AAA Mbps, 90pc d	02.11g WiFi 2.4 GHz (DSSS- 18 Mbps, 99pc duty cycle)	Х	5.13	67.71	16.82	0.46	150.0	± 9.6 %
10568- IEEE 802.11c AAA OFDM, 36 Mi  10569- IEEE 802.11c AAA OFDM, 48 Mi  10570- IEEE 802.11c AAA OFDM, 54 Mi  10571- IEEE 802.11c AAA Mbps, 90pc d  10572- AAA Mbps, 90pc d		Y	5.10	67.14	16.44		150.0	
10568- IEEE 802.11c AAA OFDM, 36 Mi  10569- IEEE 802.11c AAA OFDM, 48 Mi  10570- IEEE 802.11c AAA OFDM, 54 Mi  10571- IEEE 802.11c AAA Mbps, 90pc d  10572- AAA Mbps, 90pc d		Z	5.00	67.42	16.59		150.0	
10568- IEEE 802.11g AAA OFDM, 36 Mi  10569- IEEE 802.11g AAA OFDM, 48 Mi  10570- IEEE 802.11g AAA OFDM, 54 Mi  10571- IEEE 802.11b AAA Mbps, 90pc d  10572- IEEE 802.11b AAA Mbps, 90pc d	02.11g WiFi 2.4 GHz (DSSS- 24 Mbps, 99pc duty cycle)	X	5.16	68.12	17.17	0.46	150.0	± 9.6 %
10569- IEEE 802.11c AAA OFDM, 36 Mi  10570- IEEE 802.11c AAA OFDM, 54 Mi  10571- IEEE 802.11c AAA Mbps, 90pc d  10572- IEEE 802.11c AAA Mbps, 90pc d		Y	5.12	67.51	16.77		150.0	
10569- IEEE 802.11c AAA OFDM, 36 Mi  10570- IEEE 802.11c AAA OFDM, 54 Mi  10571- IEEE 802.11c AAA Mbps, 90pc d  10572- IEEE 802.11c AAA Mbps, 90pc d		Z	5.02	67.79	16.92		150.0	
10569- IEEE 802.11g OFDM, 48 Mb 10570- IEEE 802.11g OFDM, 54 Mb 10571- IEEE 802.11b AAA Mbps, 90pc d 10572- IEEE 802.11b AAA Mbps, 90pc d	02.11g WiFi 2.4 GHz (DSSS- 36 Mbps, 99pc duty cycle)	X	5.03	67.41	16.55	0.46	150.0	± 9.6 %
10570- IEEE 802.11tg AAA OFDM, 48 Mit  10570- IEEE 802.11tg AAA Mbps, 90pc d  10572- IEEE 802.11tg AAA Mbps, 90pc d  10573- IEEE 802.11tg	* * * * * * * * * * * * * * * * * * * *	Y	5.01	66.85	16.18		150.0	
AAA OFDM, 48 Mi  10570- IEEE 802.11g AAA OFDM, 54 Mi  10571- IEEE 802.11t AAA Mbps, 90pc d  10572- IEEE 802.11t AAA Mbps, 90pc d		Ż	4.92	67.21	16.38		150.0	
10570- IEEE 802.11c AAA OFDM, 54 Mb 10571- IEEE 802.11b AAA Mbps, 90pc d 10572- IEEE 802.11b AAA Mbps, 90pc d	02.11g WiFi 2.4 GHz (DSSS- 48 Mbps, 99pc duty cycle)	X	5.10	68.15	17.20	0.46	150.0	± 9.6 %
10571- IEEE 802.11th AAA Mbps, 90pc d  10572- IEEE 802.11th AAA Mbps, 90pc d  10573- IEEE 802.11th		Υ	5.06	67.52	16.78		150.0	
10571- IEEE 802.11th AAA Mbps, 90pc d  10572- IEEE 802.11th AAA Mbps, 90pc d  10573- IEEE 802.11th		Z	4.97	67.85	16.96		150.0	
10571- IEEE 802.11b AAA Mbps, 90pc d 10572- IEEE 802.11b AAA Mbps, 90pc d	02.11g WiFi 2.4 GHz (DSSS- 54 Mbps, 99pc duty cycle)	Х	5.14	67.95	17.12	0.46	150.0	± 9.6 %
10572- IEEE 802.11b AAA Mbps, 90pc d		Y	5.10	67.36	16.72		150.0	
10572- IEEE 802.11b Mbps, 90pc d Mbps, 90pc d		Z	5.01	67.70	16.91		150.0	
10572- IEEE 802.11b AAA Mbps, 90pc d 10573- IEEE 802.11b	02.11b WiFi 2.4 GHz (DSSS, 1 00pc duty cycle)	X	1.44	68.10	17.64	0.46	130.0	± 9.6 %
AAA Mbps, 90pc d		Y	1.29	65.22	15.55		130.0	
AAA Mbps, 90pc d		Z	1.34	66.59	16.56		130.0	
10573- IEEE 802.11b	02.11b WiFi 2.4 GHz (DSSS, 2 t0pc duty cycle)	X	1.48	69.02	18.14	0.46	130.0	± 9.6 %
10573- IEEE 802.11b AAA Mbps, 90pc d		Υ	1.31	65.80	15.88		130.0	
10573- IEEE 802.11b AAA Mbps, 90pc d		Z	1.37	67.32	16.97		130.0	
	02.11b WiFi 2.4 GHz (DSSS, 5.5 0pc duty cycle)	X	100,00	147.85	39.47	0.46	130.0	± 9.6 %
		Y	2.24	82.28	20.72		130.0	
2		Z	17.41	116.36	31.42		130.0	
	02.11b WiFi 2.4 GHz (DSSS, 11 0pc duty cycle)	X	2.28	80.74	23.27	0.46	130.0	± 9.6 %
		Y	1.50	71.42	18.45		130.0	
		Z	1.74	75.30	20.61		130.0	

10575-	IEEE 802.11g WiFi 2.4 GHz (DSSS-	Х	4.83	67.17	16.72	0.46	130.0	± 9.6 %
AAA	OFDM, 6 Mbps, 90pc duty cycle)	^	4.00	07.17	10.72	0.40	130.0	1.0.0 /6
		Υ	4.82	66.65	16.39		130.0	
		Z	4.74	66.99	16.56		130.0	
10576- AAA	IEEE 802.11g WiFi 2.4 GHz (DSSS- OFDM, 9 Mbps, 90pc duty cycle)	Х	4.86	67.33	16.79	0.46	130.0	± 9.6 %
		Υ	4.85	66.81	16.45		130.0	
		Z	4.77	67.14	16.61		130.0	
10577- AAA	IEEE 802.11g WiFi 2.4 GHz (DSSS- OFDM, 12 Mbps, 90pc duty cycle)	X	5.10	67.66	16.96	0.46	130.0	± 9.6 %
	<u> </u>	Y	5.09	67.16	16.64		130.0	
10578- AAA	IEEE 802.11g WiFi 2.4 GHz (DSSS- OFDM, 18 Mbps, 90pc duty cycle)	X	4.98 5.00	67.44 67.86	16.78 17.08	0.46	130.0 130.0	± 9.6 %
7 4 4 7	o, bill, to insper sopo dary systor	Y	4.98	67.32	16.73		130.0	
		Z	4.88	67.61	16.88		130.0	
10579- AAA	IEEE 802.11g WiFi 2.4 GHz (DSSS- OFDM, 24 Mbps, 90pc duty cycle)	Х	4.77	67.23	16.44	0.46	130.0	± 9.6 %
		Υ	4.76	66.70	16.10		130.0	
		Z	4.66	66.98	16.25		130,0	
10580- AAA	IEEE 802.11g WiFi 2.4 GHz (DSSS- OFDM, 36 Mbps, 90pc duty cycle)	X	4.81	67.17	16.42	0.46	130.0	± 9.6 %
		Y	4.81	66.65	16.08		130.0	
10581-	IEEE 802.11g WiFi 2.4 GHz (DSSS-	Z	4.70 4.91	66.98 67.97	16.26 17.05	0.46	130.0 130.0	+000
AAA	OFDM, 48 Mbps, 90pc duty cycle)	^   _Y	4.89	67.40	16.68	0.46	130.0	± 9.6 %
		Z	4.78	67.68	16.84		130.0	
10582- AAA	IEEE 802.11g WiFi 2.4 GHz (DSSS- OFDM, 54 Mbps, 90pc duty cycle)	X	4.72	66.95	16.22	0.46	130.0	± 9.6 %
		Y	4.72	66.45	15.89		130.0	
		Z	4.61	66.75	16.05		130.0	
10583- AAB	IEEE 802.11a/h WiFi 5 GHz (OFDM, 6 Mbps, 90pc duty cycle)	Х	4.83	67.17	16.72	0.46	130.0	± 9.6 %
		Υ	4.82	66.65	16.39		130.0	
		Z	4.74	66.99	16.56		130.0	
10584- AAB	IEEE 802.11a/h WiFi 5 GHz (OFDM, 9 Mbps, 90pc duty cycle)	X	4.86	67.33	16.79	0.46	130.0	± 9.6 %
		_ <	4.85	66.81	16.45		130.0	-
		Z	4.77	67.14	16.61		130.0	
10585- AAB	IEEE 802.11a/h WiFi 5 GHz (OFDM, 12 Mbps, 90pc duty cycle)	X	5.10	67.66	16.96	0.46	130.0	±9.6 %
		Y	5.09 4.98	67.16 67.44	16.64 16.78		130.0 130.0	
10586- AAB	IEEE 802.11a/h WiFi 5 GHz (OFDM, 18 Mbps, 90pc duty cycle)	X	5.00	67.86	17.08	0.46	130.0	± 9.6 %
		Υ	4.98	67.32	16.73		130.0	
		Z	4.88	67.61	16.88		130.0	
10587- AAB	IEEE 802.11a/h WiFi 5 GHz (OFDM, 24 Mbps, 90pc duty cycle)	Х	4.77	67.23	16.44	0.46	130.0	±9.6 %
		Y	4.76	66.70	16.10		130.0	
10E00	TEEE 002 44a/b W/F; E OU - (OFDM 20	Z	4.66	66.98	16.25	0.46	130.0	± 9.6 %
10588- AAB	IEEE 802.11a/h WiFi 5 GHz (OFDM, 36 Mbps, 90pc duty cycle)	X	4.81	67.17	16.42 16.08	0.46	130.0	I 9.0 %
		Z	4.81 4.70	66.98	16.08		130.0	
10589- AAB	IEEE 802.11a/h WiFi 5 GHz (OFDM, 48 Mbps, 90pc duty cycle)	X	4.91	67.97	17.05	0.46	130.0	± 9.6 %
		Y	4.89	67.40	16.68		130.0	
		Z	4.78	67.68	16.84		130.0	
10590- AAB	IEEE 802.11a/h WiFi 5 GHz (OFDM, 54 Mbps, 90pc duty cycle)	X	4.72	66.95	16.22	0.46	130.0	±9.6 %
		Υ	4.72	66.45	15.89		130.0	
		Z	4.61	66.75	16.05		130.0	

ES3DV3- SN:3287 October 22, 2018

10591-	IEEE 802.11n (HT Mixed, 20MHz,	X	4.98	67.21	16.80	0.46	130.0	± 9.6 %
AAB	MCS0, 90pc duty cycle)							
		Y	4.97	66.72	16.49		130.0	
40500	IEEE 000 44- (NT Min- I COMMI-	Z	4.89	67.03	16.64	0.40	130.0	
10592- AAB	IEEE 802.11n (HT Mixed, 20MHz, MCS1, 90pc duty cycle)	Х	5.16	67.56	16.92	0.46	130.0	± 9.6 %
		Y	5.15	67.07	16.61		130.0	
		Z	5.05	67.37	16.77		130.0	
10593- AAB	IEEE 802.11n (HT Mixed, 20MHz, MCS2, 90pc duty cycle)	Х	5.09	67.52	16.84	0.46	130.0	±9.6 %
		Y	5.09	67.03	16.52		130.0	
40504		Z	4.98	67.31	16.67		130.0	
10594- AAB	IEEE 802.11n (HT Mixed, 20MHz, MCS3, 90pc duty cycle)	Х	5.14	67.66	16.97	0.46	130.0	± 9.6 %
		Υ	5.13	67.17	16.66		130.0	
40505	IEEE 000 44 (UTAK LOOMU	Z	5.03	67.46	16.81		130.0	
10595- AAB	IEEE 802.11n (HT Mixed, 20MHz, MCS4, 90pc duly cycle)	X	5.12	67.64	16.89	0.46	130.0	± 9.6 %
		Y	5.12	67.15	16.57	,	130.0	
40500		Z	5.00	67.42	16.71		130.0	
10596- AAB	IEEE 802.11n (HT Mixed, 20MHz, MCS5, 90pc duty cycle)	X	5.06	67.64	16.89	0.46	130.0	± 9.6 %
··-		Υ	5.05	67.13	16.56		130.0	
····		Z	4.94	67.43	16.72		130.0	
10597- AAB	IEEE 802.11n (HT Mixed, 20MHz, MCS6, 90pc duty cycle)	Х	5.01	67.59	16.80	0.46	130.0	±9.6%
		Υ	5.00	67.08	16.47		130.0	
		Z	4.89	67.36	16.62		130.0	
10598- AAB	IEEE 802.11n (HT Mixed, 20MHz, MCS7, 90pc duty cycle)	X	5.00	67.87	17.08	0.46	130.0	±9.6%
		Υ	4.98	67.33	16.73		130.0	-
		Z	4.87	67.59	16.87		130.0	
10599- AAB	IEEE 802.11n (HT Mixed, 40MHz, MCS0, 90pc duty cycle)	X	5.63	67.75	16.95	0.46	130.0	±9.6%
		Y	5.64	67.37	16.71		130.0	
***		Z	5.54	67.56	16.82		130.0	
10600- AAB	IEEE 802.11n (HT Mixed, 40MHz, MCS1, 90pc duty cycle)	X	5.83	68.33	17.20	0.46	130.0	± 9.6 %
		Y	5.90	68.12	17.06		130.0	
		Z	5.71	68.07	17.05		130.0	
10601- AAB	IEEE 802.11n (HT Mixed, 40MHz, MCS2, 90pc duty cycle)	X	5.69	67.99	17.05	0.46	130.0	± 9.6 %
		Y	5.72	67.66	16.84		130.0	
		Z	5.58	67.77	16.91		130.0	
10602- AAB	IEEE 802.11n (HT Mixed, 40MHz, MCS3, 90pc duty cycle)	X	5.78	67.98	16.97	0.46	130.0	± 9.6 %
		Υ	5.82	67.70	16.78		130.0	
		Z	5.67	67.76	16.83		130.0	
10603- AAB	IEEE 802.11n (HT Mixed, 40MHz, MCS4, 90pc duty cycle)	X	5.89	68.37	17.29	0.46	130.0	± 9.6 %
		Y	5.93	68.09	17.10	***************************************	130.0	
		Z	5.76	68.08	17.11		130.0	
10604- AAB	IEEE 802.11n (HT Mixed, 40MHz, MCS5, 90pc duty cycle)	Х	5.64	67.73	16.96	0.46	130.0	± 9.6 %
		Y	5.66	67.36	16.73		130.0	
		Z	5.55	67.52	16.82		130.0	
10605- AAB	IEEE 802.11n (HT Mixed, 40MHz, MCS6, 90pc duty cycle)	Х	5.74	67.99	17.09	0.46	130.0	±9.6%
		TY	5.77	67.65	16.87		130.0	
		Z	5.66	67.85	16.99	-	130.0	
10606- AAB	IEEE 802.11n (HT Mixed, 40MHz, MCS7, 90pc duty cycle)	Х	5.53	67.51	16.73	0.46	130.0	± 9.6 %
		1		67.14	16.49			
		Υ	5.54	0/14	]h 49	<b>{</b>	130.0	1

10607- AAB	IEEE 802.11ac WiFi (20MHz, MCS0, 90pc duty cycle)	X	4.82	66.53	16.43	0.46	130.0	± 9.6 %
		Υ	4.79	65.97	16.07		130.0	
		Z	4.72	66.33	16.26		130.0	
10608- AAB	IEEE 802.11ac WiFi (20MHz, MCS1, 90pc duty cycle)	Х	5.04	66.97	16.59	0.46	130.0	± 9.6 %
		Y	5.01	66.40	16.23		130.0	
		Z	4.92	66.75	16.42		130.0	
10609- AAB	IEEE 802.11ac WiFi (20MHz, MCS2, 90pc duty cycle)	X	4.93	66.86	16.46	0.46	130.0	± 9.6 %
		Y	4.90	66.28	16.10		130.0	
		Z	4.81	66.62	16.28		130.0	
10610- AAB	IEEE 802.11ac WiFi (20MHz, MCS3, 90pc duty cycle)	X	4.98	67.02	16.62	0.46	130.0	± 9.6 %
		Y	4.96	66.44	16.25		130.0	
		Z	4.86	66.77	16.43		130.0	
10611- AAB	IEEE 802.11ac WiFi (20MHz, MCS4, 90pc duty cycle)	X	4.90	66.85	16.48	0.46	130.0	± 9.6 %
		Υ	4.88	66.29	16.12		130.0	
		Z	4.78	66.60	16.29		130.0	
10612- AAB	IEEE 802.11ac WiFi (20MHz, MCS5, 90pc duty cycle)	X	4.92	67.00	16.52	0.46	130.0	± 9.6 %
		Y	4.90	66.42	16.15		130.0	
		Z	4.80	66.76	16.34		130.0	
10613- AAB	IEEE 802.11ac WiFi (20MHz, MCS6, 90pc duty cycle)	Х	4.94	66.93	16.43	0.46	130.0	± 9.6 %
		Y	4.91	66.35	16.06		130.0	
		Z	4.81	66.67	16.24		130.0	
10614- AAB	IEEE 802.11ac WiFi (20MHz, MCS7, 90pc duty cycle)	Х	4.87	67.14	16.68	0.46	130.0	± 9.6 %
		Y	4.84	66.54	16.29		130.0	
•		Z	4.74	66.84	16.45		130.0	
10615- AAB	IEEE 802.11ac WiFi (20MHz, MCS8, 90pc duty cycle)	X	4.90	66.65	16.25	0.46	130.0	± 9.6 %
		Y	4,88	66.09	15.90		130.0	
		Z	4.79	66.44	16.08		130.0	
10616- AAB	IEEE 802.11ac WiFi (40MHz, MCS0, 90pc duty cycle)	×	5.46	67.05	16.59	0.46	130.0	± 9.6 %
		Y	5.45	66.60	16.30		130.0	
		Z	5.36	66.82	16.44		130.0	
10617- AAB	IEEE 802.11ac WiFi (40MHz, MCS1, 90pc duty cycle)	X	5.52	67.16	16.60	0.46	130.0	± 9.6 %
		Y	5.52	66.71	16.32		130.0	
		Z	5.42	66,95	16.47		130.0	
10618- AAB	IEEE 802.11ac WiFi (40MHz, MCS2, 90pc duty cycle)	X	5.42	67.26	16.68	0.46	130.0	±9.6 %
	· ·	Y	5.41	66.77	16.37		130.0	
		Z	5.32	67.01	16.51		130.0	
10619- AAB	IEEE 802.11ac WiFi (40MHz, MCS3, 90pc duty cycle)	Х	5.44	67.06	16.51	0.46	130.0	± 9.6 %
		Υ	5.43	66.58	16.21		130.0	
		Z	5.34	66.85	16.37		130.0	
10620- AAB	IEEE 802.11ac WiFi (40MHz, MCS4, 90pc duty cycle)	X	5.56	67.16	16.61	0.46	130.0	± 9.6 %
		Y	5.56	66.73	16.34		130.0	
		Z	5.44	66.90	16.45		130.0	
10621- AAB	IEEE 802.11ac WiFi (40MHz, MCS5, 90pc duty cycle)	X	5.53	67.24	16.76	0.46	130.0	± 9.6 %
		Y	5.52	66.78	16.47		130.0	
		Z	5.42	66.97	16.59		130.0	
10622- AAB	IEEE 802.11ac WiFi (40MHz, MCS6, 90pc duty cycle)	Х	5.53	67.34	16.81	0.46	130.0	± 9.6 %
					1 1 2 - 2	T	1 100 0	"]
		Υ	5.52	66.87	16.51	<u> </u>	130.0	

ES3DV3-SN:3287 October 22, 2018

10623-	IEEE 802.11ac WiFi (40MHz, MCS7,	X	5.42	66.95	16.50	0.46	130.0	± 9.6 %
AAB	90pc duty cycle)	Y	5.42	66.54	46.00		120.0	
		Z	5.42	66.51	16.22		130.0	
10624- AAB	IEEE 802.11ac WiFi (40MHz, MCS8, 90pc duty cycle)	X	5.60	66.68 67.07	16.33 16.62	0.46	130.0 130.0	± 9,6 %
7012	Cope day dyeloj	Y	5.60	66.64	16.35		130.0	
		Ż	5.51	66.87	16.48		130.0	
10625- AAB	IEEE 802.11ac WiFi (40MHz, MCS9, 90pc duty cycle)	X	5.97	68.00	17.12	0.46	130.0	± 9.6 %
***************************************		Y	6.00	67.65	16.90		130.0	
		Z	5.91	67.94	17.06		130.0	
10626- AAB	IEEE 802.11ac WiFi (80MHz, MCS0, 90pc duty cycle)	X	5.71	67.08	16.51	0.46	130.0	± 9.6 %
		Υ	5.70	66.63	16.24		130.0	
		Z	5.64	66.86	16.37	,,,,,,,,,,,,,,,,,,,,,,,,,,,,,,,,,,,,,,,	130.0	
10627- AAB	IEEE 802.11ac WiFi (80MHz, MCS1, 90pc duty cycle)	Х	5.96	67.58	16.71	0.46	130.0	± 9.6 %
		Y	5.96	67.18	16.47		130.0	
		Z	5.89	67.42	16.61		130.0	
10628- AAB	IEEE 802.11ac WiFi (80MHz, MCS2, 90pc duty cycle)	X	5.78	67.26	16.49	0.46	130.0	± 9.6 %
····		Y	5.78	66.83	16.23	***************************************	130.0	
40000		Z	5.69	67.01	16.35		130.0	
10629- AAB	IEEE 802.11ac WiFi (80MHz, MCS3, 90pc duty cycle)	Х	5.87	67.32	16.51	0.46	130.0	± 9.6 %
		Y	5.88	66.93	16.27		130.0	
40000	1555 000 44 UNE (00141 11004	Z	5.78	67.09	16.38		130.0	
10630- AAB	IEEE 802.11ac WiFi (80MHz, MCS4, 90pc duty cycle)	Х	6.37	68.98	17.34	0.46	130.0	± 9.6 %
		Y	6.50	68.90	17.25		130.0	
		Z	6.28	68.77	17.22		130.0	
10631- AAB	IEEE 802.11ac WiFi (80MHz, MCS5, 90pc duty cycle)	X	6.28	68.81	17.44	0.46	130.0	± 9.6 %
		Υ	6.32	68.50	17.24	***	130.0	
		Z	6.15	68.46	17.24		130.0	
10632- AAB	IEEE 802.11ac WiFi (80MHz, MCS6, 90pc duty cycle)	Х	5.95	67.71	16.91	0.46	130.0	± 9.6 %
		Y	5.94	67.27	16.65		130.0	
		Z	5.85	67.45	16.76		130.0	
10633- AAB	IEEE 802.11ac WiFi (80MHz, MCS7, 90pc duty cycle)	X	5.89	67.53	16.65	0.46	130.0	± 9.6 %
		Υ	5.90	67.16	16.42		130.0	
		Z	5.76	67.17	16.45		130.0	
10634- AAB	IEEE 802.11ac WiFi (80MHz, MCS8, 90pc duty cycle)	X	5.86	67.52	16.71	0.46	130.0	± 9.6 %
		Y	5.87	67.11	16,46		130.0	
4000=		Z	5.74	67.18	16.52		130.0	
10635- AAB	IEEE 802.11ac WiFi (80MHz, MCS9, 90pc duty cycle)	X	5.74	66.83	16.11	0.46	130.0	± 9.6 %
		Y	5.74	66.43	15.86		130.0	
40000	IEEE 000 44 - INEE (100) II 1100 -	Z	5.63	66.58	15.96		130.0	
10636- AAC	IEEE 802.11ac WiFi (160MHz, MCS0, 90pc duty cycle)	X	6.11	67.45	16.59	0.46	130.0	± 9.6 %
		Y	6.11	67.04	16.35		130.0	
10637- AAC	IEEE 802.11ac WiFi (160MHz, MCS1, 90pc duty cycle)	Z X	6.05 6.29	67.24 67.85	16.46 16.76	0.46	130.0 130.0	± 9.6 %
	oopo daty cycle)	Y	6.30	67.47	16.54		130.0	
		Z	6.21	67.62	16.63		130.0	
10638-	IEEE 802.11ac WiFi (160MHz, MCS2,	X	6.28	67.80	16.72	0.46	130.0	± 9.6 %
AAC	90pc duty cycle)					0.40		I 5.0 %
		Y	6.28	67.40	16.49		130.0	
*****		Z	6.21	67.59	16.60		130.0	

10639- AAC	IEEE 802.11ac WiFi (160MHz, MCS3, 90pc duty cycle)	X	6.29	67.84	16.79	0.46	130.0	± 9.6 %
		Y	6.29	67.45	16.56		130.0	
		Z	6.20	67.57	16.63	<u> </u>	130.0	
10640- AAC	IEEE 802.11ac WiFi (160MHz, MCS4, 90pc duty cycle)	Х	6.31	67.90	16.76	0.46	130.0	± 9.6 %
		Y	6.33	67.56	16.55		130.0	
10011	15-5-00	Z	6.21	67.63	16.61		130.0	
10641- AAC	IEEE 802.11ac WiFi (160MHz, MCS5, 90pc duty cycle)	X	6.30	67.63	16.64	0.46	130.0	± 9.6 %
		Y	6.31	67.25	16.42		130.0	
10642-	IEEE 000 44 WEE (400 MILL 140 00	Z	6.23	67.43	16.53		130.0	
AAC AAC	IEEE 802.11ac WiFi (160MHz, MCS6, 90pc duty cycle)	Х	6.38	68.00	16.99	0.46	130.0	± 9.6 %
		Y	6.38	67.59	16.75		130.0	
10643-	JEEE 902 44cc M/JEI /400MI I - MOOZ	Z	6.28	67.72	16.83		130.0	
AAC	IEEE 802.11ac WiFi (160MHz, MCS7, 90pc duty cycle)	X	6.20	67.66	16.73	0.46	130.0	±9.6 %
		Y	6.21	67.28	16.50		130.0	
10644-	IEEE 900 440- WIE: (4005#1 - 14065	Z	6.12	67.42	16.59		130.0	
AAC	IEEE 802.11ac WiFi (160MHz, MCS8, 90pc duty cycle)	X	6.43	68.34	17.09	0.46	130.0	± 9.6 %
		<u> Y</u>	6.47	68.05	16.91		130.0	
10645-	JEEE 000 44. MEE! (400 HILL MOOR	Z	6.32	68.03	16.92		130.0	
AAC	IEEE 802.11ac WiFi (160MHz, MCS9, 90pc duty cycle)	X	6.73	68.76	17.24	0.46	130.0	± 9.6 %
		Y	6.75	68.40	17.03		130.0	
10646-	LTE TOD (OC FOMA 4 DD 5 MIL	Z	6.77	68.92	17.31		130.0	
AAF	LTE-TDD (SC-FDMA, 1 RB, 5 MHz, QPSK, UL Subframe=2,7)	Х	30.32	110.51	35.84	9.30	60.0	± 9.6 %
		Y	21,24	102.23	33.62		60.0	
40047		Z	57.15	128.16	41.75		60.0	
10647- AAF	LTE-TDD (SC-FDMA, 1 RB, 20 MHz, QPSK, UL Subframe=2,7)	Х	31.53	112.13	36.44	9.30	60.0	±9.6 %
		Y	21.67	103.39	34.10		60.0	
40040		Z	60.26	130.33	42.49		60.0	
10648- AAA	CDMA2000 (1x Advanced)	X	1.02	68.95	14.63	0.00	150.0	± 9.6 %
		Υ	0.73	63.24	10.94		150.0	
		Z	0.74	64.50	11.46		150.0	
10652- AAD	LTE-TDD (OFDMA, 5 MHz, E-TM 3.1, Clipping 44%)	Х	4.61	69.49	17.77	2.23	80.0	± 9.6 %
		Y	4.42	68.17	17.13		80.0	
40050		Z	4.44	69.19	17.56		80.0	
10653- AAD	LTE-TDD (OFDMA, 10 MHz, E-TM 3.1, Clipping 44%)	Х	5.02	68.51	17.69	2.23	0.08	± 9.6 %
		Υ	4,91	67.60	17.24		80.0	
10654-	LITE TOD (OFDIA) AS ALL SERVICES	Z	4.88	68.24	17.54		80.0	
AAD	LTE-TDD (OFDMA, 15 MHz, E-TM 3.1, Clipping 44%)	Х	4.94	68.17	17.67	2.23	80.0	± 9.6 %
			4.84	67.30	17.24		80.0	
10655	LTE TOD (OFDIA) COARL ETIES	Z	4.81	67.88	17.53		80.0	
10655- AAE	LTE-TDD (OFDMA, 20 MHz, E-TM 3.1, Clipping 44%)	Х	4.99	68.20	17.71	2.23	80.0	±9.6 %
		Y	4.89	67.36	17.28		80.0	
10658- AAA	Pulse Waveform (200Hz, 10%)	Z X	4.87 10.67	67.89 82.28	17.57 21.32	10.00	80.0 50.0	± 9.6 %
100		Υ	11 11	00.00	00.70			
			11.44	83.93	22.76		50.0	
10659-	Pulse Waveform (200Hz, 20%)	Z	15.38	89.40	23.97		50.0	
AAA	i dise vvaveloitii (200Fi2, 20%)	X	21.33	93.47	23.49	6.99	60,0	± 9.6 %
		Y	21.39	94.92	24.80		60.0	
		Z _]	100.00	116.73	29.85		60.0	

October 22, 2018

10660- AAA	Pulse Waveform (200Hz, 40%)	X	100.00	113.01	26.63	3.98	80.0	± 9.6 %
		Y	100.00	115.25	27.91		80.0	
		Z	100.00	114.49	27.21		80.0	
10661- AAA	Pulse Waveform (200Hz, 60%)	Х	100.00	114.40	25.85	2.22	100.0	± 9.6 %
		Y	100.00	114.52	26.06		100.0	
		Z	100.00	115.33	26.15		100.0	
10662- AAA	Pulse Waveform (200Hz, 80%)	Х	100,00	122.98	27.56	0.97	120.0	± 9.6 %
	***************************************	Y	100.00	113.64	23.74		120.0	
		Z	100.00	119.02	25.78	***************************************	120.0	
10670- AAA	Bluetooth Low Energy	X	100.00	114.95	26.37	2.19	100.0	± 9.6 %
		Y	100.00	115.10	26.57		100.0	
		Z	100.00	115.80	26.64		100.0	

^E Uncertainty is determined using the max, deviation from linear response applying rectangular distribution and is expressed for the square of the field value.

ES3DV3-SN:3287

#### Calibration Laboratory of Schmid & Partner **Engineering AG** Zeughausstrasse 43, 8004 Zurich, Switzerland





S Schweizerischer Kalibrierdienst Service suisse d'étalonnage C Servizio svizzero di taratura Swiss Calibration Service

Accreditation No.: SCS 0108

Accredited by the Swiss Accreditation Service (SAS) The Swiss Accreditation Service is one of the signatories to the EA Multilateral Agreement for the recognition of calibration certificates

Certificate No: EX3-7410_Jul18

Client

**PC Test** 

## **CALIBRATION CERTIFICATE**

Object EX3DV4 - SN:7410

Calibration procedure(s) QA CAL-01.v9, QA CAL-23.v5, QA CAL-25.v6

Calibration procedure for dosimetric E-field probes

07/26/2018

Calibration date:

July 20, 2018

This calibration certificate documents the traceability to national standards, which realize the physical units of measurements (SI). The measurements and the uncertainties with confidence probability are given on the following pages and are part of the certificate.

All calibrations have been conducted in the closed laboratory facility: environment temperature (22 ± 3)°C and humidity < 70%.

Calibration Equipment used (M&TE critical for calibration)

Primary Standards	ID	Cal Date (Certificate No.)	Scheduled Calibration
Power meter NRP	SN: 104778	04-Apr-18 (No. 217-02672/02673)	Apr-19
Power sensor NRP-Z91	SN: 103244	04-Apr-18 (No. 217-02672)	Apr-19
Power sensor NRP-Z91	SN: 103245	04-Apr-18 (No. 217-02673)	Apr-19
Reference 20 dB Attenuator	SN: S5277 (20x)	04-Apr-18 (No. 217-02682)	Apr-19
Reference Probe ES3DV2	SN: 3013	30-Dec-17 (No. ES3-3013_Dec17)	Dec-18
DAE4	SN: 660	21-Dec-17 (No. DAE4-660_Dec17)	Dec-18
Secondary Standards	ID	Check Date (in house)	Scheduled Check
Power meter E4419B	SN: GB41293874	06-Apr-16 (in house check Jun-18)	In house check: Jun-20
Power sensor E4412A	SN: MY41498087	06-Apr-16 (in house check Jun-18)	In house check: Jun-20
Power sensor E4412A	SN: 000110210	06-Apr-16 (in house check Jun-18)	In house check: Jun-20
RF generator HP 8648C	SN: US3642U01700	04-Aug-99 (in house check Jun-18)	In house check: Jun-20
Network Analyzer E8358A	SN: US41080477	31-Mar-14 (in house check Oct-17)	In house check: Oct-18

Name Function Calibrated by:

Michael Weber Laboratory Technician

Katja Pokovic Technical Manager

Issued: July 21, 2018

This calibration certificate shall not be reproduced except in full without written approval of the laboratory.

Certificate No: EX3-7410_Jul18

Approved by:

Page 1 of 39

### Calibration Laboratory of

Schmid & Partner **Engineering AG** Zeughausstrasse 43, 8004 Zurich, Switzerland





Schweizerischer Kalibrierdienst S Service suisse d'étalonnage C Servizio svizzero di taratura S Swiss Calibration Service

Accreditation No.: SCS 0108

Accredited by the Swiss Accreditation Service (SAS)

The Swiss Accreditation Service is one of the signatories to the EA Multilateral Agreement for the recognition of calibration certificates

Glossary:

TSL NORMx,y,z tissue simulating liquid sensitivity in free space

ConvF DCP

sensitivity in TSL / NORMx,y,z diode compression point

CF

crest factor (1/duty cycle) of the RF signal modulation dependent linearization parameters

A, B, C, D Polarization o

φ rotation around probe axis

Polarization 9

9 rotation around an axis that is in the plane normal to probe axis (at measurement center),

i.e., 9 = 0 is normal to probe axis

Connector Angle

information used in DASY system to align probe sensor X to the robot coordinate system

#### Calibration is Performed According to the Following Standards:

- a) IEEE Std 1528-2013, "IEEE Recommended Practice for Determining the Peak Spatial-Averaged Specific Absorption Rate (SAR) in the Human Head from Wireless Communications Devices: Measurement Techniques", June 2013
- b) IEC 62209-1, ", "Measurement procedure for the assessment of Specific Absorption Rate (SAR) from handheld and body-mounted devices used next to the ear (frequency range of 300 MHz to 6 GHz)", July 2016
- c) IEC 62209-2, "Procedure to determine the Specific Absorption Rate (SAR) for wireless communication devices used in close proximity to the human body (frequency range of 30 MHz to 6 GHz)", March 2010
- d) KDB 865664, "SAR Measurement Requirements for 100 MHz to 6 GHz"

#### Methods Applied and Interpretation of Parameters:

- NORMx,y,z: Assessed for E-field polarization  $\vartheta = 0$  (f  $\leq 900$  MHz in TEM-cell; f > 1800 MHz: R22 waveguide). NORMx,y,z are only intermediate values, i.e., the uncertainties of NORMx,y,z does not affect the E2-field uncertainty inside TSL (see below ConvF).
- NORM(f)x,y,z = NORMx,y,z * frequency_response (see Frequency Response Chart). This linearization is implemented in DASY4 software versions later than 4.2. The uncertainty of the frequency response is included in the stated uncertainty of ConvF.
- DCPx,y,z: DCP are numerical linearization parameters assessed based on the data of power sweep with CW signal (no uncertainty required). DCP does not depend on frequency nor media.
- PAR: PAR is the Peak to Average Ratio that is not calibrated but determined based on the signal characteristics
- Ax,y,z; Bx,y,z; Cx,y,z; Dx,y,z; VRx,y,z: A, B, C, D are numerical linearization parameters assessed based on the data of power sweep for specific modulation signal. The parameters do not depend on frequency nor media. VR is the maximum calibration range expressed in RMS voltage across the diode.
- ConvF and Boundary Effect Parameters: Assessed in flat phantom using E-field (or Temperature Transfer Standard for f ≤ 800 MHz) and inside waveguide using analytical field distributions based on power measurements for f > 800 MHz. The same setups are used for assessment of the parameters applied for boundary compensation (alpha, depth) of which typical uncertainty values are given. These parameters are used in DASY4 software to improve probe accuracy close to the boundary. The sensitivity in TSL corresponds to NORMx,y,z * ConvF whereby the uncertainty corresponds to that given for ConvF. A frequency dependent ConvF is used in DASY version 4.4 and higher which allows extending the validity from ± 50 MHz to ± 100
- Spherical isotropy (3D deviation from isotropy): in a field of low gradients realized using a flat phantom exposed by a patch antenna.
- Sensor Offset: The sensor offset corresponds to the offset of virtual measurement center from the probe tip (on probe axis). No tolerance required.
- Connector Angle: The angle is assessed using the information gained by determining the NORMx (no uncertainty required).

# Probe EX3DV4

SN:7410

Manufactured: November 24, 2015

Calibrated:

July 20, 2018

Calibrated for DASY/EASY Systems

(Note: non-compatible with DASY2 system!)

### **Basic Calibration Parameters**

	Sensor X	Sensor Y	Sensor Z	Unc (k=2)
Norm (μV/(V/m) ² ) ^A	0.41	0.47	0.43	± 10.1 %
DCP (mV) ^B	93.6	99,2	96.3	

## **Modulation Calibration Parameters**

UID	Communication System Name		Α	В	С	D	VR	Unc ^E
			dB	dB√μV		dB	mV	(k=2)
0	CW	Х	0.0	0,0	1.0	0.00	142.1	±2.5 %
		Υ	0.0	0.0	1.0		157.1	
<u> </u>		Z	0.0	0.0	1.0		143.0	

Note: For details on UID parameters see Appendix.

#### **Sensor Model Parameters**

	C1 fF	C2 fF	α V ⁻¹	T1 ms.V ⁻²	T2 ms.V ⁻¹	T3 ms	T4 V ⁻²	T5 V ⁻¹	Т6
Х	32,22	246.3	37.01	4.015	0.380	5.018	0.000	0.327	1.006
Υ	34.20	252.5	34.94	7.011	0.000	5.034	0.846	0.193	1.003
Z	38.58	298.4	37.77	5.097	0.373	5.059	0.000	0.338	1.011

The reported uncertainty of measurement is stated as the standard uncertainty of measurement multiplied by the coverage factor k=2, which for a normal distribution corresponds to a coverage probability of approximately 95%.

^B Numerical linearization parameter: uncertainty not required.

A The uncertainties of Norm X,Y,Z do not affect the E2-field uncertainty inside TSL (see Pages 5 and 6).

E Uncertainty is determined using the max, deviation from linear response applying rectangular distribution and is expressed for the square of the field value.

### Calibration Parameter Determined in Head Tissue Simulating Media

	<b>.</b>										
f (MHz) ^c	Relative Permittivity ^F	Conductivity (S/m) ^F	ConvF X	ConvF Y	ConvF Z	Alpha ^G	Depth ^G (mm)	Unc (k=2)			
750	41.9	0.89	10.13	10.13	10.13	0.37	0.98	± 12.0 %			
835	41.5	0.90	9.81	9.81	9.81	0.47	0.80	± 12.0 %			
1750	40.1	1.37	8.40	8.40	8.40	0.60	0.80	± 12.0 %			
1900	40.0	1.40	8.16	8.16	8.16	0.56	0.80	± 12.0 %			
2300	39.5	1.67	7.78	7.78	7.78	0.32	0.85	± 12.0 %			
2450	39.2	1.80	7.50	7.50	7.50	0.34	0.84	± 12.0 %			
2600	39.0	1.96	7.24	7.24	7.24	0.32	0.89	± 12.0 %			

^c Frequency validity above 300 MHz of ± 100 MHz only applies for DASY v4.4 and higher (see Page 2), else it is restricted to ± 50 MHz. The uncertainty is the RSS of the ConvF uncertainty at calibration frequency and the uncertainty for the indicated frequency band. Frequency validity below 300 MHz is ± 10, 25, 40, 50 and 70 MHz for ConvF assessments at 30, 64, 128, 150 and 220 MHz respectively. Above 5 GHz frequency validity can be extended to ± 110 MHz.

At frequencies below 2 CHz the contract of the c

F At frequencies below 3 GHz, the validity of tissue parameters ( $\epsilon$  and  $\sigma$ ) can be relaxed to  $\pm$  10% if liquid compensation formula is applied to measured SAR values. At frequencies above 3 GHz, the validity of tissue parameters ( $\epsilon$  and  $\sigma$ ) is restricted to  $\pm$  5%. The uncertainty is the RSS of the ConvF uncertainty for indicated target tissue parameters.

Alpha/Depth are determined during calibration. SPEAG warrants that the remaining deviation due to the boundary effect after compensation is always less than ± 1% for frequencies below 3 GHz and below ± 2% for frequencies between 3-6 GHz at any distance larger than half the probe tip diameter from the boundary.

## Calibration Parameter Determined in Body Tissue Simulating Media

f (MHz) ^C	Relative Permittivity ^F	Conductivity (S/m) F	ConvF X	ConvF Y	ConvF Z	Alpha ^G	Depth ^G (mm)	Unc (k=2)
750	55.5	0.96	9.87	9.87	9.87	0.33	1.02	± 12.0 %
835	55.2	0.97	9.63	9.63	9.63	0.42	0.86	± 12.0 %
1750	53.4	1.49	8.06	8.06	8.06	0.35	0.85	± 12.0 %
1900	53.3	1.52	7.78	7.78	7.78	0.39	0.80	± 12.0 %
2300	52.9	1.81	7.64	7.64	7.64	0.35	0.85	± 12.0 %
2450	52.7	1.95	7.45	7.45	7.45	0.32	0.86	± 12.0 %
2600	52.5	2.16	7.34	7.34	7.34	0.31	0.94	± 12.0 %

^c Frequency validity above 300 MHz of ± 100 MHz only applies for DASY v4.4 and higher (see Page 2), else it is restricted to ± 50 MHz. The uncertainty is the RSS of the ConvF uncertainty at calibration frequency and the uncertainty for the indicated frequency band. Frequency validity below 300 MHz is ± 10, 25, 40, 50 and 70 MHz for ConvF assessments at 30, 64, 128, 150 and 220 MHz respectively. Above 5 GHz frequency validity can be extended to ± 110 MHz.

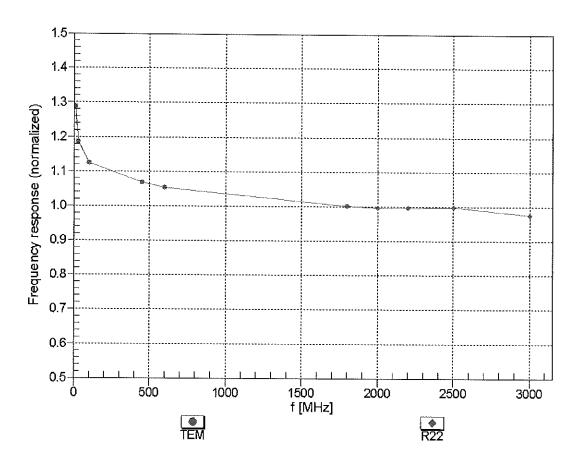
F At frequencies below 3 CHz, the contribute of the co

F At frequencies below 3 GHz, the validity of tissue parameters (ε and σ) can be relaxed to ± 10% if liquid compensation formula is applied to measured SAR values. At frequencies above 3 GHz, the validity of tissue parameters (ε and σ) is restricted to ± 5%. The uncertainty is the RSS of the ConvF uncertainty for indicated target tissue parameters.

the ConvF uncertainty for indicated target tissue parameters.

Alpha/Depth are determined during calibration. SPEAG warrants that the remaining deviation due to the boundary effect after compensation is always less than ± 1% for frequencies below 3 GHz and below ± 2% for frequencies between 3-6 GHz at any distance larger than half the probe tip diameter from the boundary.

# Frequency Response of E-Field (TEM-Cell:ifi110 EXX, Waveguide: R22)

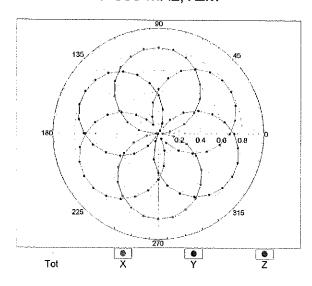


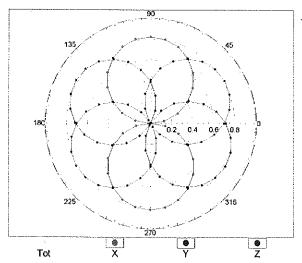
Uncertainty of Frequency Response of E-field: ± 6.3% (k=2)

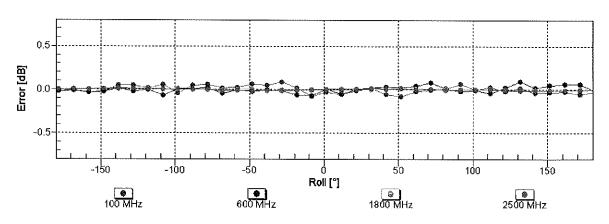
# Receiving Pattern ( $\phi$ ), $\vartheta$ = 0°

f=600 MHz,TEM

f=1800 MHz,R22



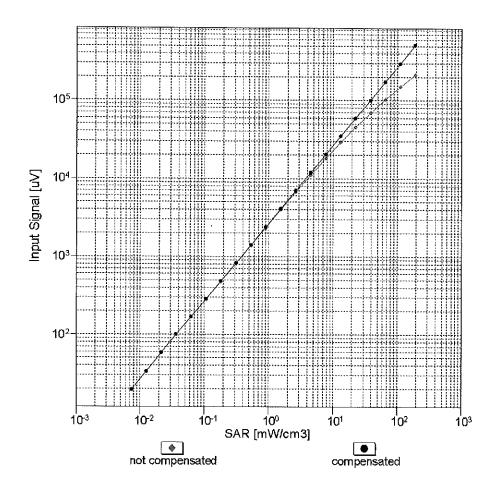


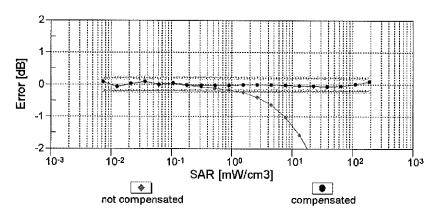


Uncertainty of Axial Isotropy Assessment: ± 0.5% (k=2)

## Dynamic Range f(SAR_{head})

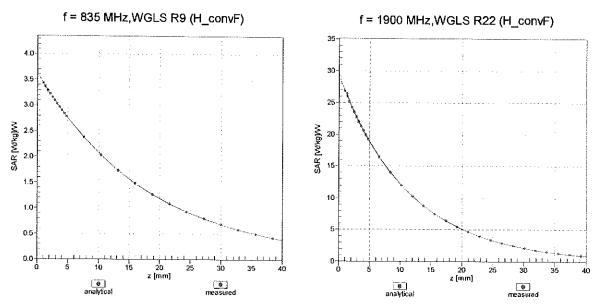
(TEM cell , f_{eval}= 1900 MHz)



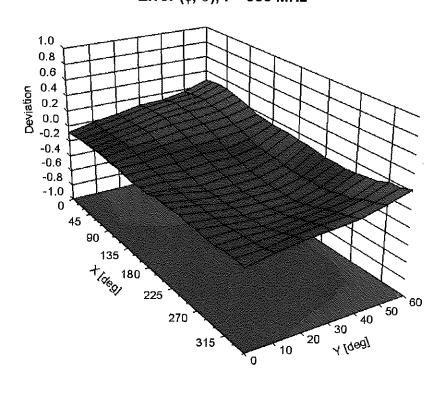



Uncertainty of Linearity Assessment: ± 0.6% (k=2)

## **Conversion Factor Assessment**



**Deviation from Isotropy in Liquid** Error (φ, θ), f = 900 MHz





## **Other Probe Parameters**

Sensor Arrangement	Triangular
Connector Angle (°)	1.8
Mechanical Surface Detection Mode	enabled
Optical Surface Detection Mode	disabled
Probe Overall Length	337 mm
Probe Body Diameter	10 mm
Tip Length	9 mm
Tip Diameter	2.5 mm
Probe Tip to Sensor X Calibration Point	1 mm
Probe Tip to Sensor Y Calibration Point	1 mm
Probe Tip to Sensor Z Calibration Point	1 mm
Recommended Measurement Distance from Surface	1.4 mm

EX3DV4- SN:7410 July 20, 2018

**Appendix: Modulation Calibration Parameters** 

ÜİD	Communication System Name		A dB	B dBõV	С	D dB	VR mV	Max Unc ^E (k=2)
0	CW	X	0.00	0.00	1.00	0.00	142.1	± 2.5 %
		Υ	0.00	0.00	1.00		157.1	
10010		Z	0.00	0.00	1.00		143.0	
10010- CAA	SAR Validation (Square, 100ms, 10ms)	X	1.62	62.34	7.74	10.00	20.0	± 9.6 %
		Υ	1.47	62.51	7.58		20.0	
		Z	1.74	63.23	8.42		20.0	
10011- CAB	UMTS-FDD (WCDMA)	Х	0.82	65.36	13.43	0.00	150.0	± 9.6 %
		Υ	1.01	68.19	15.53		150.0	
10010	IEEE 000 441 MEELO 4 OUL (DOOG 4	Z	0.83	64.89	13.22	0.44	150.0	2.2.24
10012- CAB	IEEE 802.11b WiFi 2.4 GHz (DSSS, 1 Mbps)	Х	1.03	62.67	14.19	0.41	150.0	± 9.6 %
		Y	1.12	63.85	15.21		150.0	
10013-	IEEE 902 44a WEE 2 4 CU - (DOOG	Z	1.03	62.50	14.16	4 40	150.0	1000
CAB	IEEE 802.11g WiFi 2.4 GHz (DSSS- OFDM, 6 Mbps)	X	4.54	66.46	16.76	1.46	150.0	± 9.6 %
		Y	4.63	66.78	17.00		150.0	
10021- DAC	GSM-FDD (TDMA, GMSK)	X	4.66 13.15	66.40 84.51	16.88 17.52	9.39	150.0 50.0	± 9.6 %
<i>07</i> (0		Υ	100.00	105.54	22.55		50.0	
		Ż	100.00	109.08	24.59		50.0	
10023- DAC	GPRS-FDD (TDMA, GMSK, TN 0)	X	7.05	77.63	15.35	9.57	50.0	± 9.6 %
1		Υ	100.00	104.89	22.31		50.0	
		Z	100.00	108.55	24.42		50.0	
10024- DAC	GPRS-FDD (TDMA, GMSK, TN 0-1)	Х	100.00	103.12	20.53	6.56	60.0	± 9.6 %
		Υ	100.00	106.39	21.86		60.0	
		Z	100.00	108,56	23.07		60.0	
10025- DAC	EDGE-FDD (TDMA, 8PSK, TN 0)	Х	3.34	64.62	22.65	12.57	50.0	± 9.6 %
·····		Υ	5.12	80.55	32.48		50.0	
		Z	3.40	65.03	23.22		50.0	
10026- DAC	EDGE-FDD (TDMA, 8PSK, TN 0-1)	X	5.08	79.74	27.91	9.56	60.0	± 9.6 %
		Y	6.12	86.23	31.42		60.0	1
10027-	GPRS-FDD (TDMA, GMSK, TN 0-1-2)	Z X	5.62 100.00	82.16 101.64	29.24 19.06	4.80	60.0 80.0	± 9.6 %
DAC		Υ	100.00	109.60	22.50		90.0	
		Z	100.00	109.60	22.50 22.18	<del>                                     </del>	80.0 80.0	
10028- DAC	GPRS-FDD (TDMA, GMSK, TN 0-1-2-3)	X	100.00	99.62	17.55	3.55	100.0	± 9.6 %
<u> </u>		Y	100.00	115.32	24.21		100.0	
		Ż	100.00	107.61	21.03	***************************************	100.0	
10029- DAC	EDGE-FDD (TDMA, 8PSK, TN 0-1-2)	Х	3.55	72.28	23.51	7.80	80.0	± 9.6 %
		Υ	3.97	75.71	25.59		80.0	
		Z	3.84	73.87	24.49		80.0	
10030- CAA	IEEE 802.15.1 Bluetooth (GFSK, DH1)	Х	2.93	72.58	11.67	5.30	70.0	± 9.6 %
		Υ	100.00	104.73	20.69		70.0	
		Z	100.00	105.98	21.40		70.0	ļ
10031- CAA	IEEE 802.15.1 Bluetooth (GFSK, DH3)	X	0.19	60.00	3,86	1.88	100.0	± 9.6 %
		Y	100.00	108.46	20.17		100.0	
		<u> </u>	0.20	60.00	4.39		100.0	1

10032- CAA	IEEE 802.15.1 Bluetooth (GFSK, DH5)	Х	8.28	60.36	1.45	1.17	100.0	± 9.6 %
		Y	100.00	125.60	25.79		100.0	
		Ż	9.15	64.10	3.12		100.0	
10033- CAA	IEEE 802.15.1 Bluetooth (PI/4-DQPSK, DH1)	Х	3,18	74.95	16.76	5.30	70.0	± 9.6 %
		Υ	16.17	99.83	25.75		70.0	
		Z	6.70	87.29	22.45		70.0	
10034- CAA	IEEE 802.15.1 Bluetooth (PI/4-DQPSK, DH3)	Х	1.10	65.34	10.90	1.88	100.0	± 9.6 %
		Υ	2.67	76.50	16.58		100.0	
40005	IEEE 000 (F 4 D) ( ) ( P)	Z	1.54	69.44	13.90		100.0	
10035- CAA	IEEE 802.15.1 Bluetooth (PI/4-DQPSK, DH5)	Х	0.87	63.89	9.87	1.17	100.0	± 9.6 %
		Y	1.73	72.02	14.58		100.0	
40000	IFFE 000 45 4 Physically (0 PPO(4 PH4)	Z	1.13	66.49	12.17		100.0	
10036- CAA	IEEE 802.15.1 Bluetooth (8-DPSK, DH1)	X	3.74	77.33	17.73	5.30	70.0	± 9.6 %
		Y	34.06	110.90	28.74		70.0	
40007	IEEE 000 ds 4 Plust 11 (0 PPOK Pier	Z	9.80	93.25	24.40	<u></u>	70.0	
10037- CAA	IEEE 802.15.1 Bluetooth (8-DPSK, DH3)	Х	1.04	64.82	10.64	1.88	100.0	± 9.6 %
		Y	2.27	74.65	15.89		100.0	
10020	IEEE 000 45 4 Physical 42 C PROV.	Z	1.43	68.68	13.56		100.0	
10038- CAA	IEEE 802.15.1 Bluetooth (8-DPSK, DH5)	Х	0.88	64.05	10.08	1.17	100.0	± 9.6 %
		Υ	1.75	72.43	14.90		100.0	
40000	ODMANOON (4 DTT DOA)	Z	1.13	66.71	12.40		100.0	
10039- CAB	CDMA2000 (1xRTT, RC1)	Х	0.74	62,99	8.94	0.00	150.0	± 9.6 %
		Υ	1.38	69.75	13.20		150.0	
10010		Z	0.98	64.89	10.73		150.0	
10042- CAB	IS-54 / IS-136 FDD (TDMA/FDM, PI/4- DQPSK, Halfrate)	Х	2,54	68.84	11.04	7.78	50.0	± 9.6 %
		Υ	100.00	102.42	20.46		50.0	
40044	10.04/5/4/5/4/5/4/5/4/5/4/5/4/5/4/5/4/5/4/5	Z	100.00	104.71	21.76	****	50.0	
10044- CAA	IS-91/EIA/TIA-553 FDD (FDMA, FM)	Х	0.06	120.88	5.44	0.00	150.0	± 9.6 %
		Υ	0.00	104.37	4.38		150.0	
40040	DECT (TDD TDM//SDM GTG)	Z	0.08	121.43	6.73		150.0	
10048- CAA	DECT (TDD, TDMA/FDM, GFSK, Full Slot, 24)	Х	4.91	69.00	13.47	13.80	25.0	± 9.6 %
		Y	7.93	75.14	15.14		25.0	
10049-	DEOT /TDD TDMA/EDM OFOX D	Z	10.77	79.26	17.66		25.0	
CAA	DECT (TDD, TDMA/FDM, GFSK, Double Slot, 12)	Х	4.71	71.69	13.37	10.79	40.0	± 9.6 %
		Υ	12,12	82.16	16.51		40.0	
10056-	UMTS-TDD (TD-SCDMA, 1.28 Mcps)	Z	15.08	85.95	18.75		40.0	
CAA	OWITS-TOD (TO-SCOWA, 1.28 Mcps)	X	9.20	83.60	20.05	9.03	50.0	± 9.6 %
		Y	100.00	119.47	30.42		50.0	
10058-	EDGE-FDD (TDMA, 8PSK, TN 0-1-2-3)	Z	26.92	101.32	26.50		50.0	
DAC	EDGE-FDD (TDWA, 6PSK, TN U-1-2-3)	X	2.97	69.27	21.35	6.55	100.0	± 9.6 %
·		Y	3.27	71.77	22.91	· · · · · · · · · · · · · · · · · · ·	100.0	
10059~ CAB	IEEE 802.11b WiFi 2.4 GHz (DSSS, 2 Mbps)	Z X	3:17 1.02	70.45 63.20	22.11 14.50	0.61	100.0 110.0	± 9.6 %
		Υ	1.12	64.64	15.70		440.0	
		ż	1.03	63,16	14.59		110.0	
10060- CAB	IEEE 802.11b WiFi 2.4 GHz (DSSS, 5.5 Mbps)	X	1.55	78.45	19.20	1.30	110.0 110.0	± 9.6 %
	1/	Y	11.63	111.29	30.45		110.0	
		Z	2.11	82.91	21.03			
		-	<u> </u>	ا ت	۵۱.۷۵		110.0	

10061- CAB	IEEE 802.11b WiFi 2.4 GHz (DSSS, 11 Mbps)	X	1.39	70.50	17.86	2.04	110.0	± 9.6 %
		Υ	1.94	76.74	21.24		110.0	
		Z	1.58	72.59	19.16		110.0	
10062- CAC	IEEE 802.11a/h WiFi 5 GHz (OFDM, 6 Mbps)	X	4.34	66.44	16.20	0.49	100.0	± 9.6 %
		Υ	4.45	66.80	16.45		100.0	
		Z	4.46	66.35	16.27		100.0	
10063- CAC	IEEE 802.11a/h WiFi 5 GHz (OFDM, 9 Mbps)	Х	4.35	66.52	16.28	0.72	100.0	± 9.6 %
		Y	4.46	66.88	16.54		100.0	
40004	LEEE COO AA A MUSEUS COLL (OFFILM AS	Z	4.47	66.44	16.36		100.0	
10064- CAC	IEEE 802.11a/h WiFi 5 GHz (OFDM, 12 Mbps)	X	4.58	66.71	16.48	0.86	100.0	± 9.6 %
		Y Y	4.69	67.07	16.73		100.0	
10065-		Z	4.73	66.68	16.59	4.04	100.0	1000
CAC	IEEE 802.11a/h WiFi 5 GHz (OFDM, 18 Mbps)	X	4.45	66.52	16.53	1.21	100.0	± 9.6 %
		Y	4.56	66.89	16.79		100.0	
10066	HEET 900 44 alls MIET 5 OUE (OFDIA 04	Z	4.60	66.53	16.67	4.40	100.0	1000
10066- CAC	IEEE 802.11a/h WiFi 5 GHz (OFDM, 24 Mbps)	X	4.45	66.48	16.65	1.46	100.0	± 9.6 %
		Y	4.56	66.86	16.93		100.0	
10067-	IEEE 000 44-7- WIELE OUT (OEDM 00	Z X	4.61	66.54	16.84	0.04	100.0	1000
CAC	IEEE 802.11a/h WiFi 5 GHz (OFDM, 36 Mbps)		4.73	66.77	17.13	2.04	100.0	± 9.6 %
		Y	4.84	67.12	17.40		100.0	
40000	VEEE 000 44 - % VIIII COLL- (OEDM 40	Z	4.90	66.81	17.33	0.55	100.0	1000
10068- CAC	IEEE 802.11a/h WiFi 5 GHz (OFDM, 48 Mbps)	Х	4.76	66.66	17.29	2.55	100.0	± 9.6 %
		Υ	4.86	67.00	17.55		100.0	
10069- CAC	IEEE 802.11a/h WiFi 5 GHz (OFDM, 54 Mbps)	Z	4.92 4.81	66.73 66.68	17.50 17.46	2.67	100.0	± 9.6 %
OAO	(Nibba)	Y	4.92	67.01	17.74		100.0	
		Ż	5.00	66.78	17.71		100.0	
10071- CAB	IEEE 802.11g WiFi 2.4 GHz (DSSS/OFDM, 9 Mbps)	X	4.62	66.50	17.03	1.99	100.0	± 9.6 %
		Y	4.72	66.82	17.28		100.0	
***************************************		Z	4.75	66.47	17.18		100.0	
10072- CAB	IEEE 802.11g WiFi 2.4 GHz (DSSS/OFDM, 12 Mbps)	Х	4.56	66.67	17.18	2.30	100.0	± 9.6 %
		Υ	4.66	67.03	17.45		100.0	
		Z	4.70	66.70	17.36		100.0	
10073- CAB	IEEE 802.11g WiFi 2.4 GHz (DSSS/OFDM, 18 Mbps)	X	4.61	66.83	17.49	2.83	100.0	± 9.6 %
		Υ	4.71	67.17	17.77		100.0	
		Z	4.75	66.85	17.68	_	100.0	
10074- CAB	IEEE 802.11g WiFi 2.4 GHz (DSSS/OFDM, 24 Mbps)	X	4.62	66.77	17.64	3.30	100.0	± 9.6 %
		Υ	4.70	67.09	17.92		100.0	ļ
		Z	4.74	66.75	17.83		100.0	
10075- CAB	IEEE 802.11g WiFi 2.4 GHz (DSSS/OFDM, 36 Mbps)	X	4.63	66.75	17.86	3.82	90.0	± 9.6 %
		Y	4.71	67.06	18.15	<b></b>	90.0	ļ
105-5	LEEG COO LL COMPTE LA COMPTE	Z	4.76	66.76	18.09		90.0	
10076- CAB	IEEE 802.11g WiFi 2.4 GHz (DSSS/OFDM, 48 Mbps)	X	4.68	66.63	18.04	4.15	90.0	± 9.6 %
		Y	4.74	66.91	18.31		90.0	
		Z	4.79	66.61	18.24	<u> </u>	90.0	
10077- CAB	IEEE 802.11g WiFi 2.4 GHz (DSSS/OFDM, 54 Mbps)	Х	4.71	66.72	18.15	4.30	90.0	± 9.6 %
		Υ	4.77	66.99	18.42		90.0	
		Z	4.82	66.69	18.35		90.0	

10081- CAB	CDMA2000 (1xRTT, RC3)	X	0.41	60.41	6.86	0.00	150.0	± 9.6 %
,		Υ	0.64	64.39	10.26		150.0	
		Z	0.51	61.51	8.28		150.0	
10082- CAB	IS-54 / IS-136 FDD (TDMA/FDM, PI/4- DQPSK, Fullrate)	X	6.37	60.67	1.90	4.77	80,0	± 9.6 %
		Υ	0.58	60.00	3.05		80.0	
		Z	0.60	60.00	3.10		80.0	
10090- DAC	GPRS-FDD (TDMA, GMSK, TN 0-4)	Х	100.00	103.19	20.57	6.56	60.0	±9.6 %
		Y	100.00	106.40	21.88		60.0	
40007	LIMITO EDD (LIODEA)	Z	100.00	108.67	23.14		60.0	
10097- CAB	UMTS-FDD (HSDPA)	X	1.61	66.98	14.45	0.00	150.0	± 9.6 %
		Y	1.83	68.94	15.87		150.0	
10098-	UMTS-FDD (HSUPA, Subtest 2)	Z	1.61	66.33	14.36	0.00	150.0	
CAB	UMTS-FDD (NSOPA, Subtest 2)		1.57	66.91	14.41	0.00	150.0	± 9.6 %
		Y	1.80	68.88	15.85		150.0	
10099-	EDGE-FDD (TDMA, 8PSK, TN 0-4)	Z	1.57	66.26	14.32	0.50	150.0	1000
DAC	LUGET DU (TUWA, OPSK, TN U-4)		5.11	79.85	27.95	9.56	60.0	± 9.6 %
· · · · · · · · · · · · · · · · · · ·		Y	6.18	86.42	31.49		60.0	
10100-	LTE-FDD (SC-FDMA, 100% RB, 20	Z	5.66 2.72	82.29	29.29	0.00	60.0	1.000
CAE	MHz, QPSK)			68.86	15.96	0.00	150.0	± 9.6 %
		Y	2.98	70.42	16.85		150.0	
10101-	LTE-FDD (SC-FDMA, 100% RB, 20	Z	2.77	68.66	15.78	0.00	150.0	
CAE	MHz, 16-QAM)	Х	2.94	66.71	15.42	0.00	150.0	±9.6 %
		Υ	3.09	67.54	15.94		150.0	
40400	1.TE EDD (00 EDM) 1000( ED 00	Z	3.00	66.60	15.35		150.0	
10102- CAE	LTE-FDD (SC-FDMA, 100% RB, 20 MHz, 64-QAM)	Х	3.05	66.78	15.55	0.00	150.0	± 9.6 %
~		Υ	3.19	67.54	16.04		150.0	
40400		Z	3.11	66.65	15.49		150.0	
10103- CAF	LTE-TDD (SC-FDMA, 100% RB, 20 MHz, QPSK)	Х	4.63	72.33	19.10	3.98	65.0	± 9.6 %
		Υ	5.31	74.95	20.40		65.0	
10101		Z	5.01	73.33	19.72		65.0	
10104- CAF	LTE-TDD (SC-FDMA, 100% RB, 20 MHz, 16-QAM)	Х	4.71	70.15	18.78	3.98	65.0	± 9.6 %
		Y	5.12	71.87	19.74		65.0	
40405	LTE TDD (OO EDIM 4000) DD 00	Z	4.99	70.84	19.32		65.0	
10105- CAF	LTE-TDD (SC-FDMA, 100% RB, 20 MHz, 64-QAM)	X	4.62	69.52	18.79	3.98	65.0	± 9.6 %
		Y	4.98	71.08	19.67		65.0	
10108-	LTE EDD (SO EDMA 4000) ED 40	Z	4.89	70.18	19.31		65.0	
CAF	LTE-FDD (SC-FDMA, 100% RB, 10 MHz, QPSK)	X	2.32	68.23	15.74	0.00	150.0	± 9.6 %
		Y	2.56	69.77	16.68		150.0	
10100	LITE EDD (DO ED) (A 4000) ED (A	Z	2.39	67.99	15.57		150.0	
10109- CAF	LTE-FDD (SC-FDMA, 100% RB, 10 MHz, 16-QAM)	Х	2.57	66.62	15.17	0.00	150.0	± 9.6 %
		Υ	2.73	67.56	15.82		150.0	
40440	LTE EDD (OO ED) (A COST = 5	Z	2.64	66.42	15.13		150.0	
10110- CAF	LTE-FDD (SC-FDMA, 100% RB, 5 MHz, QPSK)	X	1.82	67.31	15.00	0.00	150.0	± 9.6 %
		Υ	2.06	69.08	16.19		150.0	
40444		Z	1.89	67.03	14.94		150.0	
10111- CAF	LTE-FDD (SC-FDMA, 100% RB, 5 MHz, 16-QAM)	Х	2.27	67.56	15.11	0.00	150.0	± 9.6 %
		Υ	2.50	68.95	16.11		150.0	
		Z	2.32	67.14	15.12		150.0	

EX3DV4- SN:7410 July 20, 2018

10112- CAF	LTE-FDD (SC-FDMA, 100% RB, 10 MHz, 64-QAM)	X	2.70	66.75	15.29	0.00	150.0	± 9.6 %
	Thin 2, or so this	Υ	2.86	67.62	15.89		150.0	
		Ζ	2.77	66.52	15.24		150.0	
10113- CAF	LTE-FDD (SC-FDMA, 100% RB, 5 MHz, 64-QAM)	Х	2.41	67.80	15.29	0.00	150.0	± 9.6 %
		Υ	2.64	69.12	16.24		150.0	
		Z	2.47	67.38	15.32		150.0	
10114- CAC	IEEE 802.11n (HT Greenfield, 13.5 Mbps, BPSK)	X	4.85	66.91	16.28	0.00	150.0	± 9.6 %
		Υ	4.92	67.20	16.42		150.0	
		Z	4.93	66.80	16.23		150.0	
10115- CAC	IEEE 802.11n (HT Greenfield, 81 Mbps, 16-QAM)	X	5.08	66.97	16.31	0.00	150.0	± 9.6 %
		Y	5.16	67.24	16.44		150.0	
40440	IEEE 000 44 - (UT O S. L.I. 405 MI	Z	5.19	66.91	16.30		150.0	
10116- CAC	IEEE 802.11n (HT Greenfield, 135 Mbps, 64-QAM)	X	4.91	67.06	16.28	0.00	150.0	± 9.6 %
		<u>  Y</u>	5.00	67.37	16.44		150.0	
40147		Z	5.02	67.01	16.26	0.00	150.0	
10117- CAC	IEEE 802.11n (HT Mixed, 13.5 Mbps, BPSK)	X	4.82	66.80	16.24	0.00	150.0	± 9.6 %
		Y	4.91	67.14	16.41		150.0	
10110	IEEE OOO 44 70FM 4 O4 M	Z	4.92	66.75	16.22	0.00	150.0	
10118- CAC	IEEE 802.11n (HT Mixed, 81 Mbps, 16-QAM)	X	5.15	67.18	16.42	0.00	150.0	± 9.6 %
		Y	5.23	67.42	16.54		150.0	
40440	IEEE 000 44. (UTMC 1.405 Mb 04	Z	5.28	67.15	16.43	0.00	150.0	
10119- CAC	IEEE 802.11n (HT Mixed, 135 Mbps, 64-QAM)	×	4.92	67.09	16.30	0.00	150.0	± 9.6 %
		Υ	5,00	67.37	16.45		150.0	
		Z	5.02	67.00	16.27		150.0	
10140- CAE	LTE-FDD (SC-FDMA, 100% RB, 15 MHz, 16-QAM)	X	3.06	66.79	15.45	0.00	150.0	± 9.6 %
		Υ	3.21	67.57	15.95		150.0	
		Z	3.13	66.66	15.40		150.0	. 0.00/
10141- CAE	LTE-FDD (SC-FDMA, 100% RB, 15 MHz, 64-QAM)	X	3.19	67.01	15.68	0.00	150.0	± 9.6 %
		Υ	3.34	67.73	16.14		150.0	
		Z	3.26	66.83	15.61		150.0	
10142- CAE	LTE-FDD (SC-FDMA, 100% RB, 3 MHz, QPSK)	X	1.53	66.71	13.85	0.00	150.0	± 9.6 %
		Υ	1.82	69.13	15.54		150.0	
		Z	1.62	66.60	14.09		150.0	
10143- CAE	LTE-FDD (SC-FDMA, 100% RB, 3 MHz, 16-QAM)	X	1.93	66.97	13.55	0.00	150.0	± 9.6 %
		Y	2.31	69.49	15.29	ļ	150.0	
		Z	2.06	67.05	14.07		150.0	
10144- CAE	LTE-FDD (SC-FDMA, 100% RB, 3 MHz, 64-QAM)	X	1.68	64.38	11.67	0.00	150.0	± 9.6 %
		Υ	1.94	66.13	13.09		150.0	
		Z	1.85	64.82	12,42		150.0	
10145- CAF	LTE-FDD (SC-FDMA, 100% RB, 1.4 MHz, QPSK)	Х	0.61	60.00	6.25	0.00	150.0	± 9.6 %
		Y	0.75	61.41	7.98		150.0	
10146-	LTE-FDD (SC-FDMA, 100% RB, 1.4	X	0.75 0.82	60.75 60.00	7.63 5.83	0.00	150.0 150.0	± 9.6 %
CAF	MHz, 16-QAM)	1		00.07	0.05		450.0	<u> </u>
		Y	0.92	60.25	6.35		150.0	
4044**	LTC EDD (00 ED)(4 400) DD 44	Z	1.12	61.59	7.98	1 000	150.0	1000
10147- CAF	LTE-FDD (SC-FDMA, 100% RB, 1.4 MHz, 64-QAM)	X	0.84	60.00	5.89	0.00	150.0	±9.6 %
		Υ	0.96	60.55	6.61	<b> </b>	150.0	
		Z	1.20	62.21	8.43		150.0	

10149- CAE	LTE-FDD (SC-FDMA, 50% RB, 20 MHz, 16-QAM)	X	2.58	66.69	15.22	0.00	150,0	± 9.6 %
		Υ	2.74	67.63	15.87		150.0	
		Z	2.65	66.49	15.18		150.0	
10150- CAE	LTE-FDD (SC-FDMA, 50% RB, 20 MHz, 64-QAM)	Х	2.71	66.82	15.33	0.00	150.0	±9.6 %
		Υ	2.87	67.69	15.94		150.0	
		Z	2.78	66.58	15.28		150.0	
10151- CAF	LTE-TDD (SC-FDMA, 50% RB, 20 MHz, QPSK)	Х	4.58	74.10	19.83	3.98	65.0	± 9.6 %
		Y	5.45	77.40	21.46		65.0	
		Z	5.00	75.19	20.56		65.0	
10152- CAF	LTE-TDD (SC-FDMA, 50% RB, 20 MHz, 16-QAM)	Х	4.21	69.89	18.16	3.98	65.0	± 9.6 %
		Υ	4.65	71.84	19.30		65.0	
		Z	4.51	70.68	18.85		65.0	
10153- CAF	LTE-TDD (SC-FDMA, 50% RB, 20 MHz, 64-QAM)	Х	4.55	71.06	19.09	3.98	65.0	± 9.6 %
		Υ	5.01	72.96	20.18		65.0	
		Ζ	4.85	71.76	19.74		65.0	
10154- CAF	LTE-FDD (SC-FDMA, 50% RB, 10 MHz, QPSK)	Х	1.85	67.65	15.22	0.00	150.0	± 9.6 %
		Υ	2.10	69.48	16.44		150.0	
		Ζ	1.92	67.37	15.16		150.0	
10155- CAF	LTE-FDD (SC-FDMA, 50% RB, 10 MHz, 16-QAM)	Х	2.27	67.61	15.14	0.00	150.0	± 9.6 %
		Υ	2.50	69.00	16.15		150.0	
		Z	2.33	67.17	15.15		150.0	
10156- CAF	LTE-FDD (SC-FDMA, 50% RB, 5 MHz, QPSK)	Х	1.31	65.90	12.85	0.00	150.0	± 9.6 %
		Υ	1.64	68.88	14.94		150.0	
		Ζ	1.43	66.11	13.38		150.0	
10157- CAF	LTE-FDD (SC-FDMA, 50% RB, 5 MHz, 16-QAM)	Х	1.43	63.96	10.91	0.00	150.0	± 9.6 %
		Y	1.74	66.31	12.74		150.0	
		Z	1.63	64.73	11.94		150.0	
10158- CAF	LTE-FDD (SC-FDMA, 50% RB, 10 MHz, 64-QAM)	Х	2.42	67.89	15.35	0.00	150.0	± 9.6 %
		Υ	2.65	69.22	16.31		150.0	
		Z	2.48	67.46	15.37		150.0	<u> </u>
10159- CAF	LTE-FDD (SC-FDMA, 50% RB, 5 MHz, 64-QAM)	Х	1.49	64.13	11.04	0.00	150.0	± 9.6 %
		Y	1.82	66.66	12.95		150.0	
		Z	1.70	65.00	12.13		150.0	
10160- CAE	LTE-FDD (SC-FDMA, 50% RB, 15 MHz, QPSK)	Х	2.41	67.89	15.65	0.00	150.0	± 9.6 %
		Υ	2.60	69.05	16.44		150.0	
4.6.7		Z	2.48	67.64	15.56		150.0	
10161- CAE	LTE-FDD (SC-FDMA, 50% RB, 15 MHz, 16-QAM)	X	2.59	66.74	15.14	0.00	150.0	± 9.6 %
		Υ	2.76	67.68	15.82		150.0	
		Ζ	2.66	66.50	15.14		150.0	
10162- CAE	LTE-FDD (SC-FDMA, 50% RB, 15 MHz, 64-QAM)	Х	2.70	67.00	15.31	0.00	150.0	± 9.6 %
		Υ	2.87	67.91	15.97		150.0	
		Z	2.77	66.73	15.29		150.0	
10166- CAF	LTE-FDD (SC-FDMA, 50% RB, 1.4 MHz, QPSK)	Х	2.91	67.87	18.41	3.01	150.0	± 9.6 %
JAT		Υ	3.09	68.81	18.75		150.0	
		Ζ	3.17	68.75	19.02		150.0	
			0.11	00110				
10167- CAF	LTE-FDD (SC-FDMA, 50% RB, 1.4 MHz, 16-QAM)	X	3.24	69.92	18.52	3.01	150.0	± 9.6 %
						3.01		± 9.6 %

10168- CAF	LTE-FDD (SC-FDMA, 50% RB, 1.4 MHz, 64-QAM)	Х	3.66	72.66	20.22	3.01	150.0	± 9.6 %
		Υ	4.14	74.51	20.83		150.0	
		Z	4.11	73.91	20.95		150.0	
10169- CAE	LTE-FDD (SC-FDMA, 1 RB, 20 MHz, QPSK)	Х	2.32	65.83	17.44	3.01	150.0	± 9.6 %
		Υ	2.49	67.28	18.07		150.0	
		Z	2.46	66.70	18.14		150.0	
10170- CAE	LTE-FDD (SC-FDMA, 1 RB, 20 MHz, 16-QAM)	X	2.74	70.01	19.35	3.01	150.0	± 9.6 %
		Y	3.21	72.95	20.48		150.0	
10171-	LTE-FDD (SC-FDMA, 1 RB, 20 MHz,	Z	3.00	71.51	20.32 16.58	3.01	150.0	1000
AAE	64-QAM)	Ŷ	2.31	66.53 68.93		3.01	150.0	± 9.6 %
		Z	2.50	67.67	17.60 17.42		150.0 150.0	
10172-	LTE-TDD (SC-FDMA, 1 RB, 20 MHz,	X	2.90	74.23	22.35	6.02	65.0	± 9.6 %
CAF	QPSK)	Ŷ	3.68	79.90	24.98	0.02	65.0	19.0 %
		Z	3.91	80.19	25.56		65.0	
10173	LTE-TDD (SC-FDMA, 1 RB, 20 MHz,	X	3.91	78.79	25.56	6.02	65.0	± 9,6 %
10173- CAF	16-QAM)	Y		89.50	26.38	0.02	65.0	T 2'O 40
		Z	6,85 6.70	89.50	26.38		65.0	
10174-	LTE-TDD (SC-FDMA, 1 RB, 20 MHz,	X	2.90	73.28	19.67	6.02	65.0	± 9.6 %
CAF	64-QAM)	Y	5.51	84.77	24.11	0.02	65.0	1 9.0 %
		Z	4.93	82.66	24.11		65.0	
10175- CAF	LTE-FDD (SC-FDMA, 1 RB, 10 MHz, QPSK)	X	2.30	65.58	17.20	3.01	150.0	± 9.6 %
OAI	- Qi Oily	Y	2.47	67.02	17.83		150.0	
		Z	2.44	66.43	17.89		150.0	
10176- CAF	LTE-FDD (SC-FDMA, 1 RB, 10 MHz, 16-QAM)	X	2.74	70.03	19.36	3.01	150.0	± 9.6 %
O, 11	10 00 1111	Y	3.21	72.97	20.49		150.0	
		Z	3.00	71.53	20.33		150.0	
10177- CAH	LTE-FDD (SC-FDMA, 1 RB, 5 MHz, QPSK)	X	2.31	65.68	17.27	3.01	150.0	± 9.6 %
		Υ	2.48	67.13	17.91		150.0	
		Z	2.45	66.56	17.98		150.0	
10178- CAF	LTE-FDD (SC-FDMA, 1 RB, 5 MHz, 16-QAM)	Х	2.73	69.91	19.28	3.01	150.0	± 9.6 %
		Υ	3.19	72.83	20.41		150.0	
		Z	2.98	71.36	20.23		150.0	
10179- CAF	LTE-FDD (SC-FDMA, 1 RB, 10 MHz, 64-QAM)	Х	2.50	68.14	17.82	3.01	150.0	± 9.6 %
		Υ	2.89	70.84	18.91		150.0	
		Z	2.72	69.48	18.74		150.0	
10180- CAF	LTE-FDD (SC-FDMA, 1 RB, 5 MHz, 64-QAM)	X	2.31	66.50	16.56	3.01	150.0	± 9.6 %
		Y	2.63	68.90	17.57		150.0	
40	1 TT CDD (00 TT)	Z	2.50	67.63	17.39		150.0	1000
10181- CAE	LTE-FDD (SC-FDMA, 1 RB, 15 MHz, QPSK)	Х	2.31	65.67	17.27	3.01	150.0	± 9.6 %
		Y	2.48	67.11	17.90		150.0	
10182-	LTE-FDD (SC-FDMA, 1 RB, 15 MHz,	Z X	2.45 2.73	66.54 69.88	17.97 19.27	3.01	150.0 150.0	± 9.6 %
CAE	16-QAM)	+	2.40	70.04	20.40		150.0	
<b>~</b>		Y	3.19	72.81	20.40	-	150.0	
10183-	LTE-FDD (SC-FDMA, 1 RB, 15 MHz,	Z	2.98 2.31	71.34 66.48	20.21 16.55	3.01	150.0	± 9.6 %
AAD	64-QAM)			_1				
		Y	2.63	68.87	17.56	ļ	150.0	
		Z	2.49	67.61	17.37		150.0	1

10184- CAE	LTE-FDD (SC-FDMA, 1 RB, 3 MHz, QPSK)	X	2.32	65.70	17.29	3.01	150.0	± 9.6 %
		Y	2.49	67.15	17.92	†	150.0	
·······		Z	2.46	66.58	17.99		150.0	
10185- CAE	LTE-FDD (SC-FDMA, 1 RB, 3 MHz, 16-QAM)	Х	2.74	69.95	19.31	3.01	150.0	± 9.6 %
		Υ	3.20	72.88	20.43		150.0	
		Z	2,99	71.41	20.26		150.0	
10186- AAE	LTE-FDD (SC-FDMA, 1 RB, 3 MHz, 64-QAM)	X	2.32	66.53	16.58	3.01	150.0	± 9.6 %
		Υ	2.64	68.94	17.60		150.0	
40407	1. T	Z	2.51	67.67	17.41		150.0	
10187- CAF	LTE-FDD (SC-FDMA, 1 RB, 1.4 MHz, QPSK)	Х	2.33	65.78	17.37	3.01	150.0	± 9.6 %
		Υ	2.50	67.22	18.00		150.0	
10188-	LTE EDD (CO EDM) 4 DD 4 4 MIL	Z	2.47	66.64	18.07		150.0	
CAF	LTE-FDD (SC-FDMA, 1 RB, 1.4 MHz, 16-QAM)	X	2.80	70.47	19.65	3.01	150.0	± 9.6 %
		Y	3.29	73.46	20.79		150.0	
10189-	LTE EDD (CO EDMA 4 DD 4 4 DD	Z	3.07	72.01	20.64		150.0	
AAF	LTE-FDD (SC-FDMA, 1 RB, 1.4 MHz, 64-QAM)	X	2.35	66.85	16.82	3.01	150.0	± 9.6 %
		Y	2.69	69.31	17.86		150.0	
10193-	IEEE 902 44p /HT Consessed A C.S.S.	Z	2.55	68.03	17.68		150.0	
CAC	IEEE 802.11n (HT Greenfield, 6.5 Mbps, BPSK)	X	4.23	66.54	15.90	0.00	150.0	± 9.6 %
		Y	4.33	66.90	16.14		150.0	
10194-	IEEE 902 14n /UT CrossSold 20 Miles	Z	4.32	66.32	15.87		150.0	
CAC	IEEE 802.11n (HT Greenfield, 39 Mbps, 16-QAM)	Х	4.36	66.75	16.04	0.00	150.0	± 9.6 %
		Υ	4.47	67.12	16.27		150.0	
10195-		Z	4.47	66.58	16.01		150.0	
CAC	IEEE 802.11n (HT Greenfield, 65 Mbps, 64-QAM)	Х	4.39	66.76	16.05	0.00	150.0	± 9.6 %
		Υ	4.50	67.13	16.28		150.0	
40400	IEEE 000 (4 (UE)	Z	4.50	66.61	16.03		150.0	
10196- CAC	IEEE 802.11n (HT Mixed, 6.5 Mbps, BPSK)	Х	4.21	66.52	15.87	0.00	150.0	± 9.6 %
		Υ	4.32	66.89	16.12		150.0	
40407	JEEE 000 44 WEAR	Z	4.31	66.33	15.87		150.0	
10197- CAC	IEEE 802.11n (HT Mixed, 39 Mbps, 16-QAM)	Х	4.37	66.75	16.04	0.00	150.0	± 9.6 %
		Υ	4.48	67.12	16.28		150.0	
10100	IEEE 000 44 - (UTAP) 1 05 M	Z	4.48	66.59	16.02		150.0	
10198- CAC	IEEE 802.11n (HT Mixed, 65 Mbps, 64-QAM)	X	4.38	66.75	16.05	0.00	150.0	± 9.6 %
		Y	4.50	67.13	16.28		150.0	
10219-	DEEE 900 440 (UTAN) 1 7 0 5 0	Z	4.50	66.62	16.04		150.0	
CAC CAC	IEEE 802.11n (HT Mixed, 7.2 Mbps, BPSK)	×	<b>4</b> .16	66.56	15.85	0.00	150.0	± 9.6 %
		Υ	4.27	66.93	16.10		150.0	
40000	IEEE 000 44 (UTA)	Z	4.26	66.35	15.83		150.0	***************************************
10220- CAC	IEEE 802.11n (HT Mixed, 43.3 Mbps, 16-QAM)	Х	4.36	66.72	16.03	0.00	150.0	± 9.6 %
		Υ	4.47	67.08	16.26		150.0	
10004	IEEE 000 44 (I)This	Z	4.47	66.56	16.01		150.0	
10221- CAC	IEEE 802.11n (HT Mixed, 72.2 Mbps, 64-QAM)	X	4.40	66.71	16.04	0.00	150.0	± 9.6 %
		Υ	4.51	67.07	16.27		150.0	
40000	IEEE 000 44 (UT)	Ζ	4.51	66.56	16.03		150.0	
10222- CAC	IEEE 802.11n (HT Mixed, 15 Mbps, BPSK)	Х	4.80	66.80	16.23	0.00	150.0	± 9.6 %
		Y	4.88	67.12	16.39		150.0	
		Ζ	4.89	66.72	10.00		100.0	

10223- CAC	IEEE 802.11n (HT Mixed, 90 Mbps, 16-QAM)	X	5.04	66.95	16.32	0.00	150.0	± 9.6 %
		Y	5.14	67.29	16.49		150.0	
		Ż	5.18	66.99	16.36		150.0	
10224- CAC	IEEE 802.11n (HT Mixed, 150 Mbps, 64-QAM)	X	4.84	66.92	16,22	0.00	150.0	± 9.6 %
		Υ	4.92	67.24	16.38		150.0	
		Z	4.93	66.82	16.18		150.0	
10225- CAB	UMTS-FDD (HSPA+)	Х	2.46	65.56	14.20	0.00	150.0	± 9.6 %
		Y	2.62	66.44	14.96		150.0	
		Z	2.55	65.41	14.45		150.0	
10226- CAA	LTE-TDD (SC-FDMA, 1 RB, 1.4 MHz, 16-QAM)	X	4.12	79.74	22.87	6.02	65.0	± 9.6 %
		Y	7.38	90.96	26.97		65.0	
10007	LTE TOD (CO FOMA 4 DD 4 4 MILE	Z	7.19	90.56	27.66	0.00	65.0	
10227- CAA	LTE-TDD (SC-FDMA, 1 RB, 1.4 MHz, 64-QAM)	X	4.10	78.95	21.90	6.02	65.0	± 9.6 %
		<u>  Y</u>	7.43	89.71	25.78		65.0	
10000	LITE TOD (OC SOMA 4 DO 4 4 DO	Z	7.75	90.70	26.99		65.0	
10228- CAA	LTE-TDD (SC-FDMA, 1 RB, 1.4 MHz, QPSK)	X	3.12	75.94	23.15	6.02	65.0	± 9.6 %
		Y	4.06	82.01	25.85		65.0	
40000	LTT TDD (OO EDIM ( DD OAK)	Z	4.25	82.24	26.47		65.0	
10229- CAC	LTE-TDD (SC-FDMA, 1 RB, 3 MHz, 16-QAM)	X	3.94	78,88	22.44	6.02	65.0	± 9.6 %
		<u> </u>	6.91	89.62	26.42		65.0	
10000	LITE TED (OO FEMA ( DE O ) III O	Z	6.76	89.24	27.11		65.0	
10230- CAC	LTE-TDD (SC-FDMA, 1 RB, 3 MHz, 64-QAM)	X	3.89	78.03	21.47	6.02	65.0	± 9.6 %
		Y	6.86	88.27	25.23		65.0	
		Z	7.16	89.19	26.40		65.0	
10231- CAC	LTE-TDD (SC-FDMA, 1 RB, 3 MHz, QPSK)	X	3.03	75.32	22.81	6.02	65.0	± 9.6 %
		Υ	3.92	81.25	25.48		65.0	
		Z	4.10	81.44	26.07		65.0	
10232- CAE	LTE-TDD (SC-FDMA, 1 RB, 5 MHz, 16-QAM)	X	3.94	78.86	22.44	6.02	65.0	± 9.6 %
		Υ	6.89	89.60	26.42		65.0	
		Z	6.74	89.21	27,10		65.0	
10233- CAE	LTE-TDD (SC-FDMA, 1 RB, 5 MHz, 64-QAM)	X	3.88	77.99	21.46	6.02	65.0	± 9.6 %
		Υ	6.83	88.22	25.21		65.0	
		Z	7.13	89.13	26.38		65.0	
10234- CAE	LTE-TDD (SC-FDMA, 1 RB, 5 MHz, QPSK)	X	2.96	74.84	22.48	6.02	65.0	± 9.6 %
		Υ	3,82	80.66	25.12	ļ	65.0	
122==	1	Z	4.00	80.82	25.70		65.0	
10235- CAE	LTE-TDD (SC-FDMA, 1 RB, 10 MHz, 16-QAM)	X	3.94	78.87	22.44	6.02	65.0	± 9.6 %
		Y	6.90	89.63	26.43		65.0	
		Z	6.75	89.23	27.11	ļ	65.0	
10236- CAE	LTE-TDD (SC-FDMA, 1 RB, 10 MHz, 64-QAM)	X	3.92	78.11	21.50	6.02	65.0	± 9.6 %
		Υ	6.93	88.43	25.27		65.0	
10237-	LTE-TDD (SC-FDMA, 1 RB, 10 MHz,	Z X	7.23 3.03	89.34 75.32	26.44 22.81	6.02	65.0 65.0	± 9.6 %
CAE	QPSK)	+.,	2.00	04.07	05.40	<b></b>	<u> </u>	
		Y	3.92	81.27	25,49		65.0	1
40000	LIE IDD/CC EDMA 4 DD 45 MU-	Z	4.10	81.45	26.08	0.00	65.0	1000
10238- CAE	LTE-TDD (SC-FDMA, 1 RB, 15 MHz, 16-QAM)	X	3.93	78.83	22.43	6.02	65.0	± 9.6 %
		Υ	6.87	89.57	26.41		65.0	
		Z	6.72	89.17	27.08		65.0	

10239- CAE	LTE-TDD (SC-FDMA, 1 RB, 15 MHz, 64-QAM)	Х	3.87	77.95	21.45	6.02	65.0	± 9,6 %
		Y	6.80	88.17	25.20		65.0	
		Z	7.10	89.08	26.37		65.0	
10240- CAE	LTE-TDD (SC-FDMA, 1 RB, 15 MHz, QPSK)	Х	3.02	75.30	22.81	6.02	65.0	± 9.6 %
		Υ	3.91	81.25	25.48		65.0	
		Z	4.09	81.42	26.07		65.0	
10241- CAA	LTE-TDD (SC-FDMA, 50% RB, 1.4 MHz, 16-QAM)	Х	5.47	76.60	23.52	6.98	65.0	± 9.6 %
		Y	6.28	79.70	24.95		65.0	
		Z	6.08	77.98	24.56		65.0	
10242- CAA	LTE-TDD (SC-FDMA, 50% RB, 1.4 MHz, 64-QAM)	Х	5.17	75.55	22.99	6.98	65.0	± 9.6 %
		Υ	5.96	78.71	24.47		65.0	
		Ζ	5.82	77.10	24.09		65.0	
10243- CAA	LTE-TDD (SC-FDMA, 50% RB, 1.4 MHz, QPSK)	Х	4.47	72.66	22.57	6.98	65.0	± 9.6 %
		Υ	4.85	74.66	23.64		65.0	
400.1		Z	4.89	73.70	23.43		65.0	
10244- CAC	LTE-TDD (SC-FDMA, 50% RB, 3 MHz, 16-QAM)	Х	2.59	65.60	11.95	3.98	65.0	± 9.6 %
		Υ	3.16	68.30	13.59		65.0	
		Z	3.94	71.58	16.14		65.0	
10245- CAC	LTE-TDD (SC-FDMA, 50% RB, 3 MHz, 64-QAM)	X	2.56	65.23	11.69	3.98	65.0	± 9,6 %
		Υ	3.08	67.71	13.25		65.0	
		Ζ	3.80	70.75	15.70		65.0	
10246- CAC	LTE-TDD (SC-FDMA, 50% RB, 3 MHz, QPSK)	Х	2.30	67.33	13.29	3.98	65.0	± 9.6 %
		Υ	3.40	73.14	16.55		65.0	
		Z	3.20	71.92	16.41		65.0	
10247- CAE	LTE-TDD (SC-FDMA, 50% RB, 5 MHz, 16-QAM)	Х	2,93	67.28	14.07	3.98	65.0	± 9.6 %
		Υ	3.57	70.51	16.14	***************************************	65.0	
		Z	3.50	69.72	16.15	***************************************	65.0	
10248- CAE	LTE-TDD (SC-FDMA, 50% RB, 5 MHz, 64-QAM)	Х	2.93	66.83	13.84	3.98	65.0	± 9.6 %
		Υ	3.51	69.74	15.76		65.0	
		Z	3,49	69.17	15.87		65.0	
10249- CAE	LTE-TDD (SC-FDMA, 50% RB, 5 MHz, QPSK)	Х	3.40	72.89	17.31	3.98	65.0	± 9.6 %
		Υ	5.05	79.62	20.60		65.0	
		Ζ	4.35	76.73	19.72		65.0	
10250- CAE	LTE-TDD (SC-FDMA, 50% RB, 10 MHz, 16-QAM)	Х	4.07	71.77	18.68	3.98	65.0	± 9.6 %
		Υ	4.65	74.35	20.17		65.0	
40054	LITE TOP (00 To 10	Z	4,43	72.91	19.73		65.0	
10251- CAE	LTE-TDD (SC-FDMA, 50% RB, 10 MHz, 64-QAM)	Х	3.86	69.66	17.25	3.98	65.0	± 9.6 %
		Υ	4.37	71.98	18.68		65.0	
400=0		Ζ	4.24	70.85	18.35		65.0	
10252- CAE	LTE-TDD (SC-FDMA, 50% RB, 10 MHz, QPSK)	Х	4.28	75.56	20.13	3.98	65.0	±9.6 %
		Y	5.50	80.28	22.41		65.0	
40050	LTE TOD (OO TO)	Ζ	4.84	77.34	21,32		65.0	
10253- CAE	LTE-TDD (SC-FDMA, 50% RB, 15 MHz, 16-QAM)	Х	4.17	69.62	17.88	3,98	65.0	±9.6 %
		Υ	4.59	71.50	19.03		65.0	
40054	LTE TER (OO TEXT	Ζ	4.46	70.34	18.61		65.0	
10254- CAE	LTE-TDD (SC-FDMA, 50% RB, 15 MHz, 64-QAM)	Х	4.46	70.60	18.66	3.98	65.0	± 9.6 %
		Υ	4.90	72.45	19.77		65.0	
	1	Z	4.75	71.28	19.37		65.0	

EX3DV4-- SN:7410 July 20, 2018

10255- CAE	LTE-TDD (SC-FDMA, 50% RB, 15 MHz, QPSK)	Х	4.40	73.51	19.69	3.98	65.0	± 9.6 %
	1	Y	5.16	76.59	21.27		65.0	
		Ż	4.77	74.49	20.43		65.0	
10256- CAA	LTE-TDD (SC-FDMA, 100% RB, 1.4 MHz, 16-QAM)	Х	1.88	62.21	8.80	3.98	65.0	± 9.6 %
		Y	2.16	63.72	9.95		65.0	
		Z	2.68	66.18	12.27		65.0	
10257- CAA	LTE-TDD (SC-FDMA, 100% RB, 1.4 MHz, 64-QAM)	Х	1.87	61.92	8.53	3.98	65.0	± 9.6 %
		Υ	2.13	63.28	9.61		65.0	
		Z	2.60	65.47	11.78		65.0	
10258- CAA	LTE-TDD (SC-FDMA, 100% RB, 1.4 MHz, QPSK)	Х	1.63	62.98	9.76	3.98	65.0	± 9.6 %
***************************************		Y	2.11	66.24	12.11		65.0	
		Z	2.20	66.42	12.68		65.0	
10259- CAC	LTE-TDD (SC-FDMA, 100% RB, 3 MHz, 16-QAM)	X	3.37	69.09	15.81	3.98	65.0	± 9.6 %
		Υ	4.03	72.21	17.73		65.0	
		Z	3.88	71.08	17.53		65.0	
10260- CAC	LTE-TDD (SC-FDMA, 100% RB, 3 MHz, 64-QAM)	X	3.41	68.89	15.70	3.98	65.0	± 9.6 %
		Y	4.05	71.86	17.55		65.0	
10001		Z	3.92	70.83	17.40		65.0	
10261- CAC	LTE-TDD (SC-FDMA, 100% RB, 3 MHz, QPSK)	X	3.65	73.54	18.24	3.98	65.0	± 9.6 %
		Y	4.99	79.08	21.01		65.0	
10000		Z	4.36	76.25	20.08		65.0	
10262- CAE	LTE-TDD (SC-FDMA, 100% RB, 5 MHz, 16-QAM)	Х	4.05	71.68	18.62	3.98	65.0	± 9.6 %
		Υ	4.63	74.27	20.11		65.0	
		Z	4.42	72.84	19.67		65.0	
10263- CAE	LTE-TDD (SC-FDMA, 100% RB, 5 MHz, 64-QAM)	Х	3.85	69.65	17.25	3.98	65.0	± 9.6 %
		Y	4.36	71.96	18.67		65.0	
***************************************		Z	4.23	70.83	18.35		65.0	
10264- CAE	LTE-TDD (SC-FDMA, 100% RB, 5 MHz, QPSK)	X	4.23	75.35	20.01	3.98	65.0	± 9.6 %
		Y	5.43	80.04	22.29		65.0	
		Z	4.79	77.13	21.21		65.0	
10265- CAE	LTE-TDD (SC-FDMA, 100% RB, 10 MHz, 16-QAM)	Х	4.21	69.90	18.16	3.98	65.0	± 9.6 %
		Υ	4.65	71.84	19.30		65.0	
		Z	4.51	70.68	18.86		65.0	
10266- CAE	LTE-TDD (SC-FDMA, 100% RB, 10 MHz, 64-QAM)	X	4.55	71.05	19.08	3.98	65.0	± 9.6 %
		Y	5.00	72.95	20.16		65.0	
1000-		Z	4.85	71.75	19.72		65.0	1000
10267- CAE	LTE-TDD (SC-FDMA, 100% RB, 10 MHz, QPSK)	Х	4.57	74.06	19.81	3.98	65.0	± 9.6 %
		Υ	5.43	77.35	21.43		65.0	
		Z	4.99	75.14	20.54		65.0	1
10268- CAE	LTE-TDD (SC-FDMA, 100% RB, 15 MHz, 16-QAM)	X	4.89	70.28	18.92	3.98	65.0	± 9.6 %
		Y	5.29	71.90	19.82		65.0	
1		Z	5.16	70.86	19.41	<u> </u>	65.0	1
10269- CAE	LTE-TDD (SC-FDMA, 100% RB, 15 MHz, 64-QAM)	Х	4.93	70.03	18.82	3.98	65.0	± 9.6 %
		Υ	5.31	71.54	19.69		65.0	
		Z	5.18	70.53	19.29		65.0	
10270- CAE	LTE-TDD (SC-FDMA, 100% RB, 15 MHz, QPSK)	X	4.82	72.26	19.25	3.98	65.0	± 9.6 %
		Y	5.40	74.50	20.39		65.0	
		Z	5.12	72.93	19.74		65.0	

10274- CAB	UMTS-FDD (HSUPA, Subtest 5, 3GPP Rel8.10)	Х	2.30	66.08	14.21	0.00	150.0	± 9.6 %
		Y	2.48	67,13	15.07		150.0	
		Z	2.37	65.78	14.35		150.0	
10275- CAB	UMTS-FDD (HSUPA, Subtest 5, 3GPP Rel8.4)	X	1.33	66.42	14.09	0.00	150.0	± 9.6 %
		Υ	1.55	68.66	15.67		150.0	
		Z	1.35	65.99	13.99		150.0	
10277- CAA	PHS (QPSK)	X	1.44	58.96	4.35	9.03	50.0	± 9.6 %
		Υ	1.29	58.94	4.16		50.0	
40070		Z	1.60	59.77	5.29		50.0	
10278- CAA	PHS (QPSK, BW 884MHz, Rolloff 0.5)	Х	2.42	63.55	9.32	9.03	50.0	± 9.6 %
		Υ	2.50	65.00	10.23		50.0	
40070	PUO (ODOK DIM OO MILL D. II. KO OO)	Z	3.00	66.61	11.73		50.0	
10279- CAA	PHS (QPSK, BW 884MHz, Rolloff 0.38)	X	2.47	63.72	9.48	9.03	50.0	± 9.6 %
		Υ	2.58	65.28	10.45		50.0	
10000	CDMA2000 BOX COSE 5 25	Z	3.09	66.89	11.94		50.0	
10290- AAB	CDMA2000, RC1, SO55, Full Rate	X	0.64	61.56	7.87	0.00	150.0	± 9.6 %
		Y	0.98	65.79	11.09		150.0	
10291-	CDM40000 DOS COSE E II D 4	Z	0.84	63.19	9.57		150.0	
AAB	CDMA2000, RC3, SO55, Full Rate	X	0.41	60.33	6.79	0.00	150.0	± 9.6 %
		Y	0.62	64.18	10.12		150.0	
10292-	CDM42000 DC2 CO20 F. # D-4	Z	0.50	61.40	8.20		150.0	
AAB	CDMA2000, RC3, SO32, Full Rate	Х	0.46	61.89	7.99	0.00	150.0	± 9.6 %
		Υ	1.01	70.37	13.40		150.0	
40000		Z	0.57	63.19	9.51		150.0	
10293- AAB	CDMA2000, RC3, SO3, Full Rate	Х	0.64	65.03	10.07	0.00	150.0	± 9.6 %
		Υ	4.97	89.66	20.54		150.0	
40000	CDM40000 DQ4 CQ0 WOW	Ζ	0.76	66.38	11.57		150.0	
10295- AAB	CDMA2000, RC1, SO3, 1/8th Rate 25 fr.	Х	14.73	88.54	22.30	9.03	50.0	± 9.6 %
		Υ	21.95	97.75	26.07		50.0	
40007		Z	14.97	91.80	24.79		50.0	
10297- AAD	LTE-FDD (SC-FDMA, 50% RB, 20 MHz, QPSK)	X	2.34	68.34	15.82	0.00	150.0	±9.6 %
		<u> </u>	2.58	69.89	16.76		150.0	
10298-	LTC CDD (OO CDAM, COO) CDD O MI		2.40	68.08	15.64		150.0	
AAD	LTE-FDD (SC-FDMA, 50% RB, 3 MHz, QPSK)	X	0.86	62.29	9.16	0.00	150.0	± 9.6 %
·		Y	1.16	65.45	11.69		150.0	
10299-	LITE EDD (SO EDMA FOR DD CAN)	Z	1.05	63.56	10.60		150.0	
AAD	LTE-FDD (SC-FDMA, 50% RB, 3 MHz, 16-QAM)	Х	1.14	61.76	8.21	0.00	150.0	± 9.6 %
		Y	1.41	63.51	9.50		150.0	
10300-	LTE EDD (OC EDMA FOR DD CAN)	Z	1.73	65.72	11.49		150.0	
AAD	LTE-FDD (SC-FDMA, 50% RB, 3 MHz, 64-QAM)	Х	0.97	60.07	6.55	0.00	150.0	±9.6 %
	<del> </del>	Y	1.14	61.11	7.49		150.0	
10301- AAA	IEEE 802.16e WIMAX (29:18, 5ms, 10MHz, QPSK, PUSC)	Z X	1.33 4.13	62.21 64.55	8.89 16.56	4.17	150.0 50.0	± 9.6 %
· · · · · · · · · · · · · · · · ·	75	Y	4.26	65.00	16.07		E0.0	
		Z	4.20	64.86	16.97 16.90	·	50.0	
10302-	IEEE 802.16e WIMAX (29:18, 5ms,	X	4.66	65.38	17.39	4.06	50.0	+0.6%
AAA	10MHz, QPSK, PUSC, 3 CTRL symbols)					4.96	50.0	±9.6 %
<del></del>		Y	4.76	65.70	17.72		50.0	
		Ζ	4.88	65.46	17.59		50.0	

EX3DV4- SN:7410 July 20, 2018

10303-	IEEE 802.16e WiMAX (31:15, 5ms,	T V T	A AE	65.06	47.40	4.00	E0.0	1000
AAA	10MHz, 64QAM, PUSC)	X	4.45	65.36	17.40	4.96	50.0	± 9.6 %
		Υ	4.51	65.30	17.48		50.0	
		Z	4.62	65.06	17.37		50.0	
10304- AAA	IEEE 802.16e WIMAX (29:18, 5ms, 10MHz, 64QAM, PUSC)	Х	4.25	64.98	16.73	4.17	50.0	±9.6 %
		Υ	4.36	65.33	17.07		50.0	
		Z	4.45	64.98	16.90		50.0	
10305- AAA	IEEE 802.16e WIMAX (31:15, 10ms, 10MHz, 64QAM, PUSC, 15 symbols)	Х	3.81	66.28	17.81	6.02	35.0	± 9.6 %
		Y	3.76	65.91	18.03	**	35.0	
10306- AAA	IEEE 802.16e WiMAX (29:18, 10ms, 10MHz, 64QAM, PUSC, 18 symbols)	Z X	4.04 4.18	66.66 65.73	18.48 17.92	6.02	35.0 35.0	± 9.6 %
////	TOWITZ, 04QAM, POSC, 16 Symbols)	Y	4.17	65.55	18.11		35.0	
		Ż	4.39	65.94	18.38		35.0	
10307- AAA	IEEE 802.16e WIMAX (29:18, 10ms, 10MHz, QPSK, PUSC, 18 symbols)	X	4.05	65.69	17.78	6.02	35.0	± 9.6 %
		Y	4.04	65.48	17.96		35.0	
		Ζ	4.27	65.96	18.27		35.0	
10308- AAA	IEEE 802.16e WIMAX (29:18, 10ms, 10MHz, 16QAM, PUSC)	Х	4.03	65.87	17.91	6.02	35.0	± 9.6 %
		Υ	4.01	65.64	18.09		35.0	
		Z	4.25	66.15	18.40		35.0	
10309- AAA	IEEE 802.16e WIMAX (29:18, 10ms, 10MHz, 16QAM, AMC 2x3, 18 symbols)	X	4.18	65.77	18.00	6.02	35.0	± 9.6 %
		Y	4.19	65.61	18.20		35.0	
40040	IEEE 000 40- MEMAY (00-40, 40	Z	4.42	66.06	18.49	0.00	35.0	. 0 0 0/
10310- AAA	IEEE 802.16e WiMAX (29:18, 10ms, 10MHz, QPSK, AMC 2x3, 18 symbols)	X	4.13	65.78	17.90	6.02	35.0	± 9.6 %
		Y	4.12	65.57	18.08		35.0	
10311- AAD	LTE-FDD (SC-FDMA, 100% RB, 15 MHz, QPSK)	Z X	4.34 2.69	65.98 67.62	18.35 15.56	0.00	35.0 150.0	± 9.6 %
יייי	WHIZ, GESK)	Y	2.94	69.08	16.39		150.0	
		ż	2.75	67.40	15.38		150.0	
10313- AAA	IDEN 1:3	X	1.80	67.21	13.40	6.99	70.0	± 9.6 %
		Υ	2.78	73.35	16.36		70.0	
		Z	2.09	69.09	14.51		70.0	
10314- AAA	IDEN 1:6	X	3.26	75.39	19.57	10.00	30.0	± 9.6 %
		Υ	5.56	85.97	24.05		30.0	
10315- AAB	IEEE 802.11b WiFi 2.4 GHz (DSSS, 1 Mbps, 96pc duty cycle)	X	4.04 0.96	79.23 62.72	21.39 14.16	0.17	30.0 150.0	± 9.6 %
770	wides, sope duty cycle)	Y	1.05 0.96	63.94 62.45	15.22 14.04		150.0 150.0	
10316- AAB	IEEE 802.11g WiFi 2.4 GHz (ERP- OFDM, 6 Mbps, 96pc duty cycle)	X	4.24	66.42	15.96	0.17	150.0	± 9.6 %
		Y	4.35	66.80	16.22		150.0	
		Z	4.36	66.32	16.01		150.0	
10317- AAC	IEEE 802.11a WiFi 5 GHz (OFDM, 6 Mbps, 96pc duty cycle)	Х	4.24	66.42	15.96	0.17	150.0	± 9.6 %
		Υ	4.35	66.80	16.22		150.0	
10400-	IEEE 802.11ac WiFi (20MHz, 64-QAM,	Z X	4.36 4.31	66.32 66.71	16.01 15.99	0.00	150.0 150.0	± 9.6 %
AAD	99pc duty cycle)	Y	A 40	67.44	16.04		150.0	
		Z	4.43 4.43	67.11 66.60	16.24 15.99		150.0 150.0	
10401- AAD	IEEE 802.11ac WiFi (40MHz, 64-QAM, 99pc duty cycle)	X	4.98	66.52	16.05	0.00	150.0	±9.6 %
	5500 440, 03010)	Y	5.08	66.87	16.24		150.0	
		Z	5.16	66.70	16.18	<b> </b>	150.0	

10402- AAD	IEEE 802.11ac WiFi (80MHz, 64-QAM, 99pc duty cycle)	Х	5.36	67.14	16.28	0.00	150.0	± 9.6 %
		Υ	5.44	67.45	16.42		150.0	
		Z	5.45	67.07	16.25		150.0	
10403- AAB	CDMA2000 (1xEV-DO, Rev. 0)	Х	0.64	61.56	7.87	0.00	115.0	± 9.6 %
		Υ	0.98	65.79	11.09		115.0	
		Z	0.84	63.19	9.57		115.0	
10404- AAB	CDMA2000 (1xEV-DO, Rev. A)	Х	0.64	61.56	7.87	0.00	115.0	± 9.6 %
		Υ	0.98	65.79	11.09		115.0	
40400	OD1110000 D00 0000 0010 T II	Z	0.84	63.19	9.57		115.0	
10406- AAB	CDMA2000, RC3, SO32, SCH0, Full Rate	Х	100.00	119.53	28.08	0.00	100.0	± 9.6 %
		Y	100.00	115.68	26.57		100.0	
10410-	LTC TDD (SC EDMA 4 DD 40 ML)	Z	100.00	126.19	31.47		100.0	
AAE	LTE-TDD (SC-FDMA, 1 RB, 10 MHz, QPSK, UL Subframe=2,3,4,7,8,9, Subframe Conf=4)	X	2.86	79.80	18.70	3,23	80.0	± 9.6 %
		Y	25.09	107.33	26,44		80.0	
10		Z	100.00	133.23	34.42		80.0	
10415- AAA	IEEE 802.11b WiFi 2.4 GHz (DSSS, 1 Mbps, 99pc duty cycle)	Х	0.92	62.32	13.80	0.00	150.0	± 9.6 %
		Υ	1.00	63.42	14.80		150.0	
40440		Z	0.91	61.96	13.60		150.0	
10416- AAA	IEEE 802.11g WiFi 2.4 GHz (ERP- OFDM, 6 Mbps, 99pc duty cycle)	X	4.22	66.50	15.96	0.00	150.0	± 9.6 %
		Υ	4.32	66.87	16.21		150.0	
40447		Z	4.32	66.33	15.95		150.0	
10417- AAB	IEEE 802.11a/h WiFi 5 GHz (OFDM, 6 Mbps, 99pc duty cycle)	Х	4.22	66.50	15.96	0.00	150.0	± 9.6 %
		Υ	4.32	66.87	16.21		150.0	
10418-		Z	4.32	66.33	15.95		150.0	· · · · · · · · · · · · · · · · · · ·
AAA	IEEE 802.11g WiFi 2.4 GHz (DSSS- OFDM, 6 Mbps, 99pc duty cycle, Long preambule)	X	4.21	66.71	16.02	0.00	150.0	± 9.6 %
		Υ	4.32	67.09	16.27		150.0	
		Z	4.31	66.51	15.99		150.0	
10419- AAA	IEEE 802.11g WiFi 2.4 GHz (DSSS- OFDM, 6 Mbps, 99pc duty cycle, Short preambule)	X	4.23	66.64	16.01	0.00	150.0	± 9.6 %
		Υ	4.34	67.01	16.25		150.0	
		Z	4.33	66.45	15.98	· · · · · · · · · · · · · · · · · · ·	150.0	
10422- AAB	IEEE 802.11n (HT Greenfield, 7.2 Mbps, BPSK)	X	4.33	66.62	16.03	0.00	150.0	± 9.6 %
		Υ	4.44	66.98	16.26		150.0	
40400	LEEE 000 44. 200 0	Z	4.44	66.45	16.00		150.0	
10423- AAB	IEEE 802.11n (HT Greenfield, 43.3 Mbps, 16-QAM)	Х	4.45	66.86	16.11	0.00	150.0	± 9.6 %
		Y	4.56	67.23	16.34		150.0	
10424-	JEEE 900 145 /UT 0 5-11 70 0	Z	4.57	66.72	16.10		150.0	
AAB	IEEE 802.11n (HT Greenfield, 72.2 Mbps, 64-QAM)	X	4.38	66.81	16.08	0.00	150.0	± 9.6 %
		Y	4.50	67.18	16.32		150.0	
10425- AAB	IEEE 802.11n (HT Greenfield, 15 Mbps, BPSK)	Z X	4.50 5.03	66.66 67.03	16.07 16.34	0.00	150.0 150.0	± 9.6 %
	1	Y	5.11	67.32	16.49		150.0	
		Z	5.14	66.98	16.33		150.0	
10426-	IEEE 802.11n (HT Greenfield, 90 Mbps,	X	5.06	67.16	16.40	0.00	150.0 150.0	+060/
AAB	16-QAM)	Ŷ	5.13			0.00		± 9.6 %
		Z	5.13	67.40	16.52		150.0	
	1		0.17	67.10	16.39		150.0	

10427-	LEEE 902 445 (UT CrossFeld 450 Mbs.	1 1/	E 0.4	00.04	T 40 05	0.00	T 4500	
AAB	IEEE 802.11n (HT Greenfield, 150 Mbps, 64-QAM)	X	5.01	66.91	16.27	0.00	150.0	± 9.6 %
		Y Z	5.09 5.13	67.19 66.90	16.41 16.28		150.0 150.0	
10430- AAC	LTE-FDD (OFDMA, 5 MHz, E-TM 3.1)	X	4.07	72.07	17.91	0.00	150.0	± 9.6 %
		Y	4.24	72.56	18.40		150.0	***************************************
		Z	4.04	71.02	17.78		150,0	
10431- AAC	LTE-FDD (OFDMA, 10 MHz, E-TM 3.1)	Х	3.79	66.99	15.69	0.00	150.0	± 9.6 %
		Υ	3.94	67.49	16.09		150.0	
10432- AAC	LTE-FDD (OFDMA, 15 MHz, E-TM 3.1)	X	3.92 4.13	66.79 66.89	15.76 15.96	0.00	150.0 150.0	± 9.6 %
		Y	4.26	67.30	16.25		150.0	
		Z	4.25	66.71	15.96		150.0	
10433- AAC	LTE-FDD (OFDMA, 20 MHz, E-TM 3.1)	Х	4.40	66.85	16.11	0.00	150.0	± 9.6 %
		Υ	4.51	67.22	16.34		150.0	
40404		Z	4.51	66.70	16.09		150.0	
10434- AAA	W-CDMA (BS Test Model 1, 64 DPCH)	X	4.05	72.38	17.35	0.00	150.0	± 9.6 %
		Y	4.37	73.48	18.19	<u> </u>	150.0	
10435-	LTE-TDD (SC-FDMA, 1 RB, 20 MHz,	Z	4.07 2.72	71.60 79.05	17.46 18.38	3.23	150.0 80.0	± 9.6 %
AAE	QPSK, UL Subframe=2,3,4,7,8,9)	^ Y	21.44	105.07	25.81	3.23	80.0	± 9.0 %
•		Z	100.00	132.91	34.27		80.0	
10447- AAC	LTE-FDD (OFDMA, 5 MHz, E-TM 3.1, Clipping 44%)	X	2.96	66.34	14.12	0.00	150.0	± 9.6 %
		Υ	3,18	67.31	14.92		150.0	
		Z	3.13	66.39	14.53		150.0	
10448- AAC	LTE-FDD (OFDMA, 10 MHz, E-TM 3.1, Clippin 44%)	Х	3.67	66.79	15.57	0.00	150.0	± 9.6 %
		Υ	3.81	67.30	15.97		150.0	
40440		Z	3.78	66.58	15.62		150.0	
10449- AAC	LTE-FDD (OFDMA, 15 MHz, E-TM 3.1, Cliping 44%)	X	3.98	66.71	15.86	0.00	150.0	± 9.6 %
		Y	4.10	67.14	16.16		150.0	
10450- AAC	LTE-FDD (OFDMA, 20 MHz, E-TM 3.1, Clipping 44%)	X	4.09 4.21	66.52 66.62	15.85 15.96	0.00	150.0 150.0	± 9.6 %
		Y	4.32	67.01	16.21	<u> </u>	150.0	
		Z	4.30	66,46	15.93		150.0	
10451- AAA	W-CDMA (BS Test Model 1, 64 DPCH, Clipping 44%)	X	2.70	65.75	13.11	0.00	150.0	± 9.6 %
		Y	2.96	67.00	14.12		150.0	
40.450		Z	2.94	66.14	13.79		150.0	
10456- AAB	IEEE 802.11ac WiFi (160MHz, 64-QAM, 99pc duty cycle)	X	5.99	67.61	16.55	0.00	150.0	± 9.6 %
		Y	6.02	67.80	16.61		150.0	
10457-	UMTS-FDD (DC-HSDPA)	Z	6.11 3.61	67.72	16.61	0.00	150.0 150.0	4060/
AAA	บพาจะคมม (มดะกรมหล)	Y	3.69	65.32 65.64	15.70 15.94	0.00	150.0	± 9.6 %
		Z	3.65	65.04	15.66	1	150.0	
10458- AAA	CDMA2000 (1xEV-DO, Rev. B, 2 carriers)	X	3.19	69.07	15.08	0.00	150.0	± 9.6 %
		Υ	3.69	71.30	16.62		150.0	
		Z	3.53	69.92	16.16		150.0	
10459- AAA	CDMA2000 (1xEV-DO, Rev. B, 3 carriers)	Х	4.69	69.03	17.48	0.00	150.0	± 9.6 %
		Υ	4.79	69.11	17.75		150.0	
		Z	4.84	68.73	17.83		150.0	<u></u>

10460- AAA	UMTS-FDD (WCDMA, AMR)	X	0.72	66.02	14.12	0.00	150.0	± 9.6 %
		Υ	0.91	69.57	16.66		150.0	
		Z	0.71	65.26	13.72		150.0	
10461- AAA	LTE-TDD (SC-FDMA, 1 RB, 1.4 MHz, QPSK, UL Subframe=2,3,4,7,8,9)	X	1.93	75.92	18.31	3.29	80.0	±9.6%
		Υ	6.83	93.43	24.06		80,0	
		Z	100.00	137.66	36.58		80.0	
10462- AAA	LTE-TDD (SC-FDMA, 1 RB, 1.4 MHz, 16-QAM, UL Subframe=2,3,4,7,8,9)	Х	0.63	60.00	7.27	3.23	80.0	± 9.6 %
·		Υ	0.63	60.00	7.19		80.0	
10.00		Z	1.15	65.31	10.99		80.0	
10463- AAA	LTE-TDD (SC-FDMA, 1 RB, 1.4 MHz, 64-QAM, UL Subframe=2,3,4,7,8,9)	Х	0.65	60.00	6.55	3.23	80.0	± 9.6 %
***************************************		Y	0.66	60.00	6.45		80.0	
40404	LTE TOD (OG FDM) 4 DD G MIL	Z	0.67	60.00	7.76		80.0	
10464- AAB	LTE-TDD (SC-FDMA, 1 RB, 3 MHz, QPSK, UL Subframe=2,3,4,7,8,9)	X	1.38	71.32	15.83	3.23	80.0	± 9.6 %
		Y	4.54	86.66	21.20		80.0	
10465	LTC TDD (CO CDAMA 4 DD CAMA 4	Z	100.00	134.26	34.80		80.0	
10465- AAB	LTE-TDD (SC-FDMA, 1 RB, 3 MHz, 16- QAM, UL Subframe=2,3,4,7,8,9)	X	0.63	60.00	7.20	3.23	80.0	± 9.6 %
		Y	0.63	60.00	7.11		80.0	
40400	LTE TOD (OC TOM 4 DD CAM)	Z	0.94	63.37	10.05		80.0	
10466- AAB	LTE-TDD (SC-FDMA, 1 RB, 3 MHz, 64- QAM, UL Subframe=2,3,4,7,8,9)	Х	0.65	60.00	6.50	3.23	80.0	±9.6 %
		Y	0.66	60.00	6.41		80.0	
10467-	LTE TOD (CC CDMA 4 DD 5 MH-	Z	0.68	60.00	7.70		80.0	
AAD	LTE-TDD (SC-FDMA, 1 RB, 5 MHz, QPSK, UL Subframe=2,3,4,7,8,9)	Х	1.47	72.19	16.22	3.23	80.0	± 9.6 %
		Υ	5.30	88.83	21.91		80.0	
10.155	LITE TOD (OO FDIAL LOD SINGLE)	Z	100.00	134.76	35.02		80.0	
10468- AAD	LTE-TDD (SC-FDMA, 1 RB, 5 MHz, 16- QAM, UL Subframe=2,3,4,7,8,9)	Х	0.63	60.00	7.22	3.23	80.0	± 9.6 %
		Υ	0.63	60.00	7.14		80.0	
40400	LTE TOD (OO FOLM) 4 DD FAMIL OF	Z	0.99	63.90	10.32		80.0	
10469- AAD	LTE-TDD (SC-FDMA, 1 RB, 5 MHz, 64- QAM, UL Subframe=2,3,4,7,8,9)	X	0.65	60.00	6.51	3.23	80.0	± 9.6 %
		Υ	0.66	60.00	6.41		80.0	
40.470	LTE TRR (OR ERM)	Z	0.68	60.00	7.70		80.0	
10470- AAD	LTE-TDD (SC-FDMA, 1 RB, 10 MHz, QPSK, UL Subframe=2,3,4,7,8,9)	Х	1.46	72.21	16.22	3.23	80.0	± 9.6 %
		Υ	5.35	88.98	21.94		80.0	
10471-	LTE TDD (OC EDMA 4 DD 40 ML) 40	Z	100.00	134.82	35.03		80.0	
AAD	LTE-TDD (SC-FDMA, 1 RB, 10 MHz, 16- QAM, UL Subframe=2,3,4,7,8,9)	Х	0.63	60.00	7.21	3.23	80.0	± 9.6 %
		Υ	0.63	60.00	7.12		80.0	
10472-	LTE-TDD (SC-FDMA, 1 RB, 10 MHz, 64-	Z	0.98	63.79	10.26		80.0	
AAD	QAM, UL Subframe=2,3,4,7,8,9)		0.65	60.00	6.49	3,23	80.0	± 9.6 %
		Y	0.66	60.00	6.39		80.0	
10473-	LTE-TDD (SC-FDMA, 1 RB, 15 MHz,	Z	0.67	60.00	7.68		80.0	
AAD	QPSK, UL Subframe=2,3,4,7,8,9)	X	1.46	72.15	16.20	3.23	80.0	± 9.6 %
		Y	5.31	88.87	21.90		80.0	
10474- AAD	LTE-TDD (SC-FDMA, 1 RB, 15 MHz, 16-QAM, UL Subframe=2,3,4,7,8,9)	Z X	100.00 0.63	134.77 60.00	35.01 7.20	3.23	80.0 80.0	± 9.6 %
· • • •	= 101, 02 000Hame=2,0,4,1,0,5)	Υ	0.63	60.00	7 40		00.0	····
		Z	0.63	63.74	7.12	· · · · · · · · · · · · · · · · · · ·	80.0	
10475-	LTE-TDD (SC-FDMA, 1 RB, 15 MHz, 64-	X	0.65	60.00	10.23	2 22	80.0	1.0.0.0
AAD	QAM, UL Subframe=2,3,4,7,8,9)				6.49	3.23	80.0	± 9.6 %
		Y	0.66	60.00	6.39		80.0	
		Ζ	0.67	60.00	7.69		80.0	

EX3DV4- SN:7410 July 20, 2018

10477- AAE	LTE-TDD (SC-FDMA, 1 RB, 20 MHz, 16-QAM, UL Subframe=2,3,4,7,8,9)	Х	0.63	60.00	7.17	3.23	80.0	± 9.6 %
//\L	QAIVI, OL OUDITAINS-2,0,4,7,0,9)	Y	0.63	60.00	7.08		80.0	
		ż	0.93	63.31	10.01		80.0	
10478- AAE	LTE-TDD (SC-FDMA, 1 RB, 20 MHz, 64- QAM, UL Subframe=2,3,4,7,8,9)	X	0.65	60.00	6.47	3.23	80.0	± 9.6 %
		Υ	0.66	60.00	6.37	***************************************	80.0	
		Z	0.67	60,00	7.67		80.0	
10479- AAA	LTE-TDD (SC-FDMA, 50% RB, 1.4 MHz, QPSK, UL Subframe=2,3,4,7,8,9)	Х	4.26	80.69	20.19	3.23	80.0	± 9.6 %
		Υ	7.01	87.70	22.71		80.0	
		Z	21.27	105.57	28.88		80.0	
10480- AAA	LTE-TDD (SC-FDMA, 50% RB, 1.4 MHz, 16-QAM, UL Subframe=2,3,4,7,8,9)	X	1.88	66.39	12,32	3.23	80.0	± 9.6 %
		Y	3.13	71.95	14.74		80.0	
40404	1.TE TDD (00 ED) (0.00 ED) (1.4.4.4.1.1.1.1.1.1.1.1.1.1.1.1.1.1.1.1	Z	13.52	90.52	21.87	0.00	80.0	
10481- AAA	LTE-TDD (SC-FDMA, 50% RB, 1.4 MHz, 64-QAM, UL Subframe=2,3,4,7,8,9)	X	1.43	63.16	10.40	3.23	80.0	± 9.6 %
		Υ	2.06	66.80	12.23		80.0	
40400	LITE TOD (CO EDMA 500) SD CAN	Z	6.11	79.62	18.02		80.0	1.000
10482- AAB	LTE-TDD (SC-FDMA, 50% RB, 3 MHz, QPSK, UL Subframe=2,3,4,7,8,9)	X	1.06	61.11	9.78	2.23	80.0	± 9.6 %
		Y	1.73	66.89	13.39		80.0	
40400	LTT TDD (OO EDIM COOK DD OAK)	Z	1.53	64.78	12.61	0.00	80.0	
10483- AAB	LTE-TDD (SC-FDMA, 50% RB, 3 MHz, 16-QAM, UL Subframe=2,3,4,7,8,9)	X	1.23	60.00	8.50	2.23	80.0	± 9.6 %
		Y	1.57	62.45	10.22		80.0	
40404	LTE TOD (CO FOLM FOR DD O MIL	Z	2.78	68.98	14.19	0.00	80.0	1000
10484- AAB	LTE-TDD (SC-FDMA, 50% RB, 3 MHz, 64-QAM, UL Subframe=2,3,4,7,8,9)	X	1.26	60.00	8.49	2.23	80.0	± 9.6 %
		Υ	1.54	61.98	9.97		80.0	
/n /n=		Z	2.53	67.57	13.58		80.0	
10485- AAD	LTE-TDD (SC-FDMA, 50% RB, 5 MHz, QPSK, UL Subframe=2,3,4,7,8,9)	Х	1.66	65.74	13.74	2.23	80.0	± 9.6 %
		Υ	2.52	71.78	17.06		80.0	
		Z	2.10	68.47	15.70		80.0	
10486- AAD	LTE-TDD (SC-FDMA, 50% RB, 5 MHz, 16-QAM, UL Subframe=2,3,4,7,8,9)	×	1.66	62.56	11.27	2.23	80.0	± 9.6 %
		Y	2.26	66.58	13.85		80.0	
4040=		Z	2.12	65.12	13.38		80.0	
10487- AAD	LTE-TDD (SC-FDMA, 50% RB, 5 MHz, 64-QAM, UL Subframe=2,3,4,7,8,9)	X	1.67	62.33	11.12	2.23	80.0	± 9.6 %
		Y	2.24	66.10	13.59		80.0	
40400	LITE TOP (OO FOLIA FOO) DD 40 MIL	Z	2.14	64.83	13.21	0.00	80.0	
10488- AAD	LTE-TDD (SC-FDMA, 50% RB, 10 MHz, QPSK, UL Subframe=2,3,4,7,8,9)	X	2.26	67.65	16.13	2.23	80.0	± 9.6 %
***************************************		Y	2.82	71.24	18.12		80.0	
40400	LTE TOD (CO EDMA EOV DD 40 MI)	Z	2.57	69.00	17.08	0.00	80.0	+06%
10489- AAD	LTE-TDD (SC-FDMA, 50% RB, 10 MHz, 16-QAM, UL Subframe=2,3,4,7,8,9)	***************************************	2.49	65.85	15.07	2.23	80.0	± 9.6 %
		Y	2.90	68.21	16.54	<b> </b>	80.0	-
40400	LTE-TDD (SC-FDMA, 50% RB, 10 MHz,	Z	2.74	66.70 65.79	15.91	2 22	80.0	± 9.6 %
10490- AAD	64-QAM, UL Subframe=2,3,4,7,8,9)		2.57		15.03	2.23	80.0	£ 9,0 %
	<u> </u>	Y	2.97	68.04	16.46	<del> </del>	80.0	-
10491-	LTE-TDD (SC-FDMA, 50% RB, 15 MHz,	X	2.83 2.64	66.63 67.24	15.88 16.30	2.23	80.0 80.0	± 9.6 %
AAD	QPSK, UL Subframe=2,3,4,7,8,9)	Y	3.09	69.79	17.74	-	80.0	
		Z	2.92	68.21	16.96		80.0	-
10492-	LTE-TDD (SC-FDMA, 50% RB, 15 MHz,	<del>  _</del>	2.92	65.80	15.66	2.23	80.0	± 9.6 %
10492- AAD	16-QAM, UL Subframe=2,3,4,7,8,9)					2.23		2 3.0 70
		Y	3.24	67.45	16.69	-	80.0	
		j Z	3.14	66.35	16.22	1	80.0	<u> </u>

10493-	LTE-TDD (SC-FDMA, 50% RB, 15 MHz,	T V	2.00	00.74	45.00	T 0.00	T 000	1
AAD	64-QAM, UL Subframe=2,3,4,7,8,9)	X	2.99	65.74	15.62	2.23	80.0	± 9.6 %
	2,0,1,7,0,0)	Υ	3.29	67.32	16.63		80.0	
		Z	3,21	66.28	16.18		80.0	
10494- AAE	LTE-TDD (SC-FDMA, 50% RB, 20 MHz, QPSK, UL Subframe=2,3,4,7,8,9)	X	2.77	68.16	16.65	2.23	80.0	± 9.6 %
		Υ	3.31	71.10	18.21	<u> </u>	80.0	
		Z	3.09	69.31	17.33		80.0	
10495- AAE	LTE-TDD (SC-FDMA, 50% RB, 20 MHz, 16-QAM, UL Subframe=2,3,4,7,8,9)	Х	2.95	66.01	15.89	2.23	80.0	± 9.6 %
···		Υ	3.25	67.67	16.91		80.0	
40400		Z	3.16	66.59	16.41		80.0	
10496- AAE	LTE-TDD (SC-FDMA, 50% RB, 20 MHz, 64-QAM, UL Subframe=2,3,4,7,8,9)	Х	3.04	65.92	15.89	2.23	80.0	± 9.6 %
******		Υ	3.34	67.48	16.84		80.0	
40407	LTE TOP (OG FRAM (OG) TO	Z	3.25	66.45	16.38		80.0	
10497- AAA	LTE-TDD (SC-FDMA, 100% RB, 1.4 MHz, QPSK, UL Subframe=2,3,4,7,8,9)	X	0.90	60.00	7.56	2.23	80.0	± 9.6 %
		Y	0.94	60.22	8.59		80.0	
10400	LTE TOD (DO FDMA 4000) DO 4 :	Z	0.98	60.00	8.77		80.0	
10498- AAA	LTE-TDD (SC-FDMA, 100% RB, 1.4 MHz, 16-QAM, UL Subframe=2,3,4,7,8,9)	Х	1.09	60.00	6.33	2.23	80.0	± 9.6 %
		Υ	1.09	60.00	7.12		80.0	
40.400		Z	1.16	60.00	7.58		80.0	
10499- AAA	LTE-TDD (SC-FDMA, 100% RB, 1.4 MHz, 64-QAM, UL Subframe=2,3,4,7,8,9)	X	1.11	60.00	6.17	2.23	80.0	±9.6 %
		Υ	1.11	60.00	6.94		80.0	
		Z	1.17	60.00	7.42		80.0	
10500- AAB	LTE-TDD (SC-FDMA, 100% RB, 3 MHz, QPSK, UL Subframe=2,3,4,7,8,9)	Х	1.91	66,68	14.78	2.23	80.0	±9.6%
		Υ	2.64	71.54	17.49		80.0	
40504		Ζ	2.29	68.68	16.26		80.0	
10501- AAB	LTE-TDD (SC-FDMA, 100% RB, 3 MHz, 16-QAM, UL Subframe=2,3,4,7,8,9)	X	2.02	64.23	12.91	2.23	80.0	± 9.6 %
		Y	2.60	67.75	15.11		80.0	
40500	LTE TOP (OC EDIAL 1999) PER STATE	Ζ	2.42	66.09	14.51		80.0	
10502- AAB	LTE-TDD (SC-FDMA, 100% RB, 3 MHz, 64-QAM, UL Subframe=2,3,4,7,8,9)	X	2.05	64.07	12.75	2.23	80.0	±9.6 %
		Y	2.63	67.51	14.92		80.0	
10502	LTE TOP (SO FINAL ASSOCIATION	Ζ	2.46	65.95	14.37		80.0	
10503- AAD	LTE-TDD (SC-FDMA, 100% RB, 5 MHz, QPSK, UL Subframe=2,3,4,7,8,9)	Х	2.23	67.47	16.03	2.23	80.0	± 9.6 %
		Y	2.79	71.03	18.01		80.0	
10504-	LITE TOD (SC EDMA 1000) DD EMIL	Ζ	2.54	68.82	16.98		80.0	
AAD	LTE-TDD (SC-FDMA, 100% RB, 5 MHz, 16-QAM, UL Subframe=2,3,4,7,8,9)	X	2.48	65.75	15.00	2.23	80.0	± 9.6 %
		Y	2.88	68.10	16.48		80.0	
10505-	LTE-TDD (SC-FDMA, 100% RB, 5 MHz,	Z X	2.73	66.60	15.85		80.0	
AAD	64-QAM, UL Subframe=2,3,4,7,8,9)		2.55	65.70	14.97	2.23	80.0	± 9.6 %
		Y	2.95	67.94	16.40		80.0	
10506-	LTE-TDD (SC-FDMA, 100% RB, 10	Z	2.81	66.54	15.82		80.0	
AAD	MHz, QPSK, UL Subframe=2,3,4,7,8,9)		2.76	68.04	16.58	2.23	80.0	± 9.6 %
		Y	3.29	70.96	18.14		80.0	
10507-	LTE-TDD (SC-FDMA, 100% RB, 10	Z	3.07	69.18	17.26		80.0	
10507- \AD	MHz, 16-QAM, UL Subframe=2,3,4,7,8,9)	X	2.93	65.95	15.85	2.23	80.0	± 9.6 %
	<u> </u>							
	Sacratile 2,0,4,1,0,0)	Y	3.24	67.61	16.87		80.0	

EX3DV4- SN:7410 July 20, 2018

10508- AAD	LTE-TDD (SC-FDMA, 100% RB, 10 MHz, 64-QAM, UL Subframe=2,3,4,7,8,9)	X	3.03	65.86	15.84	2.23	80.0	± 9.6 %
		Υ	3.33	67.40	16.79		80.0	
		Z	3.24	66.38	16.33		0.08	
10509- AAD	LTE-TDD (SC-FDMA, 100% RB, 15 MHz, QPSK, UL Subframe=2,3,4,7,8,9)	Х	3.24	67.72	16.53	2.23	80.0	± 9.6 %
		Υ	3.69	69.96	17.72		80.0	
		Z	3.51	68.56	17.03		80.0	
10510- AAD	LTE-TDD (SC-FDMA, 100% RB, 15 MHz, 16-QAM, UL Subframe=2,3,4,7,8,9)	Х	3.43	65.97	16.12	2.23	80,0	± 9.6 %
		Υ	3.71	67.32	16.91		80.0	
		Z	3.64	66.47	16.52		80.0	
10511- AAD	LTE-TDD (SC-FDMA, 100% RB, 15 MHz, 64-QAM, UL Subframe=2,3,4,7,8,9)	X	3.52	65.89	16.12	2.23	80.0	± 9.6 %
		Y	3.78	67.15	16.86		80.0	
		Ζ	3.71	66.32	16.49		80.0	
10512- AAE	LTE-TDD (SC-FDMA, 100% RB, 20 MHz, QPSK, UL Subframe=2,3,4,7,8,9)	Х	3.22	68.47	16.72	2.23	80.0	± 9.6 %
		Y	3.79	71.22	18.12		80.0	
105/-		Z	3.54	69.57	17.32		80.0	
10513- AAE	LTE-TDD (SC-FDMA, 100% RB, 20 MHz, 16-QAM, UL Subframe=2,3,4,7,8,9)	X	3.32	66.00	16.15	2.23	80.0	± 9.6 %
		Υ	3.60	67.43	16.98		80.0	
		Z	3.52	66.56	16.56		80.0	
10514- AAE	LTE-TDD (SC-FDMA, 100% RB, 20 MHz, 64-QAM, UL Subframe=2,3,4,7,8,9)	X	3.39	65.79	16.10	2.23	80.0	± 9.6 %
		Y	3.64	67.11	16.88		80.0	.,,,,,,,,,,,,,,,,,,,,,,,,,,,,,,,,,,,,,,
		Z	3.57	66.28	16.49		80.0	
10515- AAA	IEEE 802.11b WiFi 2.4 GHz (DSSS, 2 Mbps, 99pc duty cycle)	Х	0.88	62.44	13.81	0.00	150.0	± 9.6 %
		Υ	0.96	63.62	14.88		150.0	
		Z	0.87	62.07	13.59		150.0	
10516- AAA	IEEE 802.11b WiFi 2.4 GHz (DSSS, 5.5 Mbps, 99pc duty cycle)	X	0.45	66.98	14.48	0.00	150.0	± 9.6 %
***************************************		Y	0.65	72.72	18.47		150.0	
40547	IEEE 000 44h WIELO 4 OH- (D000 44	Z	0.42	65.95	13.66	0.00	150.0	1000
10517- AAA	IEEE 802.11b WiFi 2.4 GHz (DSSS, 11 Mbps, 99pc duty cycle)	X	0.70	63.68	13.97	0.00	150.0 150.0	± 9.6 %
		Z	0.81 0.69	65.65 63.23	15.62 13.65	ļ	150.0	
10518- AAB	IEEE 802.11a/h WiFi 5 GHz (OFDM, 9 Mbps, 99pc duty cycle)	X	4.21	66.61	15.96	0.00	150.0	± 9.6 %
		Y	4.32	66.98	16.20		150.0	
, ,		Z	4.31	66.42	15.93		150.0	
10519- AAB	IEEE 802.11a/h WiFi 5 GHz (OFDM, 12 Mbps, 99pc duty cycle)	Х	4.34	66.77	16.04	0.00	150.0	± 9.6 %
,,,,,		Y	4.46	67.14	16.28		150.0	
40000	JEEE 000 44 # WEST COLL (OFFICE)	Z	4.46	66.61	16.03		150.0	1000
10520- AAB	IEEE 802.11a/h WiFi 5 GHz (OFDM, 18 Mbps, 99pc duty cycle)	X	4.20	66.68	15.95	0.00	150.0	± 9.6 %
		Z	4.32 4.31	67.07 66.53	16.20 15.94	-	150.0 150.0	
10521- AAB	IEEE 802.11a/h WiFi 5 GHz (OFDM, 24 Mbps, 99pc duty cycle)	X	4.13	66.63	15.92	0.00	150.0	± 9.6 %
		Υ	4.25	67.04	16.18		150.0	
		Z	4.24	66.49	15.91		150.0	
10522- AAB	IEEE 802.11a/h WiFi 5 GHz (OFDM, 36 Mbps, 99pc duty cycle)	X	4.17	66.72	15.99	0.00	150.0	± 9.6 %
		Υ	4.29	67.14	16.26		150.0	
		Z	4.30	66.63	16.02		150.0	

10523- AAB	IEEE 802.11a/h WiFi 5 GHz (OFDM, 48 Mbps, 99pc duty cycle)	X	4.12	66.80	15.96	0.00	150.0	± 9.6 %
		Y	4.24	67.19	16.22	1	150.0	
		Ż	4.21	66.57	15.90	<del></del>	150.0	
10524- AAB	IEEE 802.11a/h WiFi 5 GHz (OFDM, 54 Mbps, 99pc duty cycle)	Х	4.13	66.73	16.01	0.00	150.0	± 9.6 %
		Υ	4.25	67.13	16.27		150.0	
*******		Z	4.25	66.57	15.99		150.0	
10525- AAB	IEEE 802.11ac WiFi (20MHz, MCS0, 99pc duty cycle)	Х	4.18	65.86	15.65	0.00	150.0	± 9.6 %
		Y	4.29	66.26	15.91		150.0	
40500	IEEE 000 44 NOEL (COMM)	Z	4.27	65.65	15.61		150.0	
10526- AAB	IEEE 802.11ac WiFi (20MHz, MCS1, 99pc duty cycle)	X	4.28	66.10	15.76	0.00	150.0	± 9.6 %
		Y	4.41	66.52	16.01		150.0	
10507	IFFE 000 44 INIFI (OONUL MOOO	Z	4.40	65.94	15.73		150.0	
10527- AAB	IEEE 802.11ac WiFi (20MHz, MCS2, 99pc duty cycle)	X	4.22	66.07	15.69	0.00	150.0	± 9.6 %
		Y	4.34	66.49	15.96		150.0	
10528-	IEEE BOO 44 on IMIE: (00) 41 - NOCC	Z	4.33	65.90	15.66		150.0	
AAB	IEEE 802.11ac WiFi (20MHz, MCS3, 99pc duty cycle)	X	4.23	66.08	15.73	0.00	150.0	± 9.6 %
		Y	4.36	66.51	15.99	ļ	150.0	
10529-	JEEE 900 44e- WEEL (0044) - \$4004	Z	4.34	65.91	15.70		150.0	
AAB	IEEE 802.11ac WiFi (20MHz, MCS4, 99pc duty cycle)	X	4.23	66.08	15.73	0.00	150.0	± 9.6 %
		Υ	4.36	66.51	15.99		150.0	
10531-	ITEE 000 44 WEE (OOM) - MOOO	Z	4.34	65.91	15.70		150.0	
AAB	IEEE 802.11ac WiFi (20MHz, MCS6, 99pc duty cycle)	Х	4.19	66.07	15.68	0.00	150.0	± 9.6 %
		Υ	4.32	66.52	15.96		150.0	
		Z	4.31	65.94	15.68		150.0	
10532- AAB	IEEE 802.11ac WiFi (20MHz, MCS7, 99pc duty cycle)	Х	4.08	65.93	15.61	0.00	150.0	± 9.6 %
		Υ	4.20	66.39	15.90		150.0	
		Z	4.19	65.79	15.60		150.0	
10533- AAB	IEEE 802.11ac WiFi (20MHz, MCS8, 99pc duty cycle)	Х	4.23	66.16	15.73	0.00	150.0	±9.6 %
		Υ	4.36	66.60	16.00		150.0	
		Z	4.35	65.98	15.69		150.0	
10534- AAB	IEEE 802.11ac WiFi (40MHz, MCS0, 99pc duty cycle)	X	4.82	66.10	15.85	0.00	150.0	± 9.6 %
		Υ	4.91	66.46	16.04		150.0	
40505	IFFE 200 LL MARIE LA LA LA LA LA LA LA LA LA LA LA LA LA	Z	4.91	66.02	15.83		150.0	
10535- AAB	IEEE 802.11ac WiFi (40MHz, MCS1, 99pc duty cycle)	Х	4.85	66.20	15.91	0.00	150.0	± 9.6 %
		Υ	4.94	66.56	16.09		150.0	
10536-	IEEE 900 44a- MIEI (4041) - 1400-	Z	4.97	66.17	15.90		150.0	
AAB	IEEE 802.11ac WiFi (40MHz, MCS2, 99pc duty cycle)	Х	4.74	66.19	15.87	0.00	150.0	± 9.6 %
		Y	4.84	66.58	16.08		150.0	
10537-	IEEE 002 445 - 1407 / 403 / 1 1 1 1 1 1 1 1 1 1 1 1 1 1 1 1 1 1	Z	4.85	66.14	15.86		150.0	
10537- AAB	IEEE 802.11ac WiFi (40MHz, MCS3, 99pc duty cycle)	X	4.82	66.26	15.91	0.00	150.0	± 9.6 %
		Y	4.91	66.59	16.08	**	150.0	
10538-	IEEE 902 11nc Wiff: (40) #1 1400 f	Z	4.91	66.13	15.86		150.0	
AAB	IEEE 802.11ac WiFi (40MHz, MCS4, 99pc duty cycle)	Х	4.87	66.17	15.91	0.00	150,0	± 9.6 %
· · · · · · · · · · · · · · · · · · ·		Y	4.97	66.52	16.09		150.0	
10510	IEEE OOD 44	Z	4.98	66.12	15.90		150.0	
10540- AAB	IEEE 802.11ac WiFi (40MHz, MCS6, 99pc duty cycle)	Х	4.80	66.12	15.90	0.00	150.0	± 9.6 %
		Υ	4.90	66.49	16.09		150.0	
		Ζ	4.91	66.07	15.89		150.0	

EX3DV4- SN:7410 July 20, 2018

10541- AAB	IEEE 802.11ac WiFi (40MHz, MCS7, 99pc duty cycle)	Х	4.79	66.06	15.85	0.00	150.0	± 9.6 %
	oopo daty cyclor	Υ	4.89	66.43	16.04		150.0	
		Ż	4.89	65.96	15.82		150.0	
10542- AAB	IEEE 802.11ac WiFi (40MHz, MCS8, 99pc duty cycle)	X	4.94	66.17	15.92	0.00	150.0	± 9.6 %
		Y	5.04	66.51	16.10		150.0	
		Z	5.05	66.09	15.90		150.0	
10543- AAB	IEEE 802.11ac WiFi (40MHz, MCS9, 99pc duty cycle)	Х	5.03	66.31	16.03	0.00	150.0	± 9.6 %
:		Y	5.11	66.60	16.17		150.0	
		Z	5.12	66.17	15.97		150.0	
10544- AAB	IEEE 802.11ac WiFi (80MHz, MCS0, 99pc duty cycle)	X	5.18	66.16	15.86	0.00	150.0	±9.6%
		Υ	5.26	66.52	16.02		150.0	
		Z	5,26	66.12	15.84		150.0	
10545- AAB	IEEE 802.11ac WiFi (80MHz, MCS1, 99pc duty cycle)	X	5.36	66.65	16.06	0.00	150.0	± 9.6 %
		Y	5.42	66.93	16.19		150.0	
40540	IEEE 000 44-, MEE (OOM III AAOOO	Z	5.45	66.61	16.04	0.00	150.0	
10546- AAB	IEEE 802.11ac WiFi (80MHz, MCS2, 99pc duty cycle)	X	5.20	66.27	15.88	0.00	150.0	±9.6%
		Y	5.29	66,63	16.05		150.0	
40547	JEEE 000 44 - MEEL (00 HILL MOCO	Z	5.29	66.25	15.87	0.00	150.0	1000
10547- AAB	IEEE 802.11ac WiFi (80MHz, MCS3, 99pc duty cycle)	X	5.31	66.50	15.99	0.00	150.0	± 9.6 %
		Y	5.37	66.75	16.11		150.0	
		Z	5.38	66.37	15.93		150.0	
10548- AAB	IEEE 802.11ac WiFi (80MHz, MCS4, 99pc duty cycle)	Х	5.41	66.98	16.21	0.00	150.0	± 9.6 %
		Υ	5.49	67.30	16.36		150.0	
		Z	5.57	67.13	16.28		150.0	
10550- AAB	IEEE 802.11ac WiFi (80MHz, MCS6, 99pc duty cycle)	Х	5.30	66.60	16.06	0.00	150.0	± 9.6 %
		Y	5.35	66.83	16.16		150.0	
		Z	5.37	66.46	15,99		150.0	
10551- AAB	IEEE 802.11ac WiFi (80MHz, MCS7, 99pc duty cycle)	Х	5.19	66.21	15.83	0.00	150.0	± 9.6 %
		Υ	5.28	66.60	16.01	ļ	150.0	
		Z	5.30	66.24	15.84		150.0	
10552- AAB	IEEE 802.11ac WiFi (80MHz, MCS8, 99pc duty cycle)	X	5.18	66.29	15.86	0.00	150.0	± 9.6 %
		Υ	5.27	66.65	16.04		150.0	
		Z	5.26	66.20	15.82		150.0	
10553- AAB	IEEE 802.11ac WiFi (80MHz, MCS9, 99pc duty cycle)	X	5.23	66.22	15.86	0.00	150.0	± 9.6 %
		Y	5.32	66.58	16.03	ļ	150.0	
		Z	5.32	66.18	15.85		150.0	. 0 0 0′
10554- AAC	IEEE 802.11ac WiFi (160MHz, MCS0, 99pc duty cycle)	X	5.62	66.51	15.95	0.00	150.0	± 9.6 %
		Y	5.68	66.84	16.09		150.0	
		Z	5.69	66.48	15.94	<u> </u>	150.0	
10555- AAC	IEEE 802.11ac WiFi (160MHz, MCS1, 99pc duty cycle)	Х	5.69	66.71	16.04	0.00	150.0	±9.6%
		Y	5.76	67.04	16.18	ļ	150.0	
105	LEEE COO 44 VIIII (1951)	Z	5.79	66.75	16.05	0.00	150.0	
10556- AAC	IEEE 802.11ac WiFi (160MHz, MCS2, 99pc duty cycle)	X	5.75	66.88	16.11	0.00	150.0	± 9.6 %
		Y	5.80	67.16	16.23		150.0	
		Z	5.83	66.85	16.10		150.0	
10557- AAC	IEEE 802.11ac WiFi (160MHz, MCS3, 99pc duty cycle)	X	5.69	66.70	16.04	0.00	150.0	±9.6%
		Υ	5.76	67.04	16.19		150.0	
		Z.	5.77	66.69	16.03		150.0	<u> </u>

10558- AAC	IEEE 802.11ac WiFi (160MHz, MCS4, 99pc duty cycle)	X	5.67	66.68	16.05	0.00	150.0	± 9.6 %
		Υ	5.76	67.07	16.22		150.0	
	Value Value Value Value Value Value Value Value Value Value Value Value Value Value Value Value Value Value Va	Ż	5.80	66.79	16.10		150.0	
10560- AAC	IEEE 802.11ac WiFi (160MHz, MCS6, 99pc duty cycle)	X	5.71	66.66	16.07	0.00	150.0	± 9.6 %
		Υ	5.79	67.02	16.23		150.0	
		Z	5.81	66.69	16.09		150.0	1
10561- AAC	IEEE 802.11ac WiFi (160MHz, MCS7, 99pc duty cycle)	Х	5.65	66.65	16.10	0.00	150.0	± 9.6 %
		Υ	5.72	67.00	16.25		150.0	
		Z	5.75	66.69	16.12		150.0	
10562- AAC	IEEE 802.11ac WiFi (160MHz, MCS8, 99pc duty cycle)	Х	5.68	66.77	16.16	0.00	150.0	± 9.6 %
		Υ	5.77	67.15	16.33		150.0	1
		Z	5.80	66,87	16.21		150.0	
10563- AAC	IEEE 802.11ac WiFi (160MHz, MCS9, 99pc duty cycle)	Х	5.80	66.82	16.15	0.00	150.0	± 9.6 %
***		Y	5.88	67.15	16.29		150.0	
		Z	5.91	66.85	16.17		150.0	
10564- AAA	IEEE 802.11g WiFi 2.4 GHz (DSSS- OFDM, 9 Mbps, 99pc duty cycle)	Х	4.52	66.62	16.09	0.46	150.0	± 9.6 %
		Υ	4.63	66.97	16.32		150.0	· · · · · · · · · · · · · · · · · · ·
		Z	4.63	66.48	16.09		150.0	
10565- AAA	IEEE 802.11g WiFi 2.4 GHz (DSSS- OFDM, 12 Mbps, 99pc duty cycle)	Х	4.71	67.05	16.42	0.46	150.0	±9.6 %
		Υ	4.82	67.38	16.63		150.0	
		Z	4.83	66.91	16.42		150.0	
10566- AAA	IEEE 802.11g WiFi 2.4 GHz (DSSS- OFDM, 18 Mbps, 99pc duty cycle)	Х	4.54	66.82	16.20	0.46	150.0	± 9.6 %
		Υ	4.65	67.19	16.43		150.0	
		Ζ	4.66	66.71	16.22		150.0	
10567- AAA	IEEE 802.11g WiFi 2.4 GHz (DSSS- OFDM, 24 Mbps, 99pc duty cycle)	Х	4.58	67.25	16.61	0.46	150.0	± 9.6 %
·		Υ	4.69	67.60	16.82		150.0	
		Z	4.69	67.12	16.60		150.0	·····
10568- AAA	IEEE 802.11g WiFi 2.4 GHz (DSSS- OFDM, 36 Mbps, 99pc duty cycle)	Х	4.42	66.46	15.88	0.46	150.0	± 9.6 %
		Υ	4.54	66.88	16.15		150.0	
		Z	4.56	66.45	15.95		150.0	
10569- AAA	IEEE 802.11g WiFi 2.4 GHz (DSSS- OFDM, 48 Mbps, 99pc duty cycle)	X	4.58	67.53	16.78	0.46	150.0	± 9.6 %
		Υ	4.68	67.86	16.97		150.0	
		Z	4.68	67.31	16.72		150.0	
10570- AAA	IEEE 802.11g WiFi 2.4 GHz (DSSS- OFDM, 54 Mbps, 99pc duty cycle)	Х	4.57	67.27	16.64	0.46	150.0	± 9.6 %
		Υ	4.68	67.61	16.85		150.0	
405**		Z	4.69	67.12	16.62		150.0	
10571- AAA	IEEE 802.11b WiFi 2.4 GHz (DSSS, 1 Mbps, 90pc duty cycle)	Х	0.99	62.81	14.23	0.46	130.0	± 9.6 %
		Y	1.09	64.12	15.35		130.0	
		Z	1.00	62.69	14.25		130.0	
10572- AAA	IEEE 802.11b WiFi 2.4 GHz (DSSS, 2 Mbps, 90pc duty cycle)	X	1.00	63.25	14.53	0.46	130.0	± 9.6 %
		Υ	1.10	64.66	15.71		130.0	
40550		Z	1.00	63.12	14.54		130.0	
10573- AAA	IEEE 802.11b WiFi 2.4 GHz (DSSS, 5.5 Mbps, 90pc duty cycle)	Х	0.77	71.94	17.18	0.46	130.0	± 9.6 %
		Y	1.53	83.79	23.08		130.0	
	***************************************	Z	0.78	71.84	17.05		130.0	
10574- AAA	IEEE 802.11b WiFi 2.4 GHz (DSSS, 11	X	0.97	67.27	16.73	0.46	130.0	± 9.6 %
AAA	Mbps, 90pc duty cycle)						į į	'
AAA	Mbps, 90pc duty cycle)	Y	1.16	70.12	18.67		130.0	

10575-	IEEE 802.11g WiFi 2.4 GHz (DSSS-	1	4.29	Leens	40.00	0.40	1000	1000
AAA	OFDM, 6 Mbps, 90pc duty cycle)	Х	4.29	66.33	16.06	0.46	130.0	±9.6 %
		Y	4.40	66.70	16.31		130.0	
		Z	4.41	66.24	16.12		130.0	
10576- AAA	IEEE 802.11g WiFi 2.4 GHz (DSSS- OFDM, 9 Mbps, 90pc duty cycle)	X	4.32	66.56	16.16	0.46	130.0	± 9.6 %
		Υ	4.43	66.92	16.41		130.0	
		Z	4.43	66.43	16.20		130.0	
10577- AAA	IEEE 802.11g WiFi 2.4 GHz (DSSS- OFDM, 12 Mbps, 90pc duty cycle)	Х	4.47	66.78	16.31	0.46	130.0	± 9.6 %
		Y	4,58	67.14	16.55		130.0	
10578-	IEEE 000 44 WEEL 0 4 OUT (BOOD)	Z	4.60	66.69	16.36		130.0	
AAA	IEEE 802.11g WiFi 2.4 GHz (DSSS- OFDM, 18 Mbps, 90pc duty cycle)	X	4.38	66.93	16.42	0.46	130.0	± 9.6 %
		Y	4.49	67.29	16.66		130.0	
10579-	IEEE 802.11g WiFi 2.4 GHz (DSSS-	Z	4.50	66.83	16.46	0.40	130.0	
AAA	OFDM, 24 Mbps, 90pc duty cycle)	X	4.12	66.01	15.59	0.46	130.0	± 9.6 %
		Y	4.24	66.44	15.89		130.0	
10580-	IEEE 802.11g WiFi 2.4 GHz (DSSS-	Z	4.26 4.14	65.99	15.69	0.40	130.0	1000
AAA	OFDM, 36 Mbps, 90pc duty cycle)			66.03	15.59	0.46	130.0	± 9.6 %
		Y	4.27	66.48	15.90		130.0	
10581-	IEEE 802.11g WiFi 2.4 GHz (DSSS-	Z	4.30 4.29	66.06	15.72	0.46	130.0 130.0	1000
AAA	OFDM, 48 Mbps, 90pc duty cycle)			67.01	16.39	0.46		±9.6 %
		Y Z	4.41 4.41	67.39	16.65		130.0	
10582- AAA	IEEE 802.11g WiFi 2.4 GHz (DSSS- OFDM, 54 Mbps, 90pc duty cycle)	X	4.41	66.87 65.76	16.41 15.35	0.46	130.0 130.0	± 9.6 %
7001	Cr Dini, O'r Midpo, dopo daty dydicj	Y	4.17	66.20	15.67		130.0	
		Z	4.19	65.76	15.46		130.0	
10583- AAB	IEEE 802.11a/h WiFi 5 GHz (OFDM, 6 Mbps, 90pc duty cycle)	X	4.29	66.33	16.06	0.46	130.0	± 9.6 %
		Υ	4.40	66.70	16.31	·	130.0	
	4,4,4,4,4,4,4,4,4,4,4,4,4,4,4,4,4,4,4,4,	Z	4.41	66.24	16.12		130.0	
10584- AAB	IEEE 802.11a/h WiFi 5 GHz (OFDM, 9 Mbps, 90pc duty cycle)	Х	4.32	66.56	16.16	0.46	130.0	± 9.6 %
		Υ	4.43	66.92	16.41		130.0	
		Z	4.43	66.43	16.20		130.0	
10585- AAB	IEEE 802.11a/h WiFi 5 GHz (OFDM, 12 Mbps, 90pc duty cycle)	Х	4.47	66.78	16.31	0.46	130.0	±9.6 %
		Υ	4.58	67.14	16.55		130.0	
		Z	4.60	66.69	16.36		130.0	
10586- AAB	IEEE 802.11a/h WiFi 5 GHz (OFDM, 18 Mbps, 90pc duty cycle)	Х	4.38	66.93	16.42	0.46	130.0	±9.6 %
		Υ	4.49	67.29	16.66		130.0	
1000-	1555	Z	4.50	66.83	16.46		130.0	
10587- AAB	IEEE 802.11a/h WiFi 5 GHz (OFDM, 24 Mbps, 90pc duty cycle)	X	4.12	66.01	15.59	0.46	130.0	±9.6 %
		Y	4.24	66.44	15.89		130.0	
40.000	<u> </u>	Z	4.26	65.99	15.69		130.0	
10588- AAB	IEEE 802.11a/h WiFi 5 GHz (OFDM, 36 Mbps, 90pc duty cycle)	X	4.14	66.03	15.59	0.46	130.0	± 9.6 %
		Y	4.27	66.48	15.90	<b></b>	130.0	
10590	IEEE 802 140/b W/E: 5 OUT (OEDM 49	Z	4.30	66.06	15.72	0.46	130.0	+0 C 0/
10589- AAB	IEEE 802.11a/h WiFi 5 GHz (OFDM, 48 Mbps, 90pc duty cycle)	X	4.29	67.01	16.39	0.46	130.0	± 9.6 %
****		Y	4.41	67.39	16.65		130.0	
40E00	IEEE 900 446% MICHE OUR TOTOM 54	Z	4.41	66.87	16.41	0.40	130.0	1000
10590- AAB	IEEE 802.11a/h WiFi 5 GHz (OFDM, 54 Mbps, 90pc duty cycle)		4.04	65.76	15.35	0.46	130.0	± 9.6 %
		Y -	4.17	66.20	15.67		130.0	
~~~~		Z	4.19	65.76	15.46	<u> </u>	130.0	<u> </u>

10591-	IEEE 802.11n (HT Mixed, 20MHz,	Х	4.45	66.46	16.22	0.46	130.0	± 9.6 %
AAB	MCS0, 90pc duty cycle)							
		Y	4.56	66.80	16.44		130.0	
10592-	IEEE 000 ddm (UT Minn L OOM) to	Z	4.57	66.34	16.25		130.0	
AAB	IEEE 802.11n (HT Mixed, 20MHz, MCS1, 90pc duty cycle)	X	4.56	66.73	16.33	0.46	130.0	± 9.6 %
		Υ	4.67	67.08	16.56		130.0	
		Z	4.69	66.64	16.38		130.0	
10593- AAB	IEEE 802.11n (HT Mixed, 20MHz, MCS2, 90pc duty cycle)	X	4.47	66.59	16.17	0.46	130.0	±9.6%
		Υ	4.59	66.95	16.42		130.0	
		Z	4.60	66.51	16.23		130.0	
10594- AAB	IEEE 802.11n (HT Mixed, 20MHz, MCS3, 90pc duty cycle)	X	4.53	66.78	16.36	0.46	130.0	± 9.6 %
		Y	4.64	67.13	16.59		130.0	
		Z	4.66	66.69	16.40		130.0	
10595- AAB	IEEE 802.11n (HT Mixed, 20MHz, MCS4, 90pc duty cycle)	X	4.49	66.75	16.26	0.46	130.0	±9.6%
		Υ	4.61	67.12	16.50		130.0	
		Z	4.62	66.66	16.30		130.0	
10596- AAB	IEEE 802.11n (HT Mixed, 20MHz, MCS5, 90pc duty cycle)	X	4.42	66.68	16.23	0.46	130.0	± 9.6 %
		Y	4.53	67.07	16.49		130.0	
		Z	4.55	66.62	16.29		130.0	
10597- AAB	IEEE 802.11n (HT Mixed, 20MHz, MCS6, 90pc duty cycle)	×	4.37	66.54	16.07	0.46	130.0	± 9.6 %
		Υ	4.49	66.93	16.34		130.0	
		Z	4.51	66.49	16.14		130.0	
10598- AAB	IEEE 802.11n (HT Mixed, 20MHz, MCS7, 90pc duty cycle)	Х	4.38	66.81	16.37	0.46	130.0	± 9.6 %
		Υ	4.49	67.18	16.61		130.0	
		Z	4.50	66.72	16.41		130.0	
10599- AAB	IEEE 802.11n (HT Mixed, 40MHz, MCS0, 90pc duty cycle)	X	5.17	67.00	16.56	0.46	130.0	± 9.6 %
		Y	5.23	67.23	16.68		130.0	
		Z	5.27	66.93	16.57		130.0	
10600- AAB	IEEE 802.11n (HT Mixed, 40MHz, MCS1, 90pc duty cycle)	X	5.26	67.35	16.71	0.46	130.0	± 9.6 %
		Υ	5.31	67.52	16.80		130.0	
		Z	5.40	67.37	16.76		130.0	
10601- AAB	IEEE 802.11n (HT Mixed, 40MHz, MCS2, 90pc duty cycle)	X	5.19	67.20	16.65	0.46	130.0	± 9.6 %
		Υ	5.24	67.37	16.74		130.0	
		Z	5.28	67.08	16.63		130.0	
10602- AAB	IEEE 802.11n (HT Mixed, 40MHz, MCS3, 90pc duty cycle)	Х	5.24	67.11	16.52	0.46	130.0	± 9.6 %
		Υ	5.31	67.34	16.64		130.0	
		Z	5.41	67.24	16.63		130.0	
10603- AAB	IEEE 802.11n (HT Mixed, 40MHz, MCS4, 90pc duty cycle)	X	5.29	67.35	16.79	0.46	130.0	± 9.6 %
		Υ	5.38	67.63	16.93		130.0	
		Z	5.49	67.59	16.94		130.0	
10604- AAB	IEEE 802.11n (HT Mixed, 40MHz, MCS5, 90pc duty cycle)	Х	5.15	66.85	16.51	0.46	130.0	± 9.6 %
		Y	5.25	67.21	16.70		130.0	
40005	1555 000 44 (0.55-1)	Z	5.37	67.21	16.74		130.0	
10605- AAB	IEEE 802.11n (HT Mixed, 40MHz, MCS6, 90pc duty cycle)	Х	5.23	67.14	16.65	0.46	130.0	± 9.6 %
		Y	5.30	67.39	16.79		130.0	
10000		Z	5.38	67.23	16.74		130.0	
10606- AAB	IEEE 802.11n (HT Mixed, 40MHz, MCS7, 90pc duty cycle)	Х	5.05	66.67	16.26	0.46	130.0	± 9.6 %
		Υ	5.11	66.89	16.39		130.0	
		Z	5.14	66.57	16.26		130.0	

10607- AAB	IEEE 802.11ac WiFi (20MHz, MCS0, 90pc duty cycle)	X	4.30	65.79	15.85	0.46	130.0	± 9.6 %
	- John day oyoloj	Y	4.41	66.18	16.11		130.0	
		l ż	4.41	65.65	15.87		130.0	
10608- AAB	IEEE 802.11ac WiFi (20MHz, MCS1, 90pc duty cycle)	X	4.42	66.08	15.98	0.46	130.0	± 9.6 %
		Y	4.54	66.48	16.24		130.0	
		Z	4.55	65.99	16.03		130,0	
10609- AAB	IEEE 802.11ac WiFi (20MHz, MCS2, 90pc duty cycle)	Х	4.32	65.89	15.79	0.46	130.0	± 9.6 %
		Y	4.44	66.32	16.07		130.0	
10010		Z	4.44	65.81	15.84		130.0	
10610- AAB	IEEE 802.11ac WiFi (20MHz, MCS3, 90pc duty cycle)	X	4.37	66.08	15.98	0.46	130.0	± 9.6 %
		Y	4.49	66.49	16.24		130.0	
10611	IEEE 900 44 to Wiff (20MHz, MCC4	Z	4.49	65.99	16.01	0.40	130.0	
10611- AAB	IEEE 802.11ac WiFi (20MHz, MCS4, 90pc duty cycle)	X	4.28	65.85	15.80	0.46	130.0	± 9.6 %
			4.40	66.28	16.08		130.0	
10612-	IEEE 802.11ac WiFi (20MHz, MCS5,	Z	4.41	65.78	15.85	0.40	130.0	1000
AAB	90pc duty cycle)	X	4.26	65.94	15.82 16.11	0.46	130.0	± 9.6 %
		l z	4.40	65.90	15.88		130.0	
10613-	IEEE 802.11ac WiFi (20MHz, MCS6,	$\frac{1}{x}$	4.25	65.75	15.65	0.46	130.0	± 9.6 %
AAB	90pc duty cycle)	Y	4.38	66.20	15.95	0.40	130.0	I 9.0 %
		Ż	4.40	65.73	15.73		130.0	
10614- AAB	IEEE 802.11ac WiFi (20MHz, MCS7, 90pc duty cycle)	X	4.24	66.02	15.94	0.46	130.0	± 9.6 %
		Y	4.36	66.46	16.22		130.0	
		Ż	4.36	65.95	15.99		130.0	
10615- AAB	IEEE 802.11ac WiFi (20MHz, MCS8, 90pc duty cycle)	X	4.26	65.66	15.54	0.46	130.0	± 9.6 %
		Y	4.39	66.11	15.84		130.0	
		Z	4.40	65.60	15.61	,,,,,	130.0	
10616- AAB	IEEE 802.11ac WiFi (40MHz, MCS0, 90pc duty cycle)	X	4.95	66.09	16.09	0.46	130.0	± 9.6 %
		Υ	5.04	66.42	16.27		130.0	
		Z	5.06	66.06	16.12		130.0	
10617- AAB	IEEE 802.11ac WiFi (40MHz, MCS1, 90pc duty cycle)	X	4.98	66.18	16.11	0.46	130.0	± 9.6 %
*****		Υ	5.07	66.52	16.29		130.0	
10015	Imper 000 11	Z	5.13	66.25	16.19		130.0	
10618- AAB	IEEE 802.11ac WiFi (40MHz, MCS2, 90pc duty cycle)	X	4.89	66.22	16.14	0.46	130.0	± 9.6 %
		Y	4.99	66.61	16.35	ļ	130.0	
10619- AAB	IEEE 802.11ac WiFi (40MHz, MCS3, 90pc duty cycle)	Z X	5.02 4.94	66.28 66.16	16.21 16.04	0.46	130.0 130.0	± 9.6 %
		Y	5.01	66.45	16.21		130.0	
		Ż	5.04	66.09	16.05	····	130.0	
10620- AAB	IEEE 802.11ac WiFi (40MHz, MCS4, 90pc duty cycle)	X	4.98	66.07	16.05	0.46	130.0	± 9.6 %
		Y	5.08	66.42	16.24		130.0	
		Z	5.12	66.10	16.11		130.0	
10621- AAB	IEEE 802.11ac WiFi (40MHz, MCS5, 90pc duty cycle)	Х	5.00	66.21	16.25	0.46	130.0	± 9.6 %
		Υ	5.09	66.55	16.43		130.0	
		Z	5.12	66.22	16.29		130.0	
10622- AAB	IEEE 802.11ac WiFi (40MHz, MCS6, 90pc duty cycle)	×	4.98	66.29	16.29	0.46	130.0	± 9.6 %
		Υ	5,08	66.63	16.46		130.0	
		Z	5.11	66.32	16.34		130.0	

10623- AAB	IEEE 802.11ac WiFi (40MHz, MCS7, 90pc duty cycle)	Х	4.88	65.86	15.92	0.46	130.0	± 9.6 %
		Y	4.97	66.20	16.11		130.0	
		Z	4.99	65.82	15.95		130.0	
10624- AAB	IEEE 802.11ac WiFi (40MHz, MCS8, 90pc duty cycle)	Х	5.07	66.13	16.12	0.46	130.0	± 9.6 %
		Y	5.16	66.45	16.30		130.0	
		Z	5.20	66.12	16.17		130.0	
10625- AAB	IEEE 802.11ac WiFi (40MHz, MCS9, 90pc duty cycle)	X	5.18	66.36	16.31	0.46	130.0	± 9.6 %
		Y	5.24	66.57	16.42		130.0	
40000	1000 44 - 14000 14 - 14000	Z	5.32	66.38	16.36		130.0	
10626- AAB	IEEE 802.11ac WiFi (80MHz, MCS0, 90pc duty cycle)	X	5.30	66.10	16.05	0.46	130.0	± 9.6 %
		Y	5.38	66.44	16.22		130.0	
10627-	IEEE 902 44 oo WiEi (90MHz, MCC4	Z	5.40	66.12	16.09	~ 40	130.0	
AAB	IEEE 802.11ac WiFi (80MHz, MCS1, 90pc duty cycle)	X	5.53	66.77	16.36	0.46	130.0	± 9.6 %
		Y	5.59	67.01	16.48		130.0	
10600	IEEE 902 44gp MGC: (90MU = MOCC)	Z	5.65	66.81	16.41	0.40	130.0	1000
10628- AAB	IEEE 802.11ac WiFi (80MHz, MCS2, 90pc duty cycle)	X	5.29	66.06	15.93	0.46	130.0	± 9.6 %
		Y	5.37	66.41	16.10		130.0	
10629-	IEEE 900 44 oo Missi (90MH - MOOO	Z	5.40	66.11	15.98	0.40	130.0	
AAB	IEEE 802.11ac WiFi (80MHz, MCS3, 90pc duty cycle)	X	5.43	66.42	16.11	0.46	130.0	± 9.6 %
		Y	5.47	66.61	16.20		130.0	
10630-	IEEE 802.11ac WiFi (80MHz, MCS4,		5.50	66.31	16.08	0.40	130.0	. 0.00/
AAB	90pc duty cycle)	Х	5.59	67.09	16.45	0.46	130.0	± 9.6 %
		Y	5.66	67.38	16.59		130.0	
40004	ICEE COO 44 NAVE: (COMMIT MOOR	Z	5.82	67.46	16.66		130.0	
10631- AAB	IEEE 802.11ac WiFi (80MHz, MCS5, 90pc duty cycle)	X	5.58	67.18	16.70	0.46	130.0	± 9.6 %
		Y	5.66	67.50	16.84		130.0	
10000	1000 44 - 1800 (0084) (- 84000	Z	5.74	67.33	16.79		130.0	
10632- AAB	IEEE 802.11ac WiFi (80MHz, MCS6, 90pc duty cycle)	Х	5.57	67.09	16.67	0.46	130.0	± 9.6 %
		Y	5.60	67.22	16.72		130.0	
40000	IEEE 000 44 - 14/E/ (COMMIL MAGET	Z	5.64	66.96	16.63		130.0	
10633- AAB	IEEE 802.11ac WiFi (80MHz, MCS7, 90pc duty cycle)	Х	5.30	66.12	16.00	0.46	130.0	± 9.6 %
		Y	5.39	66.49	16.18		130.0	
40004	IEEE 000 44 - 140EL (OOMIL 14000	Z	5.45	66.28	16.11		130.0	
10634- AAB	IEEE 802.11ac WiFi (80MHz, MCS8, 90pc duty cycle)	X	5.34	66.35	16.17	0.46	130.0	± 9.6 %
		Y	5.43	66.70	16.34		130.0	
10635- AAB	IEEE 802.11ac WiFi (80MHz, MCS9, 90pc duty cycle)	Z X	5.44 5.19	66.35 65.54	16.20 15.47	0.46	130.0 130.0	± 9.6 %
	copo daty dyole/	TY	5.28	65.93	15.68		120.0	
		$\frac{1}{Z}$	5.31	65.62	15.55		130.0 130.0	
10636-	IEEE 802.11ac WiFi (160MHz, MCS0,	X	5.75	66.48	16.16	0.46	130.0	+060/
AAC	90pc duty cycle)	Y	5.81	66.78	16.30	0.40		± 9.6 %
		Z	5.84	66.50	16.30		130.0 130.0	· · · · · · · · · · · · · · · · · · ·
10637- AAC	IEEE 802.11ac WiFi (160MHz, MCS1, 90pc duty cycle)	X	5.86	66.76	16.29	0.46	130.0	± 9.6 %
		Y	5.91	67.05	16.42		130.0	
		Ż	5.98	66.87	16.37		130.0	
10638- AAC	IEEE 802.11ac WiFi (160MHz, MCS2, 90pc duty cycle)	X	5.90	66.89	16.33	0.46	130.0	± 9.6 %
	, copo daty cycle)	Y	5.95	67.16	16.45		120.0	
		Z	5.98				130.0	
			0.80	66.88	16.35		130.0	

10639- AAC	IEEE 802.11ac WiFi (160MHz, MCS3, 90pc duty cycle)	Х	5,83	66.70	16.28	0.46	130.0	± 9.6 %
	- copo daty cycle)	Υ	5.90	67.02	16.42		130.0	
		Z	5.94	66.76	16.33		130.0	
10640- AAC	IEEE 802.11ac WiFi (160MHz, MCS4, 90pc duty cycle)	X	5.77	66.49	16.12	0.46	130.0	± 9.6 %
		Y	5.85	66.88	16.30		130.0	
		Z	5.92	66.69	16.24		130.0	
10641- AAC	IEEE 802.11ac WiFi (160MHz, MCS5, 90pc duty cycle)	Х	5.90	66.70	16.24	0.46	130.0	± 9.6 %
		Υ	5.96	66.97	16.37		130.0	
		Z	6.02	66.77	16.30		130.0	
10642- AAC	IEEE 802.11ac WiFi (160MHz, MCS6, 90pc duty cycle)	Х	5.91	66.85	16.49	0.46	130.0	± 9.6 %
		Υ	5.98	67.18	16.64		130.0	
40040	[FFF 000 44 NAVE: 44001414 NAVE	Z	6.03	66.94	16.56		130.0	
10643- AAC	IEEE 802.11ac WiFi (160MHz, MCS7, 90pc duty cycle)	Х	5.75	66.52	16.20	0.46	130.0	± 9.6 %
		Υ	5.83	66.86	16.37	***************************************	130.0	
40044		Z	5.88	66.65	16.30		130.0	
10644- AAC	IEEE 802.11ac WiFi (160MHz, MCS8, 90pc duty cycle)	X	5.80	66.66	16.30	0.46	130.0	± 9.6 %
		Y	5.88	67.03	16.47		130.0	
10015	HEEF 000 44 - 1400 4400 411 14000	Z	5.94	66.85	16.42	0.15	130.0	
10645- AAC	IEEE 802.11ac WiFi (160MHz, MCS9, 90pc duty cycle)	X	5.94	66.78	16.33	0.46	130.0	± 9.6 %
		Y	6.00	67.06	16.46		130.0	
40040	LITE TOP (OO FOMA 4 DD FAIL	Z	6.15	67.15	16.54	0.00	130.0	
10646- AAE	LTE-TDD (SC-FDMA, 1 RB, 5 MHz, QPSK, UL Subframe=2,7)	Х	5.05	83.78	28.65	9.30	60.0	± 9.6 %
		Y	6.98	93.27	32.89		60.0	
		Z	7.15	91.85	32.42		60.0	
10647- AAE	LTE-TDD (SC-FDMA, 1 RB, 20 MHz, QPSK, UL Subframe=2,7)	Х	4.54	81.82	27.99	9.30	60.0	± 9.6 %
		Y	5.99	90.07	31.84		60.0	
10010		Z	6.33	89.46	31.67		60.0	
10648- AAA	CDMA2000 (1x Advanced)	X	0.37	60.00	6,05	0.00	150.0	± 9.6 %
		Υ	0.48	61.63	8.16		150.0	
		Z	0.43	60.11	6.90		150.0	
10652- AAC	LTE-TDD (OFDMA, 5 MHz, E-TM 3.1, Clipping 44%)	X	2.93	65.21	15.11	2.23	80.0	± 9.6 %
		Y	3.20	66.58	16.05		80.0	
70050		<u> Z</u>	3.10	65.44	15.57		80.0	
10653- AAC	LTE-TDD (OFDMA, 10 MHz, E-TM 3.1, Clipping 44%)	X	3,55	64.93	15.73	2.23	80.0	± 9.6 %
		Y	3.74	65.80	16.31		80.0	
40054	LITE TOD (OFDAM AS MILE S TAKES	Z	3.68	65.02	15.99	0.00	80.0	
10654- AAC	LTE-TDD (OFDMA, 15 MHz, E-TM 3.1, Clipping 44%)	X	3.60	64.60	15.83	2.23	80.0	± 9.6 %
		Y	3.76	65.39	16.34		80.0	
10055	LITE TOD (OCDAMA OO AND TAAO A	Z	3.70	64.69	16.04		80.0	. 0 0 0
10655- AAD	LTE-TDD (OFDMA, 20 MHz, E-TM 3.1, Clipping 44%)	X	3.69	64.52	15.89	2.23	80,0	± 9.6 %
		Y	3.83	65.30	16.38		80.0	
10658- AAA	Pulse Waveform (200Hz, 10%)	Z X	3.78 3.48	64.64 68.63	16.09 11.85	10.00	80.0 50.0	± 9.6 %
/WW1		Y	5.65	74.45	13.80		50.0	
		$\frac{1}{z}$	7.21	77.53	15.77		50.0	
10659-	Pulse Waveform (200Hz, 20%)	X	2.03	66.95	10.03	6.99	60.0	± 9.6 %
AAA		1	ı	1	1	1	1	1
7771		Y	100.00	101.12	19.79		60.0	

10660- AAA	Pulse Waveform (200Hz, 40%)	Х	0.68	62.61	6.79	3.98	80.0	± 9.6 %
		Y	100.00	101.16	18.64		80.0	
		Z	100.00	99.78	18.10		80.0	
10661- AAA	Pulse Waveform (200Hz, 60%)	Х	0.25	60.00	4.25	2.22	100.0	± 9.6 %
•		Υ	100.00	102.31	18.13		100.0	
		Z	0.28	60.39	4.93		100.0	
10662- AAA	Pulse Waveform (200Hz, 80%)	Х	6.06	60.21	1.38	0.97	120.0	± 9.6 %
		Υ	100.00	96.37	14.68		120.0	
		Z	9.95	60.38	1.42		120.0	

^E Uncertainty is determined using the max. deviation from linear response applying rectangular distribution and is expressed for the square of the field value.

Calibration Laboratory of Schmid & Partner Engineering AG Zeughausstrasse 43, 8004 Zurich, Switzerland





Schweizerischer Kalibrierdienst Service suisse d'étalonnage C Servizio svizzero di taratura S Swiss Calibration Service

Accreditation No.: SCS 0108

Accredited by the Swiss Accreditation Service (SAS) The Swiss Accreditation Service is one of the signatories to the EA Multilateral Agreement for the recognition of calibration certificates

Client

PC Test

Certificate No: EX3-7409 Jun18

S

CALIBRATION CERTIFICATE

Object

EX3DV4 - SN:7409

Calibration procedure(s)

QA CAL-01.v9, QA CAL-14.v4, QA CAL-23.v5, QA CAL-25.v6

Calibration procedure for dosimetric E-field probes

Calibration date:

June 25, 2018

This calibration certificate documents the traceability to national standards, which realize the physical units of measurements (SI). The measurements and the uncertainties with confidence probability are given on the following pages and are part of the certificate.

All calibrations have been conducted in the closed laboratory facility: environment temperature (22 ± 3)°C and humidity < 70%.

Calibration Equipment used (M&TE critical for calibration)

Primary Standards	ID	Cal Date (Certificate No.)	Scheduled Calibration
Power meter NRP	SN: 104778	04-Apr-18 (No. 217-02672/02673)	Apr-19
Power sensor NRP-Z91	SN: 103244	04-Apr-18 (No. 217-02672)	Apr-19
Power sensor NRP-Z91	SN: 103245	04-Apr-18 (No. 217-02673)	Apr-19
Reference 20 dB Attenuator	SN: S5277 (20x)	04-Apr-18 (No. 217-02682)	Apr-19
Reference Probe ES3DV2	SN: 3013	30-Dec-17 (No. ES3-3013_Dec17)	Dec-18
DAE4	SN: 660	21-Dec-17 (No. DAE4-660_Dec17)	Dec-18
Secondary Standards	ID	Check Date (in house)	Scheduled Check
Power meter E4419B	SN: GB41293874	06-Apr-16 (in house check Jun-18)	In house check: Jun-20
Power sensor E4412A	SN: MY41498087	06-Apr-16 (in house check Jun-18)	In house check: Jun-20
Power sensor E4412A	SN: 000110210	06-Apr-16 (in house check Jun-18)	In house check; Jun-20
RF generator HP 8648C	SN: US3642U01700	04-Aug-99 (in house check Jun-18)	In house check: Jun-20
Network Analyzer HP 8753E	SN: US37390585	18-Oct-01 (in house check Oct-17)	In house check: Oct-18

Name **Function** Signature Calibrated by: Claudio Leubler Laboratory Technician Approved by: Katja Pokovic Technical Manager

Issued: June 26, 2018

This calibration certificate shall not be reproduced except in full without written approval of the laboratory.

Calibration Laboratory of

Schmid & Partner
Engineering AG
Zeughausstrasse 43, 8004 Zurich, Switzerland





S Schweizerischer Kalibrierdienst
C Service suisse d'étalonnage
Servizio svizzero di taratura
Swiss Calibration Service

Accreditation No.: SCS 0108

Accredited by the Swiss Accreditation Service (SAS)

The Swiss Accreditation Service is one of the signatories to the EA Multilateral Agreement for the recognition of calibration certificates

Glossary:

TSL NORMx,y,z tissue simulating liquid sensitivity in free space

ConvF DCP sensitivity in TSL / NORMx,y,z diode compression point

CF A, B, C, D crest factor (1/duty_cycle) of the RF signal modulation dependent linearization parameters

Polarization φ

φ rotation around probe axis

Polarization 9

9 rotation around an axis that is in the plane normal to probe axis (at measurement center),

i.e., 9 = 0 is normal to probe axis

Connector Angle

information used in DASY system to align probe sensor X to the robot coordinate system

Calibration is Performed According to the Following Standards:

- a) IEEE Std 1528-2013, "IEEE Recommended Practice for Determining the Peak Spatial-Averaged Specific Absorption Rate (SAR) in the Human Head from Wireless Communications Devices: Measurement Techniques", June 2013
- b) IEC 62209-1, ", "Measurement procedure for the assessment of Specific Absorption Rate (SAR) from handheld and body-mounted devices used next to the ear (frequency range of 300 MHz to 6 GHz)", July 2016
- c) IEC 62209-2, "Procedure to determine the Specific Absorption Rate (SAR) for wireless communication devices used in close proximity to the human body (frequency range of 30 MHz to 6 GHz)", March 2010
- d) KDB 865664, "SAR Measurement Requirements for 100 MHz to 6 GHz"

Methods Applied and Interpretation of Parameters:

- NORMx,y,z: Assessed for E-field polarization 9 = 0 (f ≤ 900 MHz in TEM-cell; f > 1800 MHz: R22 waveguide).
 NORMx,y,z are only intermediate values, i.e., the uncertainties of NORMx,y,z does not affect the E²-field uncertainty inside TSL (see below ConvF).
- NORM(f)x,y,z = NORMx,y,z * frequency_response (see Frequency Response Chart). This linearization is implemented in DASY4 software versions later than 4.2. The uncertainty of the frequency response is included in the stated uncertainty of ConvF.
- DCPx,y,z: DCP are numerical linearization parameters assessed based on the data of power sweep with CW signal (no uncertainty required). DCP does not depend on frequency nor media.
- PAR: PAR is the Peak to Average Ratio that is not calibrated but determined based on the signal characteristics
- Ax,y,z; Bx,y,z; Cx,y,z; Dx,y,z; VRx,y,z: A, B, C, D are numerical linearization parameters assessed based on the data of power sweep for specific modulation signal. The parameters do not depend on frequency nor media. VR is the maximum calibration range expressed in RMS voltage across the diode.
- ConvF and Boundary Effect Parameters: Assessed in flat phantom using E-field (or Temperature Transfer Standard for f ≤ 800 MHz) and inside waveguide using analytical field distributions based on power measurements for f > 800 MHz. The same setups are used for assessment of the parameters applied for boundary compensation (alpha, depth) of which typical uncertainty values are given. These parameters are used in DASY4 software to improve probe accuracy close to the boundary. The sensitivity in TSL corresponds to NORMx,y,z * ConvF whereby the uncertainty corresponds to that given for ConvF. A frequency dependent ConvF is used in DASY version 4.4 and higher which allows extending the validity from ± 50 MHz to ± 100 MHz.
- Spherical isotropy (3D deviation from isotropy): in a field of low gradients realized using a flat phantom exposed by a patch antenna.
- Sensor Offset: The sensor offset corresponds to the offset of virtual measurement center from the probe tip (on probe axis). No tolerance required.
- Connector Angle: The angle is assessed using the information gained by determining the NORMx (no uncertainty required).

Probe EX3DV4

SN:7409

Manufactured:

November 24, 2015

Calibrated:

June 25, 2018

Calibrated for DASY/EASY Systems

(Note: non-compatible with DASY2 system!)

DASY/EASY - Parameters of Probe: EX3DV4 - SN:7409

Basic Calibration Parameters

	Sensor X	Sensor Y	Sensor Z	Unc (k=2)
Norm (μV/(V/m) ²) ^A	0.38	0.33	0.38	± 10.1 %
DCP (mV) ^B	100.8	102.3	97.7	

Modulation Calibration Parameters

UID	Communication System Name		A dB	B dB√μV	С	D dB	VR mV	Unc ^t (k=2)
0	CW	×	0.0	0.0	1.0	0.00	157.1	±2.2 %
		Y	0.0	0.0	1.0		172.6	
		Z	0.0	0.0	1.0		175.7	

Note: For details on UID parameters see Appendix.

Sensor Model Parameters

	C1 fE	C2 fF	α V-1	T1 ms.V ⁻²	T2 ms.V⁻¹	T3	T4 V-2	T5 V~1	Т6
<u> </u>	11		٧			ms	•	٧	
Χ	15.40	116.5	36.38	2.655	0.140	4.978	0.000	0.017	1.008
Y	27.94	206.6	35.20	4.338	0.095	4.989	1.642	0.000	1.004
Z	31.47	244.0	37.99	3.819	0.313	5.030	0.103	0.363	1.006

The reported uncertainty of measurement is stated as the standard uncertainty of measurement multiplied by the coverage factor k=2, which for a normal distribution corresponds to a coverage probability of approximately 95%.

A The uncertainties of Norm X,Y,Z do not affect the E²-field uncertainty inside TSL (see Pages 5 and 6).

B Numerical linearization parameter: uncertainty not required.

E Uncertainty is determined using the max, deviation from linear response applying rectangular distribution and is expressed for the square of the field value.

DASY/EASY - Parameters of Probe: EX3DV4 - SN:7409

Calibration Parameter Determined in Head Tissue Simulating Media

f (MHz) ^C	Relative Permittivity ^F	Conductivity (S/m) ^F	ConvF X	ConvF Y	ConvF Z	Alpha ^G	Depth ^G (mm)	Unc (k=2)
750	41.9	0.89	9.91	9.91	9.91	0.44	0.90	± 12.0 %
835	41.5	0.90	9.67	9.67	9.67	0.46	0.85	± 12.0 %
1750	40.1	1.37	8.43	8.43	8.43	0.38	0.80	± 12.0 %
1900	40.0	1.40	8.05	8.05	8.05	0.38	0.84	± 12.0 %
2300	39.5	1,67	7.57	7.57	7.57	0.32	0.80	± 12.0 %
2450	39.2	1.80	7.23	7.23	7.23	0.34	0.86	± 12.0 %
2600	39.0	1.96	. 6.98	6.98	6.98	0.39	0.86	± 12.0 %
5250	35.9	4.71	5.20	5.20	5.20	0.40	1.80	± 13.1 %
5600	35.5	5.07	4.77	4.77	4.77	0.40	1.80	± 13.1 %
5750	35.4	5.22	4.82	4.82	4.82	0.40	1.80	± 13.1 %

Frequency validity above 300 MHz of ± 100 MHz only applies for DASY v4.4 and higher (see Page 2), else it is restricted to ± 50 MHz. The uncertainty is the RSS of the ConvF uncertainty at calibration frequency and the uncertainty for the indicated frequency band. Frequency validity below 300 MHz is ± 10, 25, 40, 50 and 70 MHz for ConvF assessments at 30, 64, 128, 150 and 220 MHz respectively. Above 5 GHz frequency validity can be extended to ± 110 MHz.

At frequencies below 3 GHz, the validity of tissue parameters (ϵ and σ) can be relaxed to \pm 10% if liquid compensation formula is applied to measured SAR values. At frequencies above 3 GHz, the validity of tissue parameters (ϵ and σ) is restricted to \pm 5%. The uncertainty is the RSS of the Coope uncertainty for indicated target tissue parameters.

⁶ Alpha/Depth are determined during calibration. SPEAG warrants that the remaining deviation due to the boundary effect after compensation is always less than ± 1% for frequencies below 3 GHz and below ± 2% for frequencies between 3-6 GHz at any distance larger than half the probe tip diameter from the boundary.

DASY/EASY - Parameters of Probe: EX3DV4 - SN:7409

Calibration Parameter Determined in Body Tissue Simulating Media

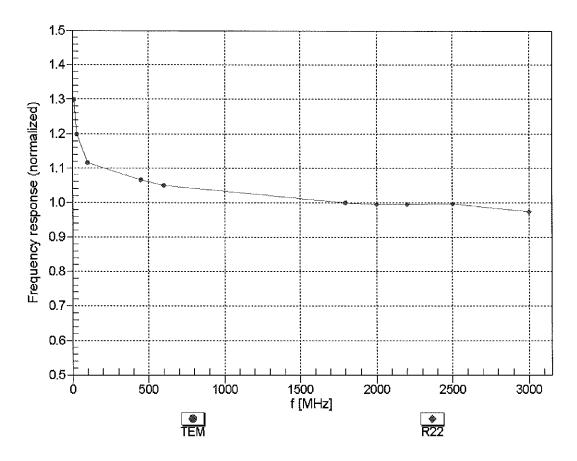
					•			
f (MHz) ^C	Relative Permittivity ^F	Conductivity (S/m) ^F	ConvF X	ConvF Y	ConvF Z	Alpha ^G	Depth ^G (mm)	Unc (k=2)
750	55.5	0.96	9.82	9.82	9.82	0.52	0.84	± 12.0 %
835	55.2	0.97	9.63	9.63	9.63	0.48	0.80	± 12.0 %
1750	53.4	1.49	7.91	7.91	7.91	0.36	0.93	± 12.0 %
1900	53.3	1.52	7.60	7.60	7.60	0.44	0.80	± 12.0 %
2300	52.9	1.81	7.36	7.36	7.36	0.38	0.88	± 12.0 %
2450	52.7	1.95	7.24	7.24	7.24	0.33	0.89	± 12.0 %
2600	52.5	2.16	7.07	7.07	7.07	0.32	0.96	± 12.0 %
5250	48.9	5.36	4.67	4.67	4.67	0.50	1.90	± 13.1 %
5600	48.5	5.77	4.25	4.25	4.25	0.50	1.90	± 13.1 %
5750	48.3	5.94	4.32	4.32	4.32	0.50	1.90	± 13.1 %

^c Frequency validity above 300 MHz of ± 100 MHz only applies for DASY v4.4 and higher (see Page 2), else it is restricted to ± 50 MHz. The uncertainty is the RSS of the ConvF uncertainty at calibration frequency and the uncertainty for the indicated frequency band. Frequency validity below 300 MHz is ± 10, 25, 40, 50 and 70 MHz for ConvF assessments at 30, 64, 128, 150 and 220 MHz respectively. Above 5 GHz frequency validity can be extended to ± 110 MHz.

F At frequencies below 3 GHz, the validity of tissue parameters (ε and σ) can be relaxed to ± 10% if liquid compensation formula is applied to measured SAR values. At frequencies above 3 GHz, the validity of tissue parameters (ε and σ) is restricted to ± 5%. The uncertainty is the RSS of the ConvF uncertainty for indicated target tissue parameters.

GAlpha/Depth are determined during calibration. SPEAG warrants that the remaining deviation due to the boundary effect after compensation is always less than ± 1% for frequencies below 3 GHz and below ± 2% for frequencies between 3-6 GHz at any distance larger than half the probe tip diameter from the boundary.

Frequency Response of E-Field (TEM-Cell:ifi110 EXX, Waveguide: R22)

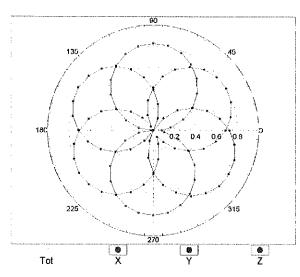


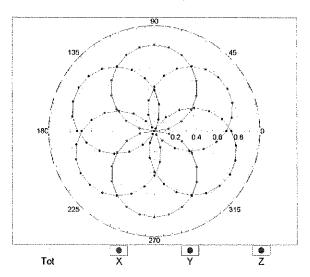
Uncertainty of Frequency Response of E-field: ± 6.3% (k=2)

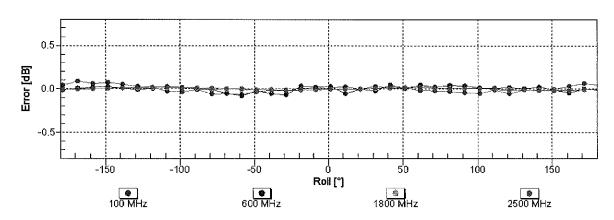
Receiving Pattern (ϕ), $\vartheta = 0^{\circ}$

f=600 MHz,TEM

f=1800 MHz,R22

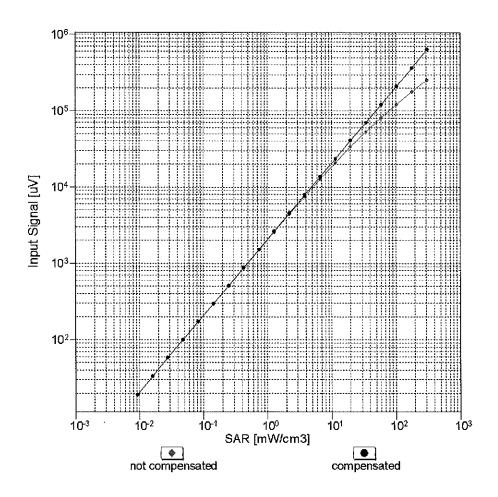


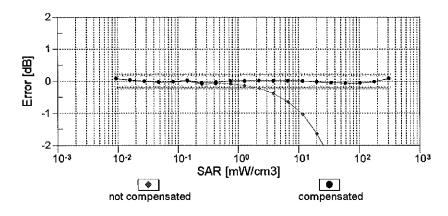




Uncertainty of Axial Isotropy Assessment: ± 0.5% (k=2)

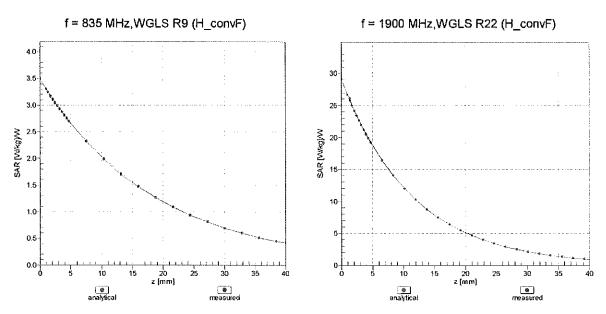
Dynamic Range f(SAR_{head}) (TEM cell , f_{eval}= 1900 MHz)



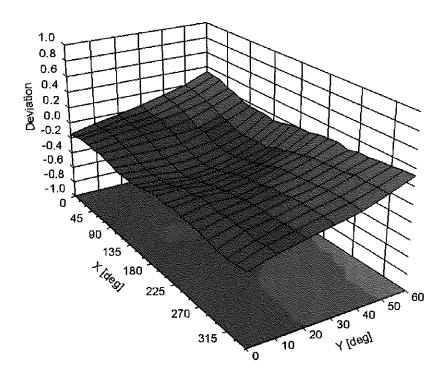



Uncertainty of Linearity Assessment: ± 0.6% (k=2)

Conversion Factor Assessment



Deviation from Isotropy in Liquid Error (φ, θ), f = 900 MHz





EX3DV4- SN:7409 June 25, 2018

DASY/EASY - Parameters of Probe: EX3DV4 - SN:7409

Other Probe Parameters

Sensor Arrangement	Triangular
Connector Angle (°)	41.5
Mechanical Surface Detection Mode	enabled
Optical Surface Detection Mode	disabled
Probe Overall Length	337 mm
Probe Body Diameter	10 mm
Tip Length	9 mm
Tip Diameter	2.5 mm
Probe Tip to Sensor X Calibration Point	1 mm
Probe Tip to Sensor Y Calibration Point	1 mm
Probe Tip to Sensor Z Calibration Point	1 mm
Recommended Measurement Distance from Surface	1.4 mm

Appendix: Modulation Calibration Parameters

ÜID	lix: Modulation Calibration Para Communication System Name		A dB	B dBõV	С	D dB	VR mV	Max Unc ^E (k=2)
0	CW	Х	0.00	0.00	1.00	0.00	157.1	± 2.2 %
		Υ	0.00	0.00	1.00		172.6	
		Z	0.00	0.00	1.00		175.7	
10010- CAA	SAR Validation (Square, 100ms, 10ms)	X	1.25	60.42	5.97	10.00	20.0	± 9.6 %
		Υ	1.37	61.35	6.72		20.0	
10044		Z	1.46	61.54	7.06		20.0	
10011- CAB	UMTS-FDD (WCDMA)	X	0.71	66.47	12.38	0.00	150.0	± 9.6 %
		Y	1.49	76.31	19.52		150.0	
40040	LEEE 000 441 148E 0 4 OU 10 O	Z	0.80	65.38	13.27		150.0	
10012- CAB	IEEE 802.11b WiFi 2.4 GHz (DSSS, 1 Mbps)	Х	0.97	63.61	14.22	0.41	150.0	± 9.6 %
		Y	1.14	65.32	16.39		150.0	
40040	IEEE 000 44 MIEE	Z	1.01	62.66	14.20		150.0	
10013- CAB	IEEE 802.11g WiFi 2.4 GHz (DSSS- OFDM, 6 Mbps)	Х	3.98	66.92	16.39	1.46	150.0	±9.6%
		Υ	4.51	67.09	17.14		150.0	
40004	COM EDD (TDIM COMO)	Z	4.51	66.48	16.81		150.0	
10021- DAC	GSM-FDD (TDMA, GMSK)	X	2.93	68.02	10.47	9.39	50.0	± 9.6 %
		Y	5.30	74.12	13.20		50.0	
40000	CERC FOR (FRIANCE)	Z	8.30	79.26	15.55		50.0	
10023- DAC	GPRS-FDD (TDMA, GMSK, TN 0)	X	2.04	64.26	8.75	9.57	50.0	± 9.6 %
		Υ	3.75	70.52	11.87		50.0	
40004		Z	5.18	74.16	13.81		50.0	
10024- DAC	GPRS-FDD (TDMA, GMSK, TN 0-1)	X	0.77	60.84	5.97	6.56	60.0	± 9.6 %
	44	Y	100.00	98.81	18.33		60.0	
10005		Z	7.39	79.44	14.17		60.0	
10025- DAC	EDGE-FDD (TDMA, 8PSK, TN 0)	Х	2.92	62.32	21.25	12.57	50.0	± 9.6 %
		Y	3.79	70.21	26.28		50.0	***
40000		Z	3.08	62.64	21.59		50.0	
10026- DAC	EDGE-FDD (TDMA, 8PSK, TN 0-1)	Х	4.19	76.79	26.73	9.56	60.0	± 9.6 %
		Υ	5.08	81.51	29.10		60.0	
4000=		Z	4.89	79.35	27.91		60.0	
10027- DAC	GPRS-FDD (TDMA, GMSK, TN 0-1-2)	X	0.43	60.00	4.84	4.80	80.0	± 9.6 %
		Υ	100.00	98.82	17.61		80.0	
10000		Z	99.96	97.90	17.31		0.08	
10028- DAC	GPRS-FDD (TDMA, GMSK, TN 0-1-2-3)	×	0.29	60.00	4.20	3.55	100.0	± 9.6 %
		Υ	100.00	100.72	17.79		100.0	
40000	FDOE FOR (TDAM STORY	Z	0.57	63.31	6.83		100.0	
10029- DAC	EDGE-FDD (TDMA, 8PSK, TN 0-1-2)	X	3.08	70.55	22.84	7.80	80.0	± 9.6 %
		Y	3.50	73.17	24.28		80.0	
10030-	IEEE 802.15.1 Bluetooth (GFSK, DH1)	Z X	3,45 0.52	72.07 60.00	23.57 4.79	5.30	80.0 70.0	± 9.6 %
CAA		Υ	1.54	67.33	0.00		70.0	
CAA		1 1			9.06		70.0	
CAA		7	1 17	65.26	ייות עבן ן			
10031-	IEEE 802.15.1 Bluetooth (GFSK, DH3)	Z X	1.17 0.04	65.26 196.26	8,49 30.81	1.88	70.0 100.0	± 9.6 %
	IEEE 802.15.1 Bluetooth (GFSK, DH3)					1.88		± 9.6 %

June 25, 2018

10032-	IEEE 802.15.1 Bluetooth (GFSK, DH5)	Х	0.00	86.08	35.43	1,17	100.0	± 9.6 %
CAA	1222 GOZITON Blastestin (Gr. Gr.) Brito)					,,,,		
		Υ	99.99	344.89	100.44		100.0	
		Ζ	1.14	132.41	13.71		100.0	
10033~ CAA	IEEE 802.15.1 Bluetooth (PI/4-DQPSK, DH1)	Х	0.95	60.75	6.54	5.30	70.0	±9.6 %
······		Υ	4.98	80.79	18.23		70.0	
		Z	3.25	75.39	16.74		70.0	
10034- CAA	IEEE 802.15.1 Bluetooth (PI/4-DQPSK, DH3)	Х	3.04	65.72	5.34	1.88	100.0	± 9.6 %
		Υ	1.68	70.56	12.82		100.0	
		Z	0.99	64.34	10.07		100.0	
10035- CAA	IEEE 802.15.1 Bluetooth (PI/4-DQPSK, DH5)	Х	24.75	218.80	26.78	1.17	100.0	± 9.6 %
		Y	1.37	69.43	12.15		100.0	
40000	1 1 1 1 1 1 1 1 1 1 1 1 1 1 1 1 1 1 1	Z	0.77	62.85	8.95		100.0	
10036- CAA	IEEE 802.15.1 Bluetooth (8-DPSK, DH1)	X	0.94	60.83	6.63	5.30	70.0	± 9.6 %
		Y	7.23	85.73	19.90		70.0	
4000=		Z	3.94	78.17	17.83		70.0	1000
10037- CAA	IEEE 802.15.1 Bluetooth (8-DPSK, DH3)	X	1.41	63.61	4.82	1.88	100.0	± 9.6 %
		Y	1.40	68.85	12.14		100.0	
40000	Immer ooo as a mile and a month of the	Z	0.93	63.88	9.84		100.0	1000
10038- CAA	IEEE 802.15.1 Bluetooth (8-DPSK, DH5)	Х	26.17	217.46	26.16	1.17	100.0	± 9.6 %
		Y	1.45	70.29	12.67		100.0	
40000	ODMA 2020 (4: DTT DO4)	Z	0.78	63.02	9.17	0.00	100.0	
10039- CAB	CDMA2000 (1xRTT, RC1)	X	21.96	306.20	30.49	0,00	150.0	± 9.6 %
		Υ	1.63	72.13	12.95		150.0	
		Z	0.63	61.62	7.75		150.0	
10042- CAB	IS-54 / IS-136 FDD (TDMA/FDM, PI/4- DQPSK, Halfrate)	X	1.01	60.95	6.26	7.78	50.0	± 9.6 %
		Y	1.74	65.58	9.03		50.0	
		Z.	1.77	65.58	9.34		50.0	
10044- CAA	IS-91/EIA/TIA-553 FDD (FDMA, FM)	Х	0.10	124.30	3.45	0.00	150.0	± 9.6 %
		Υ	0.01	119.74	2.99		150.0	
		Z	0.14	123.41	9.03		150.0	
10048- CAA	DECT (TDD, TDMA/FDM, GFSK, Full Slot, 24)	Х	2.82	62.25	9.34	13.80	25.0	± 9.6 %
······		Υ	3.46	64.98	10.90		25.0	
		Z	4.35	67.54	12.61		25.0	
10049- CAA	DECT (TDD, TDMA/FDM, GFSK, Double Slot, 12)	Х	2.47	64.28	8.96	10.79	40.0	± 9.6 %
		Y	3,27	67.55	10.82		40.0	
40050		Z	4.02	69.88	12.36		40.0	
10056- CAA	UMTS-TDD (TD-SCDMA, 1.28 Mcps)	Х	2.81	66.64	10.78	9.03	50.0	± 9.6 %
		Y	11.82	86.24	20.09		50.0	
40050	FDOT FDD /FDLLL SDOK TV S 4 S 5	Z	9.59	84.12	20.02		50.0	
10058- DAC	EDGE-FDD (TDMA, 8PSK, TN 0-1-2-3)	X	2.65	68.11	20,96	6.55	100.0	± 9.6 %
		Y	2.94	70.05	22.07		100.0	
10059-	IEEE 802.11b WiFi 2.4 GHz (DSSS, 2	Z X	2.91 0.95	69.15 64.02	14.39	0.61	100,0 110.0	± 9.6 %
CAB	Mbps)	Y	4 4 4	60 40	16.00		440.0	
			1.14	66.10 63.23	16.82		110.0	
10060-	IEEE 802.11b WiFi 2.4 GHz (DSSS, 5.5	Z	1.00 1.76	81.26	14.55	1 20	110.0	TUC D/
CAB	Mbps)				19.48	1.30	110.0	± 9.6 %
		Y	100.00	150.16	40.00		110.0	
		<u>Z</u>	1.90	81.85	20.27		110.0	1

EX3DV4-SN:7409

10082	10061- CAB	IEEE 802.11b WiFi 2.4 GHz (DSSS, 11 Mbps)	X	1.18	69.71	16.58	2.04	110.0	± 9.6 %
Tele			1 🗸	1 0/	70 20	24.00	*****	440.0	
10082	······						***************************************		
CAC	10062-	IEEE 802 11a/b WIEI 5 CHz (OEDM 6					0.40		1000
LEEE 802.11a/h WiFi 5 GHz (OFDM, 9 X 3.81 66.43 16.23 100.0 ± 9.6							0.49		± 9.6 %
10063-									
CAC	40000								
Table							0.72		± 9.6 %
10064- IEEE 802.11a/h WiFi 5 GHz (OFDM, 12 X 3.97 67.23 16.12 0.86 100.0 ± 9.6									
CAC Mbps									
Tooles				3.97			0.86		± 9.6 %
10066- CAC Mbps Y 4.42 67.15 16.92 100.0 ± 9.6								100.0	
CAC Mbps				4.55	66.72	16.52		100.0	
10066-			X	3.85	66.82	16.06	1.21	100.0	± 9.6 %
Toolege			Υ	4.42	67.15	16.92	****	100.0	
10066-							*****		
Y 4.41 67.05 17.01 100.0 10067- 10067- 10068- 1							1.46		± 9.6 %
TOOR TOOR			Y	4.41	67.05	17.01		100.0	
10067- IEEE 802.11a/h WiFi 5 GHz (OFDM, 36 X 4.01 66.66 16.35 2.04 100.0 ± 9.6									
Y 4.65 67.23 17.40 100.0 100.0 10068-	•				<u> </u>		2.04		± 9.6 %
Tools	***************************************		Y	4.65	67.23	17.40	,,,,,,	100.0	
LEEE 802.11a/h WiFi 5 GHz (OFDM, 48 X 4.12 66.97 16.78 2.55 100.0 ± 9.6									
Y 4.69 67.14 17.56 100.0							2.55		± 9.6 %
Toolege			Y	4 69	67 14	17.56		100.0	
IEEE 802.11a/h WiFi 5 GHz (OFDM, 54 X 4.11 66.73 16.77 2.67 100.0 ± 9.6									
Y 4.72 67.08 17.69 100.0							2.67		± 9.6 %
Tell Tell	***************************************		$\top_{\mathbf{Y}}$	4 72	67.08	17.69		100.0	
10071-									
Y 4.59 67.07 17.37 100.0 2 4.60 66.53 17.10 100.0 10072- IEEE 802.11g WiFi 2.4 GHz (DSSS/OFDM, 12 Mbps)							1.99		± 9.6 %
Table Tabl		,,,,,,,,,,,,,,,,,,,,,,,,,,,,,,,,,,,,,,,	V	4 59	67.07	17 37		100.0	
Too Too									
Y 4.51 67.19 17.50 100.0							2.30		± 9.6 %
Z 4.54 66.70 17.26 100.0 10073-	0, 12	(DOGGIGI DIII, 12 IIIDPO)	 	4.51	67 19	17.50		100.0	
10073-			_						
Y 4.56 67.35 17.81 100.0 10074- CAB IEEE 802.11g WiFi 2.4 GHz (DSSS/OFDM, 24 Mbps) X 4.11 67.36 17.40 3.30 100.0 ± 9.6 CAB (DSSS/OFDM, 24 Mbps) Y 4.57 67.31 17.95 100.0 ± 9.6 CAB (DSSS/OFDM, 24 Mbps) Z 4.60 66.82 17.73 100.0			X				2.83		± 9.6 %
Z 4.59 66.87 17.58 100.0		,	Y	4,56	67.35	17.81		100.0	
10074- CAB IEEE 802.11g WiFi 2.4 GHz (DSSS/OFDM, 24 Mbps) X 4.11 67.36 17.40 3.30 100.0 ± 9.6 CAB (DSSS/OFDM, 24 Mbps) Y 4.57 67.31 17.95 100.0									
Y 4.57 67.31 17.95 100.0 Z 4.60 66.82 17.73 100.0 10075- CAB (DSSS/OFDM, 36 Mbps) Y 4.58 67.25 18.15 90.0 Z 4.61 66.79 17.96 90.0 10076- CAB (DSSS/OFDM, 48 Mbps) Y 4.61 67.08 18.28 90.0 Z 4.65 66.67 18.13 90.0 10077- CAB (DSSS/OFDM, 54 Mbps) Y 4.28 67.60 18.06 4.30 90.0 ± 9.6							3.30		± 9.6 %
Z 4.60 66.82 17.73 100.0 10075- IEEE 802.11g WiFi 2.4 GHz	***************************************		TY	4.57	67.31	17.95		100.0	
10075- CAB IEEE 802.11g WiFi 2.4 GHz (DSSS/OFDM, 36 Mbps) X 4.18 67.58 17.73 3.82 90.0 ± 9.6 Y 4.58 67.25 18.15 90.0 Z 4.61 66.79 17.96 90.0 10076- CAB IEEE 802.11g WiFi 2.4 GHz (DSSS/OFDM, 48 Mbps) X 4.24 67.48 17.91 4.15 90.0 ± 9.6 Y 4.61 67.08 18.28 90.0 2 4.65 66.67 18.13 90.0 10077- CAB IEEE 802.11g WiFi 2.4 GHz (DSSS/OFDM, 54 Mbps) X 4.28 67.60 18.06 4.30 90.0 ± 9.6									
Y 4.58 67.25 18.15 90.0 Z 4.61 66.79 17.96 90.0 10076- IEEE 802.11g WiFi 2.4 GHz X 4.24 67.48 17.91 4.15 90.0 ± 9.6 CAB (DSSS/OFDM, 48 Mbps) Y 4.61 67.08 18.28 90.0 Z 4.65 66.67 18.13 90.0 10077- IEEE 802.11g WiFi 2.4 GHz X 4.28 67.60 18.06 4.30 90.0 ± 9.6 (DSSS/OFDM, 54 Mbps)							3.82		± 9.6 %
Z 4.61 66.79 17.96 90.0 10076- IEEE 802.11g WIFi 2.4 GHz X 4.24 67.48 17.91 4.15 90.0 ± 9.6 CAB (DSSS/OFDM, 48 Mbps) Y 4.61 67.08 18.28 90.0 Z 4.65 66.67 18.13 90.0 10077- IEEE 802.11g WIFi 2.4 GHz X 4.28 67.60 18.06 4.30 90.0 ± 9.6 CAB (DSSS/OFDM, 54 Mbps)			Y	4.58	67.25	18.15		90.0	
10076- CAB IEEE 802.11g WiFi 2.4 GHz (DSSS/OFDM, 48 Mbps) X 4.24 67.48 17.91 4.15 90.0 ± 9.6 Y 4.61 67.08 18.28 90.0 Z 4.65 66.67 18.13 90.0 10077- CAB IEEE 802.11g WiFi 2.4 GHz (DSSS/OFDM, 54 Mbps) X 4.28 67.60 18.06 4.30 90.0 ± 9.6	···	A							
Y 4.61 67.08 18.28 90.0 Z 4.65 66.67 18.13 90.0 10077- CAB IEEE 802.11g WiFi 2.4 GHz (DSSS/OFDM, 54 Mbps) X 4.28 67.60 18.06 4.30 90.0 ± 9.6							4.15	·	± 9.6 %
Z 4.65 66.67 18.13 90.0		, , , , , , , , , , , , , , , , , , , ,	TY	4.61	67.08	18.28		90.0	
10077- IEEE 802.11g WiFi 2.4 GHz X 4.28 67.60 18.06 4.30 90.0 ± 9.6 (DSSS/OFDM, 54 Mbps)								+	
			X				4.30		± 9.6 %
1 1 4.04 07.10 10.41 1 30.0	UND	(DOGO/OT DIVI, OT WIDPS)	1 🗸	4 64	67.18	18 // 1	<u> </u>	an n	
Z 4.68 66.76 18.25 90.0									

10081- CAB	CDMA2000 (1xRTT, RC3)	X	7.85	258.95	40.09	0.00	150.0	± 9.6 %
		Y	0.57	64.50	9.19		150.0	
	***************************************	Z	0.37	60.00	6.09		150.0	
10082- CAB	IS-54 / IS-136 FDD (TDMA/FDM, PI/4- DQPSK, Fullrate)	Х	72.13	59.07	0.77	4.77	80.0	± 9.6 %
		Y	7.02	60.09	1.53		80.0	***************************************
		Z	7.63	60.12	1.53		80.0	
10090- DAC	GPRS-FDD (TDMA, GMSK, TN 0-4)	X	0.78	60.88	6.00	6.56	60.0	± 9.6 %
		Y	100.00	98.83	18.35		60.0	
10097- CAB	UMTS-FDD (HSDPA)	Z X	8.66 1.12	80.77 65.69	14.58 11.46	0.00	60.0 150.0	± 9.6 %
		Υ	2.39	74.48	18.29		150.0	
		Z	1.58	66.95	14.31		150.0	
10098- CAB	UMTS-FDD (HSUPA, Subtest 2)	Х	1.11	65.81	11.55	0.00	150.0	± 9.6 %
		Υ	2.34	74.47	18.31		150.0	
		Z	1.54	66.88	14.28		150.0	
10099- DAC	EDGE-FDD (TDMA, 8PSK, TN 0-4)	Х	4.22	76.90	26.77	9.56	60.0	±9.6%
		Y	5.12	81.66	29.15		60.0	
40400	LTE EDD (OO EDMA 4000' ED 00	Z	4.92	79.46	27.95	0.00	60.0	
10100- CAD	LTE-FDD (SC-FDMA, 100% RB, 20 MHz, QPSK)	X	2.39	69.31	16.37	0.00	150.0	± 9.6 %
		Z	3.20	72.58	18.18		150.0	
10101- CAD	LTE-FDD (SC-FDMA, 100% RB, 20 MHz, 16-QAM)	X	2.69 2.61	68.81 67.07	15.94 15.44	0.00	150.0 150.0	± 9.6 %
	THILE, TO QUIII)	Y	3.12	68.53	16.66		150.0	
		Z	2.91	66.65	15.40		150.0	
10102- CAD	LTE-FDD (SC-FDMA, 100% RB, 20 MHz, 64-QAM)	X	2.71	67.23	15.58	0.00	150.0	± 9.6 %
		Υ	3.22	68.53	16.74		150.0	
		Z	3.02	66.72	15.54		150.0	
10103- CAD	LTE-TDD (SC-FDMA, 100% RB, 20 MHz, QPSK)	Х	3.72	71.26	18.49	3.98	65.0	± 9.6 %
		Υ	4.70	73.63	19.84		65.0	
***************************************		Z	4.41	71.81	18.98		65.0	
10104- CAD	LTE-TDD (SC-FDMA, 100% RB, 20 MHz, 16-QAM)	X	3.95	69.27	17.90	3.98	65.0	± 9.6 %
		Y	4.71	71.04	19.29		65.0	
10105- CAD	LTE-TDD (SC-FDMA, 100% RB, 20 MHz, 64-QAM)	X	4.63 3.78	70.10 68.25	18.86 17.72	3.98	65.0 65.0	± 9.6 %
		Y	4.47	69.73	18.97	1	65.0	
		Z	4,37	68.68	18.48		65.0	
10108- CAE	LTE-FDD (SC-FDMA, 100% RB, 10 MHz, QPSK)	×	1.98	69.15	15.95	0.00	150.0	± 9.6 %
		Y	2.77	72.39	18.20		150.0	
		Z	2.29	68.22	15.72		150.0	
10109- CAE	LTE-FDD (SC-FDMA, 100% RB, 10 MHz, 16-QAM)	X	2.19	67.24	14.70	0.00	150.0	± 9.6 %
		Y	2.80	69.06	16.71		150.0	<u> </u>
10110- CAE	LTE-FDD (SC-FDMA, 100% RB, 5 MHz, QPSK)	Z X	2.54 1.35	66.58 66.94	15.14 13.41	0.00	150.0 150.0	± 9.6 %
		Y	2.32	72.63	18.00		150.0	<u> </u>
		Z	1.78	67.28	14.92		150.0	
10111- CAE	LTE-FDD (SC-FDMA, 100% RB, 5 MHz, 16-QAM)	X	1.58	65.90	12.12	0.00	150.0	± 9.6 %
		Y	2.81	72.30	17.60		150.0	
		Z	2.22	67.49	14.99		150.0	

10112- CAE	LTE-FDD (SC-FDMA, 100% RB, 10 MHz, 64-QAM)	Х	2.30	67.45	14.81	0.00	150.0	± 9.6 %
		Υ	2.93	69.12	16.76		150.0	
		Z	2.66	66.72	15.26		150.0	
10113- CAE	LTE-FDD (SC-FDMA, 100% RB, 5 MHz, 64-QAM)	Х	1.64	65.77	12.05	0.00	150.0	±9.6 %
		Υ	2.95	72.32	17.65		150.0	
		Ζ	2.37	67.73	15.17		150.0	
10114- CAC	IEEE 802.11n (HT Greenfield, 13.5 Mbps, BPSK)	Х	4.34	66.99	16.28	0.00	150.0	± 9.6 %
***		Υ	4.86	67.57	16.78		150.0	
40445	IEEE OOD 44 (UEO COLLOCAL)	Z	4.82	66.90	16.32		150.0	
10115- CAC	IEEE 802.11n (HT Greenfield, 81 Mbps, 16-QAM)	X	4.58	67.29	16.33	0.00	150.0	± 9.6 %
		Y	5.08	67.61	16.77		150.0	
10116-	IEEE 000 44- (UT 06-14 405 M)	Z	5.06	66.98	16.35		150.0	
CAC	IEEE 802.11n (HT Greenfield, 135 Mbps, 64-QAM)	Х	4.40	67.26	16.31	0.00	150.0	± 9.6 %
		Y	4.93	67.75	16.79		150.0	
40447	IEEE 000 44- /UEAE 1 40 511	Z	4.89	67.04	16.31		150.0	
10117- CAC	IEEE 802.11n (HT Mixed, 13.5 Mbps, BPSK)	X	4.33	66.90	16.26	0.00	150.0	± 9.6 %
		Y	4.84	67.46	16.74		150.0	
40440	IEEE 000 44 - /UTAK L 04 AM	Z	4.79	66.75	16.26		150.0	
10118- CAC	IEEE 802.11n (HT Mixed, 81 Mbps, 16-QAM)	X	4.58	67.24	16.31	0.00	150.0	±9.6%
***************************************		Y	5.15	67.78	16.86		150.0	
40440	FEET COO 44 (UTAN) A 40 F NN	Z	5.14	67.21	16.48		150.0	
10119- CAC	IEEE 802.11n (HT Mixed, 135 Mbps, 64-QAM)	Х	4.39	67.16	16.27	0.00	150.0	± 9.6 %
		Υ	4.94	67.78	16.81		150.0	
		Z	4.90	67.08	16.34		150.0	
10140- CAD	LTE-FDD (SC-FDMA, 100% RB, 15 MHz, 16-QAM)	Х	2.65	67.18	15.35	0.00	150.0	± 9.6 %
		Υ	3.23	68.57	16.65		150.0	
		Z	3.03	66.74	15.44		150.0	
10141- CAD	LTE-FDD (SC-FDMA, 100% RB, 15 MHz, 64-QAM)	X	2.80	67.68	15.68	0.00	150.0	± 9.6 %
		Υ	3.37	68.79	16.86		150.0	
		Z	3.16	66.97	15.67		150.0	
10142- CAD	LTE-FDD (SC-FDMA, 100% RB, 3 MHz, QPSK)	X	0.71	61.44	8.06	0.00	150.0	± 9.6 %
		Υ	2.27	74.06	17.56		150.0	
		Z	1.48	66.51	13.59		150.0	
10143- CAD	LTE-FDD (SC-FDMA, 100% RB, 3 MHz, 16-QAM)	Х	0.73	60.00	6.15	0.00	150.0	± 9.6 %
		Υ	2.80	73.44	16.54		150.0	
10111	LTT TDD (00 50)	Z	1.85	66.55	13.15		150.0	
10144- CAD	LTE-FDD (SC-FDMA, 100% RB, 3 MHz, 64-QAM)	Х	0.73	60.00	5.65	0.00	150.0	± 9.6 %
		Y	1.85	66.75	12.85		150.0	<u></u>
40445	LTE EDD (OO EDMA 4000) ED 44	Z	1.61	64.01	11.28		150.0	
10145- CAE	LTE-FDD (SC-FDMA, 100% RB, 1.4 MHz, QPSK)	Х	5.16	385.51	36.59	0.00	150.0	± 9.6 %
		Y	0.54	60.00	5.91		150.0	
10146-	LTE-FDD (SC-FDMA, 100% RB, 1.4	Z	0.58	60.00	5.88 0.00	0.00	150.0 150.0	± 9.6 %
CAE	MHz, 16-QAM)						<u> </u>	
		Y	0.74	60.00	4.95		150.0	
40447	LTE EDD (OO EDAMA 4000) ED 44	Z	0.80	60.00	5.53	0.00	150.0	
10147- CAE	LTE-FDD (SC-FDMA, 100% RB, 1.4 MHz, 64-QAM)	X	0.00	60.00	0.00	0.00	150.0	± 9.6 %
		Υ	0.60	58.26	3.86		150.0	
		Z	0.82	60.00	5.58		150.0	

				т				
10149-	LTE-FDD (SC-FDMA, 50% RB, 20 MHz,	X	2.21	67.36	14.78	0.00	150.0	± 9.6 %
CAD	16-QAM)			20.40	40		4000	
		Y	2.81	69.16	16.77		150.0	
40450	LTE EDD (OO EDMA 500) DD 00 MUL	Z	2.55	66.65	15.19		150.0	
10150- CAD	LTE-FDD (SC-FDMA, 50% RB, 20 MHz, 64-QAM)	X	2.32	67.56	14.88	0.00	150.0	± 9.6 %
CAD	04-Q/NIVI)	Y	2.94	69.22	16.82		150.0	
		Ż	2.67	66.78	15.30		150.0	
10151-	LTE-TDD (SC-FDMA, 50% RB, 20 MHz,	X	3.66	73.29	18.78	3.98	65.0	± 9.6 %
CAD	QPSK)	^	0.00	70.20	10.70	0.00	00.0	1 3.0 /0
·		Y	4.98	76.80	21.12		65.0	
***************************************		Z	4.55	74.40	20.06		65.0	
10152-	LTE-TDD (SC-FDMA, 50% RB, 20 MHz,	X	3.31	68.29	16.15	3.98	65.0	± 9.6 %
CAD	16-QAM)							
		Υ	4.23	70.96	18.67		65.0	
		Ζ	4.14	69.89	18.22		65.0	
10153-	LTE-TDD (SC-FDMA, 50% RB, 20 MHz,	Х	3.64	69.78	17.29	3.98	65.0	± 9.6 %
CAD	64-QAM)				****			
		Υ	4.61	72.30	19.68	····	65.0	
		Z	4.49	71.11	19.19		65.0	
10154-	LTE-FDD (SC-FDMA, 50% RB, 10 MHz,	Х	1.38	67.29	13.63	0.00	150.0	± 9.6 %
CAE	QPSK)	 , 	0.40	70.00	40.05		450.0	
		Y	2.40	73.30	18.35		150.0	
10155-	LTE-FDD (SC-FDMA, 50% RB, 10 MHz,	X	1.82	67.63 66.02	15.14	0.00	150.0	1000
CAE	16-QAM)	^	1.60	00.02	12.20	0.00	150.0	± 9.6 %
<u> </u>	TO-QAIVI)	Y	2.83	72.40	17.66		150.0	
		Ż	2.23	67.54	15.03		150.0	
10156-	LTE-FDD (SC-FDMA, 50% RB, 5 MHz,	X	0.51	60.00	5.91	0.00	150.0	± 9.6 %
CAE	QPSK)	^	0.01	00.00	0.01	0.00	100.0	2 0.0 70
		Υ	2.15	74.23	16.90		150.0	
		Z	1.25	65.50	12.43		150.0	
10157-	LTE-FDD (SC-FDMA, 50% RB, 5 MHz,	X	0.57	60.00	4.69	0.00	150.0	± 9.6 %
CAE	16-QAM)					****		
		Y	1.61	66.51	12.13		150.0	
		Ζ	1.35	63.41	10.38	****	150.0	-
10158-	LTE-FDD (SC-FDMA, 50% RB, 10 MHz,	Χ	1.65	65.90	12.13	0.00	150.0	±9.6%
CAE	64-QAM)							
		Υ	2.98	72.51	17.74		150.0	
		Ζ	2.38	67.83	15.24		150.0	
10159-	LTE-FDD (SC-FDMA, 50% RB, 5 MHz,	X	0.59	60.00	4.69	0.00	150.0	±9.6%
CAE	64-QAM)							
		Y	1.68	66.77	12.27		150.0	
10100	LTE EDB (SO EDIAL BOX DB (ELVI)	Ζ	1.39	63.54	10.48		150.0	
10160-	LTE-FDD (SC-FDMA, 50% RB, 15 MHz,	X	1.93	68.16	15.00	0.00	150.0	± 9.6 %
CAD	QPSK)	 , 	0.70	74.00	4"7 "74		450.0	
		Y Z	2.76	71.39	17.74		150.0	
10161-	LTE-FDD (SC-FDMA, 50% RB, 15 MHz,	X	2.38	67.93	15.64	0.00	150.0	+000
CAD	16-QAM)	^	2.12	67,05	14.02	0.00	150.0	± 9.6 %
O, (D	10 80 (141)	Y	2.84	69.35	16.71		150.0	
,		Z	2.55	66.69	15.09		150.0	
10162-	LTE-FDD (SC-FDMA, 50% RB, 15 MHz,	X	2.21	67.37	14.17	0.00	150.0	± 9.6 %
CAD	64-QAM)	^	6.6 I	01.01	1-7.17	0.00	150.0	T 2.0 70
		Y	2.96	69.65	16.87		150.0	
		Ż	2.66	66.96	15.26		150.0	
10166-	LTE-FDD (SC-FDMA, 50% RB, 1.4 MHz,	X	2.13	65.17	17.70	3.01	150.0	± 9.6 %
CAE	QPSK)	`		1		"."		_ 5.5 /5
***************************************		Y	3.00	69.75	19.60		150.0	
						l		1
		Z	2.90	67.96	10.43	1	100.0	
10167-	LTE-FDD (SC-FDMA, 50% RB, 1.4 MHz,	Z	2.90 1.98	67.96 65.92	18.43 17.43	3.01	150.0 150.0	± 9.6 %
10167- CAE	LTE-FDD (SC-FDMA, 50% RB, 1.4 MHz, 16-QAM)	Х				3.01	; 	± 9.6 %
						3.01	; 	± 9.6 %

10168- CAE	LTE-FDD (SC-FDMA, 50% RB, 1.4 MHz, 64-QAM)	Х	2.18	68.43	19.32	3.01	150.0	± 9.6 %
		Y	4.55	78.58	22.96	***************************************	150.0	
		Z	3.73	73.08	20.34	······	150.0	
10169- CAD	LTE-FDD (SC-FDMA, 1 RB, 20 MHz, QPSK)	Х	1.87	64.00	17.04	3.01	150.0	± 9.6 %
		Υ	2.53	68.75	19.16		150.0	
		Z	2.36	66.10	17.52		150.0	
10170- CAD	LTE-FDD (SC-FDMA, 1 RB, 20 MHz, 16-QAM)	X	1.85	66.74	18.73	3.01	150.0	± 9.6 %
		Y	3.84	78.32	23.19		150.0	
40474		Z	2.87	70.66	19.54		150.0	
10171- AAD	LTE-FDD (SC-FDMA, 1 RB, 20 MHz, 64-QAM)	X	1.59	63.66	15.82	3.01	150.0	± 9.6 %
		Υ	2.83	71.75	19.17		150.0	
40470	LTE TOD (CO EDIA)	Z	2.39	66.90	16.66		150.0	
10172- CAD	LTE-TDD (SC-FDMA, 1 RB, 20 MHz, QPSK)	X	1.63	66.94	19.47	6.02	65.0	± 9.6 %
		Y	2.64	75.18	23.09		65.0	
40472	LTC TDD (OC EDMA 4 DD COAR)	Z	2.68	72.94	21.86		65.0	
10173- CAD	LTE-TDD (SC-FDMA, 1 RB, 20 MHz, 16-QAM)	X	1.75	70.70	19.61	6.02	65.0	± 9.6 %
		Υ	6.55	90.87	26.66		65.0	
40474	LTC TDD (CO CDM) 4 DD CO HI	Z	4.15	79.90	22.82		65.0	
10174- CAD	LTE-TDD (SC-FDMA, 1 RB, 20 MHz, 64-QAM)	Х	1.33	66.12	16.85	6.02	65.0	± 9.6 %
		Υ	3.87	81.08	22.62		65.0	
40475	LTC FDD (OO FDLIA (DD (O L)	Z	2.77	72,65	19.43		65.0	
10175- CAE	LTE-FDD (SC-FDMA, 1 RB, 10 MHz, QPSK)	Х	1.85	63.78	16.81	3.01	150.0	± 9.6 %
		Υ	2.49	68.40	18.88		150.0	
		Z	2.33	65.83	17.28		150.0	
10176- CAE	LTE-FDD (SC-FDMA, 1 RB, 10 MHz, 16-QAM)	Х	1.86	66.75	18.74	3.01	150.0	± 9.6 %
		Υ	3.85	78.36	23.20		150.0	
		Z	2.87	70.68	19.55		150.0	
10177- CAG	LTE-FDD (SC-FDMA, 1 RB, 5 MHz, QPSK)	Х	1.86	63.82	16.84	3.01	150.0	± 9.6 %
		Υ	2.51	68.53	18.95		150.0	
		Z	2.34	65.93	17.35		150.0	·
10178- CAE	LTE-FDD (SC-FDMA, 1 RB, 5 MHz, 16-QAM)	X	1.85	66.70	18.70	3.01	150.0	± 9.6 %
		Υ	3.81	78.15	23.10		150.0	
		Z	2.85	70.55	19.47		150.0	
10179- CAE	LTE-FDD (SC-FDMA, 1 RB, 10 MHz, 64-QAM)	X	1.70	65.12	17.16	3.01	150.0	± 9.6 %
		Y	3.27	74.82	21.01		150.0	
40400	1	Z	2.59	68.61	17.93		150.0	
10180- CAE	LTE-FDD (SC-FDMA, 1 RB, 5 MHz, 64-QAM)	X	1.59	63.66	15.82	3.01	150.0	± 9.6 %
		Υ	2.82	71.71	19.14		150.0	
		Z	2.39	66.88	16.63		150.0	
10181- CAD	LTE-FDD (SC-FDMA, 1 RB, 15 MHz, QPSK)	X	1.86	63.82	16.84	3.01	150.0	± 9.6 %
		Υ	2.50	68.51	18.95		150.0	
		Z	2.34	65.92	17.34		150.0	
10182- CAD	LTE-FDD (SC-FDMA, 1 RB, 15 MHz, 16-QAM)	Х	1.85	66.68	18.69	3.01	150.0	± 9.6 %
		Y	3.80	78.11	23.08		150.0	
		Z	2.85	70.52	19.45		150.0	
10183- AAC	LTE-FDD (SC-FDMA, 1 RB, 15 MHz, 64-QAM)	Х	1.59	63.65	15.80	3.01	150.0	± 9.6 %
		Υ	2.82	71.68	19.12		150.0	
		Z	2.38	66.86	16.62		150.0	

10184- CAD	LTE-FDD (SC-FDMA, 1 RB, 3 MHz, QPSK)	Х	1.86	63.84	16.85	3.01	150.0	± 9.6 %
		Υ	2.51	68.55	18.97	***************************************	150.0	
		Z	2.35	65.96	17.36		150.0	
10185- CAD	LTE-FDD (SC-FDMA, 1 RB, 3 MHz, 16-QAM)	X	1.86	66.74	18.73	3.01	150.0	± 9.6 %
		Υ	3.83	78.22	23.13		150.0	
		Z	2.86	70.59	19.49		150.0	
10186- AAD	LTE-FDD (SC-FDMA, 1 RB, 3 MHz, 64-QAM)	X	1.59	63.69	15.83	3.01	150.0	± 9.6 %
		Υ	2.83	71.76	19.16		150.0	
		Ζ	2.39	66.91	16.65		150.0	
10187- CAE	LTE-FDD (SC-FDMA, 1 RB, 1.4 MHz, QPSK)	Х	1.87	63.97	16.99	3.01	150.0	± 9.6 %
		Υ	2.53	68.67	19.08		150.0	
		Z	2.36	66.04	17.45		150.0	
10188- CAE	LTE-FDD (SC-FDMA, 1 RB, 1.4 MHz, 16-QAM)	X	1.89	67.14	19.05	3.01	150.0	± 9.6 %
		Υ	4.00	79.20	23.64		150.0	
		Z	2.94	71.15	19.86		150.0	
10189- AAE	LTE-FDD (SC-FDMA, 1 RB, 1.4 MHz, 64-QAM)	Х	1.61	63.93	16.07	3.01	150.0	± 9.6 %
		Υ	2.91	72.32	19.52		150.0	
		Z	2.43	67.24	16.90		150.0	
10193- CAC	IEEE 802.11n (HT Greenfield, 6.5 Mbps, BPSK)	Х	3.74	67.40	15.79	0.00	150.0	± 9.6 %
		Υ	4.29	67.57	16.55		150.0	
		Z	4.20	66.51	15.90		150.0	
10194- CAC	IEEE 802.11n (HT Greenfield, 39 Mbps, 16-QAM)	Х	3.82	67.41	15.90	0.00	150.0	± 9.6 %
		Y	4.40	67.71	16.67		150.0	
		Z	4.32	66.72	16.05		150.0	
10195- CAC	IEEE 802.11n (HT Greenfield, 65 Mbps, 64-QAM)	Х	3.83	67.37	15.89	0.00	150.0	± 9.6 %
		Υ	4.42	67.68	16.66		150.0	
		Z	4.35	66.72	16.06		150.0	
10196- CAC	IEEE 802.11n (HT Mixed, 6.5 Mbps, BPSK)	Х	3.72	67.37	15.75	0.00	150.0	± 9.6 %
		Υ	4.26	67.52	16.51		150.0	
		Z	4.17	66.48	15.88		150.0	
10197- CAC	IEEE 802.11n (HT Mixed, 39 Mbps, 16-QAM)	Х	3.82	67.41	15.91	0.00	150.0	±9.6%
		Υ	4.41	67.70	16.67		150.0	
		Ζ	4.33	66.72	16.05		150.0	
10198- CAC	IEEE 802.11n (HT Mixed, 65 Mbps, 64-QAM)	Х	3.82	67.36	15.88	0.00	150.0	± 9.6 %
		Υ	4.41	67.66	16.65		150.0	
		Ζ	4.34	66.71	16.05		150.0	
10219- CAC	IEEE 802.11n (HT Mixed, 7.2 Mbps, BPSK)	Х	3.68	67.48	15.78	0.00	150.0	± 9.6 %
		Υ	4.22	67.61	16.52		150.0	
		Z	4.13	66.53	15.85		150.0	
10220- CAC	IEEE 802.11n (HT Mixed, 43.3 Mbps, 16-QAM)	Х	3.82	67.41	15.91	0.00	150.0	± 9.6 %
		Υ	4.40	67.66	16.65		150.0	
		Ζ	4.32	66.68	16.04		150.0	
10221- CAC	IEEE 802.11n (HT Mixed, 72.2 Mbps, 64-QAM)	Х	3.85	67.40	15.91	0.00	150.0	± 9.6 %
		Υ	4.43	67.62	16.64		150.0	
		Z	4.36	66.67	16.05		150.0	1
10222- CAC	IEEE 802.11n (HT Mixed, 15 Mbps, BPSK)	Х	4.34	66.97	16.27	0.00	150.0	± 9.6 %
		Y	4.82	67.47	16.73		150.0	<u> </u>
			M+.UZ.	07.47	10.75		1 100.0	

10223- CAC	IEEE 802.11n (HT Mixed, 90 Mbps, 16-QAM)	Х	4.49	67.10	16.25	0.00	150.0	± 9.6 %
		Y	5.02	67.50	16.74	<u> </u>	150.0	
		Ż	5.01	66.90	16.33	<u> </u>	150.0	
10224- CAC	IEEE 802.11n (HT Mixed, 150 Mbps, 64-QAM)	X	4.35	67.14	16.26	0.00	150.0	± 9.6 %
		Υ	4.86	67.63	16.73		150.0	
		Z	4.81	66.90	16.25		150.0	
10225- CAB	UMTS-FDD (HSPA+)	Х	1.60	62.87	10.00	0.00	150.0	± 9.6 %
		Υ	2.64	67.73	15.37		150.0	
		Z	2.42	65.46	14.06		150.0	
10226- CAA	LTE-TDD (SC-FDMA, 1 RB, 1.4 MHz, 16-QAM)	X	1.83	71.58	20.13	6.02	65.0	± 9.6 %
		Y	7.36	93.10	27.50		65.0	
40007		Z	4.39	80.98	23.33		65.0	
10227- CAA	LTE-TDD (SC-FDMA, 1 RB, 1.4 MHz, 64-QAM)	×	1.73	70.59	18.93	6.02	65.0	± 9.6 %
		Y	7.00	90.72	25.86		65.0	
40000	LTE TOD (OO FOLAN & FOR A COM	Z	4.34	79.99	22.28		65.0	
10228- CAA	LTE-TDD (SC-FDMA, 1 RB, 1.4 MHz, QPSK)	Х	1.83	69.36	20.71	6.02	65.0	± 9.6 %
		Υ	3.28	79.62	24.97		65.0	
40000		Z	3.15	76.53	23.48		65.0	
10229- CAB	LTE-TDD (SC-FDMA, 1 RB, 3 MHz, 16-QAM)	Х	1.76	70.79	19.64	6.02	65.0	± 9.6 %
		Y	6.63	91.03	26.72		65.0	
40000	LTE TOD (OO FOLM) 4 DD O MILL ON	Z	4.18	80.00	22.86		65.0	
10230- CAB	LTE-TDD (SC-FDMA, 1 RB, 3 MHz, 64-QAM)	Х	1.65	69.73	18,45	6.02	65.0	± 9.6 %
		Υ	6.22	88.63	25.09		65.0	
40004		Z	4.10	78.96	21.82		65.0	
10231- CAB	LTE-TDD (SC-FDMA, 1 RB, 3 MHz, QPSK)	X	1.79	68.81	20.33	6.02	65.0	± 9.6 %
		Υ	3.15	78.74	24.52		65.0	
		Z	3.06	75.85	23.10		65.0	
10232- CAD	LTE-TDD (SC-FDMA, 1 RB, 5 MHz, 16-QAM)	X	1.76	70.77	19.64	6.02	65.0	± 9.6 %
		Υ	6.61	91.00	26.71		65.0	
		Z	4.18	79.98	22.86		65.0	
10233- CAD	LTE-TDD (SC-FDMA, 1 RB, 5 MHz, 64- QAM)	X	1.65	69.70	18.44	6.02	65.0	±9.6 %
		Υ	6.19	88.57	25.08		65.0	
40004	LTE TOP (OC FOLIA L PO TAN)	Z	4.09	78.93	21.81		65.0	
10234- CAD	LTE-TDD (SC-FDMA, 1 RB, 5 MHz, QPSK)	X	1.76	68.43	20.02	6.02	65.0	± 9.6 %
		Y	3.07	78.12	24.14		65.0	
10235-	LITE TOD (OC COMA 4 DD 40 M)	Z	2.98	75.33	22.76	0.00	65.0	1000
10235- CAD	LTE-TDD (SC-FDMA, 1 RB, 10 MHz, 16-QAM)	X	1.76	70.76	19.64	6.02	65.0	± 9.6 %
		Y	6.61	91.04	26.73		65.0	
10236-	LITE TOD (CC EDMA 4 DD 40 ML)	Z	4.18	80.00	22.87	0.00	65.0	
CAD	LTE-TDD (SC-FDMA, 1 RB, 10 MHz, 64-QAM)	X	1.66	69.79	18.48	6.02	65.0	± 9.6 %
		Y	6.30	88.80	25.14		65.0	
10237- CAD	LTE-TDD (SC-FDMA, 1 RB, 10 MHz, QPSK)	Z X	4.13 1.78	79.05 68.76	21.85 20.32	6.02	65.0 65.0	± 9.6 %
		Y	3.15	78.74	24.53		65.0	
		Ż	3.05	75.85	23.11		65.0	
10238- CAD	LTE-TDD (SC-FDMA, 1 RB, 15 MHz, 16-QAM)	X	1.76	70.75	19.64	6.02	65.0	± 9.6 %
		Υ	6.59	90.97	26.70		65.0	
		Z	4.17	79.95	22.85		65.0	
***************************************		<u>;</u>	7.17	1 0.00	24,00	L	1 00.0	<u> </u>

10239- CAD	LTE-TDD (SC-FDMA, 1 RB, 15 MHz, 64-QAM)	Х	1.65	69.67	18.43	6.02	65.0	± 9.6 %
		Y	6.16	88.50	25.06		65.0	
		Z	4.07	78.89	21.79		65.0	
10240- CAD	LTE-TDD (SC-FDMA, 1 RB, 15 MHz, QPSK)	Х	1.78	68.77	20.32	6.02	65.0	± 9.6 %
		Υ	3.14	78.73	24.52		65.0	
		Z	3.05	75.83	23.10		65.0	
10241- CAA	LTE-TDD (SC-FDMA, 50% RB, 1.4 MHz, 16-QAM)	X	3.09	71.04	21.81	6.98	65.0	± 9.6 %
		Υ	5.84	80.29	25.20		65.0	
		Z	5.54	77.13	23.79		65.0	
10242- CAA	LTE-TDD (SC-FDMA, 50% RB, 1.4 MHz, 64-QAM)	X	2.70	68,41	20.47	6.98	65.0	±9.6 %
		Y	4.94	76.94	23.76		65.0	
		Z	4.89	74.64	22.64		65.0	
10243- CAA	LTE-TDD (SC-FDMA, 50% RB, 1.4 MHz, QPSK)	×	2.78	67.24	20.54	6.98	65.0	± 9.6 %
		Y	4.14	72.94	22.88		65.0	
		Z	4.22	71.72	22.18		65.0	
10244- CAB	LTE-TDD (SC-FDMA, 50% RB, 3 MHz, 16-QAM)	Х	0.80	57.73	3.36	3.98	65.0	± 9.6 %
		Y	2.15	64.01	10.18		65.0	
		Z	2.44	64.99	11.42		65.0	
10245- CAB	LTE-TDD (SC-FDMA, 50% RB, 3 MHz, 64-QAM)	×	0.82	57.61	3.20	3.98	65.0	± 9.6 %
		Y	2.13	63,69	9.96		65.0	
10010	1. TE TEE (0.0 ED) (0.1 E)	Z	2.42	64.65	11.19		65.0	
10246- CAB	LTE-TDD (SC-FDMA, 50% RB, 3 MHz, QPSK)	X	0.87	60.00	5.50	3.98	65.0	± 9.6 %
		Υ	2.12	67.09	12.65		65.0	
	V.,	Ζ	2.17	66.84	12.89		65.0	
10247- CAD	LTE-TDD (SC-FDMA, 50% RB, 5 MHz, 16-QAM)	X	1.26	60.00	6.38	3.98	65.0	± 9.6 %
		Y	2.78	67.32	13.60		65.0	
		Z	2.82	66.99	13.82		65.0	
10248- CAD	LTE-TDD (SC-FDMA, 50% RB, 5 MHz, 64-QAM)	X	1.30	60.00	6.40	3.98	65.0	± 9.6 %
***************************************		Υ	2.73	66.64	13.26		65.0	
		Z	2.81	66.52	13.58		65.0	
10249- CAD	LTE-TDD (SC-FDMA, 50% RB, 5 MHz, QPSK)	X	1.24	61.72	8.36	3.98	65.0	± 9.6 %
		Υ	3.85	75.74	18.20		65.0	
		Z	3.35	73.06	17.32		65.0	
10250- CAD	LTE-TDD (SC-FDMA, 50% RB, 10 MHz, 16-QAM)	X	2.74	67.58	14.25	3.98	65.0	± 9.6 %
		Υ	4.25	73.58	19.37		65.0	
400F;		Z	4.02	71.93	18.78		65.0	
10251- CAD	LTE-TDD (SC-FDMA, 50% RB, 10 MHz, 64-QAM)	×	2.46	65.14	12.48	3.98	65.0	± 9.6 %
		Y	3.86	70.68	17.56		65.0	
40055		Z	3.78	69.64	17.25		65.0	
10252- CAD	LTE-TDD (SC-FDMA, 50% RB, 10 MHz, QPSK)	Х	2.82	71.28	16.40	3.98	65.0	± 9.6 %
		Y	4.98	79,52	21.77		65.0	
10253-	LTE-TDD (SC-FDMA, 50% RB, 15 MHz,	Z X	4.29 3.12	76.11 67.32	20.42 15.07	3.98	65.0 65.0	± 9.6 %
CAD	16-QAM)	1	4.40	70.00	40.00		05.0	<u> </u>
		Y	4.18	70.66	18.33		65.0	-
10254-	LITE TOD (SC EDMA 500/ DD 45 MILE	Z	4.10	69.61	17.93	2.00	65.0	1000
10254- CAD	LTE-TDD (SC-FDMA, 50% RB, 15 MHz, 64-QAM)	X	3.39	68.52	15,96	3.98	65.0	± 9.6 %
		<u> Y</u>	4.50	71.75	19.15		65.0	
		Z	4.39	70.63	18.74		65.0	

10255- CAD	LTE-TDD (SC-FDMA, 50% RB, 15 MHz, QPSK)	Х	3.40	72.07	17.90	3.98	65.0	± 9.6 %
		Y	4.72	76.03	20.86		65.0	-
		Z	4.36	73.79	19.90		65.0	
10256- CAA	LTE-TDD (SC-FDMA, 100% RB, 1.4 MHz, 16-QAM)	X	0.74	56.57	1.48	3.98	65.0	± 9.6 %
		Υ	1.50	60.83	7.03		65.0	
		Z	1.77	61.73	8.31		65.0	
10257- CAA	LTE-TDD (SC-FDMA, 100% RB, 1.4 MHz, 64-QAM)	X	0,63	56.72	1.58	3.98	65.0	± 9.6 %
		Y	1.50	60.62	6.80		65.0	
10050		Z	1.77	61.47	8.06		65.0	
10258- CAA	LTE-TDD (SC-FDMA, 100% RB, 1.4 MHz, QPSK)	X	0.75	60.00	4.13	3.98	65.0	± 9.6 %
·		Y	1.38	61.96	8.52		65.0	ļ
40050	LTE TOD (OO FOLM 4000) FD CAME	Z	1.52	62.42	9.24		65.0	
10259- CAB	LTE-TDD (SC-FDMA, 100% RB, 3 MHz, 16-QAM)	X	1.62	61.68	8.48	3.98	65.0	± 9.6 %
		Y	3.35	69.89	15.82		65.0	
40000	LTE TOP (OO EDMA (OOO) DO OOO	Z	3.28	68.97	15.69		65.0	
10260- CAB	LTE-TDD (SC-FDMA, 100% RB, 3 MHz, 64-QAM)	X	1.65	61.61	8.42	3.98	65.0	± 9.6 %
		Y	3.36	69.55	15.64		65.0	
40004		Z	3.31	68.75	15.57		65.0	
10261- CAB	LTE-TDD (SC-FDMA, 100% RB, 3 MHz, QPSK)	X	1.63	64.06	10.69	3.98	65.0	± 9.6 %
		Υ	4.19	76.83	19.42		65.0	
40000		Z	3.63	73.87	18.36		65.0	
10262- CAD	LTE-TDD (SC-FDMA, 100% RB, 5 MHz, 16-QAM)	Х	2.73	67.47	14.17	3.98	65.0	± 9.6 %
		Υ	4.22	73.47	19.30		65.0	
40000		Z	4.00	71.83	18.72		65.0	
10263- CAD	LTE-TDD (SC-FDMA, 100% RB, 5 MHz, 64-QAM)	Х	2.46	65.13	12.47	3.98	65.0	± 9.6 %
		Υ	3.85	70.66	17.56		65.0	
		Z	3.77	69.62	17.25		65.0	
10264- CAD	LTE-TDD (SC-FDMA, 100% RB, 5 MHz, QPSK)	Х	2.78	71.03	16.25	3.98	65.0	± 9.6 %
		Υ	4.91	79.23	21.63		65.0	
		Z	4.25	75.88	20.29		65.0	
10265- CAD	LTE-TDD (SC-FDMA, 100% RB, 10 MHz, 16-QAM)	X	3,31	68.31	16.16	3.98	65.0	± 9.6 %
		Υ	4.23	70.96	18.67		65.0	
		Z	4.14	69.89	18.23		65.0	
10266- CAD	LTE-TDD (SC-FDMA, 100% RB, 10 MHz, 64-QAM)	Х	3.64	69.75	17.27	3.98	65.0	±9.6 %
		Y	4.61	72.28	19.66		65.0	
40007	LTC TDD (00 CDL)	Z	4.48	71.09	19.18		65.0	
10267- CAD	LTE-TDD (SC-FDMA, 100% RB, 10 MHz, QPSK)	X	3.65	73.23	18.74	3.98	65.0	± 9.6 %
		Y	4.96	76.74	21.09		65.0	
40000	LTE TOD (OO EDWA 4000) DD 45	Z	4.55	74.35	20.04		65.0	L
10268- CAD	LTE-TDD (SC-FDMA, 100% RB, 15 MHz, 16-QAM)	Х	4.08	69.60	17.97	3.98	65.0	± 9.6 %
		Y	4.89	71.20	19.41		65.0	ļ
40000	LTC TDD (00 EDM) (000 ED)	Z	4.81	70.25	18.99		65.0	
10269- CAD	LTE-TDD (SC-FDMA, 100% RB, 15 MHz, 64-QAM)	X	4.15	69.51	17.90	3.98	65.0	± 9.6 %
		Y	4.93	70.92	19.29		65.0	
40000		Z	4.85	69.98	18.89		65.0	
10270- CAD	LTE-TDD (SC-FDMA, 100% RB, 15 MHz, QPSK)	X	4.11	72.44	19.03	3.98	65.0	± 9.6 %
		Υ	5.01	74.05	20.18		65.0	
		Z	4.76	72.38	19.41		65.0	

EX3DV4-- SN:7409 June 25, 2018

10274- CAB	UMTS-FDD (HSUPA, Subtest 5, 3GPP Rel8.10)	Х	1.45	63.39	10.22	0.00	150.0	± 9.6 %
		Y	2.58	68.99	15.79		150.0	
		Z	2,26	65.99	14.08		150.0	
10275- CAB	UMTS-FDD (HSUPA, Subtest 5, 3GPP Rel8.4)	X	1.00	66.09	12.05	0.00	150.0	± 9.6 %
		Υ	1.98	74.04	18.23		150.0	
		Z	1.30	66.38	13.95		150.0	
10277- CAA	PHS (QPSK)	X	4.43	65.00	5.66	9.03	50,0	± 9.6 %
		Y	1.25	57.54	2.57		50.0	
		Z	1.34	58.35	3.69		50.0	
10278- CAA	PHS (QPSK, BW 884MHz, Rolloff 0.5)	Х	1.39	58.79	4.19	9.03	50.0	± 9.6 %
		Y	2.00	62.01	7.70		50.0	
10070	DUG (ODOK DIM OG (MIL D. II. (60.00)	Z	2.27	62.99	8.81	0.00	50.0	
10279- CAA	PHS (QPSK, BW 884MHz, Rolloff 0.38)	X	1.42	58.87	4.28	9.03	50.0	± 9.6 %
		Y	2.04	62.14	7.84		50.0	
40000	CDMA0000 DO4 COST SUBDA	Z	2.32	63.16	8.96	0.00	50.0	1000
10290- AAB	CDMA2000, RC1, SO55, Full Rate	X	24.89	264.54	21.43	0.00	150.0	± 9.6 %
		<u>Y</u>	0.75	64.32	9.28		150.0	
40004	ODMANOOD BOX COSS 5 " T :	Z	0.55	60.53	6.84	0.00	150.0	
10291- AAB	CDMA2000, RC3, SO55, Full Rate	X	8.17	257.05	37.61	0.00	150.0	± 9.6 %
		Y	0.54	64.12	8.98		150.0	
40000	OBMASSO BOS COSS E U.S.	Z	0.37	60.00	6.07	2.22	150.0	
10292- AAB	CDMA2000, RC3, SO32, Full Rate	X	2.31	326.58	8.83	0.00	150.0	± 9.6 %
		Υ	100.00	114.29	23.68		150.0	
		Z	0.37	60.29	6.50		150.0	
10293- AAB	CDMA2000, RC3, SO3, Full Rate	X	2.41	304.08	37.98	0.00	150.0	± 9.6 %
		Υ	100.00	121.87	26.96		150.0	
		Z	0.47	62.33	8.10		150.0	
10295- AAB	CDMA2000, RC1, SO3, 1/8th Rate 25 fr.	X	11,16	76.14	13.68	9.03	50.0	± 9.6 %
		Y	24.30	94.04	23.00		50.0	
		Z	21.29	93.19	23.41		50.0	
10297- AAC	LTE-FDD (SC-FDMA, 50% RB, 20 MHz, QPSK)	×	2.00	69.33	16.06	0.00	150.0	± 9.6 %
		Υ	2.80	72.57	18.31		150.0	
		Z	2.31	68,33	15.80		150.0	
10298- AAC	LTE-FDD (SC-FDMA, 50% RB, 3 MHz, QPSK)	Х	8.49	243.95	30.00	0.00	150.0	± 9.6 %
		Υ	0.98	64.80	10.42		150.0	
10000		Z	0.78	61.52	8.38		150.0	
10299- AAC	LTE-FDD (SC-FDMA, 50% RB, 3 MHz, 16-QAM)	Х	12.17	331.10	45.12	0.00	150.0	± 9.6 %
		Y	0.99	61.11	7.01		150.0	
10000		Z	1.06	61.03	7.46	<u> </u>	150.0	
10300- AAC	LTE-FDD (SC-FDMA, 50% RB, 3 MHz, 64-QAM)	X	10.15	348.38	28.30	0.00	150.0	± 9.6 %
		Y	0.82	59.43	5.36		150.0	
1005:		Z	0.95	60.00	6.23	ļ	150.0	
10301- AAA	IEEE 802.16e WIMAX (29:18, 5ms, 10MHz, QPSK, PUSC)	X	3.30	64.31	15.03	4.17	50.0	± 9.6 %
		Υ	4.07	65.29	17.00		50.0	
		Z	4.16	64.88	16.72		50.0	
10302- AAA	IEEE 802.16e WiMAX (29:18, 5ms, 10MHz, QPSK, PUSC, 3 CTRL symbols)	Х	3.81	65.12	15.99	4.96	50.0	± 9.6 %
		Υ	4.52	65.76	17.66		50.0	
		Z	4.66	65.71	17.60		50.0	

10303- AAA	IEEE 802.16e WiMAX (31:15, 5ms, 10MHz, 64QAM, PUSC)	Х	3.64	65.07	15.71	4.96	50.0	± 9.6 %
	TOMETE, OTGANN, I USU)	Y	4.29	65.44	17.44		50.0	
		Z	4.42	65.39	17.44		50.0	
10304- AAA	IEEE 802.16e WiMAX (29:18, 5ms, 10MHz, 64QAM, PUSC)	X	3.46	64.98	15.29	4.17	50.0	± 9.6 %
		Y	4.15	65.58	17.11		50.0	
		Z	4.21	64.95	16.68		50.0	
10305- AAA	IEEE 802.16e WIMAX (31:15, 10ms, 10MHz, 64QAM, PUSC, 15 symbols)	Х	2.52	62.00	12.12	6.02	35.0	± 9.6 %
		Υ	3.52	65.78	17.45		35.0	
		Z	3.76	66,23	17.67		35.0	
10306- AAA	IEEE 802.16e WiMAX (29:18, 10ms, 10MHz, 64QAM, PUSC, 18 symbols)	X	3.12	63.64	14.29	6.02	35.0	± 9.6 %
		Y	3.94	65.53	17.75		35.0	
40007	1555 000 40 10 10 10 10	Z	4.14	65.73	17.85		35.0	
10307- AAA	IEEE 802.16e WiMAX (29:18, 10ms, 10MHz, QPSK, PUSC, 18 symbols)	X	3.01	63.42	14.02	6.02	35.0	± 9.6 %
		Y	3.81	65.44	17.59		35.0	
40000	IEEE 000 40 - MILLAN (00 40 40	Z	4.01	65.68	17.70		35.0	
10308- AAA	IEEE 802.16e WiMAX (29:18, 10ms, 10MHz, 16QAM, PUSC)	X	3.02	63.75	14.28	6.02	35.0	± 9.6 %
		Y	3.78	65.60	17.74		35.0	
10309-	IEEE 000 46- MIMAY (00:40, 40	Z	3.98	65.86	17.83	0.00	35.0	
AAA	IEEE 802.16e WiMAX (29:18, 10ms, 10MHz, 16QAM, AMC 2x3, 18 symbols)	X	3.17	63,94	14.58	6.02	35.0	± 9.6 %
		Y	3.94	65.55	17.83		35.0	
10310- AAA	IEEE 802.16e WiMAX (29:18, 10ms, 10MHz, QPSK, AMC 2x3, 18 symbols)	Z X	4.14 3.11	65.77 63.82	17.93 14.42	6.02	35.0 35.0	± 9.6 %
7777	TOWINZ, QESK, AMC 2x3, 16 Symbols)	Y	3.89	65.58	17.76		35.0	
		Z	4.09	65.78	17.76		35.0	
10311- AAC	LTE-FDD (SC-FDMA, 100% RB, 15 MHz, QPSK)	X	2.31	68.15	15.92	0.00	150.0	± 9.6 %
		Y	3.15	71.23	17.71		150.0	
	***************************************	Ż	2.66	67.57	15.55		150.0	
10313- AAA	iDEN 1:3	X	1.67	67.67	13.40	6.99	70.0	± 9.6 %
		Y	2.25	71.10	15.22		70.0	
		Z	1.73	67.06	13.24		70.0	
10314- AAA	iDEN 1:6	Х	6.12	86.17	23.14	10.00	30.0	±9.6 %
		Y	7.14	89.19	24.60		30.0	
		Z	3.49	76.84	20.05		30.0	
10315- AAB	IEEE 802.11b WiFi 2.4 GHz (DSSS, 1 Mbps, 96pc duty cycle)	Х	0.91	63.92	14.34	0.17	150.0	± 9.6 %
····		Υ	1.09	65,84	16.70		150.0	
		Z	0.93	62.70	14.16		150.0	
10316- AAB	IEEE 802.11g WiFi 2.4 GHz (ERP- OFDM, 6 Mbps, 96pc duty cycle)	X	3.71	66.95	15.64	0.17	150.0	± 9.6 %
		Y	4.26	67.26	16.51		150.0	
40047	IEEE 000 44- WELE CIT (CEDIT)	Z	4.21	66.40	15.98		150.0	
10317- AAC	IEEE 802.11a WiFi 5 GHz (OFDM, 6 Mbps, 96pc duty cycle)	X	3.71	66.95	15.64	0.17	150.0	± 9.6 %
		Y	4.26	67.26	16.51		150.0	
10400- AAD	IEEE 802.11ac WiFi (20MHz, 64-QAM,	Z X	4.21 3.67	66.40 66.95	15.98 15.61	0.00	150.0 150.0	± 9.6 %
WND	99pc duty cycle)	Y	4 20	67.50	10.50		450.0	
		Z	4.32 4.27	67.59	16.58		150.0	
10401-	IEEE 802.11ac WiFi (40MHz, 64-QAM,	X		66.67	15.99	0.00	150.0	+060/
AAD	99pc duty cycle)		4.49	66.84	16.09	0.00	150.0	± 9.6 %
		Y	5.01	67.23	16.55		150.0	
		Z	4.95	66.47	16.07	<u> </u>	150.0	

				,				,
10402- AAD	IEEE 802.11ac WiFi (80MHz, 64-QAM, 99pc duty cycle)	×	4.90	67.23	16.33	0.00	150.0	± 9.6 %
		Υ	5.37	67.75	16.72		150.0	
		Z	5.33	67.10	16.30	,	150.0	
10403- AAB	CDMA2000 (1xEV-DO, Rev. 0)	Х	24.89	264.54	21.43	0.00	115.0	± 9.6 %
		Υ	0.75	64.32	9.28		115.0	
*******		Z	0.55	60.53	6.84		115.0	
10404- AAB	CDMA2000 (1xEV-DO, Rev. A)	X	24.89	264.54	21.43	0.00	115.0	± 9.6 %
	****	Y	0.75	64.32	9.28		115.0	
		Z	0.55	60.53	6.84		115.0	
10406- AAB	CDMA2000, RC3, SO32, SCH0, Full Rate	X	0.25	60.00	3.04	0.00	100.0	± 9.6 %
		Y	100.00	107.14	22.27		100.0	
10110	LITE TOP (OC FOLIA) DE JOUR	Z	35.03	104.04	23.84		100.0	
10410- AAD	LTE-TDD (SC-FDMA, 1 RB, 10 MHz, QPSK, UL Subframe=2,3,4,7,8,9, Subframe Conf=4)	X	1.11	74.02	16.29	3.23	80.0	± 9.6 %
		Y	100.00	123.32	29.06		80.0	
		Z	3.02	80.23	18.57		80.0	
10415- AAA	IEEE 802.11b WiFi 2.4 GHz (DSSS, 1 Mbps, 99pc duty cycle)	X	0.88	63.60	14.08	0.00	150.0	± 9.6 %
		Y	1.05	65.44	16.40		150.0	
		Z	0.90	62.27	13.77		150.0	
10416- AAA	IEEE 802.11g WiFi 2.4 GHz (ERP- OFDM, 6 Mbps, 99pc duty cycle)	X	3.72	67.22	15.78	0.00	150.0	± 9.6 %
		Y	4.26	67.46	16.59		150.0	
		Z	4.18	66.47	15.97		150.0	
10417- AAB	IEEE 802.11a/h WiFi 5 GHz (OFDM, 6 Mbps, 99pc duty cycle)	Х	3.72	67.22	15.78	0.00	150.0	± 9.6 %
		Y	4.26	67.46	16.59		150.0	
		Z	4.18	66.47	15.97		150.0	
10418- AAA	IEEE 802.11g WiFi 2.4 GHz (DSSS- OFDM, 6 Mbps, 99pc duty cycle, Long preambule)	×	3.67	67.37	15.86	0.00	150.0	± 9.6 %
		Υ	4.26	67.73	16.69		150.0	
		Z	4.18	66.68	16.03		150.0	
10419- AAA	IEEE 802.11g WiFi 2.4 GHz (DSSS- OFDM, 6 Mbps, 99pc duty cycle, Short preambule)	×	3.70	67.32	15.83	0.00	150.0	± 9.6 %
		<u>Y</u>	4.28	67.63	16.66		150.0	
		Z	4.19	66.61	16.02		150.0	
10422- AAB	IEEE 802.11n (HT Greenfield, 7.2 Mbps, BPSK)	Х	3.79	67.23	15.85	0.00	150.0	± 9.6 %
		Y	4.37	67.55	16.64		150.0	
		Z	4.30	66.59	16.04		150.0	
10423- AAB	IEEE 802.11n (HT Greenfield, 43.3 Mbps, 16-QAM)	Х	3.85	67.43	15.91	0.00	150.0	± 9.6 %
		Y	4.48	67.79	16.72		150.0	
1-1		Z	4.41	66.83	16.12		150.0	
10424- AAB	IEEE 802.11n (HT Greenfield, 72.2 Mbps, 64-QAM)	X	3.80	67.32	15.87	0.00	150.0	± 9.6 %
		Y	4.41	67.73	16.70		150.0	
40.405		Z	4.34	66.77	16.09		150.0	
10425- AAB	IEEE 802.11n (HT Greenfield, 15 Mbps, BPSK)	X	4.52	67.29	16.36	0.00	150.0	± 9.6 %
**************************************	***************************************	Y	5.01	67.60	16.77		150.0	
40400		Z	5.00	66.98	16.36		150.0	
10426- AAB	IEEE 802.11n (HT Greenfield, 90 Mbps, 16-QAM)	Х	4.54	67.39	16.40	0.00	150.0	± 9.6 %
		Υ	5.06	67.79	16.86		150.0	
		Z	5.04	67.17	16.45		150.0	

10427- AAB	IEEE 802.11n (HT Greenfield, 150 Mbps, 64-QAM)	Х	4.54	67.34	16.38	0.00	150.0	± 9.6 %
		Υ	5.02	67.56	16.74		150.0	
		Z	4.99	66.89	16.30	***************************************	150.0	
10430- AAB	LTE-FDD (OFDMA, 5 MHz, E-TM 3.1)	Х	2.54	67.86	12.99	0.00	150.0	± 9.6 %
		Υ	5.20	77.46	20.26		150.0	
10101		Z	4.04	72.15	17.87		150.0	
10431- AAB	LTE-FDD (OFDMA, 10 MHz, E-TM 3.1)	Χ	3.04	66.93	14.37	0.00	150.0	± 9.6 %
		Y Z	3.88	68.36	16.49		150.0	
10432- AAB	LTE-FDD (OFDMA, 15 MHz, E-TM 3.1)	X	3.75 3.52	66.95 67.40	15.66 15.50	0.00	150.0 150.0	± 9.6 %
		Υ	4.19	67.98	16.66		150.0	
		Z	4.09	66.85	15.96		150.0	
10433- AAB	LTE-FDD (OFDMA, 20 MHz, E-TM 3.1)	X	3.82	67.39	15.92	0.00	150.0	± 9.6 %
· · · · · · · · · · · · · · · · · · ·		Υ	4.43	67.78	16.72		150.0	
		Z	4.36	66.81	16.12		150.0	
10434- AAA	W-CDMA (BS Test Model 1, 64 DPCH)	Х	1.61	62.74	9.15	0.00	150.0	±9.6%
		<	5.68	78.98	20.05		150.0	
40405		Z	3.98	72.24	17.17		150.0	
10435- AAC	LTE-TDD (SC-FDMA, 1 RB, 20 MHz, QPSK, UL Subframe=2,3,4,7,8,9)	Х	1.04	73.03	15.81	3.23	80.0	±9.6%
w		Y	100.00	122.83	28.83		80.0	
10447-	LITE EDD (OCDMA 5 MILE E TM 0.4	Z	2.85	79.40	18.23		80.0	
AAB	LTE-FDD (OFDMA, 5 MHz, E-TM 3.1, Clipping 44%)	X	1.63	62.08	8.98	0.00	150.0	± 9.6 %
		Y	3.10	68.15	14.99		150.0	
10448- AAB	LTE-FDD (OFDMA, 10 MHz, E-TM 3.1, Clippin 44%)	Z X	2.89 2.97	66.18 66.84	13.94 14.33	0.00	150.0 150.0	± 9.6 %
		Υ	3.76	68.19	16.40		150.0	
		Z	3.63	66.75	15.54		150.0	
10449- AAB	LTE-FDD (OFDMA, 15 MHz, E-TM 3.1, Cliping 44%)	X	3.43	67.31	15.47	0.00	150.0	±9.6 %
		Υ	4.05	67.84	16.58		150.0	
		Ζ	3.95	66.68	15.86		150.0	
10450- AAB	LTE-FDD (OFDMA, 20 MHz, E-TM 3.1, Clipping 44%)	Х	3.70	67,17	15.79	0.00	150.0	± 9.6 %
		Υ	4.26	67.58	16.60		150.0	
····		Z	4.17	66.58	15.96		150.0	
10451- AAA	W-CDMA (BS Test Model 1, 64 DPCH, Clipping 44%)	Х	1.22	60.20	6.79	0.00	150.0	±9.6 %
		Y	2.78	67.25	13.76		150.0	
10456- AAB	IEEE 802.11ac WiFl (160MHz, 64-QAM, 99pc duty cycle)	Z X	2.61 5.60	65.48 67.64	12.83 16.61	0.00	150.0 150.0	± 9.6 %
	SUPU date Oyoto)	Y	6.26	68.94	17.34		150.0	
		ż	6.00	67.69	16.64		150.0	
10457- AAA	UMTS-FDD (DC-HSDPA)	X	3.27	66.46	15.58	0.00	150.0	± 9.6 %
		Y	3.68	66.34	16.37		150.0	
10458-	CDMA2000 (1vEV DO Boy B 2	Z	3.59	65.30	15.71		150.0	
	CDMA2000 (1xEV-DO, Rev. B, 2 carriers)	X	1.12 3.56	60.00	5,83	0.00	150.0	±9.6 %
AAA			3 55	71.73	16.05	I	150.0	1
AAA		Y						
10459-	CDMA2000 (1xEV-DO, Rev. B, 3	Z X	3.03 2.37	68.42 61.19	14.58 9.10	0.00	150.0 150.0	± 9.6 %
		Ζ	3.03	68.42	14.58	0.00	150.0	± 9.6 %

10460-	UMTS-FDD (WCDMA, AMR)	Х	0.77	69.97	14.37	0.00	150.0	± 9.6 %
AAA		Υ	1.81	00.00	22.94		150.0	
····		Z	0.70	83.33 66.15	13.99		150.0	
10461- AAA	LTE-TDD (SC-FDMA, 1 RB, 1.4 MHz, QPSK, UL Subframe=2,3,4,7,8,9)	X	1.10	74.88	17.91	3,29	80.0	± 9.6 %
		Y	100.00	130.63	32.41		80.0	
		Z	2.28	78.08	18.84		80.0	
10462- AAA	LTE-TDD (SC-FDMA, 1 RB, 1.4 MHz, 16-QAM, UL Subframe=2,3,4,7,8,9)	Х	5.93	230.19	29.26	3.23	80.0	± 9.6 %
		Υ	0.59	60.00	5.55		80.0	
		Z	0.64	60.00	7.06		80.0	
10463- AAA	LTE-TDD (SC-FDMA, 1 RB, 1.4 MHz, 64-QAM, UL Subframe=2,3,4,7,8,9)	Х	3.96	233.23	22.29	3.23	80.0	± 9.6 %
		Y	23.26	230.85	21.52		80.0	
10464-	LTE-TDD (SC-FDMA, 1 RB, 3 MHz,	Z X	0.66 0.60	60.00 67.04	6.36 13.62	3.23	80.0	4.069/
AAA	QPSK, UL Subframe=2,3,4,7,8,9)					3.23	80.0	± 9.6 %
		ΙΥ Ζ	100.00 1.46	124.51 72.00	29.50 15.83		80.0 80.0	
10465- AAA	LTE-TDD (SC-FDMA, 1 RB, 3 MHz, 16- QAM, UL Subframe=2,3,4,7,8,9)	X	6.88	228.32	21.10	3.23	80.0	± 9.6 %
1000	(Will, 02 005)(dillo 2,0), ([1,0,0)	Y	0.24	55.14	2.95		80.0	
		Z	0.64	60.00	7.00		80.0	
10466- AAA	LTE-TDD (SC-FDMA, 1 RB, 3 MHz, 64- QAM, UL Subframe=2,3,4,7,8,9)	Х	4.90	230.59	11.80	3.23	80.0	± 9.6 %
		Y	24.92	227.37	29.84		80.0	
		Z	0.66	60.00	6.32		80.0	
10467- AAC	LTE-TDD (SC-FDMA, 1 RB, 5 MHz, QPSK, UL Subframe=2,3,4,7,8,9)	X	0.65	68.17	14.23	3.23	80.0	± 9.6 %
		Υ	100.00	125.25	29.82		0.08	
		Z	1.58	73.06	16.29		80.0	
10468- AAC	LTE-TDD (SC-FDMA, 1 RB, 5 MHz, 16- QAM, UL Subframe=2,3,4,7,8,9)	X	6.75	228.62	22.92	3.23	80.0	± 9.6 %
		Y	0.24	55.19	3.02		80.0	
10469- AAC	LTE-TDD (SC-FDMA, 1 RB, 5 MHz, 64- QAM, UL Subframe=2,3,4,7,8,9)	Z X	0.64 4.89	60.00 230.67	7.02 12.36	3.23	80.0 80.0	± 9.6 %
70.0	2,0,1,1,0,0,	Y	24.62	227.52	30.16		80.0	
		Ż	0.66	60.00	6.32		80.0	
10470- AAC	LTE-TDD (SC-FDMA, 1 RB, 10 MHz, QPSK, UL Subframe=2,3,4,7,8,9)	Х	0.65	68,21	14.25	3.23	80.0	± 9.6 %
		Y	100.00	125.26	29.81		80.0	
		Z	1.58	73.08	16.29		80.0	
10471- AAC	LTE-TDD (SC-FDMA, 1 RB, 10 MHz, 16- QAM, UL Subframe=2,3,4,7,8,9)	X	6.71	228.68	22.79	3.23	80.0	± 9.6 %
		Y	0.24	55.16	2.98	ļ	80.0	
10472-	LTE-TDD (SC-FDMA, 1 RB, 10 MHz, 64-	Z X	0.64 4.83	60.00 230.72	7.01 12.16	3.23	80.0 80.0	1069/
AAC	QAM, UL Subframe=2,3,4,7,8,9)	Y		230.72		3,23		± 9.6 %
		Z	24.39 0.66	60.00	30.29 6.30		80.0 80.0	
10473- AAC	LTE-TDD (SC-FDMA, 1 RB, 15 MHz, QPSK, UL Subframe=2,3,4,7,8,9)	X	0.65	68,12	14.21	3.23	80.0	± 9.6 %
		Υ	100.00	125.20	29.78		80.0	
		Z	1.57	73.01	16.25		80.0	
10474- AAC	LTE-TDD (SC-FDMA, 1 RB, 15 MHz, 16-QAM, UL Subframe=2,3,4,7,8,9)	X	6.67	228.73	22.56	3.23	80.0	± 9.6 %
		Y	0.59	60.00	5.48		80.0	
		Z	0.64	60.00	7.01		80.0	
10475- AAC	LTE-TDD (SC-FDMA, 1 RB, 15 MHz, 64-QAM, UL Subframe=2,3,4,7,8,9)	X	4.82	230.67	11.80	3.23	80.0	± 9.6 %
		Υ	24.34	227.67	30.21		80.0	
		Z	0.66	60.00	6.30		80.0	

10477- AAC	LTE-TDD (SC-FDMA, 1 RB, 20 MHz, 16-QAM, UL Subframe=2,3,4,7,8,9)	Х	6.74	228.54	21.21	3.23	80.0	± 9.6 %
	1 1 1 3 - 3 - 7	Y	0.23	55.08	2.89		80.0	
		Z	0.64	60.00	6.98		80.0	
10478- AAC	LTE-TDD (SC-FDMA, 1 RB, 20 MHz, 64- QAM, UL Subframe=2,3,4,7,8,9)	Х	4.84	230.57	11.22	3.23	80.0	± 9.6 %
		Υ	24.37	227.68	30.04		80.0	
		Z	0.66	60.00	6.29		80.0	
10479- AAA	LTE-TDD (SC-FDMA, 50% RB, 1.4 MHz, QPSK, UL Subframe=2,3,4,7,8,9)	X	3.02	84.98	21.47	3.23	80.0	±9.6 %
***		Y	100.00	125.48	31.72		80.0	
10480- AAA	LTE-TDD (SC-FDMA, 50% RB, 1.4 MHz, 16-QAM, UL Subframe=2,3,4,7,8,9)	X	5.02 0.47	83.00 60.00	20.76 6.63	3.23	80.0 80.0	± 9.6 %
		Y	1.92	67.54	11.86		80.0	
···		Z	1.73	65.44	11.67		80.0	
10481- AAA	LTE-TDD (SC-FDMA, 50% RB, 1.4 MHz, 64-QAM, UL Subframe=2,3,4,7,8,9)	Х	0.22	55.04	3.12	3.23	80.0	± 9.6 %
		Υ	1.09	61.90	8.89		80.0	
		Z	1.31	62.31	9.77		80.0	
10482- AAA	LTE-TDD (SC-FDMA, 50% RB, 3 MHz, QPSK, UL Subframe=2,3,4,7,8,9)	Х	53.67	208.87	10.65	2.23	80.0	± 9.6 %
		Υ	1.05	62.14	9.95		80.0	
40400	LITE TOD (OO FOMA FOR OR ONLY	Z	0.98	60.56	9.26		80.0	
10483- AAA	LTE-TDD (SC-FDMA, 50% RB, 3 MHz, 16-QAM, UL Subframe=2,3,4,7,8,9)	X	64.01	327.64	15.81	2.23	80.0	± 9.6 %
		Y Z	1.10 1.21	60.00	7.60		80.0	
10484- AAA	LTE-TDD (SC-FDMA, 50% RB, 3 MHz, 64-QAM, UL Subframe=2,3,4,7,8,9)	X	72.15	60.00 316.72	8.23 7.23	2.23	80.0 80.0	± 9.6 %
	0 : Q. III, 02 Odolidilo 2,0,1,1,10,0)	Y	1.13	60.00	7.59		80.0	-
		Ż	1.24	60.00	8.22		80.0	
10485- AAC	LTE-TDD (SC-FDMA, 50% RB, 5 MHz, QPSK, UL Subframe=2,3,4,7,8,9)	X	0.75	60.00	6.88	2.23	80.0	± 9.6 %
		Υ	2.48	72.41	16.54		80.0	
		Ζ	1.64	65.93	13.71		80.0	
10486- AAC	LTE-TDD (SC-FDMA, 50% RB, 5 MHz, 16-QAM, UL Subframe=2,3,4,7,8,9)	Х	1.01	60.00	5.53	2.23	80.0	± 9.6 %
		Υ	1.68	63.79	11.57		80.0	
		Z	1.58	62.22	10.94		80.0	
10487- AAC	LTE-TDD (SC-FDMA, 50% RB, 5 MHz, 64-QAM, UL Subframe=2,3,4,7,8,9)	X	1.04	60.00	5.50	2.23	80.0	± 9.6 %
		Y	1.66	63.28	11.27		80.0	
10488- AAC	LTE-TDD (SC-FDMA, 50% RB, 10 MHz, QPSK, UL Subframe=2,3,4,7,8,9)	X	1.59 1.44	61.98 64.72	10.79 13.06	2.23	80.0 80.0	± 9.6 %
		Υ	2.82	72.60	18.56		80.0	
		Z	2.27	68.12	16.38		80.0	
10489- AAC	LTE-TDD (SC-FDMA, 50% RB, 10 MHz, 16-QAM, UL Subframe=2,3,4,7,8,9)	Х	1.47	61.87	10.73	2.23	80.0	± 9.6 %
		Υ	2.82	68.91	16.54		80.0	
112 12 13		Z	2.48	66.05	15.16		80.0	
10490- AAC	LTE-TDD (SC-FDMA, 50% RB, 10 MHz, 64-QAM, UL Subframe=2,3,4,7,8,9)	Х	1.47	61.55	10.50	2.23	80.0	± 9.6 %
····		Y	2.86	68.61	16.37		80.0	
10491- AAC	LTE-TDD (SC-FDMA, 50% RB, 15 MHz, QPSK, UL Subframe=2,3,4,7,8,9)	X	2.55 1.98	65.97 66.25	15.11 14.91	2.23	80.0 80.0	± 9.6 %
770	Gr ON, OL GUDITAINE-2,0,4,7,0,8)	Y	2.98	70.44	18.02		80.0	-
		Z	2.64	67.54	16.51	 	80.0	_
10492- AAC	LTE-TDD (SC-FDMA, 50% RB, 15 MHz, 16-QAM, UL Subframe=2,3,4,7,8,9)	X	2.19	64.63	13.64	2.23	80.0	± 9.6 %
	,	Y	3.11	67.88	16.76		80.0	
		Ż	2.90	65.95	15.77		80.0	

10.455	1, /22				T		τ	r
10493- AAC	LTE-TDD (SC-FDMA, 50% RB, 15 MHz, 64-QAM, UL Subframe=2,3,4,7,8,9)	Х	2.21	64.43	13.47	2.23	80.0	± 9.6 %
		Υ	3.16	67.71	16.66		80.0	
		Z	2.96	65.87	15.72		80.0	
10494- AAC	LTE-TDD (SC-FDMA, 50% RB, 20 MHz, QPSK, UL Subframe=2,3,4,7,8,9)	Х	2.11	67.23	15.74	2.23	80.0	± 9.6 %
		Y	3.21	71.79	18.57		80.0	
		Z	2.78	68.52	16.88		80.0	
10495- AAC	LTE-TDD (SC-FDMA, 50% RB, 20 MHz, 16-QAM, UL Subframe=2,3,4,7,8,9)	Х	2.35	65.50	14.66	2.23	80.0	± 9.6 %
		Υ	3.14	68.07	17.04		80.0	
		Z	2.93	66.16	16.02	****	80.0	
10496- AAC	LTE-TDD (SC-FDMA, 50% RB, 20 MHz, 64-QAM, UL Subframe=2,3,4,7,8,9)	X	2.42	65.39	14.61	2.23	80.0	± 9.6 %
		Υ	3.21	67.85	16.95		80.0	
		Z	3.02	66.06	16.01		80.0	
10497- AAA	LTE-TDD (SC-FDMA, 100% RB, 1.4 MHz, QPSK, UL Subframe=2,3,4,7,8,9)	X	4.50	220.48	26.76	2.23	80.0	± 9.6 %
		Υ	0.82	60.00	6.90		80.0	
		Z	0.88	60.00	7.23		80.0	
10498- AAA	LTE-TDD (SC-FDMA, 100% RB, 1.4 MHz, 16-QAM, UL Subframe=2,3,4,7,8,9)	X	0.00	60.00	0.00	2.23	80.0	± 9.6 %
		Υ	1.06	60.00	5.49		80.0	
		Z	1.08	60.00	6.01		80.0	
10499- AAA	LTE-TDD (SC-FDMA, 100% RB, 1.4 MHz, 64-QAM, UL Subframe=2,3,4,7,8,9)	X	0.00	60.00	0.00	2.23	80.0	± 9.6 %
		Υ	1.10	60.00	5.30		80.0	
		Z	1.11	60.00	5.84		80.0	
10500- AAA	LTE-TDD (SC-FDMA, 100% RB, 3 MHz, QPSK, UL Subframe=2,3,4,7,8,9)	X	0.83	60.00	8.23	2.23	80.0	± 9.6 %
		Υ	2.68	72,91	17.52		80.0	
		Z	1.91	67.05	14.90		80.0	
10501- AAA	LTE-TDD (SC-FDMA, 100% RB, 3 MHz, 16-QAM, UL Subframe=2,3,4,7,8,9)	X	1.03	60.00	6.96	2.23	80.0	± 9.6 %
		Υ	2.26	66.74	13.90		80.0	
····		Z	1.97	64.14	12.76		80.0	
10502- AAA	LTE-TDD (SC-FDMA, 100% RB, 3 MHz, 64-QAM, UL Subframe=2,3,4,7,8,9)	X	1.05	60.00	6.86	2.23	80.0	± 9.6 %
		Υ	2.24	66.31	13.60		80.0	
		Z	1.99	63.95	12.58		80,0	
10503- AAC	LTE-TDD (SC-FDMA, 100% RB, 5 MHz, QPSK, UL Subframe=2,3,4,7,8,9)	X	1.42	64.51	12.94	2.23	80.0	± 9.6 %
		Υ	2.78	72.32	18.42		80.0	
4050 (LITE TOP (OR TOWN	Z	2.24	67.93	16.27		80.0	
10504- AAC	LTE-TDD (SC-FDMA, 100% RB, 5 MHz, 16-QAM, UL Subframe=2,3,4,7,8,9)	Х	1.45	61.75	10.65	2.23	80.0	± 9.6 %
		Y	2.79	68.76	16.45		80.0	
40505	LITE TOD (OO ET) (A LESS) EE	Z	2.46	65.95	15.09		80.0	
10505- AAC	LTE-TDD (SC-FDMA, 100% RB, 5 MHz, 64-QAM, UL Subframe=2,3,4,7,8,9)	Х	1.46	61.45	10.42	2.23	80.0	± 9.6 %
		Υ	2.84	68.47	16.29		80.0	
40500		Z	2.53	65.87	15.05		80.0	
10506- AAC	LTE-TDD (SC-FDMA, 100% RB, 10 MHz, QPSK, UL Subframe=2,3,4,7,8,9)	X	2.09	67.08	15.65	2.23	80.0	± 9.6 %
		Y	3.18	71.61	18.48		80.0	
40507	LITE TOD (OO DOWN 1000)	Z	2.76	68.39	16.81		80.0	
10507- AAC	LTE-TDD (SC-FDMA, 100% RB, 10 MHz, 16-QAM, UL Subframe=2,3,4,7,8,9)	X	2.34	65.41	14.60	2.23	80.0	± 9.6 %
		Υ	3.12	67.99	16.99		80.0	
		Z	2.92	66.10	15.98	 	80.0	

10508- AAC	LTE-TDD (SC-FDMA, 100% RB, 10 MHz, 64-QAM, UL Subframe=2,3,4,7,8,9)	X	2.40	65.29	14.54	2.23	80.0	± 9.6 %
		Υ	3.20	67.76	16.90		80.0	
		Z	3.01	65.99	15.96		80.0	
10509- AAC	LTE-TDD (SC-FDMA, 100% RB, 15 MHz, QPSK, UL Subframe=2,3,4,7,8,9)	X	2.58	67.03	16.09	2.23	80.0	±9.6 %
		Υ	3.55	70.28	17.97		80.0	
10510		Z	3.24	67.94	16.71		80.0	
10510- AAC	LTE-TDD (SC-FDMA, 100% RB, 15 MHz, 16-QAM, UL Subframe=2,3,4,7,8,9)	X	2.84	65.59	15.48	2.23	80.0	± 9.6 %
		Υ	3.55	67.42	17.00		80.0	
10571		Z	3.41	66.05	16.23		80.0	
10511- AAC	LTE-TDD (SC-FDMA, 100% RB, 15 MHz, 64-QAM, UL Subframe=2,3,4,7,8,9)	X	2.92	65.56	15.46	2.23	80.0	±9.6 %
		Y	3.62	67.28	16.95		80.0	
		Z	3.49	65.96	16.22		80.0	
10512- AAC	LTE-TDD (SC-FDMA, 100% RB, 20 MHz, QPSK, UL Subframe=2,3,4,7,8,9)	X	2.57	67.43	16.22	2.23	80.0	± 9.6 %
		Y	3.65	71.51	18.37		80.0	
40540	LITE TOD (OO FDAM 1000) DD 00	Z	3.23	68.73	16.92		80.0	<u> </u>
10513- AAC	LTE-TDD (SC-FDMA, 100% RB, 20 MHz, 16-QAM, UL Subframe=2,3,4,7,8,9)	X	2.79	65.51	15.59	2.23	80.0	±9.6 %
		Y	3.45	67.50	17.07		80.0	
40544	1.75 750 (0.0 MD) 14	Z	3.30	66.08	16.26		80.0	
10514- AAC	LTE-TDD (SC-FDMA, 100% RB, 20 MHz, 64-QAM, UL Subframe=2,3,4,7,8,9)	Х	2.87	65.41	15.56	2.23	80.0	±9.6%
		Υ	3.50	67.18	16.96		80.0	
		Z	3.36	65.86	16.21		80.0	
10515- AAA	IEEE 802.11b WiFi 2.4 GHz (DSSS, 2 Mbps, 99pc duty cycle)	X	0.84	63.77	14.11	0.00	150.0	± 9.6 %
		Y	1.02	65.86	16.61		150.0	
40540	IFFE 000 441 MEET 0 4 OUT 4D000 F.F.	Z	0.85	62.40	13.77	2.22	150.0	
10516- AAA	IEEE 802.11b WiFi 2.4 GHz (DSSS, 5.5 Mbps, 99pc duty cycle)	X	0.62	73.89	17.55	0.00	150.0	±9.6 %
		Y	4.44	111.45	33.24		150.0 150.0	
10517-	IEEE 802.11b WiFi 2.4 GHz (DSSS, 11	Z X	0.45 0.68	67.70 65.50	14.48 14.61	0.00	150.0	106%
AAA	Mbps, 99pc duty cycle)	Y	0.96	70.28	18.66	0.00	150.0	± 9.6 %
		Ż	0.68	63.72	13.93		150.0	
10518- AAB	IEEE 802.11a/h WiFi 5 GHz (OFDM, 9 Mbps, 99pc duty cycle)	X	3.70	67.39	15.82	0.00	150.0	± 9.6 %
		Υ	4.26	67.62	16.61		150.0	
		Z	4.17	66.58	15.96		150.0	
10519- AAB	IEEE 802.11a/h WiFi 5 GHz (OFDM, 12 Mbps, 99pc duty cycle)	Х	3.79	67.51	15.88	0,00	150.0	± 9.6 %
		Y	4.38	67.73	16.67		150.0	
40500	LEES 000 (4. II WES TO CHE COMPANY)	Z	4.31	66.74	16.05	0.00	150.0	
10520- AAB	IEEE 802.11a/h WiFi 5 GHz (OFDM, 18 Mbps, 99pc duty cycle)	X	3.65	67.31	15.75	0.00	150.0	±9.6%
·		Y	4.25 4.16	67.68	16.61		150.0 150.0	<u> </u>
10521- AAB	IEEE 802.11a/h WiFi 5 GHz (OFDM, 24 Mbps, 99pc duty cycle)	X	3.59	66.65 67.16	15.95 15.66	0.00	150.0	± 9.6 %
		Y	4.18	67.62	16.58		150.0	1
		Z	4.10	66.58	15.92		150.0	
10522- AAB	IEEE 802.11a/h WiFi 5 GHz (OFDM, 36 Mbps, 99pc duty cycle)	Х	3.61	67.21	15.68	0.00	150.0	± 9.6 %
		Υ	4.20	67.65	16.61		150.0	
· 		Z	4.13	66.67	15.99		150.0	

10523-	IEEE 802.11a/h WiFi 5 GHz (OFDM, 48	X	3,58	67.41	15.78	0.00	150.0	± 9.6 %
AAB	Mbps, 99pc duty cycle)		5,50	0,4,	10.76	0.00	130.0	1 3.0 /6
	-	Υ	4.19	67.90	16.68		150.0	
		Z	4.09	66.77	15.97		150.0	
10524- AAB	IEEE 802.11a/h WiFi 5 GHz (OFDM, 54 Mbps, 99pc duty cycle)	X	3.55	67.17	15.73	0.00	150.0	± 9.6 %
		Υ	4.18	67.74	16.69		150.0	
		Z	4.09	66.69	16.02		150.0	
10525- AAB	IEEE 802.11ac WiFi (20MHz, MCS0, 99pc duty cycle)	Х	3.68	66.62	15.57	0.00	150.0	± 9.6 %
		Y	4.25	66.93	16.35		150.0	
40500	IEEE 000 44 WIE (0014) MOOA	Z	4.15	65.82	15.66		150.0	
10526- AAB	IEEE 802.11ac WiFi (20MHz, MCS1, 99pc duty cycle)	X	3.72	66.70	15.62	0.00	150.0	± 9.6 %
		Y	4.34	67.14	16.44		150.0	
10507	UEEE 000 44 - WIE (OOM I - MOOO	Z	4.25	66.06	15.76	0.00	150.0	. 0.00/
10527- AAB	IEEE 802.11ac WiFi (20MHz, MCS2, 99pc duty cycle)	X	3.68	66.74	15.58	0.00	150.0	± 9.6 %
		Y	4.29	67.16	16.40		150.0	
10529	IEEE 900 1100 WIE: (OOM) In MOCO	Z	4.18	66.03	15.70	0.00	150.0	1000
10528- AAB	IEEE 802.11ac WiFi (20MHz, MCS3, 99pc duty cycle)	X	3.67	66.65	15.55	0.00	150.0	± 9.6 %
		Y	4.30	67.15	16.42		150.0	
10529-	IEEE 802.11ac WiFi (20MHz, MCS4,	Z	4.20 3.67	66.04	15.73	0.00	150.0	1060/
AAB	99pc duty cycle)	Y	4.30	66.65 67.15	15.55 16.42	0.00	150.0 150.0	± 9.6 %
10531-	IEEE 802.11ac WiFi (20MHz, MCS6,	Z X	4.20	66.04	15.73	0.00	150.0	1000
AAB	99pc duty cycle)	. [[3.64	66.66	15.53	0.00	150.0	± 9.6 %
		Y	4.25	67.14	16,38		150.0	
40500		Z	4.15	66.02	15.69		150.0	
10532- AAB	IEEE 802.11ac WiFi (20MHz, MCS7, 99pc duty cycle)	X	3.57	66.55	15.48	0.00	150.0	± 9.6 %
		Y	4.15	67.03	16.34		150.0	
40500	IEEE 000 44 WIE (001 III 140 00	Z	4.04	65.89	15,62		150.0	
10533- AAB	IEEE 802.11ac WiFi (20MHz, MCS8, 99pc duty cycle)	Х	3.68	66.88	15.62	0.00	150.0	± 9.6 %
		Υ	4.30	67.28	16.44		150.0	
10501		Z	4.20	66.13	15.73		150.0	
10534- AAB	IEEE 802.11ac WiFi (40MHz, MCS0, 99pc duty cycle)	X	4.34	66.44	15.93	0.00	150.0	± 9.6 %
		Υ	4.85	66.86	16.39		150.0	
10505		Z	4.79	66.06	15.87		150.0	
10535- AAB	IEEE 802.11ac WiFi (40MHz, MCS1, 99pc duty cycle)	Х	4.34	66.46	15.95	0.00	150.0	± 9.6 %
		Y	4.87	66.95	16.44		150.0	
10500	IEEE OOD 44 - 140E1 (40E1)	Z	4.82	66.17	15.93		150.0	
10536- AAB	IEEE 802.11ac WiFi (40MHz, MCS2, 99pc duty cycle)	Х	4.25	66.45	15.91	0.00	150.0	± 9.6 %
		Y	4.78	66.98	16.43		150.0	
10527	JEEE 900 446-1885: (4088)- 14000	Z	4.71	66.14	15.89	0.00	150.0	
10537- AAB	IEEE 802.11ac WiFi (40MHz, MCS3, 99pc duty cycle)	X	4.35	66.61	16.01	00,00	150.0	± 9.6 %
		Y	4.86	67.05	16.47		150.0	
10520	IEEE 900 4405 WIEL /40881 - 14004	Z	4.80	66.24	15.94	6.5-	150.0	
10538- AAB	IEEE 802.11ac WiFi (40MHz, MCS4, 99pc duty cycle)	X	4.37	66.44	15.94	0.00	150.0	± 9.6 %
		Y	4.89	66.89	16,42		150.0	
10510		Z	4.84	66.13	15.93		150.0	
10540- AAB	IEEE 802.11ac WiFi (40MHz, MCS6, 99pc duty cycle)	Х	4.31	66.35	15.93	0.00	150.0	± 9.6 %
		Y	4.83	66.86	16.43		150.0	
		Z	4.77	66.08	15.92		150.0	

10541-	IEEE 802.11ac WiFi (40MHz, MCS7,	X	4.33	66.41	15.92	0.00	150.0	± 9.6 %
AAB	99pc duty cycle)				<u> </u>	,		
		Y	4.83	66.83	16.39		150.0	
40E40	IEEE 000 44 - 14/5 /404 II 14000		4.77	66.02	15.87		150.0	
10542- AAB	IEEE 802.11ac WiFi (40MHz, MCS8, 99pc duty cycle)	X	4.45	66.54	16.01	0.00	150.0	± 9.6 %
		Υ	4.97	66.88	16.43		150.0	
		Z	4.91	66.12	15.94		150.0	
10543- AAB	IEEE 802.11ac WiFi (40MHz, MCS9, 99pc duty cycle)	Х	4.48	66.49	16.02	0.00	150.0	± 9.6 %
		Υ	5.04	66.97	16.50		150.0	
10511	1555 000 111 1115	Z	5.01	66.28	16.06		150.0	
10544- AAB	IEEE 802.11ac WiFi (80MHz, MCS0, 99pc duty cycle)	Х	4.77	66.20	15.88	0.00	150.0	±9.6%
		Υ	5.21	66.81	16.32		150.0	
40545		Z	5.15	66.11	15.87		150.0	
10545- AAB	IEEE 802.11ac WiFi (80MHz, MCS1, 99pc duty cycle)	Х	4.82	66,41	15.96	0.00	150.0	± 9.6 %
		Υ	5.37	67.24	16.50		150.0	
40540	1555 000 11	Z	5.34	66.63	16.10		150.0	
10546- AAB	IEEE 802.11ac WiFi (80MHz, MCS2, 99pc duty cycle)	Х	4.77	66.27	15.89	0.00	150.0	± 9.6 %
		Y	5.24	66.91	16.35		150.0	
40547	IEEE 000 44 - 14/15/ (001 11 - 1405)	Z	5.18	66.22	15.90		150.0	
10547- AAB	IEEE 802.11ac WIFi (80MHz, MCS3, 99pc duty cycle)	X	4.83	66.38	15.95	0.00	150.0	± 9.6 %
		Y	5.36	67.18	16.48		150.0	
40540		Z	5.31	66.51	16.04		150.0	
10548- AAB	IEEE 802.11ac WiFi (80MHz, MCS4, 99pc duty cycle)	Х	4.82	66.54	16.01	0.00	150.0	± 9.6 %
		Υ	5.39	67.48	16.61		150.0	
		Z	5.39	66.96	16.24		150.0	
10550- AAB	IEEE 802.11ac WiFi (80MHz, MCS6, 99pc duty cycle)	Х	4.79	66.46	16.00	0.00	150.0	± 9.6 %
		Y	5.34	67.29	16.55		150.0	
		Z	5.30	66.62	16.12		150.0	
10551- AAB	IEEE 802.11ac WiFi (80MHz, MCS7, 99pc duty cycle)	Х	4.75	66.25	15.87	0.00	150.0	± 9.6 %
		Υ	5.21	66.84	16.29		150.0	
		Z	5.16	66.14	15.84		150.0	
10552- AAB	IEEE 802.11ac WiFi (80MHz, MCS8, 99pc duty cycle)	X	4.78	66.50	15.97	0.00	150.0	± 9.6 %
		Υ	5.22	66.98	16.36		150.0	
		Z	5.16	66.23	15.88		150.0	
10553- AAB	IEEE 802.11ac WiFi (80MHz, MCS9, 99pc duty cycle)	Х	4.79	66.33	15.90	0.00	150.0	± 9.6 %
		Υ	5.26	66.86	16.32		150.0	
40851		Z	5.20	66.16	15.87		150.0	
10554- AAC	IEEE 802.11ac WiFi (160MHz, MCS0, 99pc duty cycle)	X	5.25	66,42	15.95	0.00	150.0	± 9.6 %
		Y	5.65	67.07	16.36		150.0	
40FF=	LEEE 000 44 140E 110C 110C	Z	5.60	66.46	15.97		150.0	
10555- AAC	IEEE 802.11ac WiFi (160MHz, MCS1, 99pc duty cycle)	Х	5.31	66.63	16.05	0.00	150.0	± 9.6 %
		Y	5.71	67.24	16.43		150.0	
40550	LEEF COO AL COMPTIANTO	Z	5.68	66.67	16.06		150.0	
10556- AAC	IEEE 802.11ac WiFi (160MHz, MCS2, 99pc duty cycle)	Х	5.32	66.65	16.05	0.00	150.0	± 9.6 %
		Υ	5.77	67.42	16.51		150.0	
1000		Z	5.74	66.86	16.15		150.0	
10557- AAC	IEEE 802.11ac WiFi (160MHz, MCS3, 99pc duty cycle)	X	5.28	66.55	16.01	0.00	150.0	± 9.6 %
		Y	5.72	67.25	16.45		150.0	
		Z	5.67	66.64	16.06		150.0	

10558- AAC	IEEE 802.11ac WiFi (160MHz, MCS4, 99pc duty cycle)	Х	5,24	66.46	15.98	0.00	150.0	± 9.6 %
·····		TY	5.69	67.20	16.44		150.0	······································
		Z	5.65	66.61	16.06		150.0	
10560- AAC	IEEE 802.11ac WiFi (160MHz, MCS6, 99pc duty cycle)	Х	5.28	66.44	16.00	0.00	150.0	± 9.6 %
		Y	5.72	67.18	16.47		150.0	
		Z	5.68	66.60	16.09		150.0	
10561- AAC	IEEE 802.11ac WiFi (160MHz, MCS7, 99pc duty cycle)	Х	5.21	66.38	15.99	0.00	150.0	± 9.6 %
		Y	5.66	67.17	16.49		150.0	
		Z.	5.63	66.59	16.12		150.0	
10562- AAC	IEEE 802.11ac WiFi (160MHz, MCS8, 99pc duty cycle)	Х	5.30	66.67	16.13	0.00	150.0	± 9.6 %
		Y	5.70	67.29	16.55		150.0	
		Z	5.66	66.70	16.17		150.0	
10563- AAC	IEEE 802.11ac WiFi (160MHz, MCS9, 99pc duty cycle)	Х	5.57	67.31	16.43	0.00	150.0	± 9.6 %
		Υ	5.83	67.40	16.57		150.0	
		Z.	5.78	66.77	16.18		150.0	
10564- AAA	IEEE 802.11g WiFi 2.4 GHz (DSSS- OFDM, 9 Mbps, 99pc duty cycle)	Х	3.98	67.19	15.91	0.46	150.0	± 9.6 %
		Υ	4.54	67.45	16.63		150.0	
		Z	4.49	66.59	16.10		150.0	
10565- AAA	IEEE 802.11g WiFi 2.4 GHz (DSSS- OFDM, 12 Mbps, 99pc duty cycle)	Х	4.14	67.73	16.32	0.46	150.0	± 9.6 %
		Y	4.73	67.88	16.97		150.0	
		Z	4.67	67.02	16.44		150.0	
10566- AAA	IEEE 802.11g WiFi 2.4 GHz (DSSS- OFDM, 18 Mbps, 99pc duty cycle)	Х	3.97	67.32	16.02	0.46	150.0	± 9.6 %
•		Y	4.56	67.66	16.76		150.0	
		Z	4.51	66.79	16.21		150.0	
10567- AAA	IEEE 802.11g WiFi 2.4 GHz (DSSS- OFDM, 24 Mbps, 99pc duty cycle)	Х	4.06	67.96	16.56	0.46	150.0	± 9.6 %
		Υ	4.62	68.16	17.21		150.0	
		Z	4.55	67.23	16.63		150.0	
10568- AAA	IEEE 802.11g WiFi 2.4 GHz (DSSS- OFDM, 36 Mbps, 99pc duty cycle)	Х	3.80	66.64	15.45	0.46	150.0	± 9.6 %
		Y	4.41	67.18	16.36		150.0	
		Z	4.38	66.42	15.88		150.0	
10569- AAA	IEEE 802.11g WiFi 2.4 GHz (DSSS- OFDM, 48 Mbps, 99pc duty cycle)	X	4.07	68.35	16.82	0.46	150.0	± 9.6 %
		Υ	4.63	68.53	17.43		150.0	
		Z	4.55	67.52	16.81		150.0	
10570- AAA	IEEE 802.11g WiFi 2.4 GHz (DSSS- OFDM, 54 Mbps, 99pc duty cycle)	Х	3.99	67.81	16.52	0.46	150.0	± 9.6 %
		Υ	4.60	68.17	17.24		150.0	
		Z	4.53	67.25	16.66		150.0	
10571- AAA	IEEE 802.11b WiFi 2.4 GHz (DSSS, 1 Mbps, 90pc duty cycle)	Х	0.93	63.68	14.15	0.46	130.0	± 9.6 %
		Υ	1.11	65.62	16.53		130.0	
		Z	0.97	62.81	14.25	1	130.0	
10572- AAA	IEEE 802.11b WiFi 2.4 GHz (DSSS, 2 Mbps, 90pc duty cycle)	Х	0.94	64.27	14.56	0.46	130.0	± 9.6 %
		Y	1.13	66.40	17.03		130.0	
10573-	IEEE 802.11b WiFi 2.4 GHz (DSSS, 5.5	Z	0.97 1.10	63.27 79.41	14.57 19.97	0.46	130.0 130.0	± 9.6 %
AAA	Mbps, 90pc duty cycle)	_						
		Υ	29.09	140.84	40.18		130.0	
		Z	0.81	73.52	17.65		130.0	
10574- AAA	IEEE 802.11b WiFi 2.4 GHz (DSSS, 11 Mbps, 90pc duty cycle)	Х	1.00	70.10	17.80	0.46	130.0	± 9.6 %
		Υ	1.40	75.63	21.83		130.0	
		Z	0.96	67.63	16.92	t	130.0	-

10575- AAA	IEEE 802.11g WiFi 2.4 GHz (DSSS-	Х	3.74	66.83	15.70	0.46	130.0	± 9.6 %
MMM	OFDM, 6 Mbps, 90pc duty cycle)	 		<u> </u>				<u> </u>
		Y	4.30	67.12	16.57		130.0	
10576-	IEEE 802.11g WiFi 2.4 GHz (DSSS-	Z	4.26	66.31	16.08		130.0	
AAA	OFDM, 9 Mbps, 90pc duty cycle)	×	3.78	67.20	15.91	0.46	130.0	± 9.6 %
		Y	4.34	67.41	16.71		130.0	
10577	IFFE 000 44 INTELS 4 OUT (FOR	Z	4.29	66.55	16.18		130.0	
10577- AAA	IEEE 802.11g WiFi 2.4 GHz (DSSS- OFDM, 12 Mbps, 90pc duty cycle)	X	3.89	67.42	16.06	0.46	130.0	±9.6%
		<u> </u>	4.48	67.61	16.83		130.0	
10578-	IEEE 000 44 JAPES 0 4 OLL (BOOK	Z	4.44	66.77	16.33		130.0	
AAA	IEEE 802.11g WiFi 2.4 GHz (DSSS- OFDM, 18 Mbps, 90pc duty cycle)	Х	3.83	67.60	16.23	0.46	130.0	± 9.6 %
		Υ	4.40	67.82	17.00		130.0	
40E70	1555 000 44 - M(5) 0 4 OU 45 000	Z	4.35	66.92	16.45		130.0	
10579- AAA	IEEE 802.11g WiFi 2.4 GHz (DSSS- OFDM, 24 Mbps, 90pc duty cycle)	Х	3.51	66.09	15.01	0.46	130.0	± 9.6 %
		Υ	4.12	66.74	16.08		130.0	
10500	LEEE 000 44 - WIELD 4 DV	Z	4.09	65.97	15.60		130.0	
10580- AAA	IEEE 802.11g WiFi 2.4 GHz (DSSS- OFDM, 36 Mbps, 90pc duty cycle)	X	3.49	65.97	14.89	0.46	130.0	± 9.6 %
		Υ	4.12	66.69	16.03		130.0	
10501	JEEE 000 44 - MEET 0 4 014 / D005	Z	4.11	65,99	15.59		130.0	
10581- AAA	IEEE 802.11g WiFi 2.4 GHz (DSSS- OFDM, 48 Mbps, 90pc duty cycle)	X	3.74	67.63	16.20	0.46	130.0	± 9.6 %
		Υ	4.33	67.99	17.02		130.0	
40500	IFFE COO AL MIFE O LONG TO	Z	4.26	67.01	16.43		130.0	
10582- AAA	IEEE 802.11g WiFi 2.4 GHz (DSSS- OFDM, 54 Mbps, 90pc duty cycle)	X	3.37	65.61	14.64	0.46	130.0	± 9.6 %
		Υ	4.03	66.45	15.82		130.0	
		Z	4.01	65.72	15.36		130.0	
10583- AAB	IEEE 802.11a/h WiFi 5 GHz (OFDM, 6 Mbps, 90pc duty cycle)	Х	3.74	66.83	15.70	0.46	130.0	± 9.6 %
		Y	4.30	67.12	16.57		130.0	
		Z	4.26	66.31	16.08		130.0	
10584- AAB	IEEE 802.11a/h WiFi 5 GHz (OFDM, 9 Mbps, 90pc duty cycle)	X	3.78	67.20	15.91	0.46	130.0	± 9.6 %
		Υ	4.34	67.41	16.71		130.0	
		Ζ	4.29	66.55	16.18		130.0	
10585- AAB	IEEE 802.11a/h WiFi 5 GHz (OFDM, 12 Mbps, 90pc duty cycle)	Х	3.89	67.42	16.06	0.46	130.0	± 9.6 %
		Y	4.48	67.61	16.83		130.0	
		Z	4.44	66.77	16.33		130.0	
10586- AAB	IEEE 802.11a/h WiFi 5 GHz (OFDM, 18 Mbps, 90pc duty cycle)	X	3.83	67.60	16.23	0.46	130.0	± 9.6 %
		Υ	4.40	67.82	17.00		130.0	
		Z	4.35	66.92	16.45		130.0	
10587- AAB	IEEE 802.11a/h WiFi 5 GHz (OFDM, 24 Mbps, 90pc duty cycle)	X	3.51	66.09	15.01	0.46	130.0	± 9.6 %
		Υ	4.12	66.74	16.08		130.0	
		Z	4.09	65.97	15.60		130.0	
10588- AAB	IEEE 802.11a/h WiFi 5 GHz (OFDM, 36 Mbps, 90pc duty cycle)	X	3.49	65,97	14.89	0.46	130.0	± 9.6 %
		Υ	4.12	66.69	16.03		130.0	
		Z	4.11	65.99	15.59		130.0	
10589- AAB	IEEE 802.11a/h WiFi 5 GHz (OFDM, 48 Mbps, 90pc duty cycle)	X	3.74	67.63	16.20	0.46	130.0	± 9.6 %
		Υ	4.33	67.99	17.02		130.0	
		Z	4.26	67.01	16.43		130.0	
10590- AAB	IEEE 802.11a/h WiFi 5 GHz (OFDM, 54 Mbps, 90pc duty cycle)	Х	3.37	65.61	14.64	0.46	130.0	± 9.6 %
		Y	4.03	66.45	15.82		130.0	
		Z	4.01	65.72	15.36		130.0	

				,			,	
10591-	IEEE 802.11n (HT Mixed, 20MHz,	X	3.91	67.05	15.98	0.46	130.0	± 9.6 %
AAB	MCS0, 90pc duty cycle)							
		Y	4.46	67.24	16.72		130.0	
		Z	4.42	66.45	16.24	0.40	130.0	- 0 0 0/
10592- AAB	IEEE 802.11n (HT Mixed, 20MHz, MCS1, 90pc duty cycle)	X	3.96	67.20	16.07	0.46	130.0	± 9.6 %
		Υ	4.56	67.49	16.83		130.0	
		Z	4.52	66.71	16.36		130.0	
10593- AAB	IEEE 802.11n (HT Mixed, 20MHz, MCS2, 90pc duty cycle)	X	3.89	67.09	15.91	0.46	130.0	± 9.6 %
		Υ	4.48	67.36	16.68		130.0	
		Z	4.44	66.57	16.20		130.0	
10594- AAB	IEEE 802.11n (HT Mixed, 20MHz, MCS3, 90pc duty cycle)	Х	3.93	67.20	16.06	0.46	130.0	± 9.6 %
		Y	4.53	67.56	16.87		130.0	
		Z	4.50	66.76	16.38		130.0	
10595- AAB	IEEE 802.11n (HT Mixed, 20MHz, MCS4, 90pc duty cycle)	Х	3.88	67.15	15.95	0.46	130.0	± 9.6 %
		Υ	4.50	67.54	16.78		130.0	
		Z	4.46	66.73	16.29		130.0	
10596- AAB	IEEE 802.11n (HT Mixed, 20MHz, MCS5, 90pc duty cycle)	X	3.78	66.88	15.82	0.46	130.0	± 9.6 %
		Υ	4.41	67.44	16.74		130.0	
		Z	4.38	66.66	16.26		130.0	
10597- AAB	IEEE 802.11n (HT Mixed, 20MHz, MCS6, 90pc duty cycle)	X	3.79	66.92	15.72	0.46	130.0	± 9.6 %
		Y	4.37	67.31	16.57		130.0	
		Z	4.34	66.51	16.09		130.0	
10598- AAB	IEEE 802.11n (HT Mixed, 20MHz, MCS7, 90pc duty cycle)	X	3.85	67.45	16.19	0.46	130.0	± 9.6 %
		Υ	4.40	67.66	16.93		130.0	
		Z	4.34	66.79	16.40		130.0	
10599- AAB	IEEE 802.11n (HT Mixed, 40MHz, MCS0, 90pc duty cycle)	Х	4.79	67.73	16.77	0.46	130.0	± 9.6 %
		Y	5.21	67.73	17.04		130.0	
		Z	5.16	67.02	16.62		130.0	
10600- AAB	IEEE 802.11n (HT Mixed, 40MHz, MCS1, 90pc duty cycle)	X	4.68	67.39	16.57	0.46	130.0	±9.6%
		Υ	5.21	67.78	17.04		130.0	
		Z	5.26	67.42	16.79		130.0	
10601- AAB	IEEE 802.11n (HT Mixed, 40MHz, MCS2, 90pc duty cycle)	Х	4.64	67.32	16.56	0.46	130.0	± 9.6 %
******		Υ	5.18	67.81	17.08		130.0	
		Z	5.18	67.25	16.73		130.0	
10602- AAB	IEEE 802.11n (HT Mixed, 40MHz, MCS3, 90pc duty cycle)	×	4,63	67.06	16.35	0.46	130.0	± 9.6 %
		Υ	5.19	67.55	16.86		130.0	
		Z	5,23	67.15	16.59		130.0	
10603- AAB	IEEE 802.11n (HT Mixed, 40MHz, MCS4, 90pc duty cycle)	Х	4.68	67.32	16.65	0.46	130.0	± 9.6 %
		Υ	5.23	67.74	17.10		130.0	
		Z	5.27	67.35	16.84		130.0	
10604- AAB	IEEE 802.11n (HT Mixed, 40MHz, MCS5, 90pc duty cycle)	Х	4.64	67.04	16.46	0.46	130.0	± 9.6 %
		Υ	5.12	67.34	16.87		130.0	
		Z	5.13	66.84	16.55		130.0	
10605- AAB	IEEE 802.11n (HT Mixed, 40MHz, MCS6, 90pc duty cycle)	Х	4.61	67.01	16.45	0.46	130.0	± 9.6 %
		Y	5.17	67.54	16.97		130.0	
		Z	5.21	67.15	16.70		130.0	
10606- AAB	IEEE 802.11n (HT Mixed, 40MHz, MCS7, 90pc duty cycle)	×	4.52	66.73	16.13	0.46	130.0	± 9.6 %
		Y	5.04	67.22	16.65		130.0	
		Ż	5.04	66.71	16.33	1	130.0	

10607- AAB	IEEE 802.11ac WiFi (20MHz, MCS0,	Х	3.77	66.40	15.66	0.46	130.0	± 9.6 %
AAB	90pc duty cycle)							
		Y	4.33	66.69	16.43		130.0	
10608-	IEEE 900 445 - WEE (OOM) - 14004	Z	4.27	65.78	15.88		130.0	
AAB	IEEE 802.11ac WiFi (20MHz, MCS1, 90pc duty cycle)	×	3.82	66.54	15.73	0.46	130.0	± 9.6 %
		Y	4.44	66.96	16.55		130.0	
		Z	4.38	66.06	16.01		130.0	
10609- AAB	IEEE 802.11ac WiFi (20MHz, MCS2, 90pc duty cycle)	Х	3.73	66.35	15.52	0.46	130.0	± 9.6 %
		Y	4.34	66.78	16.36		130.0	
40040	1555 000 44 WHT (00) (1)	Z	4.28	65.87	15.81		130.0	
10610- AAB	IEEE 802.11ac WiFi (20MHz, MCS3, 90pc duty cycle)	X	3.78	66.52	15.70	0.46	130.0	± 9.6 %
		Y	4.40	66.99	16.56		130.0	
40044	1	Z	4.34	66.07	16.00		130.0	
10611- AAB	IEEE 802.11ac WiFi (20MHz, MCS4, 90pc duty cycle)	X	3.70	66.30	15.52	0.46	130.0	± 9.6 %
		Y	4.30	66.73	16.37		130.0	
40040		Z	4.25	65.83	15.82		130.0	
10612- AAB	IEEE 802.11ac WiFi (20MHz, MCS5, 90pc duty cycle)	X	3.61	66.09	15.37	0.46	130.0	± 9.6 %
		Υ	4.27	66.79	16.38		130.0	
		Z	4.22	65.92	15.84		130.0	
10613- AAB	IEEE 802.11ac WiFi (20MHz, MCS6, 90pc duty cycle)	X	3.64	66.03	15.27	0.46	130.0	± 9.6 %
		Y	4.27	66.59	16.20		130.0	
		Z	4.22	65.72	15.67		130.0	
10614- AAB	IEEE 802.11ac WiFi (20MHz, MCS7, 90pc duty cycle)	X	3.70	66.56	15.73	0.46	130.0	± 9.6 %
		Υ	4.27	66.95	16.54		130.0	
		Z	4.20	66.00	15.96		130.0	
10615- AAB	IEEE 802.11ac WiFi (20MHz, MCS8, 90pc duty cycle)	Х	3.64	65.99	15.16	0.46	130.0	± 9.6 %
		Υ	4,28	66.52	16.09		130.0	
		Z	4.23	65.64	15.56		130.0	
10616- AAB	IEEE 802.11ac WiFi (40MHz, MCS0, 90pc duty cycle)	Х	4.45	66.34	16.08	0.46	130.0	± 9.6 %
		Y	4.95	66.71	16.53		130.0	
		Z	4.93	66.07	16.13		130.0	
10617- AAB	IEEE 802.11ac WiFi (40MHz, MCS1, 90pc duty cycle)	Х	4.43	66.27	16.03	0.46	130.0	±9.6 %
		Υ	4.97	66.78	16.54		130.0	
		Z	4.96	66.18	16.16		130.0	
10618- AAB	IEEE 802.11ac WiFi (40MHz, MCS2, 90pc duty cycle)	X	4.37	66.39	16.11	0.46	130.0	± 9.6 %
		Υ	4.90	66.88	16.61		130.0	
		Z	4.86	66.19	16.18		130.0	
10619- AAB	IEEE 802.11ac WiFi (40MHz, MCS3, 90pc duty cycle)	X	4.42	66.32	16.00	0.46	130.0	± 9.6 %
		Y	4.94	66.79	16.49		130.0	
		Z	4.93	66.18	16.10		130.0	
10620- AAB	IEEE 802.11ac WiFi (40MHz, MCS4, 90pc duty cycle)	X	4.43	66.13	15.93	0.46	130.0	± 9.6 %
		Y	4.96	66.62	16.45		130.0	
		Z	4.96	66.05	16.09		130.0	
10621- AAB	IEEE 802.11ac WiFi (40MHz, MCS5, 90pc duty cycle)	X	4.50	66.48	16.27	0.46	130.0	± 9.6 %
		Y	5.00	66.84	16.69		130.0	
	-	Z	4.97	66.18	16.29		130.0	
10622- AAB	IEEE 802.11ac WiFi (40MHz, MCS6, 90pc duty cycle)	X	4.46	66.43	16.25	0.46	130.0	± 9.6 %
		Υ	4.98	66.91	16.73		130.0	
		Z	4.96	66.27	16.33		130.0	

June 25, 2018

				,				
10623- AAB	IEEE 802.11ac WiFi (40MHz, MCS7, 90pc duty cycle)	X	4.39	66.10	15.89	0.46	130.0	± 9.6 %
		Y	4.89	66.49	16.36		130.0	
		Z	4.86	65.84	15.96		130.0	
10624- AAB	IEEE 802.11ac WiFi (40MHz, MCS8, 90pc duty cycle)	X	4.54	66.35	16.10	0.46	130.0	± 9.6 %
		Y	5.06	66.70	16.53	***************************************	130.0	
		Z	5.05	66.11	16.17		130.0	
10625- AAB	IEEE 802.11ac WiFi (40MHz, MCS9, 90pc duty cycle)	Х	4.65	66,63	16.32	0.46	130.0	± 9.6 %
		Υ	5.15	66.88	16.69		130.0	
		Z	5.16	66.34	16.36		130.0	
10626- AAB	IEEE 802.11ac WiFi (80MHz, MCS0, 90pc duty cycle)	X	4.87	66.09	16.03	0.46	130.0	± 9.6 %
		Υ	5.31	66.64	16.44	••••	130.0	
		Z	5.28	66.07	16.09		130.0	
10627- AAB	IEEE 802.11ac WiFi (80MHz, MCS1, 90pc duty cycle)	X	4.96	66.39	16.17	0.46	130.0	± 9.6 %
		Y	5.52	67.25	16.73		130.0	
		Z	5.53	66.80	16.43		130.0	
10628- AAB	IEEE 802.11ac WiFi (80MHz, MCS2, 90pc duty cycle)	X	4.83	65.96	15.85	0.46	130.0	± 9.6 %
		Υ	5.28	66.56	16.30		130.0	
		Z	5.27	66.03	15.96	.	130.0	
10629- AAB	IEEE 802.11ac WiFi (80MHz, MCS3, 90pc duty cycle)	X	4.89	66.11	15.93	0.46	130.0	± 9.6 %
		Y	5.45	66.99	16.52		130.0	
		Z	5.45	66.49	16.20		130.0	
10630- AAB	IEEE 802.11ac WiFi (80MHz, MCS4, 90pc duty cycle)	Х	4.94	66.47	16.13	0.46	130.0	± 9.6 %
		Υ	5.52	67.40	16.73		130.0	
		Z	5.58	67.09	16.50		130.0	
10631- AAB	IEEE 802.11ac WiFi (80MHz, MCS5, 90pc duty cycle)	X	5.04	67.01	16.63	0.46	130.0	±9.6%
		Y	5.56	67.66	17.07		130.0	
		Z	5.56	67.16	16.74		130.0	
10632- AAB	IEEE 802.11ac WiFi (80MHz, MCS6, 90pc duty cycle)	X	5.02	66.85	16.55	0.46	130.0	± 9.6 %
		Υ	5.59	67.70	17.10		130.0	
		Z	5.59	67.18	16.77		130.0	
10633- AAB	IEEE 802.11ac WiFi (80MHz, MCS7, 90pc duty cycle)	Х	4.86	66.17	16.01	0.46	130.0	±9.6%
		Y	5.30	66.64	16.39		130.0	
		Z	5.27	66.07	16.03		130.0	
10634- AAB	IEEE 802.11ac WiFi (80MHz, MCS8, 90pc duty cycle)	Х	4.95	66,64	16,30	0.46	130.0	± 9.6 %
		Υ	5.35	66.92	16.58		130.0	
		Z	5.32	66.32	16.21		130.0	
10635- AAB	IEEE 802.11ac WiFi (80MHz, MCS9, 90pc duty cycle)	X	4.70	65.44	15.34	0.46	130.0	± 9.6 %
		Y	5.17	66.01	15.82		130.0	
		Z	5.16	65.50	15.50		130.0	
10636- AAC	IEEE 802.11ac WiFi (160MHz, MCS0, 90pc duty cycle)	X	5.37	66.35	16.11	0.46	130.0	±9.6%
		Υ	5.75	66.94	16.50		130.0	
		Z	5.74	66.45	16.20		130.0	
10637- AAC	IEEE 802.11ac WiFi (160MHz, MCS1, 90pc duty cycle)	Х	5.47	66.68	16.28	0.46	130.0	± 9.6 %
		Y	5.84	67.17	16.61		130.0	
		Z	5.85	66.75	16.34		130.0	
10638- AAC	IEEE 802.11ac WiFi (160MHz, MCS2, 90pc duty cycle)	Х	5.45	66.60	16.21	0.46	130.0	± 9.6 %
		Y	5.91	67.37	16.68		130.0	
		Z	5.90	66.89	16.39		130.0	l

10639-	IEEE 802.11ac WiFi (160MHz, MCS3,	X	5.40	66.48	16.20	0.46	130.0	± 9.6 %
AAC	90pc duty cycle)							
		Y	5.83	67.15	16.61		130.0	
10640-	IEEE 802.11ac WiFi (160MHz, MCS4,	Z X	5.82	66.67	16.32		130.0	
AAC	90pc duty cycle)		5.32	66.22	15.99	0.46	130.0	± 9.6 %
		Y	5.75	66.89	16.42		130.0	
10641-	IEEE DOO 44 oo MEE: /4000411 - A4005	Z	5.75	66.45	16.15		130.0	
AAC	IEEE 802.11ac WiFi (160MHz, MCS5, 90pc duty cycle)	Х	5.45	66.45	16.13	0.46	130.0	± 9.6 %
***************************************		Y	5.88	67.07	16.54		130.0	
10642-	IEEE 802.11ac WiFi (160MHz, MCS6,	Z	5.90	66.70	16.30		130.0	
AAC	90pc duty cycle)	^ _	5.46	66.60	16.39	0.46	130.0	± 9.6 %
		Z	5.90	67.28	16.81		130.0	
10643-	IEEE 802.11ac WiFi (160MHz, MCS7,	X	5.89 5.28	66.80	16.53	0.40	130.0	
AAC	90pc duty cycle)	^ Y		66.13	16.00	0.46	130.0	± 9.6 %
		$\frac{1}{Z}$	5.73	66.91	16.51		130.0	
10644-	IEEE 802.11ac WiFi (160MHz, MCS8,	 	5.74 5.42	66.48 66.58	16.24		130.0	1000
AAC	90pc duty cycle)	^ _Y			16.26	0.46	130.0	± 9.6 %
		Z	5.78 5.78	67.08	16.62		130.0	
10645-	IEEE 802.11ac WiFi (160MHz, MCS9,	X	5.78 5.81	66.62 67.58	16.33	0.46	130.0	1000
AAC	90pc duty cycle)	Y			16.73	0.46	130.0	± 9.6 %
			5.91	67.16	16.62		130.0	
10646-	LTE-TDD (SC-FDMA, 1 RB, 5 MHz,	Z	5.93 2.64	66.77	16.38	0.00	130.0	
AAD	QPSK, UL Subframe=2,7)			72.38	24.11	9.30	60,0	± 9.6 %
		Y	4.60	84.41	29.31		60.0	
10647-	LTE-TDD (SC-FDMA, 1 RB, 20 MHz,	Z	4.84 2.46	83.41 71.01	28.63	0.00	60.0	
AAC	QPSK, UL Subframe=2,7)	Y	4.04	81.81	23.55	9.30	60.0	± 9.6 %
		<u> </u>	4.04	81.42	28.38		60.0	
10648-	CDMA2000 (1x Advanced)	X	2.44	155.88	27.96 0.83	0.00	60.0	1000
AAA	ODINI 12000 (TX / tavariood)	Y				0.00	150.0	± 9.6 %
		Z	0.35	60.28	6.28		150.0	
10652- AAB	LTE-TDD (OFDMA, 5 MHz, E-TM 3.1, Clipping 44%)	X	0.35 2.08	60.00 63.49	5.54 12.30	2.23	150.0 80.0	± 9.6 %
7010	Onposig 4470)	Y	3.15	67.39	16.19		00.0	
		Z	2.91	65.29	15.14		80.0	
10653- AAB	LTE-TDD (OFDMA, 10 MHz, E-TM 3.1, Clipping 44%)	X	3.02	65.17	14.89	2.23	80.0 80.0	± 9.6 %
		Y	3.64	66.22	16.46	<u> </u>	80.0	
		Z	3.52	64.96	15.78		80.0	
10654- AAB	LTE-TDD (OFDMA, 15 MHz, E-TM 3.1, Clipping 44%)	X	3.20	64.95	15.39	2.23	80.0	± 9.6 %
		Y	3.67	65.70	16.49	***************************************	80.0	
		Z	3.57	64.61	15.88		80.0	
10655- AAB	LTE-TDD (OFDMA, 20 MHz, E-TM 3.1, Clipping 44%)	Х	3.35	64.77	15.59	2.23	80.0	± 9.6 %
		Υ	3.76	65.50	16.51		80.0	
40.55		Z	3.66	64.52	15.94		80.0	
10658- AAA	Pulse Waveform (200Hz, 10%)	Х	2.01	62.76	7.94	10.00	50.0	± 9.6 %
		Y	2.58	65.57	9.73		50.0	
400=0		Z	3.05	67.26	11.01		50.0	
10659- AAA	Pulse Waveform (200Hz, 20%)	Х	0.84	60.00	5.36	6.99	60.0	± 9.6 %
		Υ	1.33	63.54	7.82		60.0	
		Z	1.53	64.53	8.66		60.0	

10660- AAA	Pulse Waveform (200Hz, 40%)	X	0.39	60.00	3.98	3.98	80.0	± 9.6 %
		Y	0.54	61.57	5.88		80.0	
***************************************		Z	0.45	60.00	5.04		80.0	
10661- AAA	Pulse Waveform (200Hz, 60%)	Х	17.64	60.43	1.44	2.22	100.0	± 9.6 %
		Y	0.23	60.00	4.28		100.0	
		Z	0.25	60.00	3.48		100.0	
10662- AAA	Pulse Waveform (200Hz, 80%)	Х	0.00	84.91	40.93	0.97	120.0	± 9.6 %
		Y	49.30	1078.61	357.44		120.0	
		Z	0.03	139.18	4.12		120.0	

^E Uncertainty is determined using the max. deviation from linear response applying rectangular distribution and is expressed for the square of the field value.

Calibration Laboratory of

Schmid & Partner
Engineering AG
Zeughausstrasse 43, 8004 Zurich, Switzerland





S Schweizerischer Kalibrierdienst
C Service suisse d'étalonnage
Servizio svizzero di taratura
Swiss Calibration Service

Accredited by the Swiss Accreditation Service (SAS)

The Swiss Accreditation Service is one of the signatories to the EA

Multilateral Agreement for the recognition of calibration certificates

Accreditation No.: SCS 0108

Client

PC Test

Certificate No: EX3-7406_May18

CALIBRATION CERTIFICATE

Object

EX3DV4 - SN:7406

Calibration procedure(s)

QA CAL-01.v9, QA CAL-12.v9, QA CAL-23.v5, QA CAL-25.v6

Calibration procedure for dosimetric E-field probes

Calibration date:

May 22, 2018

06-2/2-5018

This calibration certificate documents the traceability to national standards, which realize the physical units of measurements (SI).

The measurements and the uncertainties with confidence probability are given on the following pages and are part of the certificate.

All calibrations have been conducted in the closed laboratory facility: environment temperature (22 ± 3)°C and humidity < 70%.

Calibration Equipment used (M&TE critical for calibration)

Primary Standards	ID	Cal Date (Certificate No.)	Scheduled Calibration
Power meter NRP	SN: 104778	04-Apr-18 (No. 217-02672/02673)	Apr-19
Power sensor NRP-Z91	SN: 103244	04-Apr-18 (No. 217-02672)	Apr-19
Power sensor NRP-Z91	SN: 103245	04-Apr-18 (No. 217-02673)	Apr-19
Reference 20 dB Attenuator	SN: S5277 (20x)	04-Apr-18 (No. 217-02682)	Apr-19
Reference Probe ES3DV2	SN: 3013	30-Dec-17 (No. ES3-3013_Dec17)	Dec-18
DAE4	SN: 660	21-Dec-17 (No. DAE4-660_Dec17)	Dec-18
Secondary Standards	ID	Check Date (in house)	Scheduled Check
Power meter E4419B	SN: GB41293874	06-Apr-16 (in house check Jun-16)	In house check: Jun-18
Power sensor E4412A	SN: MY41498087	06-Apr-16 (in house check Jun-16)	In house check: Jun-18
Power sensor E4412A	SN: 000110210	06-Apr-16 (in house check Jun-16)	In house check: Jun-18
RF generator HP 8648C	SN: US3642U01700	04-Aug-99 (in house check Jun-16)	In house check: Jun-18
Network Analyzer HP 8753E	SN: US37390585	18-Oct-01 (in house check Oct-17)	In house check: Oct-18

Name Function Signature

Calibrated by: Jeton Kastrati Laboratory Technician

Approved by: Katja Pokovic Technical Manager

Issued: May 22, 2018

This calibration certificate shall not be reproduced except in full without written approval of the laboratory.

Calibration Laboratory of

Schmid & Partner
Engineering AG
Zeughausstrasse 43, 8004 Zurich, Switzerland





S Schweizerischer Kalibrierdienst
C Service suisse d'étalonnage
Servizio svizzero di taratura
Swiss Calibration Service

Accreditation No.: SCS 0108

Accredited by the Swiss Accreditation Service (SAS)

The Swiss Accreditation Service is one of the signatories to the EA Multilateral Agreement for the recognition of calibration certificates

Glossary:

TSL tissue simulating liquid NORMx,y,z sensitivity in free space

ConvF sensitivity in TSL / NORMx,y,z
DCP diode compression point

CF crest factor (1/duty_cycle) of the RF signal A, B, C, D modulation dependent linearization parameters

Polarization φ φ rotation around probe axis

Polarization 9 9 rotation around an axis that is in the plane normal to probe axis (at measurement center),

i.e., 9 = 0 is normal to probe axis

Connector Angle information used in DASY system to align probe sensor X to the robot coordinate system

Calibration is Performed According to the Following Standards:

- a) IEEE Std 1528-2013, "IEEE Recommended Practice for Determining the Peak Spatial-Averaged Specific Absorption Rate (SAR) in the Human Head from Wireless Communications Devices: Measurement Techniques", June 2013
- b) IEC 62209-1, ", "Measurement procedure for the assessment of Specific Absorption Rate (SAR) from handheld and body-mounted devices used next to the ear (frequency range of 300 MHz to 6 GHz)", July 2016
- c) IEC 62209-2, "Procedure to determine the Specific Absorption Rate (SAR) for wireless communication devices used in close proximity to the human body (frequency range of 30 MHz to 6 GHz)", March 2010
- d) KDB 865664, "SAR Measurement Requirements for 100 MHz to 6 GHz"

Methods Applied and Interpretation of Parameters:

- NORMx,y,z: Assessed for E-field polarization 9 = 0 (f ≤ 900 MHz in TEM-cell; f > 1800 MHz: R22 waveguide).
 NORMx,y,z are only intermediate values, i.e., the uncertainties of NORMx,y,z does not affect the E²-field uncertainty inside TSL (see below ConvF).
- NORM(f)x,y,z = NORMx,y,z * frequency_response (see Frequency Response Chart). This linearization is implemented in DASY4 software versions later than 4.2. The uncertainty of the frequency response is included in the stated uncertainty of ConvF.
- DCPx,y,z: DCP are numerical linearization parameters assessed based on the data of power sweep with CW signal (no uncertainty required). DCP does not depend on frequency nor media.
- PAR: PAR is the Peak to Average Ratio that is not calibrated but determined based on the signal characteristics
- Ax,y,z; Bx,y,z; Cx,y,z; Dx,y,z; VRx,y,z: A, B, C, D are numerical linearization parameters assessed based on the data of power sweep for specific modulation signal. The parameters do not depend on frequency nor media. VR is the maximum calibration range expressed in RMS voltage across the diode.
- ConvF and Boundary Effect Parameters: Assessed in flat phantom using E-field (or Temperature Transfer Standard for f ≤ 800 MHz) and inside waveguide using analytical field distributions based on power measurements for f > 800 MHz. The same setups are used for assessment of the parameters applied for boundary compensation (alpha, depth) of which typical uncertainty values are given. These parameters are used in DASY4 software to improve probe accuracy close to the boundary. The sensitivity in TSL corresponds to NORMx,y,z * ConvF whereby the uncertainty corresponds to that given for ConvF. A frequency dependent ConvF is used in DASY version 4.4 and higher which allows extending the validity from ± 50 MHz to ± 100 MHz.
- Spherical isotropy (3D deviation from isotropy): in a field of low gradients realized using a flat phantom exposed by a patch antenna.
- Sensor Offset: The sensor offset corresponds to the offset of virtual measurement center from the probe tip (on probe axis). No tolerance required.
- Connector Angle: The angle is assessed using the information gained by determining the NORMx (no uncertainty required).

Certificate No: EX3-7406_May18 Page 2 of 39

Probe EX3DV4

SN:7406

Manufactured:

November 24, 2015

Calibrated: May 22, 2018

Calibrated for DASY/EASY Systems

(Note: non-compatible with DASY2 system!)

DASY/EASY - Parameters of Probe: EX3DV4 - SN:7406

Basic Calibration Parameters

	Sensor X	Sensor Y	Sensor Z	Unc (k=2)
Norm $(\mu V/(V/m)^2)^A$	0.47	0.43	0.46	± 10.1 %
DCP (mV) ⁸	98.8	100.2	97.1	

Modulation Calibration Parameters

UID	Communication System Name		A dB	B dB√μV	С	D dB	VR mV	Unc [±] (k=2)
0	CW	Х	0.0	0.0	1.0	0.00	159.0	±3.3 %
		Y	0.0	0.0	1.0		176.8	
		Z	0.0	0.0	1.0		172.1	

Note: For details on UID parameters see Appendix.

Sensor Model Parameters

	C1	C2	α	T1	T2	T3	T4	T5	T6
	fF	fF	V-1	ms.V ⁻²	ms.V⁻¹	ms	V-2	V-1	
X	40.51	308.1	36.65	8.462	0.498	5.057	0.000	0.453	1.008
Y	20.79	155.9	36.07	8.177	0.281	5.026	0.312	0.202	1.000
Z	39.96	308.6	37.72	7.122	0.556	5.056	0.094	0.485	1.007

The reported uncertainty of measurement is stated as the standard uncertainty of measurement multiplied by the coverage factor k=2, which for a normal distribution corresponds to a coverage probability of approximately 95%.

A The uncertainties of Norm X,Y,Z do not affect the E2-field uncertainty inside TSL (see Pages 5 and 6).

Numerical linearization parameter: uncertainty not required.

Uncertainty is determined using the max. deviation from linear response applying rectangular distribution and is expressed for the square of the field value.

DASY/EASY - Parameters of Probe: EX3DV4 - SN:7406

Calibration Parameter Determined in Head Tissue Simulating Media

f (MHz) ^C	Relative Permittivity ^F	Conductivity (S/m) F	ConvF X	ConvF Y	ConvF Z	Alpha ^G	Depth ^G (mm)	Unc (k=2)
30	55.0	0.75	16.52	16.52	16.52	0.00	1.00	± 13.3 %
750	41.9	0.89	10.09	10.09	10.09	0.48	0.90	± 12.0 %
835	41.5	0.90	9.70	9.70	9.70	0.43	0.91	± 12.0 %
1750	40.1	1.37	8.58	8.58	8,58	0.35	0.80	± 12.0 %
1900	40.0	1.40	8.22	8.22	8.22	0.39	0.84	± 12.0 %
2300	39.5	1.67	7.95	7.95	7.95	0.30	0.84	± 12.0 %
2450	39.2	1.80	7.54	7.54	7.54	0.31	0.87	± 12.0 %
2600	39.0	1.96	7.40	7.40	7.40	0.25	0.95	± 12.0 %

^c Frequency validity above 300 MHz of ± 100 MHz only applies for DASY v4.4 and higher (see Page 2), else it is restricted to ± 50 MHz. The uncertainty is the RSS of the ConvF uncertainty at calibration frequency and the uncertainty for the indicated frequency band. Frequency validity below 300 MHz is ± 10, 25, 40, 50 and 70 MHz for ConvF assessments at 30, 64, 128, 150 and 220 MHz respectively. Above 5 GHz frequency validity can be extended to ± 110 MHz.

Page 5 of 39

Certificate No: EX3-7406_May18

validity can be extended to \pm 110 MHz.

At frequencies below 3 GHz, the validity of tissue parameters (ϵ and σ) can be relaxed to \pm 10% if liquid compensation formula is applied to measured SAR values. At frequencies above 3 GHz, the validity of tissue parameters (ϵ and σ) is restricted to \pm 5%. The uncertainty is the RSS of

the ConvF uncertainty for indicated target tissue parameters.

Galpha/Depth are determined during calibration. SPEAG warrants that the remaining deviation due to the boundary effect after compensation is always less than ± 1% for frequencies below 3 GHz and below ± 2% for frequencies between 3-6 GHz at any distance larger than half the probe tip diameter from the boundary.

DASY/EASY - Parameters of Probe: EX3DV4 - SN:7406

Calibration Parameter Determined in Body Tissue Simulating Media

f (MHz) ^C	Relative Permittivity ^F	Conductivity (S/m) F	ConvF X	ConvF Y	ConvF Z	Alpha ^G	Depth ^G (mm)	Unc (k=2)
750	55.5	0.96	9.91	9.91	9.91	0.52	0.80	± 12.0 %
835	55.2	0.97	9.61	9.61	9.61	0.52	0.80	± 12.0 %
1750	53.4	1.49	8.04	8.04	8.04	0.43	0.84	± 12.0 %
1900	53.3	1.52	7.74	7.74	7.74	0.39	0.84	± 12.0 %
2300	52.9	1.81	7.46	7.46	7.46	0.41	0.86	± 12.0 %
2450	52.7	1.95	7.30	7.30	7.30	0.43	0.88	± 12.0 %
2600	52,5	2.16	7.27	7.27	7.27	0.33	0.98	± 12.0 %

^c Frequency validity above 300 MHz of ± 100 MHz only applies for DASY v4.4 and higher (see Page 2), else it is restricted to ± 50 MHz. The uncertainty is the RSS of the ConvF uncertainty at calibration frequency and the uncertainty for the indicated frequency band. Frequency validity below 300 MHz is ± 10, 25, 40, 50 and 70 MHz for ConvF assessments at 30, 64, 128, 150 and 220 MHz respectively. Above 5 GHz frequency validity can be extended to ± 110 MHz.

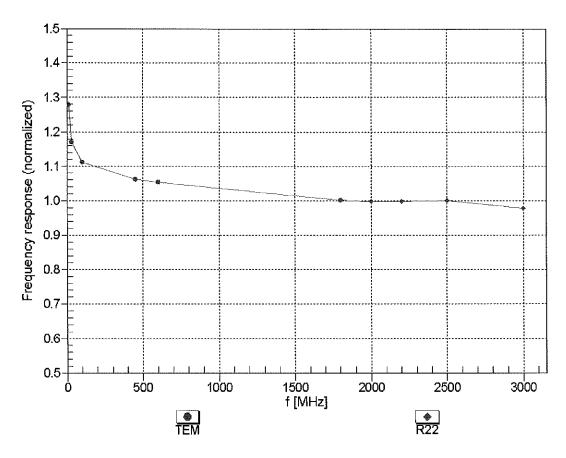
Certificate No: EX3-7406_May18

F At frequencies below 3 GHz, the validity of tissue parameters (ε and σ) can be relaxed to ± 10% if liquid compensation formula is applied to measured SAR values. At frequencies above 3 GHz, the validity of tissue parameters (ε and σ) is restricted to ± 5%. The uncertainty is the RSS of the CopyE uncertainty for indicated target tissue parameters.

the ConvF uncertainty for indicated target tissue parameters.

Galpha/Depth are determined during calibration. SPEAG warrants that the remaining deviation due to the boundary effect after compensation is always less than ± 1% for frequencies below 3 GHz and below ± 2% for frequencies between 3-6 GHz at any distance larger than half the probe tip diameter from the boundary.

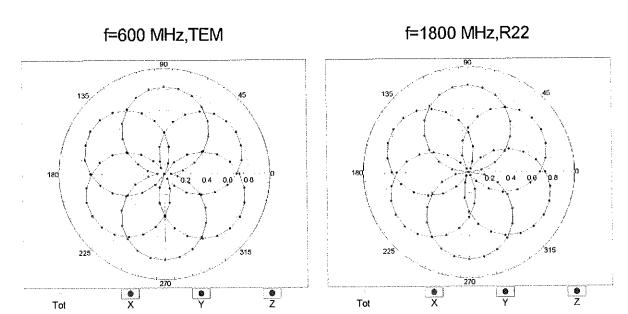
Frequency Response of E-Field (TEM-Cell:ifi110 EXX, Waveguide: R22)

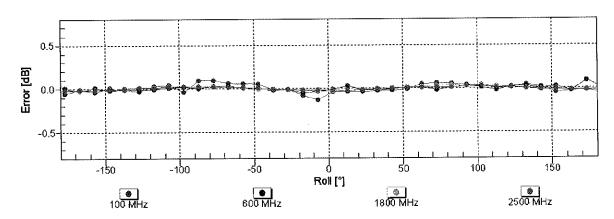


Uncertainty of Frequency Response of E-field: ± 6.3% (k=2)

May 22, 2018

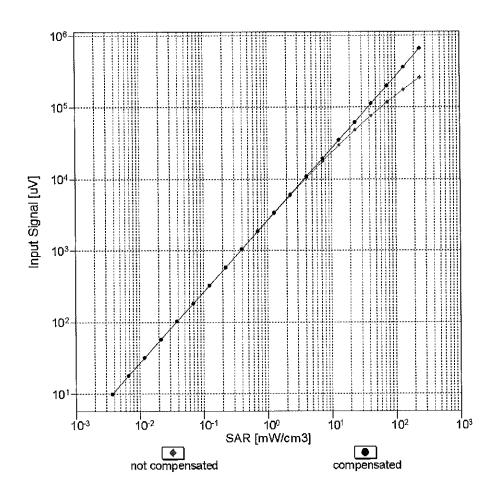
Receiving Pattern (ϕ), $\vartheta = 0^{\circ}$

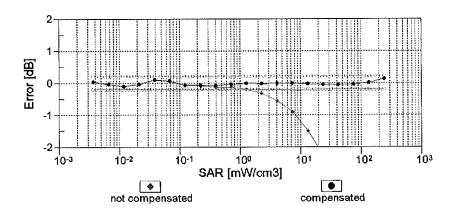




Uncertainty of Axial Isotropy Assessment: ± 0.5% (k=2)

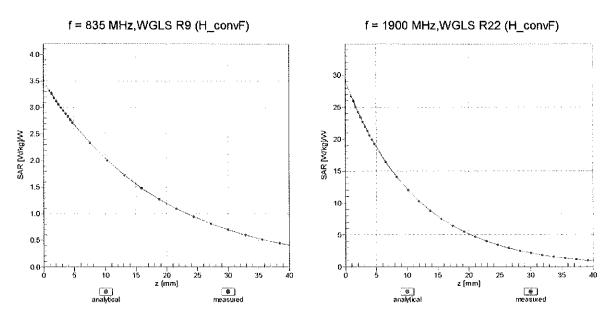
Dynamic Range f(SAR_{head}) (TEM cell , f_{eval}= 1900 MHz)



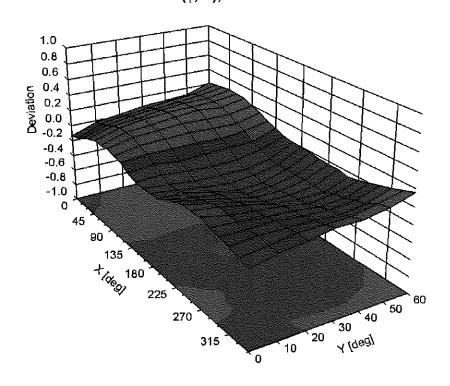


Uncertainty of Linearity Assessment: ± 0.6% (k=2)

Conversion Factor Assessment



Deviation from Isotropy in Liquid Error (ϕ , θ), f = 900 MHz



DASY/EASY - Parameters of Probe: EX3DV4 - SN:7406

Other Probe Parameters

Sensor Arrangement	Triangular
Connector Angle (°)	2.9
Mechanical Surface Detection Mode	enabled
Optical Surface Detection Mode	disabled
Probe Overall Length	337 mm
Probe Body Diameter	10 mm
Tip Length	9 mm
Tip Diameter	2.5 mm
Probe Tip to Sensor X Calibration Point	1 mm
Probe Tip to Sensor Y Calibration Point	1 mm
Probe Tip to Sensor Z Calibration Point	1 mm
Recommended Measurement Distance from Surface	1.4 mm

Appendix: Modulation Calibration Parameters

UID	IX: Modulation Calibration Parar Communication System Name		A dB	B dBõV	С	D dB	VR mV	Max Unc ^E (k=2)
0	CW	Х	0.00	0.00	1.00	0.00	159.0	± 3.3 %
		Υ	0.00	0.00	1.00		176.8	
		Z	0.00	0.00	1.00		172.1	
10010- CAA	SAR Validation (Square, 100ms, 10ms)	Х	2.08	64.96	9.67	10.00	20.0	± 9.6 %
		Y	1.53	62.37	7.61		20.0	
40044	LIMTO FDD (MODIAN)	Z	1.91	63.93	9.02		20.0	
10011- CAB	UMTS-FDD (WCDMA)	X	0,84	64.72	13.20	0.00	150.0	± 9.6 %
		Y	2.29	84.03	21.49		150.0	
40040	LEEE OOO AAL MEET O A OUL ADOOD A	Z	0.87	65.77	13.83	0.44	150.0	
10012- CAB	IEEE 802.11b WiFi 2.4 GHz (DSSS, 1 Mbps)	×	1.07	62.64	14.17	0.41	150.0	± 9.6 %
		Y	1.16	66.58	16.90		150.0	
10010		Z	1.05	62.95	14.54		150.0	
10013- CAB	IEEE 802.11g WiFi 2.4 GHz (DSSS- OFDM, 6 Mbps)	×	4.71	66.44	16.84	1.46	150.0	± 9.6 %
		Υ	4.37	67.68	17.36		150.0	
10001	COLLEGE (TRACE OF COLLEGE)	Z	4.70	66.50	16.96		150.0	
10021- DAC	GSM-FDD (TDMA, GMSK)	X	100.00	111.67	26.02	9.39	50.0	± 9.6 %
		Y	100.00	105.88	22.91		50.0	
40000	ODDO EDD (TDMA OMOL THE)	Z	100.00	110.56	25.48		50.0	
10023- DAC	GPRS-FDD (TDMA, GMSK, TN 0)	X	100,00	111.18	25.86	9.57	50.0	± 9.6 %
		Y	100.00	104.93	22.52		50.0	
10024-	CDDS EDD /TDMA_CMS/_TNL0.4)	Z X	100.00	110.10	25.33	0.50	50.0	100%
DAC	GPRS-FDD (TDMA, GMSK, TN 0-1)		100.00	110.92	24.51	6.56	60.0	± 9.6 %
		<u>Y</u>	100.00	104.17	21.07		60.0	
40005	EDGE EDD (TDMA ODGIC THIO)	Z	100.00	109.40	23.71	40.57	60.0	
10025- DAC	EDGE-FDD (TDMA, 8PSK, TN 0)	X	3.97	69.08	25.47	12.57	50.0	± 9.6 %
		Y	6.34	86.82	35.22		50.0	
10026-	EDGE-FDD (TDMA, 8PSK, TN 0-1)	Z	3.66	66.66	24.05	0.50	50.0 60.0	± 9.6 %
DAC_	EDGE-FDD (TDIVIA, 6FSK, TN 0-1)		6.82	85.96	30,56	9.56		19.0%
		Y	6.90	89.59	32.84		60.0	ļ
10027-	GPRS-FDD (TDMA, GMSK, TN 0-1-2)	Z X	6.52 100.00	85.14 111.11	30.29 23.76	4.80	60.0 80.0	± 9.6 %
DAC		Y	100.00	105.05	20.71		80.0	
		Z	100.00	108.99	22.68		80.0 80.0	
10028-	GPRS-FDD (TDMA, GMSK, TN 0-1-2-3)	X	100.00	111.34	23.14	3.55	100.0	± 9.6 %
DAC		Y	100.00	107.81	21.20	 	100.0	
		Z	100.00	107.51	21.58		100.0	
10029-	EDGE-FDD (TDMA, 8PSK, TN 0-1-2)	X	4.51	76.74	25.54	7.80	80.0	± 9.6 %
DAC		Y	4.44	78.91	27.21		80.0	
		Z	4.44	76.19	25.41		80.0	
10030- CAA	IEEE 802.15.1 Bluetooth (GFSK, DH1)	X	100.00	108.75	23.04	5.30	70.0	± 9.6 %
W/ / /		Y	100.00	100.28	18.89	 	70.0	
		Z	100.00	106.90	22.09		70.0	
10031- CAA	IEEE 802.15.1 Bluetooth (GFSK, DH3)	X	100.00	99.67	17.08	1.88	100.0	±9.6%
		Y	50.08	84.31	11.26		100.0	
		Z	0.35	62.17	5.86		100.0	

10032-	IEEE 802.15.1 Bluetooth (GFSK, DH5)	X	28.56	85.45	12.04	1.17	100.0	± 9.6 %
CAA		<u> </u>						
		Y	0.15	60.00	3.24		100.0	
10033-	IEEE 802.15.1 Bluetooth (PI/4-DQPSK,	Z	0.16 8.12	60.00 89.17	3.46 23.19	5.30	70.0	± 9.6 %
CAA	DH1)		0.12	03.17	20.19	3.30	70.0	1 3.0 %
		Υ	5.53	78.60	16.12		70.0	
		Z	8.77	90.41	23.45		70.0	
10034- CAA	IEEE 802.15.1 Bluetooth (PI/4-DQPSK, DH3)	X	1.89	71.18	14.91	1.88	100.0	± 9.6 %
OAA	DIIO)	Y	0.70	61.17	6.54		100.0	
		Ż	1.94	71.91	15.07		100.0	
10035- CAA	IEEE 802.15.1 Bluetooth (PI/4-DQPSK, DH5)	Х	1.33	67.78	13.07	1.17	100.0	± 9.6 %
		Υ	0.50	60.00	5.45		100.0	
40000	VEEE 000 45 4 PL 4 4 40 PRO14 PL 4	Z	1.34	68.27	13.15		100.0	
10036- CAA	IEEE 802.15.1 Bluetooth (8-DPSK, DH1)	X	11.58	94.76	24.99	5.30	70.0	± 9.6 %
		Y	7.92	82.80	17.55	ļ	70.0	
10037-	IEEE 802.15.1 Bluetooth (8-DPSK, DH3)	Z X	13.45 1.76	97.05 70.41	25.53 14.56	1.88	70.0 100.0	± 9.6 %
CAA	oobitott biddtotti (o-bi ott, bi io)	Y				1.00		I 9.0 %
		Z	0.67 1.78	60.87 71.00	6.38 14.68		100.0 100.0	
10038-	IEEE 802.15.1 Bluetooth (8-DPSK, DH5)	X	1.33	68.01	13.29	1.17	100.0	± 9.6 %
CAA		***************************************				,		2 0.0 /0
		Y Z	0.50 1.35	60.00 68.60	5.57 13.42		100.0	
10039-	CDMA2000 (1xRTT, RC1)	X	1.09	65.82	11.60	0.00	100.0 150.0	± 9.6 %
CAB		^	1.00	00.02	17.00	0.00	100.0	2 3.0 %
		Υ	0.33	60.00	4.54		150.0	
40040	10.54.10.400.500.47014.17014.	Z	1.10	66.30	11.64		150.0	
10042- CAB	IS-54 / IS-136 FDD (TDMA/FDM, PI/4- DQPSK, Halfrate)	X	100.00	107.41	23.26	7.78	50.0	±9.6 %
		Y	57.23	96.27	18.96		50.0	
10044- CAA	IS-91/EIA/TIA-553 FDD (FDMA, FM)	Z X	100.00 0.03	105.97 118.97	22.54 9.94	0.00	50.0 150.0	± 9.6 %
0.41		Y	0.05	129.23	11.15		150.0	
		Ż	0.09	122.00	10.41		150.0	
10048- CAA	DECT (TDD, TDMA/FDM, GFSK, Full Slot, 24)	Х	21.95	89.61	21.44	13.80	25.0	± 9.6 %
		Υ	5.10	70.47	13.72		25.0	
10049-	DECT (TDD TDMA/FDM OFOK D 11	Z	12.15	81.59	18.87		25.0	
CAA	DECT (TDD, TDMA/FDM, GFSK, Double Slot, 12)	X	43.64	100.12	23.34	10.79	40.0	± 9.6 %
		Y Z	5.90 17.31	74.58	14.22		40.0	
10056- CAA	UMTS-TDD (TD-SCDMA, 1.28 Mcps)	X	25.07	88.39 100.73	19.94 26.75	9.03	40.0 50.0	±9.6 %
		Υ	12.75	86.31	19.79		50.0	
		Z	22.08	98.32	25.86		50.0	
10058- DAC	EDGE-FDD (TDMA, 8PSK, TN 0-1-2-3)	Х	3.64	72.69	22.94	6.55	100.0	± 9.6 %
		Y	3.58	74.51	24.46		100.0	-
10059-	IEEE 802.11b WiFi 2.4 GHz (DSSS, 2	Z X	3.51 1.08	72.30 63.42	22.90 14.64	0.61	100.0 110.0	± 9.6 %
CAB	Mbps)	 	4.04	00.44	4 *** ***		440 -	
		Y Z	1.21 1.06	68.14 63.79	17.70 15.05		110.0 110.0	
10060- CAB	IEEE 802.11b WiFi 2.4 GHz (DSSS, 5.5	X	2.61	84.17	21.25	1.30	110.0	± 9.6 %
	1 8/10081							
CAB	Mbps)	Υ	100.00	147.02	38.69		110.0	·

10061- CAB	IEEE 802.11b WiFi 2.4 GHz (DSSS, 11	Х	1.89	74.28	19.62	2.04	110.0	± 9.6 %
CAD	Mbps)	$\frac{1}{Y}$	6.72	99.45	28.86		1400	
		Ż	1.98	76.00	20.54		110.0 110.0	
10062- CAC	IEEE 802.11a/h WiFi 5 GHz (OFDM, 6 Mbps)	X	4.50	66,38	16.23	0.49	100.0	± 9.6 %
		Υ	4.17	67.64	16.77		100.0	
		Z	4.49	66.45	16.37		100.0	
10063- CAC	IEEE 802.11a/h WiFi 5 GHz (OFDM, 9 Mbps)	Х	4.52	66.46	16.33	0.72	100.0	± 9.6 %
		Υ	4.19	67.78	16.90		100.0	
40004		Z	4.51	66.54	16.46		100.0	
10064- CAC	IEEE 802.11a/h WiFi 5 GHz (OFDM, 12 Mbps)	X	4.78	66.72	16.56	0.86	100.0	± 9.6 %
		Υ	4.37	67.91	17.05		100.0	
40005		Z	4.77	66.78	16.69		100.0	
10065- CAC	IEEE 802.11a/h WiFi 5 GHz (OFDM, 18 Mbps)	Х	4.65	66.59	16.65	1.21	100.0	± 9.6 %
		Y	4.25	67.66	17.08		100.0	
10066-	JEEE 000 44 at MEE' E OU LOEDY : 01	Z	4.64	66.65	16.78		100.0	
CAC	IEEE 802.11a/h WiFi 5 GHz (OFDM, 24 Mbps)	X	4.67	66.60	16.82	1.46	100.0	± 9.6 %
		Y	4.25	67.56	17.16		100.0	
40067	IEEE 000 44+ % WIE: 5 OU - (OED)4 00	Z	4.65	66.66	16.94		100.0	
10067- CAC	IEEE 802.11a/h WiFi 5 GHz (OFDM, 36 Mbps)	X	4.96	66.87	17.31	2.04	100.0	± 9.6 %
		Y	4.45	67.61	17.49		100.0	
40000	ICEC 200 44- % MEET COLL (OFD) 4.42	Z	4.95	66.92	17.43		100.0	
10068- CAC	IEEE 802.11a/h WiFi 5 GHz (OFDM, 48 Mbps)	Х	5.00	66,83	17.50	2.55	100.0	± 9.6 %
		Y	4.58	67.92	17.91		100.0	
40000	IEEE 000 44- % MUELS OUT (OED) 4 54	Z	4.98	66.87	17.60		100.0	
10069- CAC	IEEE 802.11a/h WiFi 5 GHz (OFDM, 54 Mbps)	X	5.07	66.86	17.70	2.67	100.0	±9.6%
		Y	4.58	67.73	17.95		100.0	
10071-	IEEE 000 44 - MEE 0 4 OH-	Z	5.05	66.90	17.80	4.00	100.0	
CAB	IEEE 802.11g WiFi 2.4 GHz (DSSS/OFDM, 9 Mbps)	X	4.80	66.52	17.15	1.99	100.0	± 9.6 %
		Y	4.47	67.76	17.67		100.0	
40070	JEEE 000 44 MEE 0 4 CH	Z	4.79	66.57	17.27		100.0	
10072- CAB	IEEE 802.11g WiFi 2.4 GHz (DSSS/OFDM, 12 Mbps)	X	4.77	66.78	17.34	2.30	100.0	± 9.6 %
		Y	4.40	67.85	17.80		100.0	·
10073- CAB	IEEE 802.11g WiFi 2.4 GHz (DSSS/OFDM, 18 Mbps)	X	4.75 4.82	66.83 66.94	17.46 17.68	2.83	100.0	± 9.6 %
0710	(BOCC/OT DIM, TO MIDPS)	Y	4.48	68.17	18.22		100.0	
		Z	4.81	66.99	17.79		100.0	
10074- CAB	IEEE 802.11g WiFi 2.4 GHz (DSSS/OFDM, 24 Mbps)	X	4.82	66.85	17.82	3.30	100.0	± 9.6 %
		Υ	4.56	68.39	18.51		100.0	
		Z	4.80	66.90	17.93		100.0	
10075- CAB	IEEE 802.11g WiFi 2.4 GHz (DSSS/OFDM, 36 Mbps)	X	4.84	66.90	18.10	3.82	90.0	± 9.6 %
		Υ	4.62	68.53	18.81		90.0	
		Z	4.82	66.93	18.20		90.0	
10076- CAB	IEEE 802.11g WiFi 2.4 GHz (DSSS/OFDM, 48 Mbps)	Х	4.87	66.75	18.26	4.15	90.0	± 9.6 %
		Υ	4.66	68.36	18.96		90.0	
		Z	4.85	66.78	18.35		90.0	
10077- CAB	IEEE 802.11g WiFi 2.4 GHz (DSSS/OFDM, 54 Mbps)	Х	4.90	66.83	18.36	4.30	90.0	± 9.6 %
		Υ	4.70	68.52	19.13		90.0	
		Z	4.88	66.86	18.46		90.0	

10081- CAB	CDMA2000 (1xRTT, RC3)	X	0.57	62.19	9.13	0.00	150.0	± 9.6 %
***************************************		Υ	27.42	131.24	12.30		150.0	
***************************************		Z	0.55	62.22	8.90		150.0	
10082- CAB	IS-54 / IS-136 FDD (TDMA/FDM, PI/4- DQPSK, Fullrate)	Х	5.02	67.53	6.38	4.77	80.0	± 9.6 %
~~~~~~~~~~~~~~~~~~~~~~~~~~~~~~~~~~~~~~~		Y	1.48	62.15	3.83		80.0	
		Z	0.60	60.00	3.69		80.0	
10090- DAC	GPRS-FDD (TDMA, GMSK, TN 0-4)	X	100.00	110.99	24.56	6.56	60.0	± 9.6 %
		Y	100.00	104.24 109.50	21.12		60.0	
10097-	UMTS-FDD (HSDPA)	X	100.00 1.62	66.19	23.78 14.37	0.00	60.0 150.0	± 9.6 %
CAB	UNITS-FDD (FISDFA)	Y	2.77	77.65	18.43	0.00	150.0	1 9.0 76
		Z	1.66	66.92	14.80		150.0	
10098- CAB	UMTS-FDD (HSUPA, Subtest 2)	X	1.59	66.12	14.32	0.00	150.0	± 9.6 %
		Y	2.75	77.82	18.53		150.0	
		Z	1.63	66.85	14.76		150.0	
10099- DAC	EDGE-FDD (TDMA, 8PSK, TN 0-4)	Х	6.86	86.10	30.61	9.56	60.0	± 9.6 %
		Υ	6.96	89.80	32.91		60.0	
		Z	6.57	85.27	30.34		60.0	
10100- CAD	LTE-FDD (SC-FDMA, 100% RB, 20 MHz, QPSK)	X	2.79	68.67	15.73	0.00	150.0	±9.6%
		Υ	3.01	72.73	18.31		150.0	
		Z	2.85	69.21	16.10		150.0	
10101- CAD	LTE-FDD (SC-FDMA, 100% RB, 20 MHz, 16-QAM)	Х	3.03	66.63	15.32	0.00	150.0	± 9.6 %
		Y	2.95	68.63	16.67		150.0	
		Z	3.05	66.87	15.55		150.0	
10102- CAD	LTE-FDD (SC-FDMA, 100% RB, 20 MHz, 64-QAM)	×	3.14	66.68	15.45	0.00	150.0	± 9.6 %
		Y	3.05	68.65	16.75		150.0	
10103- CAD	LTE-TDD (SC-FDMA, 100% RB, 20 MHz, QPSK)	Z X	3.16 5.48	66.90 74.24	15.67 19.94	3.98	150.0 65.0	± 9.6 %
O, (D	inite, with	Y	5.83	78.05	21.80		65.0	
		Ż	5.16	73.46	19.72		65.0	
10104- CAD	LTE-TDD (SC-FDMA, 100% RB, 20 MHz, 16-QAM)	X	5,43	71.87	19.65	3.98	65.0	±9.6%
		Y	5.15	73.23	20.29		65.0	ļ
		Z	5.30	71.66	19.65		65.0	
10105- CAD	LTE-TDD (SC-FDMA, 100% RB, 20 MHz, 64-QAM)	X	5.28	71.13	19.61	3,98	65.0	±9.6%
		Y	5.09	72.76	20.36		65.0	
10108-	LTE-FDD (SC-FDMA, 100% RB, 10	Z	5.27 2.42	71.32 67.95	19.81 15.52	0.00	65.0 150.0	± 9.6 %
CAE	MHz, QPSK)							
		Y	2.65	73.21	18.48	ļ	150.0	
40400	LTE EDD (OO ED) (A 4000 ED 40	Z	2.47	68.55	15.91	~ ~ ~	150.0	1000
10109- CAE	LTE-FDD (SC-FDMA, 100% RB, 10 MHz, 16-QAM)	X	2.67	66.43	15.11	0.00	150.0	± 9.6 %
		Y	2.65	69.54	16.65	1	150.0	<b>_</b>
10110- CAE	LTE-FDD (SC-FDMA, 100% RB, 5 MHz, QPSK)	X	2.69 1.92	66.74 66.97	15.37 14.92	0.00	150.0	± 9.6 %
	- Sity	Y	2.27	74.05	18.03		150.0	
		Z	1.96	67.64	15.34	1	150.0	
10111- CAE	LTE-FDD (SC-FDMA, 100% RB, 5 MHz, 16-QAM)	X	2.36	67.07	15.14	0.00	150.0	± 9.6 %
		Y	2.72	73.04	17.01	·	150.0	-
	***************************************	Z	2.39	67.59	15.47	1	150.0	<u> </u>

10112-	LTE-FDD (SC-FDMA, 100% RB, 10	X	2.80	66.52	15.22	0.00	150.0	± 9.6 %
CAE	MHz, 64-QAM)							_ 510 /0
····		Y	2.78	69.65	16.71		150.0	
40440	LTE EDD (OO EDMA 4000) ED - LUI	Z	2.82	66.81	15.47		150.0	
10113- CAE	LTE-FDD (SC-FDMA, 100% RB, 5 MHz, 64-QAM)	×	2.51	67.31	15.33	0.00	150.0	± 9.6 %
		Y	2.80	72.79	16.92		150.0	·····
10114-	LEEE 000 44 - OFF CO. C. L. 40 C.	Z	2.54	67.82	15.65		150.0	
CAC	IEEE 802.11n (HT Greenfield, 13.5 Mbps, BPSK)	X	4.96	66.85	16.19	0.00	150.0	± 9.6 %
		Y	4.63	67.53	16.79		150.0	
10115- CAC	IEEE 802.11n (HT Greenfield, 81 Mbps, 16-QAM)	Z X	4.96 5.22	66.92 66.93	16.33 16.24	0.00	150.0 150.0	± 9.6 %
	10 32 111)	Υ	4.88	67.74	16.83		150.0	
	W-144-1	Ż	5.22	67.01	16.38		150.0	
10116- CAC	IEEE 802.11n (HT Greenfield, 135 Mbps, 64-QAM)	X	5.05	67.03	16.21	0.00	150.0	± 9.6 %
		Υ	4.70	67.78	16.83		150.0	
		Z	5.05	67.12	16.36		150.0	
10117- CAC	IEEE 802.11n (HT Mixed, 13.5 Mbps, BPSK)	Х	4.94	66.75	16.16	0.00	150.0	± 9.6 %
		Υ	4.61	67.43	16.76		150.0	
40465		Z	4.95	66.84	16.31		150.0	*****
10118- CAC	IEEE 802.11n (HT Mixed, 81 Mbps, 16-QAM)	X	5.30	67.13	16.35	0.00	150.0	± 9.6 %
		Υ	4.86	67.63	16.79		150.0	
40440	IFFE COD 44 - (UT M) - 1 405 M) - O4	Z	5.31	67.24	16.51		150.0	
10119- CAC	IEEE 802.11n (HT Mixed, 135 Mbps, 64-QAM)	X	5.04	67.00	16.20	0.00	150.0	± 9.6 %
		Y	4.69	67.70	16.79		150.0	
40440	LTC CDD (OC CDMA 4000) DD 45	Z	5.05	67.10	16.36	0.00	150.0	. 0.00
10140- CAD	LTE-FDD (SC-FDMA, 100% RB, 15 MHz, 16-QAM)	X	3.17	66.68	15.36	0.00	150.0	± 9.6 %
		Y Z	3.04	68.72	16.64		150.0	
10141- CAD	LTE-FDD (SC-FDMA, 100% RB, 15 MHz, 64-QAM)	X	3.18 3.30	66.91 66.85	15.58 15.57	0.00	150.0 150.0	± 9.6 %
		Y	3.18	69.04	16.88		150.0	
		Z	3.31	67.07	15.79		150.0	
10142- CAD	LTE-FDD (SC-FDMA, 100% RB, 3 MHz, QPSK)	X	1.67	66.60	14.19	0.00	150.0	± 9.6 %
		Υ	1.87	72.33	15.40		150.0	
		Z	1.70	67.34	14.60		150.0	
10143- CAD	LTE-FDD (SC-FDMA, 100% RB, 3 MHz, 16-QAM)	X	2.12	67.16	14.28	0.00	150.0	± 9.6 %
		Υ	1.56	66.54	11.72		150.0	
40321		Z	2.16	67.74	14.58		150.0	
10144- CAD	LTE-FDD (SC-FDMA, 100% RB, 3 MHz, 64-QAM)	X	1.92	65.03	12.70	0.00	150.0	± 9.6 %
		Y	1.13	62.33	8.88		150.0	
10145-	LITE EDD (SC EDMA 4000/ DD 4.4	Z X	1.92	65.29	12.82	0.00	150.0	1060/
CAE	LTE-FDD (SC-FDMA, 100% RB, 1.4 MHz, QPSK)		0.84	61.53	8.53	0.00	150.0	± 9.6 %
		Y Z	0.42 0.80	60.00 61.27	3.23 8.17		150.0 150.0	
10146- CAE	LTE-FDD (SC-FDMA, 100% RB, 1.4 MHz, 16-QAM)	X	1.25	62.09	8.49	0.00	150.0	± 9.6 %
O1 15	With to so will	Y	15.63	136.67	2.52		150.0	
		Z	1.18	61.53	7.92		150.0	
10147- CAE	LTE-FDD (SC-FDMA, 100% RB, 1.4 MHz, 64-QAM)	X	1.33	62.76	8.97	0.00	150.0	± 9.6 %
		Y	175.53	59.57	0.91		150.0	
		ż	1.25	62.05	8.31		150.0	

10149- CAD	LTE-FDD (SC-FDMA, 50% RB, 20 MHz, 16-QAM)	Х	2.68	66.49	15.16	0.00	150.0	± 9.6 %
		Y	2.67	69.66	16.73		150.0	<del> </del>
·		Z	2.70	66.80	15.42		150.0	
10150- CAD	LTE-FDD (SC-FDMA, 50% RB, 20 MHz, 64-QAM)	X	2.81	66.57	15.26	0.00	150.0	± 9.6 %
		Υ	2.79	69.76	16.78		150.0	
		Z	2.82	66.87	15.51		150.0	
10151- CAD	LTE-TDD (SC-FDMA, 50% RB, 20 MHz, QPSK)	Х	5.57	76.26	20.83	3.98	65.0	± 9.6 %
		Υ	6,54	82.28	23.19		65.0	
		Z	5.47	76.32	20.97		65.0	
10152- CAD	LTE-TDD (SC-FDMA, 50% RB, 20 MHz, 16-QAM)	X	4.95	71.73	19.22	3.98	65.0	±9.6%
		Υ	4.69	73.27	19.41		65.0	
		Z	4.83	71.56	19.23		65.0	
10153- CAD	LTE-TDD (SC-FDMA, 50% RB, 20 MHz, 64-QAM)	X	5.31	72.79	20.07	3.98	65.0	± 9.6 %
w		Υ	5.16	74.91	20.53		65.0	
		Z	5.19	72.65	20.11		65.0	
10154- CAE	LTE-FDD (SC-FDMA, 50% RB, 10 MHz, QPSK)	X	1.96	67.30	15.14	0.00	150.0	± 9.6 %
		Y	2.37	74.79	18.39		150.0	
40		Z	2.00	68.02	15.59		150.0	
10155- CAE	LTE-FDD (SC-FDMA, 50% RB, 10 MHz, 16-QAM)	Х	2.36	67.10	15.16	0.00	150.0	± 9.6 %
		Y	2.75	73.23	17.11		150.0	
		Z	2.39	67.62	15.50		150.0	
10156- CAE	LTE-FDD (SC-FDMA, 50% RB, 5 MHz, QPSK)	X	1,48	66.22	13.61	0.00	150.0	± 9.6 %
		Υ	1.17	67.13	11.92		150.0	
		Z	1.51	66.95	13.98		150.0	
10157- CAE	LTE-FDD (SC-FDMA, 50% RB, 5 MHz, 16-QAM)	Х	1.71	65.06	12.34	0.00	150.0	± 9.6 %
		Υ	0.82	60.69	7.08		150.0	
		Z	1.71	65.33	12.43		150.0	
10158- CAE	LTE-FDD (SC-FDMA, 50% RB, 10 MHz, 64-QAM)	X	2.51	67.38	15.38	0.00	150.0	± 9.6 %
		Υ	2.84	73.04	17.05		150.0	
		Z	2.55	67.90	15.71		150.0	
10159- CAE	LTE-FDD (SC-FDMA, 50% RB, 5 MHz, 64-QAM)	Х	1.79	65,38	12.55	0.00	150.0	± 9.6 %
		Υ	0.84	60.64	7.05		150.0	
		Z	1.79	65.65	12.65		150.0	
10160- CAD	LTE-FDD (SC-FDMA, 50% RB, 15 MHz, QPSK)	X	2,49	67.50	15.47	0.00	150.0	± 9.6 %
		Υ	2.56	71.83	17.66		150.0	
40404	1.77	Z	2.54	68.10	15.86		150.0	
10161- CAD	LTE-FDD (SC-FDMA, 50% RB, 15 MHz, 16-QAM)	Х	2.70	66.49	15.13	0,00	150.0	± 9.6 %
		Υ	2.68	69.90	16.49		150.0	
10165		Z	2.71	66.81	15.39		150.0	
10162- CAD	LTE-FDD (SC-FDMA, 50% RB, 15 MHz, 64-QAM)	Х	2.81	66.70	15.28	0.00	150.0	± 9.6 %
		Y	2.80	70.26	16.67		150.0	
40460	<u> </u>	Z	2.82	67.03	15.53		150.0	
10166- CAE	LTE-FDD (SC-FDMA, 50% RB, 1.4 MHz, QPSK)	Х	3.24	68.52	18.59	3.01	150.0	± 9.6 %
		Υ	2.46	67.16	18.36		150.0	
40407	LITE EDD (OD =====	Z	3.27	68.87	18.81		150.0	
10167- CAE	LTE-FDD (SC-FDMA, 50% RB, 1.4 MHz, 16-QAM)	Х	3.78	70.80	18.80	3.01	150.0	± 9.6 %
		Υ	2.65	69.44	18.59		150.0	
		Z	3.87	71.35	19.05		150.0	

10168- CAE	LTE-FDD (SC-FDMA, 50% RB, 1.4 MHz, 64-QAM)	Х	4.22	73.24	20.28	3.01	150.0	± 9.6 %
		Υ	2.98	72.19	20.36		150.0	
		Z	4.38	74.05	20.65		150.0	
10169- CAD	LTE-FDD (SC-FDMA, 1 RB, 20 MHz, QPSK)	Х	2.60	66.96	17.88	3.01	150.0	± 9.6 %
		Υ	2.17	66.08	17.74		150.0	
		Z	2.64	67.39	18.13		150.0	
10170- CAD	LTE-FDD (SC-FDMA, 1 RB, 20 MHz, 16-QAM)	Х	3,25	71.58	19.84	3.01	150.0	± 9.6 %
		Υ	2.55	70.69	19.84		150.0	
		Z	3.42	72.54	20.26		150.0	
10171- AAD	LTE-FDD (SC-FDMA, 1 RB, 20 MHz, 64-QAM)	X	2.73	68.00	17.17	3.01	150.0	± 9.6 %
		Υ	2.14	67.11	17.01		150.0	
		Ζ	2.83	68.55	17.41		150.0	
10172- CAD	LTE-TDD (SC-FDMA, 1 RB, 20 MHz, QPSK)	X	4.83	82.25	25.65	6.02	65.0	± 9.6 %
***		Υ	3.25	78.99	24.66		65.0	
		Z	4.17	79.62	24.62		65.0	
10173- CAD	LTE-TDD (SC-FDMA, 1 RB, 20 MHz, 16-QAM)	Х	7.80	88.67	26.11	6.02	65.0	± 9.6 %
		Υ	4.97	85.33	24.86		65.0	
		Z	8.07	89.25	26.21		65.0	
10174- CAD	LTE-TDD (SC-FDMA, 1 RB, 20 MHz, 64-QAM)	Х	6.67	84,99	24.27	6.02	65.0	± 9.6 %
		Υ	3.85	80.27	22.34		65.0	
		Z	5.89	82.90	23.46		65.0	
10175- CAE	LTE-FDD (SC-FDMA, 1 RB, 10 MHz, QPSK)	Х	2.57	66.69	17.64	3.01	150.0	± 9.6 %
		Υ	2.15	65.85	17.52		150.0	
		Z	2.61	67.10	17.88		150.0	
10176- CAE	LTE-FDD (SC-FDMA, 1 RB, 10 MHz, 16-QAM)	X	3.26	71.60	19.85	3.01	150.0	± 9.6 %
		Υ	2.56	70.71	19.85		150.0	
		Z	3.43	72.56	20.27		150.0	
10177- CAG	LTE-FDD (SC-FDMA, 1 RB, 5 MHz, QPSK)	Х	2.59	66.81	17.73	3.01	150.0	± 9.6 %
		Y	2.16	65.91	17.56		150.0	
		Z	2.63	67.23	17.97		150.0	
10178- CAE	LTE-FDD (SC-FDMA, 1 RB, 5 MHz, 16-QAM)	Х	3.23	71.44	19.75	3.01	150.0	± 9.6 %
		Υ	2.55	70.64	19.81	ļ	150.0	
		Z	3.40	72.38	20.17		150.0	
10179- CAE	LTE-FDD (SC-FDMA, 1 RB, 10 MHz, 64-QAM)	X	2.96	69.67	18.37	3.01	150.0	± 9.6 %
		Υ	2.32	68.83	18.31		150.0	
		Z	3.09	70.38	18.68		150.0	
10180- CAE	LTE-FDD (SC-FDMA, 1 RB, 5 MHz, 64-QAM)	Х	2.73	67.95	17.14	3.01	150.0	± 9.6 %
		Υ	2.14	67.11	17.00		150.0	
		Z	2.82	68.50	17.37		150.0	
10181- CAD	LTE-FDD (SC-FDMA, 1 RB, 15 MHz, QPSK)	X	2.59	66.80	17.72	3.01	150.0	± 9.6 %
		Y	2.15	65.90	17.56		150.0	
		Z	2.63	67.21	17.96		150.0	ļ
10182- CAD	LTE-FDD (SC-FDMA, 1 RB, 15 MHz, 16-QAM)	X	3.23	71.42	19.74	3.01	150.0	± 9.6 %
		Υ	2.55	70.62	19.79		150.0	
		Z	3.40	72.36	20.16		150.0	
10183- AAC	LTE-FDD (SC-FDMA, 1 RB, 15 MHz, 64-QAM)	Х	2.73	67.93	17.12	3.01	150.0	± 9.6 %
	•	Υ	2.14	67.09	16.99		150.0	
		Z	2.82	68.48	17.36	1	150.0	T

10184- CAD	LTE-FDD (SC-FDMA, 1 RB, 3 MHz, QPSK)	Х	2.60	66.84	17.74	3.01	150.0	± 9.6 %
		Υ	2.16	65.93	17.57		150.0	
,		Ż	2.64	67.25	17.98		150.0	
10185- CAD	LTE-FDD (SC-FDMA, 1 RB, 3 MHz, 16-QAM)	X	3.24	71.49	19.78	3.01	150.0	±9.6%
		Y	2.56	70.68	19.83		150.0	
		Z	3.41	72.43	20.20		150.0	
10186- AAD	LTE-FDD (SC-FDMA, 1 RB, 3 MHz, 64-QAM)	Х	2.74	67.99	17.16	3.01	150.0	± 9.6 %
		Υ	2.14	67.14	17.02		150.0	
		Z	2.83	68.54	17.39	7 17 18 18 18 18 18 18 18 18 18 18 18 18 18	150.0	
10187- CAE	LTE-FDD (SC-FDMA, 1 RB, 1.4 MHz, QPSK)	×	2.60	66.90	17.81	3.01	150.0	± 9.6 %
		Υ	2.17	66.04	17.68	····	150.0	
		Z	2.65	67.32	18.06		150.0	
10188- CAE	LTE-FDD (SC-FDMA, 1 RB, 1.4 MHz, 16-QAM)	Х	3.33	72.04	20.13	3.01	150.0	± 9.6 %
		Υ	2.61	71.14	20.14		150.0	
		Z	3.51	73.05	20.58		150.0	
10189- AAE	LTE-FDD (SC-FDMA, 1 RB, 1.4 MHz, 64-QAM)	X	2.79	68.33	17.41	3.01	150.0	± 9.6 %
·		Υ	2.18	67.45	17.26		150.0	
		Z	2.89	68.91	17.66		150.0	
10193- CAC	IEEE 802.11n (HT Greenfield, 6.5 Mbps, BPSK)	Х	4.35	66.32	15.83	0.00	150.0	± 9.6 %
		Υ	4.08	67.94	16.57		150.0	
		Z	4.35	66.41	15.97		150.0	
10194- CAC	IEEE 802.11n (HT Greenfield, 39 Mbps, 16-QAM)	X	4.50	66.59	15.97	0.00	150.0	± 9.6 %
		Υ	4.17	67.97	16.67		150.0	
		Z	4.50	66.68	16.11		150.0	
10195- CAC	IEEE 802.11n (HT Greenfield, 65 Mbps, 64-QAM)	Х	4.54	66.63	15.99	0.00	150.0	± 9.6 %
		Υ	4.18	67.89	16.64		150.0	
		Z	4.54	66.71	16.13		150.0	
10196- CAC	IEEE 802.11n (HT Mixed, 6.5 Mbps, BPSK)	X	4.34	66.34	15.84	0.00	150.0	± 9.6 %
		Y	4.05	67.87	16.52		150.0	
		Z	4.34	66.43	15.98		150.0	
10197- CAC	IEEE 802.11n (HT Mixed, 39 Mbps, 16-QAM)	Х	4.52	66.61	15.98	0.00	150.0	± 9.6 %
		Υ	4.17	67.97	16.68		150.0	
10100		Z	4.51	66.70	16.12		150.0	
10198- CAC	IEEE 802.11n (HT Mixed, 65 Mbps, 64-QAM)	X	4.54	66.63	16.00	0.00	150.0	± 9.6 %
		Υ	4.17	67.88	16.63		150.0	
40040	IEEE 000 44 - (UTA)	Z	4.53	66.72	16.14		150.0	
10219- CAC	IEEE 802.11n (HT Mixed, 7.2 Mbps, BPSK)	X	4.29	66.36	15.79	0.00	150.0	± 9.6 %
		Υ	4.02	68.01	16.56		150.0	
40000	1555 000 44 a (1754)	Z	4.29	66.45	15.94		150.0	
10220- CAC	IEEE 802.11n (HT Mixed, 43.3 Mbps, 16-QAM)	X	4.51	66.57	15.97	0.00	150.0	± 9.6 %
		Υ	4.17	67.92	16.66		150.0	****
10221-	IEEE 802.11n (HT Mixed, 72.2 Mbps, 64-	Z X	4.50 4.55	66.66 66.57	16.11 15.99	0.00	150.0 150.0	± 9.6 %
CAC	QAM)		4.40	07.07	40.04			
		Y	4.19	67.87	16.64		150.0	
10222-	IEEE 802.11n (HT Mixed, 15 Mbps,	Z	4.55	66.66	16.13		150.0	
CAC	BPSK)		4.91	66.74	16.14	0.00	150.0	± 9.6 %
		Y	4.61	67.46	16.76		150.0	
		Z	4.92	66.81	16.28		150.0	

10223- CAC	IEEE 802.11n (HT Mixed, 90 Mbps, 16-QAM)	X	5,20	66.98	16.29	0.00	150.0	± 9.6 %
		Υ	4.78	67.52	16.75		150.0	
		Ż	5.21	67.07	16.44		150.0	
10224- CAC	IEEE 802.11n (HT Mixed, 150 Mbps, 64-QAM)	X	4.95	66.84	16.12	0.00	150.0	± 9.6 %
		Υ	4.64	67.65	16.77		150.0	
		Ζ	4.95	66.92	16.26		150.0	
10225- CAB	UMTS-FDD (HSPA+)	Х	2.60	65.43	14.52	0.00	150.0	±9.6 %
		Υ	2.31	67.01	13.92		150.0	
		Z	2.60	65.66	14.70		150.0	
10226- CAA	LTE-TDD (SC-FDMA, 1 RB, 1.4 MHz, 16-QAM)	Х	8.30	89.91	26.63	6.02	65.0	± 9.6 %
		Y	5.39	86.92	25.51		65.0	
		Z	8.64	90.59	26.77		65.0	
10227- CAA	LTE-TDD (SC-FDMA, 1 RB, 1.4 MHz, 64-QAM)	Х	8.42	88.94	25.65	6.02	65.0	± 9.6 %
		Υ	4.82	84.03	23.72		65.0	
		Ζ	8.66	89.39	25.69		65.0	
10228- CAA	LTE-TDD (SC-FDMA, 1 RB, 1.4 MHz, QPSK)	Х	5.33	84.56	26.61	6.02	65.0	± 9.6 %
		Υ	3.51	80.74	25.42		65.0	
		Z	5.37	85.04	26.79		65.0	
10229- CAB	LTE-TDD (SC-FDMA, 1 RB, 3 MHz, 16-QAM)	X	7.86	88.78	26.15	6.02	65.0	± 9.6 %
***		Υ	5,00	85.42	24.89		65.0	
		Z	8.13	89.36	26.26		65.0	
10230- CAB	LTE-TDD (SC-FDMA, 1 RB, 3 MHz, 64-QAM)	Х	7.90	87.76	25.18	6.02	65.0	± 9.6 %
		Υ	4.45	82.60	23.15		65.0	
		Z	8.08	88.11	25.19		65.0	
10231- CAB	LTE-TDD (SC-FDMA, 1 RB, 3 MHz, QPSK)	X	5.13	83.76	26.22	6.02	65.0	± 9.6 %
		Y	3.36	79.77	24.94		65.0	
		Z	5.16	84.16	26.37		65.0	
10232- CAD	LTE-TDD (SC-FDMA, 1 RB, 5 MHz, 16-QAM)	Х	7.85	88.76	26.15	6.02	65.0	± 9.6 %
		Y	4.99	85.41	24.89		65.0	
		Z	8.11	89.34	26.25		65.0	
10233- CAD	LTE-TDD (SC-FDMA, 1 RB, 5 MHz, 64-QAM)	X	7.87	87.73	25.17	6.02	65.0	± 9.6 %
		Υ	4.44	82.56	23.14		65.0	
		Z	8.06	88.08	25.18		65.0	
10234- CAD	LTE-TDD (SC-FDMA, 1 RB, 5 MHz, QPSK)	Х	4.98	83.08	25.85	6.02	65.0	± 9.6 %
		Υ	3.27	79.15	24.57		65.0	
		Z	5.00	83.43	25.98		65.0	
10235- CAD	LTE-TDD (SC-FDMA, 1 RB, 10 MHz, 16-QAM)	X	7.85	88.79	26.16	6.02	65.0	± 9.6 %
		Υ	5.00	85.44	24.91		65.0	
		Z	8.12	89.37	26.27		65.0	
10236- CAD	LTE-TDD (SC-FDMA, 1 RB, 10 MHz, 64-QAM)	Х	7.96	87.89	25.21	6.02	65.0	± 9.6 %
		Υ	4.49	82.70	23.18		65.0	
		Z	8.15	88.24	25.23		65.0	
10237- CAD	LTE-TDD (SC-FDMA, 1 RB, 10 MHz, QPSK)	X	5.13	83.78	26.24	6.02	65.0	± 9.6 %
		Υ	3.35	79.76	24.95		65.0	
		Z	5.16	84.20	26.39		65.0	
10238- CAD	LTE-TDD (SC-FDMA, 1 RB, 15 MHz, 16-QAM)	Х	7.83	88.73	26.14	6.02	65.0	± 9.6 %
		Y	4.99	85.40	24.89	1	65.0	
	· † · · · · · · · · · · · · · · · · · ·	Z	8.09	89.31	26.24		65.0	<del>                                     </del>

10239- CAD	LTE-TDD (SC-FDMA, 1 RB, 15 MHz, 64-QAM)	X	7.84	87.68	25.15	6.02	65.0	± 9.6 %
***************************************		Y	4.43	82.52	23.13		65.0	
	······································	Ż	8.03	88.04	25.17		65.0	
10240- CAD	LTE-TDD (SC-FDMA, 1 RB, 15 MHz, QPSK)	X	5.12	83.75	26.22	6.02	65.0	± 9.6 %
***************************************		Y	3.35	79.78	24.95		65.0	·
		Z	5.14	84.16	26.38		65.0	
10241- CAA	LTE-TDD (SC-FDMA, 50% RB, 1.4 MHz, 16-QAM)	X	6.74	78.78	24.52	6,98	65.0	± 9.6 %
***************************************		Y	5.69	81.27	25.87		65.0	
***************************************		Z	6.76	79.00	24.59		65.0	
10242- CAA	LTE-TDD (SC-FDMA, 50% RB, 1.4 MHz, 64-QAM)	X	6.37	77.64	23.95	6.98	65.0	± 9.6 %
		Y	5.22	79.69	25,18		65.0	
		Z	6.58	78.48	24.29		65.0	1
10243- CAA	LTE-TDD (SC-FDMA, 50% RB, 1.4 MHz, QPSK)	X	5.29	74.44	23.43	6.98	65.0	± 9.6 %
		Y	4.45	76.12	24.64		65.0	
		Z	4.96	73.24	22.88		65.0	
10244- CAB	LTE-TDD (SC-FDMA, 50% RB, 3 MHz, 16-QAM)	Х	4.30	71.80	16.21	3.98	65.0	± 9.6 %
-		Y	1.55	60.92	7.03		65.0	
		Z	4.03	70.91	15.66		65.0	
10245- CAB	LTE-TDD (SC-FDMA, 50% RB, 3 MHz, 64-QAM)	X	4.18	71.11	15.84	3.98	65.0	± 9.6 %
		Y	1.55	60.79	6.91		65.0	
		Ζ	3.92	70.24	15.30		65.0	
10246- CAB	LTE-TDD (SC-FDMA, 50% RB, 3 MHz, QPSK)	Х	3.86	73.77	17.33	3.98	65.0	± 9.6 %
		Y	1.55	63.11	9.15		65.0	
		Z	3.72	73.55	17.17		65.0	
10247- CAD	LTE-TDD (SC-FDMA, 50% RB, 5 MHz, 16-QAM)	Х	3.97	70.99	16.82	3.98	65,0	± 9.6 %
		Υ	2.28	64.64	10.82	****	65.0	
		Z	3.84	70.75	16.69		65.0	
10248- CAD	LTE-TDD (SC-FDMA, 50% RB, 5 MHz, 64-QAM)	Х	3.96	70.43	16.55	3.98	65.0	± 9.6 %
		Υ	2.25	64.13	10.55		65.0	
		Z	3.83	70.16	16.40		65,0	Y
10249- CAD	LTE-TDD (SC-FDMA, 50% RB, 5 MHz, QPSK)	X	5.06	78.16	20.28	3.98	65.0	± 9.6 %
		Υ	3.58	73.72	16.05		65.0	
		Z	5.04	78.50	20.42		65.0	<u> </u>
10250- CAD	LTE-TDD (SC-FDMA, 50% RB, 10 MHz, 16-QAM)	Х	4.92	73.99	20.11	3.98	65.0	± 9.6 %
		Υ	4.91	76.06	19.61		65.0	
		Ζ	4.82	73.98	20.18		65.0	
10251- CAD	LTE-TDD (SC-FDMA, 50% RB, 10 MHz, 64-QAM)	Х	4.70	71.93	18.79	3.98	65.0	± 9.6 %
		Υ	4.06	71.69	17.17		65.0	
		Ζ	4.58	71.78	18.78		65.0	
10252- CAD	LTE-TDD (SC-FDMA, 50% RB, 10 MHz, QPSK)	Х	5.51	78.57	21.66	3.98	65.0	± 9.6 %
		Υ	7.63	86.68	23.81		65.0	
10253-	LTE-TDD (SC-FDMA, 50% RB, 15 MHz,	X	5.47 4.88	78.89 71.33	21.88 18.98	3.98	65.0 65,0	± 9.6 %
CAD	16-QAM)							<u></u>
		Υ	4.55	72.63	18.75		65.0	
		Ζ	4.76	71.16	18.98		65.0	
10254- CAD	LTE-TDD (SC-FDMA, 50% RB, 15 MHz, 64-QAM)	Х	5.20	72.27	19.72	3.98	65.0	± 9.6 %
CAD	01 30 (11)							
CAD	01 00 1111	Υ	4.94	73.95	19.64	· · · · · · · · · · · · · · · · · · ·	65.0	***************************************

10255- CAD	LTE-TDD (SC-FDMA, 50% RB, 15 MHz, QPSK)	X	5.31	75,57	20.73	3.98	65.0	± 9.6 %
		Y	6.09	81.09	22.63		65.0	
		Z	5.22	75.61	20.85		65.0	
10256- CAA	LTE-TDD (SC-FDMA, 100% RB, 1.4 MHz, 16-QAM)	X	3.08	67.09	12.82	3.98	65.0	± 9.6 %
		Y	1.10	59.01	4.61		65.0	
		Z	2,85	66.14	12.16		65.0	
10257- CAA	LTE-TDD (SC-FDMA, 100% RB, 1.4 MHz, 64-QAM)	Х	3.00	66.43	12.39	3.98	65.0	± 9.6 %
		Υ	1.10	58,89	4.44		65.0	
		Z	2.79	65.56	11.75		65.0	
10258- CAA	LTE-TDD (SC-FDMA, 100% RB, 1.4 MHz, QPSK)	Х	2.70	68.34	13.85	3.98	65.0	± 9.6 %
	1444	Y	1.08	60.00	5.96		65.0	
10050	LTE TOO (OO EDIM 1000) OR ON	Z	2.52	67.66	13.41		65.0	
10259- CAB	LTE-TDD (SC-FDMA, 100% RB, 3 MHz, 16-QAM)	X	4.36	72.23	18.07	3.98	65.0	± 9.6 %
		Υ	3.05	68.29	13.76		65.0	
10000		Z	4.25	72.11	18.03		65.0	
10260- CAB	LTE-TDD (SC-FDMA, 100% RB, 3 MHz, 64-QAM)	X	4.39	71.97	17.95	3.98	65.0	± 9.6 %
		Y	3.03	67.89	13.54		65.0	
10001	LEE TOP (OR EDIA)	Z	4.27	71.82	17.89		65.0	
10261- CAB	LTE-TDD (SC-FDMA, 100% RB, 3 MHz, QPSK)	X	5.00	77.54	20.53	3.98	65.0	± 9.6 %
		Y	4.86	78.27	18.84		65.0	
10000	LTE TDD (00 FD) (4 100)	Z	4.96	77.83	20.69		65.0	
10262- CAD	LTE-TDD (SC-FDMA, 100% RB, 5 MHz, 16-QAM)	X	4.91	73.93	20.06	3.98	65.0	± 9.6 %
		Υ	4.87	75.90	19.51		65.0	
		Z	4.80	73.90	20.13		65.0	
10263- CAD	LTE-TDD (SC-FDMA, 100% RB, 5 MHz, 64-QAM)	Х	4.69	71.90	18.78	3.98	65.0	± 9.6 %
		Υ	4.05	71.68	17.17		65.0	
		Z	4.57	71.76	18.77		65.0	
10264- CAD	LTE-TDD (SC-FDMA, 100% RB, 5 MHz, QPSK)	Х	5.45	78.36	21.55	3.98	65.0	± 9.6 %
		Y	7.43	86.19	23.60		65.0	
		Z	5.41	78.66	21.76		65.0	
10265- CAD	LTE-TDD (SC-FDMA, 100% RB, 10 MHz, 16-QAM)	X	4.95	71.73	19.22	3.98	65.0	± 9.6 %
		Y	4.69	73.28	19.42		65.0	
		Z	4.83	71.56	19.24		65.0	
10266- CAD	LTE-TDD (SC-FDMA, 100% RB, 10 MHz, 64-QAM)	×	5.30	72.77	20.06	3.98	65.0	± 9.6 %
		Υ	5,16	74.89	20.52		65.0	
4000=	1	Z	5.18	72.63	20.09		65.0	1000
10267- CAD	LTE-TDD (SC-FDMA, 100% RB, 10 MHz, QPSK)	X	5.56	76.21	20.81	3.98	65.0	± 9.6 %
		Y	6.50	82.16	23.14		65.0	
		Z	5.46	76.27	20.95		65.0	
10268- CAD	LTE-TDD (SC-FDMA, 100% RB, 15 MHz, 16-QAM)	X	5.60	71.84	19.73	3.98	65.0	± 9.6 %
		Y	5.34	73.47	20.38		65.0	
		Z	5.47	71.64	19.74		65.0	
10269- CAD	LTE-TDD (SC-FDMA, 100% RB, 15 MHz, 64-QAM)	Х	5.61	71.49	19.61	3.98	65.0	± 9.6 %
		Υ	5.38	73.21	20.25		65.0	
		Z	5.48	71.28	19.61		65.0	
10270- CAD	LTE-TDD (SC-FDMA, 100% RB, 15 MHz, QPSK)	X	5.61	73.88	19.99	3.98	65.0	± 9.6 %
		Υ	5.96	77.92	21.88		65.0	
		Ζ	5.49	73.78	20.05		65.0	

10274- CAB	UMTS-FDD (HSUPA, Subtest 5, 3GPP Rel8.10)	Х	2.40	65.75	14.40	0.00	150.0	± 9.6 %
		Y	2.28	68.52	14.52		150.0	
		Z	2.41	66.07	14.63		150.0	
10275- CAB	UMTS-FDD (HSUPA, Subtest 5, 3GPP Rel8.4)	X	1.37	65.89	14.00	0.00	150.0	± 9.6 %
		Υ	2.24	77.18	18.60	l	150.0	
		Z	1.41	66.69	14.48		150.0	
10277- CAA	PHS (QPSK)	Х	1.83	60.56	6.14	9.03	50.0	± 9.6 %
		Y	1.18	58.25	3.31		50.0	
		Z	1.78	60.31	5.89		50.0	
10278- CAA	PHS (QPSK, BW 884MHz, Rolloff 0.5)	X	3.52	68.49	13.06	9.03	50.0	± 9.6 %
		Y	1,90	61.19	6.81		50.0	
40070	DIIO (ODDIK BIM OCAMIL D. II (CO.OO)	Z	3.28	67.42	12.39		50.0	
10279- CAA	PHS (QPSK, BW 884MHz, Rolloff 0.38)	X	3.63	68.79	13.26	9.03	50.0	±9.6%
		Y	1.93	61.26	6.89		50.0	
10200	CDMA2000 DOL COSS 5 H.D.	Z	3.38	67.71	12.59		50.0	
10290- AAB	CDMA2000, RC1, SO55, Full Rate	X	0.93	64.00	10.40	0.00	150.0	± 9.6 %
		Y	0.33	60.00	4.23		150.0	
10291-	ODMAROOD DOD OOSS S. II D. I	Z	0.92	64.13	10.27		150.0	
AAB	CDMA2000, RC3, SO55, Full Rate	X	0.56	62.08	9.05	0.00	150.0	± 9.6 %
		Y	0.25	60.00	3.73		150.0	
10000	CDMA2000 DOS COSO E-41 D 1	Z	0.54	62.09	8.81		150.0	
10292- AAB	CDMA2000, RC3, SO32, Full Rate	×	0.64	64.04	10.45	0.00	150.0	± 9.6 %
		Υ	0.23	60.00	3.99		150.0	
10000		Z	0.63	64.48	10.42		150.0	
10293- AAB	CDMA2000, RC3, SO3, Full Rate	Х	0.84	67.30	12.52	0.00	150.0	± 9.6 %
		Y	0.24	60.00	4.44		150.0	
1000=		Z	0.95	69.16	13.11		150.0	
10295- AAB	CDMA2000, RC1, SO3, 1/8th Rate 25 fr.	×	11.34	87.79	23.91	9.03	50.0	±9.6 %
		Υ	100.00	106.64	24.70		50.0	
		Z	13.04	89.56	24.26		50.0	
10297- AAC	LTE-FDD (SC-FDMA, 50% RB, 20 MHz, QPSK)	X	2.43	68.04	15.58	0.00	150.0	± 9.6 %
		Y	2.68	73.41	18.60		150.0	
40000	LTE EDD (OC ED) LA SON CO.	<u>Z</u>	2.48	68.65	15.99		150.0	
10298- AAC	LTE-FDD (SC-FDMA, 50% RB, 3 MHz, QPSK)	X	1.13	64.13	11.23	0.00	150.0	± 9.6 %
		Y	0.47	60.00	5.40		150.0	
10299-	LITE EDD (SO EDMA EOS) DD CAN	Z	1.12	64.36	11.24		150.0	
AAC	LTE-FDD (SC-FDMA, 50% RB, 3 MHz, 16-QAM)	Х	1.79	65.44	11.45	0.00	150.0	± 9.6 %
		Y	0.62	60.00	4.41		150.0	
10200	LTE EDD (SO EDMA FOR DD OAR)	Z	1.72	64.98	11.00		150.0	
10300- AAC	LTE-FDD (SC-FDMA, 50% RB, 3 MHz, 64-QAM)	X	1.44	62.46	9.17	0.00	150.0	±9.6%
		Y	0.61	60.00	3.80		150.0	
10301- AAA	IEEE 802.16e WiMAX (29:18, 5ms, 10MHz, QPSK, PUSC)	Z X	1.39 4.49	62.14 65.00	8.79 16.96	4.17	150.0 50.0	± 9.6 %
, , , ,	TOWITZ, QLOIC, FUGO)	Y	4.09	86.60	17.40			
		Z	4.52	66,69 65,33	17.12		50.0	
10302-	IEEE 802.16e WIMAX (29:18, 5ms,	X	4.99		17.21	4.00	50.0	1000
AAA	10MHz, QPSK, PUSC, 3 CTRL symbols)			65.68	17.71	4.96	50.0	± 9.6 %
		Y	4.49	66.84	17.65		50.0	
		Z	4.97	65.74	17.79		50.0	

10303- AAA	IEEE 802.16e WIMAX (31:15, 5ms,	Х	4.74	65.30	17.51	4.96	50.0	± 9.6 %
/VV1	10MHz, 64QAM, PUSC)	Υ	4.42	67.46	17.88		EOO	
		Z	4.72	65.36	17.59		50.0 50.0	
10304- AAA	IEEE 802.16e WiMAX (29:18, 5ms, 10MHz, 64QAM, PUSC)	X	4.55	65.18	17.01	4.17	50.0	± 9.6 %
		Υ	4.17	66.84	17.11		50.0	
		Z	4.53	65.26	17.11		50.0	
10305- AAA	IEEE 802.16e WiMAX (31:15, 10ms, 10MHz, 64QAM, PUSC, 15 symbols)	Х	4.22	67.24	18.89	6.02	35.0	± 9.6 %
		Υ	3.80	67.97	17.01		35.0	
		Z	4.24	67.52	19.03		35.0	
10306- AAA	IEEE 802.16e WiMAX (29:18, 10ms, 10MHz, 64QAM, PUSC, 18 symbols)	X	4.53	66.32	18.64	6.02	35.0	± 9.6 %
<del></del>		Y	4.12	67.69	17.81		35.0	
40007	15-55 000 40 NOTHEN (00 40 40	Z	4.53	66.50	18.76		35.0	
10307- AAA	IEEE 802.16e WIMAX (29:18, 10ms, 10MHz, QPSK, PUSC, 18 symbols)	X	4.42	66.39	18.56	6.02	35.0	± 9.6 %
		Y	4.01	67.62	17.64		35.0	
10308-	IEEE 902 160 MIMAY (20:40, 40	Z	4.42	66.59	18.68	600	35.0	1000
AAA	IEEE 802.16e WiMAX (29:18, 10ms, 10MHz, 16QAM, PUSC)	X	4.40	66.60 68.08	18.70	6.02	35.0	± 9.6 %
<del></del> -			4.05		17.93		35.0	
10309-	IEEE 802.16e WIMAX (29:18, 10ms,	Z	4.40	66.81	18.83	0.00	35.0	
AAA	10MHz, 16QAM, AMC 2x3, 18 symbols)		4.57	66.46	18.76	6.02	35.0	± 9.6 %
		Y	4.15	67.86	18.00		35.0	
10310- AAA	IEEE 802.16e WIMAX (29:18, 10ms, 10MHz, QPSK, AMC 2x3, 18 symbols)	Z X	4.57 4.48	66.64 66.38	18.88 18.62	6.02	35.0 35.0	± 9.6 %
/7/7/1	TOWITZ, QESK, AWO 2X3, To symbols)	Υ	4.11	67.92	17.93		35.0	
		Z	4.48	66.57	18.74		35.0	
10311- AAC	LTE-FDD (SC-FDMA, 100% RB, 15 MHz, QPSK)	X	2.77	67,40	15.33	0.00	150.0	± 9.6 %
	7717-121	Y	2.94	71.44	17.85		150.0	
		Z	2.83	67.92	15.69		150.0	
10313- AAA	iDEN 1:3	X	2.63	70.72	15.17	6.99	70.0	± 9.6 %
		Y	4.78	79.70	18.53		70.0	
		Z	2.45	70.15	14.87		70.0	
10314- AAA	iDEN 1:6	Х	4.23	78.95	21.28	10.00	30.0	± 9.6 %
		Y	21.13	105.84	29.54		30.0	
		Z	4.50	79.98	21.54		30.0	
10315- AAB	IEEE 802.11b WiFi 2.4 GHz (DSSS, 1 Mbps, 96pc duty cycle)	Х	0.98	62.52	14.02	0.17	150.0	± 9.6 %
		Y	1.09	67.04	17.16		150.0	
		Z	0.97	62.89	14.44		150.0	
10316- AAB	IEEE 802.11g WiFi 2.4 GHz (ERP- OFDM, 6 Mbps, 96pc duty cycle)	X	4.40	66.34	15.98	0.17	150.0	± 9.6 %
		Y	4.07	67.64	16.55		150.0	
40047	LEEF 000 44- WELF OLL (CERTS)	Z	4.39	66.42	16.11	0.17	150.0	
10317- AAC	IEEE 802.11a WiFi 5 GHz (OFDM, 6 Mbps, 96pc duty cycle)	X	4.40	66.34	15.98	0.17	150.0	± 9.6 %
		Y	4.07	67.64	16.55		150.0	
10400- AAD	IEEE 802.11ac WiFi (20MHz, 64-QAM,	Z X	4.39 4.48	66.42 66.62	16.11 15.95	0.00	150.0 150.0	± 9.6 %
MU	99pc duty cycle)	Y	4.04	67.65	16.49		150.0	
		Z	4.04	66.71	16.49	<del>                                     </del>	150.0	
10401-	IEEE 802.11ac WiFi (40MHz, 64-QAM,	X	5.21	66.82	16.17	0.00	150.0	± 9.6 %
				1	1			
AAD	99pc duty cycle)	Υ	4.85	67.54	16.72		150.0	

10402- AAD	IEEE 802.11ac WiFi (80MHz, 64-QAM,	Х	5.47	67.11	16.20	0.00	150.0	± 9.6 %
AAD	99pc duty cycle)	Υ	5.17	67.70	40.77		450.0	
		Z		67.73	16.77		150.0	
10403- AAB	CDMA2000 (1xEV-DO, Rev. 0)	X	5.47 0.93	67.15 64.00	16.32 10.40	0.00	150.0 115.0	± 9.6 %
		Υ	0.33	60.00	4.23		115.0	······································
		Z	0.92	64.13	10.27		115.0	
10404- AAB	CDMA2000 (1xEV-DO, Rev. A)	X	0.93	64.00	10,40	0.00	115.0	± 9.6 %
		Α	0.33	60.00	4.23		115.0	
		Z	0.92	64.13	10.27		115.0	
10406- AAB	CDMA2000, RC3, SO32, SCH0, Full Rate	X	16.67	98.68	24.47	0.00	100.0	± 9.6 %
		Y	7.21	81.11	14.31		100.0	
		Z	37.53	107.95	26.47		100.0	
10410- AAD	LTE-TDD (SC-FDMA, 1 RB, 10 MHz, QPSK, UL Subframe=2,3,4,7,8,9, Subframe Conf=4)	X	24.48	107.00	27.24	3,23	80.0	± 9.6 %
		Υ	15.52	100.17	23.54		80.0	
		Z	35.49	111.31	27.96		80.0	
10415- AAA	IEEE 802.11b WiFi 2.4 GHz (DSSS, 1 Mbps, 99pc duty cycle)	Х	0.93	61.94	13.54	0.00	150.0	± 9.6 %
		Υ	1.01	66.17	16.61		150.0	
		Z	0.92	62.29	13,95		150.0	
10416- AAA	IEEE 802.11g WiFi 2.4 GHz (ERP- OFDM, 6 Mbps, 99pc duty cycle)	X	4.35	66.34	15.91	0.00	150.0	± 9.6 %
		Υ	4.05	67.74	16.57		150.0	
		Z	4.35	66.43	16.05		150.0	
10417- AAB	IEEE 802.11a/h WiFi 5 GHz (OFDM, 6 Mbps, 99pc duty cycle)	X	4.35	66.34	15.91	0.00	150.0	± 9.6 %
		Υ	4.05	67.74	16.57	···	150.0	
10110		Z	4.35	66.43	16.05		150.0	
10418- AAA	IEEE 802.11g WiFi 2.4 GHz (DSSS- OFDM, 6 Mbps, 99pc duty cycle, Long preambule)	X	4.34	66.51	15.94	0.00	150.0	± 9.6 %
		Υ	4.03	68.00	16.69		150.0	
		Z	4.34	66.61	16.09		150.0	
10419- AAA	IEEE 802.11g WiFi 2.4 GHz (DSSS- OFDM, 6 Mbps, 99pc duty cycle, Short preambule)	X	4.36	66,46	15.94	0.00	150.0	± 9.6 %
		Υ	4.05	67.90	16.64		150.0	
		Z	4.36	66.55	16.08		150.0	
10422- AAB	IEEE 802.11n (HT Greenfield, 7.2 Mbps, BPSK)	Х	4,47	66.46	15.96	0.00	150.0	± 9.6 %
		Y	4.14	67.79	16.63		150.0	
40400		Z	4,47	66.54	16.10		150.0	
10423- AAB	IEEE 802.11n (HT Greenfield, 43.3 Mbps, 16-QAM)	X	4.61	66.73	16.06	0.00	150.0	± 9.6 %
***		Y	4.22	68.01	16.69		150.0	
40404	IEEE 000 14 /UEC	Z	4.61	66.82	16.20		150.0	
10424- AAB	IEEE 802.11n (HT Greenfield, 72.2 Mbps, 64-QAM)	X	4.54	66.68	16.03	0.00	150.0	± 9.6 %
		Y	4.16	67.92	16.66		150.0	
10425- AAB	IEEE 802.11n (HT Greenfield, 15 Mbps, BPSK)	Z X	4.53 5.17	66.77 66.99	16.18 16.27	0.00	150.0 150.0	± 9.6 %
	2. 0.0	Y	4.80	67.69	16.83		4500	
		Z	5.17	67.08	16.83		150.0	
10426-	IEEE 802.11n (HT Greenfield, 90 Mbps,	X	5.17	67.08	16.41	0.00	150.0	1000
AAB	16-QAM)					0,00	150.0	± 9.6 %
		Y	4.84	67.85	16.90		150.0	
		Z	5.20	67.19	16.47	L	150.0	

10427- AAB	IEEE 802.11n (HT Greenfield, 150 Mbps, 64-QAM)	Х	5.17	66.95	16.24	0.00	150.0	± 9.6 %
····		Y	4.81	67.67	16.81		150.0	
		Ż	5.17	67.02	16.38		150.0	
10430- AAB	LTE-FDD (OFDMA, 5 MHz, E-TM 3.1)	X	4.04	70.70	17.69	0.00	150.0	± 9.6 %
		Υ	5.18	78.06	19.24		150.0	
		Z	4,12	71.34	18.06		150.0	
10431- AAB	LTE-FDD (OFDMA, 10 MHz, E-TM 3.1)	X	3.97	66.79	15.75	0.00	150.0	± 9.6 %
		Υ	3.59	68.58	16.14		150.0	
		Z	3.97	66,94	15.91		150.0	
10432- AAB	LTE-FDD (OFDMA, 15 MHz, E-TM 3.1)	X	4.30	66.71	15.93	0.00	150.0	± 9.6 %
		Υ	3.93	68.25	16.56		150.0	
		Ζ	4.29	66.83	16.08		150.0	
10433- AAB	LTE-FDD (OFDMA, 20 MHz, E-TM 3.1)	X	4.56	66.71	16.05	0.00	150.0	± 9.6 %
		Υ	4.18	67.98	16.70		150.0	
40/0/		Z	4.55	66.80	16.19		150.0	
10434- AAA	W-CDMA (BS Test Model 1, 64 DPCH)	X	4.08	71.35	17.45	0.00	150.0	± 9.6 %
		Υ	4.19	74.65	16.76		150.0	
40.45-		Z	4.19	72.07	17.82		150.0	***************************************
10435- AAC	LTE-TDD (SC-FDMA, 1 RB, 20 MHz, QPSK, UL Subframe=2,3,4,7,8,9)	X	22.01	105.36	26.76	3.23	80.0	± 9.6 %
·		Υ	12.26	97.11	22.67		80.0	
		Z	30.46	109.05	27.35		80.0	
10447- AAB	LTE-FDD (OFDMA, 5 MHz, E-TM 3.1, Clipping 44%)	X	3.20	66.45	14.65	0.00	150.0	± 9.6 %
		Υ	2.49	66.31	12.90		150.0	
		Ζ	3.20	66.65	14.79		150.0	
10448- AAB	LTE-FDD (OFDMA, 10 MHz, E-TM 3.1, Clippin 44%)	Х	3.83	66.57	15.61	0.00	150.0	± 9.6 %
		Υ	3.50	68.44	16.07		150.0	
		Ζ	3.83	66.72	15.77		150.0	
10449- AAB	LTE-FDD (OFDMA, 15 MHz, E-TM 3.1, Cliping 44%)	Х	4.13	66.53	15.82	0.00	150.0	± 9.6 %
		Υ	3.82	68.12	16.50		150.0	
		Z	4.12	66.65	15.98		150.0	
10450- AAB	LTE-FDD (OFDMA, 20 MHz, E-TM 3.1, Clipping 44%)	X	4.34	66.47	15.89	0.00	150.0	± 9.6 %
		Υ	4.03	67.78	16.58		150.0	
		Z	4.33	66.57	16.04		150.0	
10451- AAA	W-CDMA (BS Test Model 1, 64 DPCH, Clipping 44%)	X	3.02	66.30	14.00	0.00	150.0	± 9.6 %
		Υ	1.96	63.95	10.66		150.0	
		Z	3.02	66.48	14.10		150.0	
10456- AAB	IEEE 802.11ac WiFi (160MHz, 64-QAM, 99pc duty cycle)	X	6.11	67.70	16.53	0.00	150.0	± 9.6 %
	· · · · · · · · · · · · · · · · · · ·	Y	6.19	69.21	17.55		150.0	
		Z	6.14	67.81	16.68		150.0	
10457- AAA	UMTS-FDD (DC-HSDPA)	X	3,68	65,04	15.61	0.00	150.0	± 9.6 %
	-	Y	3.54	66.84	16.42		150.0	
40.1=1		Z	3.67	65.12	15.76		150.0	
10458- AAA	CDMA2000 (1xEV-DO, Rev. B, 2 carriers)	X	3.62	70.05	16.39	0.00	150.0	± 9.6 %
		Y	1.73	62.72	9.51		150.0	
45.4		Z	3.68	70.56	16.64		150.0	
10459- AAA	CDMA2000 (1xEV-DO, Rev. B, 3 carriers)	X	4.87	68.53	17.80	0.00	150.0	± 9.6 %
		Y	3.66	66.63	14.39		150.0	
		Z	4.93	68.95	18.05		150.0	I

10460- AAA	UMTS-FDD (WCDMA, AMR)	Х	0.72	64.98	13.65	0.00	150.0	± 9.6 %
		Y	8.89	109.57	29.93		150.0	
		Z	0.75	66.41	14.51		150.0	
10461- AAA	LTE-TDD (SC-FDMA, 1 RB, 1.4 MHz, QPSK, UL Subframe=2,3,4,7,8,9)	X	13.94	101.67	26.79	3.29	80.0	±9.6%
		Y	100.00	127.12	30.86		80.0	
		Z	40.31	115.94	29.98		80.0	
10462- AAA	LTE-TDD (SC-FDMA, 1 RB, 1.4 MHz, 16-QAM, UL Subframe=2,3,4,7,8,9)	Х	1.11	63.17	10.06	3.23	80.0	± 9.6 %
		Υ	0.26	55.58	3.51		80.0	
		Z	0.94	61.56	9.02		80.0	
10463- AAA	LTE-TDD (SC-FDMA, 1 RB, 1.4 MHz, 64-QAM, UL Subframe=2,3,4,7,8,9)	Х	0.81	60.00	7.90	3.23	80.0	± 9.6 %
		Υ	1.89	63.59	6.01		80.0	
		Z	0.81	60.00	7.64		80.0	
10464- AAA	LTE-TDD (SC-FDMA, 1 RB, 3 MHz, QPSK, UL Subframe=2,3,4,7,8,9)	Х	10.27	95.95	24.48	3.23	80.0	± 9.6 %
		Υ	10.37	95.51	22,29		80.0	
		Z	21.85	105.27	26.52		80.0	
10465- AAA	LTE-TDD (SC-FDMA, 1 RB, 3 MHz, 16- QAM, UL Subframe=2,3,4,7,8,9)	Х	1.01	62.26	9.56	3.23	80.0	± 9.6 %
		Υ	0.26	55.51	3.41		80.0	
		Z	0.88	60.92	8.64		80.0	
10466- AAA	LTE-TDD (SC-FDMA, 1 RB, 3 MHz, 64- QAM, UL Subframe=2,3,4,7,8,9)	Х	0.81	60.00	7.85	3.23	80.0	± 9.6 %
		Υ	2.94	64.67	6.15		80.0	
		Z	0.81	60.00	7.59		80.0	
10467- AAC	LTE-TDD (SC-FDMA, 1 RB, 5 MHz, QPSK, UL Subframe=2,3,4,7,8,9)	Х	12.26	98.51	25.22	3.23	80.0	± 9.6 %
		Y	17.71	102.01	24.01		80.0	
		Z	30.02	109.65	27.64		80.0	
10468- AAC	LTE-TDD (SC-FDMA, 1 RB, 5 MHz, 16- QAM, UL Subframe=2,3,4,7,8,9)	Х	1.04	62.52	9.70	3.23	80.0	± 9.6 %
		Υ	0.26	55.56	3.48		80.0	
		Z	0.90	61.11	8.75		80.0	
10469- AAC	LTE-TDD (SC-FDMA, 1 RB, 5 MHz, 64- QAM, UL Subframe=2,3,4,7,8,9)	Х	0.81	60.00	7.85	3.23	80.0	± 9.6 %
		7	0.90	60.91	5.15		80.0	
		Z	0.81	60.00	7.59		80.0	
10470- AAC	LTE-TDD (SC-FDMA, 1 RB, 10 MHz, QPSK, UL Subframe=2,3,4,7,8,9)	Х	12.39	98.68	25.27	3.23	80.0	± 9.6 %
		Y	18.66	102.62	24.14		80.0	
		Z	30.74	109.98	27.71		80.0	
10471- AAC	LTE-TDD (SC-FDMA, 1 RB, 10 MHz, 16-QAM, UL Subframe=2,3,4,7,8,9)	Х	1.03	62.46	9.66	3.23	80.0	± 9.6 %
		Υ	0.26	55.54	3.46		80.0	
		Z	0.89	61.06	8.72		80.0	
10472- AAC	LTE-TDD (SC-FDMA, 1 RB, 10 MHz, 64- QAM, UL Subframe=2,3,4,7,8,9)	X	0.81	60.00	7.83	3.23	80.0	± 9.6 %
		Υ	1.83	63.55	6.01		80.0	
		Z	0.81	60.00	7.57		80.0	
10473- AAC	LTE-TDD (SC-FDMA, 1 RB, 15 MHz, QPSK, UL Subframe=2,3,4,7,8,9)	X	12.30	98.56	25.23	3.23	80.0	± 9.6 %
		Υ	17.97	102.17	24.03		80.0	
10474-	LTE-TDD (SC-FDMA, 1 RB, 15 MHz, 16-	Z	30.28 1.02	109.75 62.43	27.65 9.65	3.23	80.0 80.0	± 9.6 %
AAC	QAM, UL Subframe=2,3,4,7,8,9)							
		Υ	0.26	55.54	3.45		80.0	
		Ζ	0.89	61.04	8.70		80.0	
10475- AAC	LTE-TDD (SC-FDMA, 1 RB, 15 MHz, 64-QAM, UL Subframe=2,3,4,7,8,9)	Х	0.81	60.00	7.83	3.23	80.0	± 9.6 %
~~U							1	
		Υ	3.14	65.15	6.35		80.0	

EX3DV4- SN:7406 May 22, 2018

10477- AAC	LTE-TDD (SC-FDMA, 1 RB, 20 MHz, 16-	Х	1.00	62.22	9.52	3.23	80.0	± 9.6 %
7770	QAM, UL Subframe=2,3,4,7,8,9)	Y	0.26	55.50	3.40		90.0	
···		Z	0.26	60.88	8.60		80.0	
10478- AAC	LTE-TDD (SC-FDMA, 1 RB, 20 MHz, 64- QAM, UL Subframe=2,3,4,7,8,9)	X	0.81	60.00	7.82	3.23	80.0 80.0	± 9.6 %
		Υ	3.81	65.69	6.44		80.0	
		Z	0.81	60.00	7.56		80.0	
10479- AAA	LTE-TDD (SC-FDMA, 50% RB, 1.4 MHz, QPSK, UL Subframe=2,3,4,7,8,9)	X	6.59	85.50	22.56	3.23	80,0	± 9.6 %
		Υ	100.00	124.45	30.64		80.0	
		Z	8.59	89.42	23.62		80.0	
10480- AAA	LTE-TDD (SC-FDMA, 50% RB, 1.4 MHz, 16-QAM, UL Subframe=2,3,4,7,8,9)	Х	4,79	76.18	17.27	3.23	80.0	± 9.6 %
		Y	0.79	60.53	7.96		80.0	
10481-	LTE-TDD (SC-FDMA, 50% RB, 1.4 MHz,	Z	4.72	75.80	16.90	0.00	80.0	
AAA	64-QAM, UL Subframe=2,3,4,7,8,9)	X	3.50	71.72	15.20	3.23	80.0	± 9.6 %
		Y 7	0.75	60.00	7.10	1	80.0	
10482-	LTE-TDD (SC-FDMA, 50% RB, 3 MHz,	Z X	3.26 1.78	70.74 66.01	14.59 13.40	2.23	80.0 80.0	± 9.6 %
AAA	QPSK, UL Subframe=2,3,4,7,8,9)	^ Y	0.80	60.00	6.87	۷،۷۵	80.0	19.0 %
		Z	1.80	66.49	13.54		80.0	
10483- AAA	LTE-TDD (SC-FDMA, 50% RB, 3 MHz, 16-QAM, UL Subframe=2,3,4,7,8,9)	X	2.59	67.30	13.51	2.23	80.0	± 9.6 %
7001	33,77,7-7-7	Y	1.09	60.00	5.52		80.0	***************************************
		Z	2.37	66.27	12.85		80.0	
10484- AAA	LTE-TDD (SC-FDMA, 50% RB, 3 MHz, 64-QAM, UL Subframe=2,3,4,7,8,9)	Х	2.46	66.44	13.12	2.23	0.08	± 9.6 %
		Υ	1.12	60,00	5.52		80.0	
		Z	2.26	65.46	12.48		80.0	
10485- AAC	LTE-TDD (SC-FDMA, 50% RB, 5 MHz, QPSK, UL Subframe=2,3,4,7,8,9)	Х	2,31	69.06	16.01	2.23	80.0	± 9.6 %
***************************************		Y	2.52	71.75	14.63		80.0	
40400	LIE TOD (OO FDMA CON DD CAM)	Z	2.43	70.26	16.55	0.00	80.0	
10486- AAC	LTE-TDD (SC-FDMA, 50% RB, 5 MHz, 16-QAM, UL Subframe=2,3,4,7,8,9)	Х	2.35	65.93	13.92	2.23	80.0	± 9.6 %
		Y	1.10	60.00	7.99		80.0	
10487- AAC	LTE-TDD (SC-FDMA, 50% RB, 5 MHz, 64-QAM, UL Subframe=2,3,4,7,8,9)	X	2.35 2.36	66.25 65.64	14.03 13.75	2.23	80.0 80.0	± 9.6 %
***************************************		Y	1.13	60.00	7.94		80.0	
		Z	2.36	65.89	13.84	ĺ.	80.0	
10488- AAC	LTE-TDD (SC-FDMA, 50% RB, 10 MHz, QPSK, UL Subframe=2,3,4,7,8,9)	Х	2.76	69.44	17.18	2.23	80.0	± 9.6 %
		Υ	4.34	80.02	20.91		80.0	
		Z	2.84	70.33	17.68		80.0	
10489- AAC	LTE-TDD (SC-FDMA, 50% RB, 10 MHz, 16-QAM, UL Subframe=2,3,4,7,8,9)	×	2.91	67.08	16.06	2.23	80.0	± 9.6 %
		Y	3.28	71.79	16.98		80.0	
10400	LITE TOD (SO FDMA FOR TO ACK!!!	Z	2.93	67.51	16.34	0.00	80.0	1000
10490- AAC	LTE-TDD (SC-FDMA, 50% RB, 10 MHz, 64-QAM, UL Subframe=2,3,4,7,8,9)	X	3.00	67.01	16.04	2.23	80.0	± 9.6 %
		Z	3.19 3.01	70.91 67.40	16.56 16.29	1	80.0 80.0	
10491- AAC	LTE-TDD (SC-FDMA, 50% RB, 15 MHz, QPSK, UL Subframe=2,3,4,7,8,9)	X	3.11	68.64	17.05	2.23	80.0	± 9.6 %
	and and administration with the first	Υ	3.62	74.69	19.64		80.0	
		Z	3.15	69.19	17.41		80.0	
10492- AAC	LTE-TDD (SC-FDMA, 50% RB, 15 MHz, 16-QAM, UL Subframe=2,3,4,7,8,9)	X	3.31	66.73	16.33	2.23	80.0	± 9.6 %
	-,-,-,-,-,-,-,-,-,-,-,-,-,-,-,-,-,-,-,-,	Υ	3.42	70.36	17.49	<b> </b>	80.0	
		Z	3.30	66.98	16.55		80.0	

10493-	LTE-TDD (SC-FDMA, 50% RB, 15 MHz,	Х	3.37	66.65	16.30	2.23	80.0	± 9.6 %
AAC	64-QAM, UL Subframe=2,3,4,7,8,9)							
***		Υ	3.42	69.99	17.28		80.0	
		Z	3.37	66.89	16.51		80.0	
10494- AAC	LTE-TDD (SC-FDMA, 50% RB, 20 MHz, QPSK, UL Subframe=2,3,4,7,8,9)	Х	3.29	69.76	17.41	2.23	80.0	±9.6 %
		Υ	3.96	76.26	20.40		80.0	
		Z	3.36	70.43	17.82		80.0	
10495- AAC	LTE-TDD (SC-FDMA, 50% RB, 20 MHz, 16-QAM, UL Subframe=2,3,4,7,8,9)	X	3.32	66.99	16.51	2.23	80.0	± 9.6 %
		Υ	3.45	70.58	17.96		80.0	
		Z	3.32	67.26	16.75		80.0	
10496- AAC	LTE-TDD (SC-FDMA, 50% RB, 20 MHz, 64-QAM, UL Subframe=2,3,4,7,8,9)	X	3.41	66.83	16.48	2.23	80.0	± 9.6 %
		Y	3.49	70.20	17.79		80.0	
		Z	3.41	67.07	16.70		80.0	
10497- AAA	LTE-TDD (SC-FDMA, 100% RB, 1.4 MHz, QPSK, UL Subframe=2,3,4,7,8,9)	X	1.18	61.39	9.87	2.23	80.0	± 9.6 %
		Υ	0.42	53.98	1.19		80.0	
		Z	1.11	61.01	9.51		80.0	
10498- AAA	LTE-TDD (SC-FDMA, 100% RB, 1.4 MHz, 16-QAM, UL Subframe=2,3,4,7,8,9)	Х	1.22	60.00	7.98	2.23	80.0	± 9.6 %
		Y	99.99	258.49	1.69		80.0	
		Z	1.20	60.00	7.80		80.0	
10499- AAA	LTE-TDD (SC-FDMA, 100% RB, 1.4 MHz, 64-QAM, UL Subframe=2,3,4,7,8,9)	Х	1.24	60.00	7.83	2.23	80.0	±9.6%
		Υ	99.95	273.67	5.17		80.0	
		Z	1.21	60.00	7.64		80.0	
10500- AAA	LTE-TDD (SC-FDMA, 100% RB, 3 MHz, QPSK, UL Subframe=2,3,4,7,8,9)	Х	2.48	69.15	16.47	2.23	80.0	± 9.6 %
		Y	4.15	78.35	18.23		80.0	
		Z	2.59	70.22	16.99		80.0	
10501- AAA	LTE-TDD (SC-FDMA, 100% RB, 3 MHz, 16-QAM, UL Subframe=2,3,4,7,8,9)	X	2.62	66.65	14.86	2,23	80.0	±9.6%
		Υ	1.65	63.40	10.90		80.0	
		Z	2.64	67.08	15.07		80.0	
10502- AAA	LTE-TDD (SC-FDMA, 100% RB, 3 MHz, 64-QAM, UL Subframe=2,3,4,7,8,9)	X	2.66	66.53	14.74	2.23	80.0	± 9.6 %
		Υ	1.59	62.74	10.46		80.0	
		Z	2.68	66.92	14.92		80.0	Ì
10503- AAC	LTE-TDD (SC-FDMA, 100% RB, 5 MHz, QPSK, UL Subframe=2,3,4,7,8,9)	X	2.73	69.26	17.09	2.23	80.0	±9.6 %
		Υ	4.21	79.52	20.70		80.0	
		Z	2.81	70.13	17.57		80.0	
10504- AAC	LTE-TDD (SC-FDMA, 100% RB, 5 MHz, 16-QAM, UL Subframe=2,3,4,7,8,9)	X	2.89	66.99	16.00	2,23	80.0	± 9.6 %
		Y	3.22	71.53	16.84		80.0	
		Z	2.91	67.41	16.27		80.0	
10505- AAC	LTE-TDD (SC-FDMA, 100% RB, 5 MHz, 64-QAM, UL Subframe=2,3,4,7,8,9)	Х	2.98	66.92	15.98	2.23	80.0	± 9.6 %
		Υ	3.15	70.69	16.45		80.0	l
		Ζ	3.00	67.30	16.23		80.0	
10506- AAC	LTE-TDD (SC-FDMA, 100% RB, 10 MHz, QPSK, UL Subframe=2,3,4,7,8,9)	X	3.27	69.63	17.34	2.23	80.0	± 9.6 %
		Υ	3.91	76.02	20.28		80.0	
		Ζ	3.33	70.28	17.74		80.0	
10507- AAC	LTE-TDD (SC-FDMA, 100% RB, 10 MHz, 16-QAM, UL	Х	3.31	66.93	16.47	2.23	80.0	± 9.6 %
7,70								
	Subframe=2,3,4,7,8,9)	Y	3.43	70.48	17.90		80.0	

10508- AAC	LTE-TDD (SC-FDMA, 100% RB, 10 MHz, 64-QAM, UL Subframe=2,3,4,7,8,9)	X	3.40	66.77	16.43	2.23	80.0	± 9.6 %
		Υ	3.47	70.07	17.72		80.0	
		Z	3.40	67.00	16.65		80.0	
10509- AAC	LTE-TDD (SC-FDMA, 100% RB, 15 MHz, QPSK, UL Subframe=2,3,4,7,8,9)	Х	3.71	68.99	17.10	2.23	80.0	± 9.6 %
······································		Υ	3.93	72.91	19.23		80.0	
40540		Z	3.74	69.39	17.40		80.0	
10510- AAC	LTE-TDD (SC-FDMA, 100% RB, 15 MHz, 16-QAM, UL Subframe=2,3,4,7,8,9)	X	3.81	66.87	16.61	2.23	80.0	± 9.6 %
		Y	3.70	69.03	17.73		80.0	
40544	LITE TOO YOU FRAME AREA	Z	3.80	67.02	16.79		80.0	
10511- AAC	LTE-TDD (SC-FDMA, 100% RB, 15 MHz, 64-QAM, UL Subframe=2,3,4,7,8,9)	X	3.88	66.72	16.58	2.23	80.0	±9.6 %
		Y	3.77	68.83	17.64		80.0	
100		Z	3.87	66.85	16.75		80.0	
10512- AAC	LTE-TDD (SC-FDMA, 100% RB, 20 MHz, QPSK, UL Subframe=2,3,4,7,8,9)	X	3.76	70.05	17.41	2.23	80.0	± 9.6 %
		Y	4.13	74.35	19.72		80.0	
40540		Z	3.82	70.57	17.75		80.0	
10513- AAC	LTE-TDD (SC-FDMA, 100% RB, 20 MHz, 16-QAM, UL Subframe=2,3,4,7,8,9)	×	3.69	66.99	16.66	2.23	80.0	± 9.6 %
****		Υ	3.62	69.07	17.83		80.0	
40544	1.75 700 /00 501	Z	3.68	67.16	16.86		80.0	
10514- AAC	LTE-TDD (SC-FDMA, 100% RB, 20 MHz, 64-QAM, UL Subframe=2,3,4,7,8,9)	X	3.74	66.70	16.58	2.23	80.0	± 9.6 %
,,,,		Υ	3.66	68.68	17.67		80.0	
		Ζ	3.72	66.84	16.77		80.0	
10515- AAA	IEEE 802.11b WiFi 2.4 GHz (DSSS, 2 Mbps, 99pc duty cycle)	×	0.89	62.04	13.53	0.00	150.0	± 9.6 %
		Y	0.99	66.72	16.88		150.0	
10516- AAA	IEEE 802.11b WiFi 2.4 GHz (DSSS, 5.5 Mbps, 99pc duty cycle)	Z X	0.88 0.42	62.43 65.22	13.97 13.44	0.00	150.0 150.0	± 9.6 %
^^^	Midps, 99pc duty cycle)	Y	100.00	470.44	46.50		450.0	
		Z	0.47	170.44 67.93	14.90		150.0 150.0	
10517-	IEEE 802.11b WiFi 2.4 GHz (DSSS, 11	X	0.71	63.10	13.56	0.00	150.0	± 9.6 %
AAA	Mbps, 99pc duty cycle)	Y	0.99	72.70	19.61		150.0	
		Z	0.71	63.90	14.21		150.0	
10518- AAB	IEEE 802.11a/h WiFi 5 GHz (OFDM, 9 Mbps, 99pc duty cycle)	X	4.34	66.42	15.89	0.00	150.0	± 9.6 %
		Υ	4.04	67.95	16.62		150.0	
		Z	4.34	66.52	16.03		150.0	
10519- AAB	IEEE 802.11a/h WiFi 5 GHz (OFDM, 12 Mbps, 99pc duty cycle)	Х	4.50	66.62	16.00	0.00	150.0	± 9.6 %
		Y	4.14	68.05	16.67		150.0	
10800	Immer occ 44 # 1445	Z	4.49	66.71	16.14		150.0	
10520- AAB	IEEE 802.11a/h WiFi 5 GHz (OFDM, 18 Mbps, 99pc duty cycle)	X	4.35	66.54	15.90	0.00	150.0	± 9.6 %
		Z	4.01	67.95	16.60		150.0	
10521- AAB	IEEE 802.11a/h WiFi 5 GHz (OFDM, 24 Mbps, 99pc duty cycle)	X	4.35 4.29	66.64 66.51	16.05 15.88	0.00	150.0 150.0	± 9.6 %
		Y	3.94	67.81	16.52		150.0	
		Z	4.28	66.61	16.02		150.0	
10522- AAB	IEEE 802.11a/h WiFl 5 GHz (OFDM, 36 Mbps, 99pc duty cycle)	Х	4.34	66.65	15,98	0.00	150.0	± 9.6 %
		Υ	3,95	67.80	16.52		150.0	
		Z	4.34	66.75	16.13		150.0	

EX3DV4- SN:7406 May 22, 2018

	***************************************							
10523- AAB	IEEE 802.11a/h WiFi 5 GHz (OFDM, 48 Mbps, 99pc duty cycle)	X	4.25	66.56	15.85	0.00	150.0	± 9.6 %
		Y	3.96	68.17	16.68		150.0	
		Z	4.25	66.67	16.01		150.0	
10524- AAB	IEEE 802.11a/h WiFi 5 GHz (OFDM, 54 Mbps, 99pc duty cycle)	X	4.29	66.57	15.95	0.00	150.0	± 9.6 %
		Y	3.92	67.94	16.65		150.0	
		Z	4.28	66.68	16.11		150.0	
10525- AAB	IEEE 802.11ac WiFi (20MHz, MCS0, 99pc duty cycle)	X	4.30	65.65	15.56	0.00	150.0	± 9.6 %
		Υ	4.04	67.23	16.37		150.0	
		Z	4.30	65.76	15.72		150.0	
10526- AAB	IEEE 802.11ac WiFi (20MHz, MCS1, 99pc duty cycle)	Х	4.44	65.96	15.69	0.00	150.0	± 9.6 %
		Y	4.10	67.36	16.43		150.0	
		Z	4.44	66.06	15.84		150.0	
10527- AAB	IEEE 802.11ac WiFi (20MHz, MCS2, 99pc duty cycle)	Х	4.36	65.91	15.62	0,00	150.0	± 9.6 %
		Υ	4.06	67.43	16.42		150.0	
		Z	4.36	66.02	15.78		150.0	
10528- AAB	IEEE 802.11ac WiFi (20MHz, MCS3, 99pc duty cycle)	Х	4.38	65.93	15.65	0.00	150.0	± 9.6 %
		Υ	4.05	67.35	16.40		150.0	
		Z	4.38	66.04	15.81		150.0	
10529- AAB	IEEE 802.11ac WiFi (20MHz, MCS4, 99pc duty cycle)	Х	4.38	65.93	15.65	0.00	150.0	± 9.6 %
		Υ	4.05	67.35	16.40		150.0	
		Z	4.38	66.04	15.81		150.0	
10531- AAB	IEEE 802.11ac WiFi (20MHz, MCS6, 99pc duty cycle)	Х	4.35	65.97	15.64	0.00	150.0	± 9.6 %
		Υ	4.01	67.35	16.37		150.0	
		Z	4.35	66.08	15.79		150.0	
10532- AAB	IEEE 802.11ac WiFi (20MHz, MCS7, 99pc duty cycle)	Х	4.23	65.82	15.56	0.00	150.0	± 9.6 %
		Υ	3.93	67.27	16.33		150.0	
		Z	4.23	65.93	15.72		150.0	
10533- AAB	IEEE 802.11ac WiFi (20MHz, MCS8, 99pc duty cycle)	X	4.39	65.99	15.65	0.00	150.0	± 9.6 %
		Υ	4.07	67.57	16.46		150.0	
		Z	4.39	66.11	15.81		150.0	
10534- AAB	IEEE 802.11ac WiFi (40MHz, MCS0, 99pc duty cycle)	Х	4.94	66.05	15.78	0.00	150.0	± 9.6 %
		Υ	4.64	66.91	16.43		150.0	
		Z	4.95	66.13	15.92		150.0	
10535- AAB	IEEE 802.11ac WiFi (40MHz, MCS1, 99pc duty cycle)	Х	5.00	66.21	15.85	0.00	150.0	± 9.6 %
		Y	4.65	66.98	16.47		150.0	
		Z	5.00	66.29	16.00		150.0	
10536- AAB	IEEE 802.11ac WiFi (40MHz, MCS2, 99pc duty cycle)	Х	4.88	66.17	15.81	0.00	150.0	± 9.6 %
		Υ	4.56	66.99	16.45		150.0	
		Z	4.88	66.26	15.96		150.0	
10537- AAB	IEEE 802.11ac WiFi (40MHz, MCS3, 99pc duty cycle)	Х	4.93	66.14	15.80	0.00	150.0	± 9.6 %
		Υ	4.65	67.13	16.53		150.0	
		Z	4.94	66.23	15.95		150.0	
10538- AAB	IEEE 802.11ac WiFi (40MHz, MCS4, 99pc duty cycle)	X	5.01	66.14	15.84	0.00	150.0	± 9.6 %
		Υ	4.66	66.91	16.44		150.0	
		Z	5.02	66.22	15.99		150.0	
10540- AAB	IEEE 802.11ac WiFi (40MHz, MCS6, 99pc duty cycle)	Х	4.94	66.12	15.84	0.00	150.0	± 9.6 %
		Υ	4.60	66.83	16.43		150.0	
		Z	4,95	66.20	15.99	Ī .	150.0	

10541-	IEEE 802.11ac WiFi (40MHz, MCS7,	Х	4.92	66.01	15.78	0.00	150.0	± 9.6 %
AAB	99pc duty cycle)	$\bot$						
		Y	4.61	66.86	16.41		150.0	
10542-	IEEE 900 44 co MIE: /40MI I - MOOR	Z	4.92	66.07	15.91		150.0	
AAB	IEEE 802.11ac WiFi (40MHz, MCS8, 99pc duty cycle)	X	5.08	66.12	15.85	0.00	150.0	± 9.6 %
		Y	4.74	66.92	16.46		150.0	
40540	1555.000 (4)	Z	5.08	66.19	15.99		150.0	
10543- AAB	IEEE 802.11ac WiFi (40MHz, MCS9, 99pc duty cycle)	Х	5.14	66.15	15.90	0.00	150.0	± 9.6 %
		Y	4.79	66.97	16.52		150.0	
10544-	IEEE 900 44 to MSE: (00MH = M000	Z	5.15	66.24	16.04		150.0	
AAB	IEEE 802.11ac WiFi (80MHz, MCS0, 99pc duty cycle)	X	5.28	66.17	15.79	0.00	150.0	± 9.6 %
		Y	5.02	66.72	16.34		150.0	
10545-	IEEE 802.11ac WiFi (80MHz, MCS1,	Z	5.29	66.22	15.92		150.0	
AAB	99pc duty cycle)	X	5.46	66.60	15.97	0.00	150.0	± 9.6 %
		Y	5.15	67.11	16.50		150.0	,,,,
10546-	IEEE 902 4400 MIE: (20MIE: MOCO	Z	5.48	66.70	16.12		150.0	
AAB	IEEE 802.11ac WiFi (80MHz, MCS2, 99pc duty cycle)	Х	5.32	66.30	15.83	0.00	150.0	± 9.6 %
		Y	5.04	66.80	16.35		150.0	
10547-	IEEE 902 44ee WIE! (90MI - MOCC	Z	5.32	66.36	15.96	0.55	150.0	
AAB	IEEE 802.11ac WiFi (80MHz, MCS3, 99pc duty cycle)	X	5.39	66.39	15.87	0.00	150.0	± 9.6 %
		Y	5.17	67.18	16.54		150.0	
10510	IFFE 000 dd - 18/Ff (0014) - 1400 d	Z	5.41	66.46	16.01	L	150.0	
10548- AAB	IEEE 802.11ac WiFi (80MHz, MCS4, 99pc duty cycle)	X	5.58	67.13	16.21	0.00	150.0	± 9.6 %
		Υ	5.08	67.06	16.46		150.0	
		Z	5.61	67.28	16.39		150.0	
10550- AAB	IEEE 802.11ac WiFi (80MHz, MCS6, 99pc duty cycle)	X	5.37	66.44	15.91	0.00	150.0	± 9.6 %
		Y	5.20	67.46	16.69		150.0	
***		Z	5.39	66.55	16.06		150.0	
10551- AAB	IEEE 802.11ac WiFi (80MHz, MCS7, 99pc duty cycle)	X	5.33	66.33	15.82	0.00	150.0	± 9.6 %
		Υ	5.00	66.73	16.30		150.0	
		Z	5.34	66.38	15.94		150.0	
10552- AAB	IEEE 802.11ac WiFi (80MHz, MCS8, 99pc duty cycle)	X	5.29	66.25	15.78	0.00	150.0	± 9.6 %
		Υ	5.03	66.95	16.40		150.0	
		Z	5.29	66.30	15.90		150.0	
10553- AAB	IEEE 802.11ac WiFi (80MHz, MCS9, 99pc duty cycle)	X	5.35	66.24	15.81	0.00	150.0	± 9.6 %
		Y	5.04	66.77	16.32		150.0	
1000	I NO DE LA COLLEGA DE LA COLLEGA DE LA COLLEGA DE LA COLLEGA DE LA COLLEGA DE LA COLLEGA DE LA COLLEGA DE LA COLLEGA DE LA COLLEGA DE LA COLLEGA DE LA COLLEGA DE LA COLLEGA DE LA COLLEGA DE LA COLLEGA DE LA COLLEGA DE LA COLLEGA DE LA COLLEGA DE LA COLLEGA DE LA COLLEGA DE LA COLLEGA DE LA COLLEGA DE LA COLLEGA DE LA COLLEGA DE LA COLLEGA DE LA COLLEGA DE LA COLLEGA DE LA COLLEGA DE LA COLLEGA DE LA COLLEGA DE LA COLLEGA DE LA COLLEGA DE LA COLLEGA DE LA COLLEGA DE LA COLLEGA DE LA COLLEGA DE LA COLLEGA DE LA COLLEGA DE LA COLLEGA DE LA COLLEGA DE LA COLLEGA DE LA COLLEGA DE LA COLLEGA DE LA COLLEGA DE LA COLLEGA DE LA COLLEGA DE LA COLLEGA DE LA COLLEGA DE LA COLLEGA DE LA COLLEGA DE LA COLLEGA DE LA COLLEGA DE LA COLLEGA DE LA COLLEGA DE LA COLLEGA DE LA COLLEGA DE LA COLLEGA DE LA COLLEGA DE LA COLLEGA DE LA COLLEGA DE LA COLLEGA DE LA COLLEGA DE LA COLLEGA DE LA COLLEGA DE LA COLLEGA DE LA COLLEGA DE LA COLLEGA DE LA COLLEGA DE LA COLLEGA DE LA COLLEGA DE LA COLLEGA DE LA COLLEGA DE LA COLLEGA DE LA COLLEGA DE LA COLLEGA DE LA COLLEGA DE LA COLLEGA DE LA COLLEGA DE LA COLLEGA DE LA COLLEGA DE LA COLLEGA DE LA COLLEGA DE LA COLLEGA DE LA COLLEGA DE LA COLLEGA DE LA COLLEGA DE LA COLLEGA DE LA COLLEGA DE LA COLLEGA DE LA COLLEGA DE LA COLLEGA DE LA COLLEGA DE LA COLLEGA DE LA COLLEGA DE LA COLLEGA DE LA COLLEGA DE LA COLLEGA DE LA COLLEGA DE LA COLLEGA DE LA COLLEGA DE LA COLLEGA DE LA COLLEGA DE LA COLLEGA DE LA COLLEGA DE LA COLLEGA DE LA COLLEGA DE LA COLLEGA DE LA COLLEGA DE LA COLLEGA DE LA COLLEGA DE LA COLLEGA DE LA COLLEGA DE LA COLLEGA DE LA COLLEGA DE LA COLLEGA DE LA COLLEGA DE LA COLLEGA DE LA COLLEGA DE LA COLLEGA DE LA COLLEGA DE LA COLLEGA DE LA COLLEGA DE LA COLLEGA DE LA COLLEGA DE LA COLLEGA DE LA COLLEGA DE LA COLLEGA DE LA COLLEGA DE LA COLLEGA DE LA COLLEGA DE LA COLLEGA DE LA COLLEGA DE LA COLLEGA DE LA COLLEGA DE LA COLLEGA DE LA COLLEGA DE LA COLLEGA DE LA COLLEGA DE LA COLLEGA DE LA COLLEGA DE LA COLLEGA DE LA COLLEGA DE LA COLLEGA DE LA COLLEGA DE LA COLLEGA DE LA COLLEGA DE LA COLLE	Z	5.35	66.28	15.93		150.0	
10554- AAC	IEEE 802.11ac WiFi (160MHz, MCS0, 99pc duty cycle)	×	5.70	66.53	15.89	0.00	150.0	± 9.6 %
		Y	5.48	66.93	16.36		150.0	
		Z	5.71	66.58	16.01	_	150.0	
10555- AAC	IEEE 802.11ac WiFi (160MHz, MCS1, 99pc duty cycle)	Х	5.81	66.79	16.00	0.00	150.0	± 9.6 %
		Υ	5.55	67.14	16.45		150.0	
		Z	5.82	66.86	16.13		150.0	
10556- AAC	IEEE 802.11ac WiFi (160MHz, MCS2, 99pc duty cycle)	X	5.84	66.87	16.04	0.00	150.0	± 9.6 %
		Υ	5.59	67.27	16.51		150.0	
		Z	5.85	66.94	16.17		150.0	
10557- AAC	IEEE 802.11ac WiFi (160MHz, MCS3, 99pc duty cycle)	×	5.79	66.74	15.99	0.00	150.0	± 9.6 %
		Y	5.53	67.10	16.44		150.0	
·····		Z	5.80	66.79	16.11		150.0	

10558- AAC	IEEE 802.11ac WiFi (160MHz, MCS4, 99pc duty cycle)	Х	5.83	66.87	16.07	0.00	150.0	± 9.6 %
	1 2 2 2 2 2 2 2 2 2 2 2 2 2 2 2 2 2 2 2	Y	5.48	66.99	16.40		150.0	
		Ż	5.83	66.91	16.19		150.0	
10560- AAC	IEEE 802.11ac WiFi (160MHz, MCS6, 99pc duty cycle)	X	5.83	66.75	16.05	0.00	150.0	± 9.6 %
		Υ	5.52	66.99	16.43		150.0	
		Z	5.84	66.79	16.17		150.0	
10561- AAC	IEEE 802.11ac WiFi (160MHz, MCS7, 99pc duty cycle)	X	5.76	66.74	16.07	0.00	150.0	± 9.6 %
		Υ	5.46	66.95	16.44		150.0	
		Z	5.77	66.80	16.20		150.0	
10562- AAC	IEEE 802.11ac WiFi (160MHz, MCS8, 99pc duty cycle)	Х	5.83	66.96	16.19	0.00	150.0	± 9.6 %
		Υ	5.52	67.16	16.55		150.0	
		Z	5.84	67.00	16.31		150.0	
10563- AAC	IEEE 802.11ac WiFi (160MHz, MCS9, 99pc duty cycle)	X	5.92	66.88	16.11	0.00	150.0	± 9.6 %
		Υ	5.81	67.79	16.83		150.0	
40504	IEEE 000 44 - WEE 0 4 OLL (DOOG	Z	5.94	66.97	16.26	0.10	150.0	
10564- AAA	IEEE 802.11g WiFi 2.4 GHz (DSSS- OFDM, 9 Mbps, 99pc duty cycle)	X	4.67	66,49	16.06	0.46	150.0	± 9.6 %
		Y	4.32	67.73	16.66		150.0	
40505	IEEE OOD 44 - WEEL O 4 OUT 10000	Z	4.66	66.56	16.18	0.40	150.0	1000
10565- AAA	IEEE 802.11g WiFi 2.4 GHz (DSSS- OFDM, 12 Mbps, 99pc duty cycle)	X	4.87	66.92	16.38	0.46	150.0	± 9.6 %
		Y	4.49	68.17	17.00		150.0	
10566- AAA	IEEE 802.11g WiFi 2.4 GHz (DSSS- OFDM, 18 Mbps, 99pc duty cycle)	X	4.86 4.71	67.00 66.74	16.52 16.18	0.46	150.0 150.0	± 9.6 %
7000	OFDINI, 16 Mibps, 99pc duty cycle)	Y	4.33	67.89	16.77		150.0	
		Z	4.70	66.81	16.31		150.0	
10567- AAA	IEEE 802.11g WiFi 2.4 GHz (DSSS- OFDM, 24 Mbps, 99pc duty cycle)	X	4.74	67.14	16.55	0.46	150.0	± 9.6 %
, , , ,		Y	4.39	68.40	17.22		150.0	
		Ż	4.73	67.23	16.70		150.0	
10568- AAA	IEEE 802.11g WiFi 2.4 GHz (DSSS- OFDM, 36 Mbps, 99pc duty cycle)	X	4.61	66.49	15.93	0.46	150.0	± 9.6 %
		Υ	4.16	67.29	16.29		150.0	
		Z	4.60	66.56	16.05		150.0	
10569- AAA	IEEE 802.11g WiFi 2.4 GHz (DSSS- OFDM, 48 Mbps, 99pc duty cycle)	X	4.71	67.30	16.65	0.46	150.0	± 9.6 %
		Υ	4.41	68.83	17.49		150.0	
		Z	4.71	67.41	16.81		150.0	
10570- AAA	IEEE 802.11g WiFi 2.4 GHz (DSSS- OFDM, 54 Mbps, 99pc duty cycle)	Х	4.73	67.11	16.56	0.46	150.0	± 9.6 %
		Y	4.35	68.37	17.24		150.0	
40574		Z	4.72	67.21	16.71		150.0	
10571- AAA	IEEE 802.11b WiFi 2.4 GHz (DSSS, 1 Mbps, 90pc duty cycle)	X	1.04	62.89	14.28	0.46	130.0	± 9.6 %
		Y	1.15	67.27	17.22		130.0	ļ
40570	IEEE 000 441 WEE 0 4 OU / POOC 5	Z	1.02	63.22	14.67		130.0	L
10572- AAA	IEEE 802.11b WiFi 2.4 GHz (DSSS, 2 Mbps, 90pc duty cycle)	X	1.04	63.32	14.57	0.46	130.0	± 9.6 %
		Y	1.18	68.30	17.83		130.0	
10573-	IEEE 802.11b WiFi 2.4 GHz (DSSS, 5.5	Z X	1.03 0.83	63.72 71.63	15.00 16.92	0.46	130.0 130.0	± 9.6 %
AAA	Mbps, 90pc duty cycle)	1	400.00	400 ==	44.05	<del>                                     </del>	4000	
		Y Z	100.00	162.55	44.35		130.0	
10574-	IEEE 802.11b WiFi 2.4 GHz (DSSS, 11	X	1.07 1.02	76.86 67.14	19.24	0.46	130.0	1060/
AAA	Mbps, 90pc duty cycle)				16.57	0,46	130.0	± 9.6 %
		Y	1.91	82.76	24.56		130.0	
		Z	1.05	68.53	17.52	L	130.0	İ

10575-	IEEE 802.11g WiFi 2.4 GHz (DSSS-	Х	4.45	66.27	16.00	0.40	1 400 0	
AAA	OFDM, 6 Mbps, 90pc duty cycle)	^	4.40	00.27	16.09	0.46	130.0	± 9.6 %
		Y	4.10	67.49	16.61		130.0	
		Z	4.44	66.34	16.22		130.0	
10576- AAA	IEEE 802.11g WiFi 2.4 GHz (DSSS- OFDM, 9 Mbps, 90pc duty cycle)	Х	4.47	66.45	16.16	0.46	130.0	± 9.6 %
		Υ	4.15	67.84	16.79		130.0	
10		Z	4.47	66.53	16.30		130.0	
10577- AAA	IEEE 802.11g WiFi 2.4 GHz (DSSS- OFDM, 12 Mbps, 90pc duty cycle)	Х	4.65	66.71	16.33	0.46	130.0	±9.6 %
		Y	4.27	68.02	16.91		130.0	
10578-	IEEE 802.11g WiFi 2.4 GHz (DSSS-	Z	4.64	66.79	16.46		130.0	
AAA	OFDM, 18 Mbps, 90pc duty cycle)	X	4.55	66.84	16.42	0.46	130.0	± 9.6 %
		Z	4.20	68.23	17.08		130.0	
10579-	IEEE 802.11g WiFi 2.4 GHz (DSSS-	X	4.54 4.31	66.94 66.05	16.56 15.67	0.46	130.0	1000
AAA	OFDM, 24 Mbps, 90pc duty cycle)	Y	3.90			0.46	130.0	± 9.6 %
		Z	4.30	66.98	16.06		130.0	
10580-	IEEE 802.11g WiFi 2.4 GHz (DSSS-	X	4.35	66.11 66.12	15.79 15.70	0.46	130.0 130.0	± 9.6 %
AAA	OFDM, 36 Mbps, 90pc duty cycle)	Y	3.88	66.84	15.70	0.46		± 9.6 %
		Z	4.34	66.18	15.83		130.0 130.0	
10581-	IEEE 802.11g WiFi 2.4 GHz (DSSS-	X	4.45	66.88	16.36	0.46	130.0	± 9.6 %
AAA	OFDM, 48 Mbps, 90pc duty cycle)	Y	4.14	68.42	17.13	0.40		± 9.0 %
		Z	4.44	66.99	16.52		130.0 130.0	
10582- AAA	IEEE 802.11g WiFi 2.4 GHz (DSSS- OFDM, 54 Mbps, 90pc duty cycle)	X	4.24	65.81	15.45	0.46	130.0	± 9.6 %
		Y	3.79	66.65	15.78		130.0	
		Z	4.23	65.87	15.57		130.0	
10583- AAB	IEEE 802.11a/h WiFi 5 GHz (OFDM, 6 Mbps, 90pc duty cycle)	Х	4.45	66.27	16.09	0.46	130.0	± 9.6 %
		Y	4.10	67.49	16.61		130.0	
		Z	4.44	66.34	16.22		130.0	
10584- AAB	IEEE 802.11a/h WiFi 5 GHz (OFDM, 9 Mbps, 90pc duty cycle)	Х	4.47	66.45	16.16	0.46	130.0	± 9.6 %
		Υ	4.15	67.84	16.79		130.0	
		Z	4.47	66.53	16.30		130.0	
10585- AAB	IEEE 802.11a/h WiFi 5 GHz (OFDM, 12 Mbps, 90pc duty cycle)	X	4.65	66.71	16.33	0.46	130.0	± 9.6 %
		Y	4.27	68.02	16.91		130.0	
10586-	JEEE 902 44 of h WEE: 5 CLI- (OEDM 40	Z	4.64	66.79	16.46	0.40	130.0	
AAB	IEEE 802.11a/h WiFi 5 GHz (OFDM, 18 Mbps, 90pc duty cycle)	X	4.55	66.84	16,42	0.46	130.0	± 9.6 %
		Y	4.20 4.54	68.23 66.94	17.08		130.0	
10587- AAB	IEEE 802.11a/h WiFi 5 GHz (OFDM, 24 Mbps, 90pc duty cycle)	X	4.31	66.05	16.56 15.67	0.46	130.0 130.0	± 9.6 %
		TY	3.90	66.98	16.06		130.0	
		Ż	4.30	66.11	15.79		130.0	
10588- AAB	IEEE 802.11a/h WiFi 5 GHz (OFDM, 36 Mbps, 90pc duty cycle)	Х	4.35	66.12	15.70	0.46	130.0	± 9.6 %
		Υ	3.88	66.84	15.95		130.0	
10505		Z	4.34	66.18	15.83		130.0	
10589- AAB	IEEE 802.11a/h WiFi 5 GHz (OFDM, 48 Mbps, 90pc duty cycle)	X	4.45	66.88	16.36	0.46	130.0	± 9.6 %
		Y	4.14	68.42	17.13	*··	130.0	
10590-	IEEE 000 44 o/b WEELE OLL (OFFICE	Z	4.44	66.99	16.52	~ 4~	130.0	
10590- AAB	IEEE 802.11a/h WiFi 5 GHz (OFDM, 54 Mbps, 90pc duty cycle)	X	4.24	65.81	15.45	0.46	130.0	± 9.6 %
		Y	3.79	66.65	15.78		130.0	
		Ζ	4.23	65.87	15.57		130.0	

10591-	IEEE 802.11n (HT Mixed, 20MHz,	T X T	4.61	66.36	16.22	0.46	130.0	±9.6%
AAB	MCS0, 90pc duty cycle)		1.01	30.00	,0.22	01.0	7.007.0	, -
		Y	4.27	67.61	16.79		130.0	
		Z	4.60	66.43	16.35		130.0	
10592- AAB	IEEE 802.11n (HT Mixed, 20MHz, MCS1, 90pc duty cycle)	X	4.73	66.67	16.34	0.46	130.0	± 9.6 %
		Υ	4.33	67.81	16.89		130.0	
		Z	4.72	66.74	16.48		130.0	
10593- AAB	IEEE 802.11n (HT Mixed, 20MHz, MCS2, 90pc duty cycle)	Х	4.65	66.54	16.20	0.46	130.0	± 9.6 %
		Y	4.27	67.73	16.75		130.0	
		Z	4.64	66,61	16.33		130.0	
10594- AAB	IEEE 802.11n (HT Mixed, 20MHz, MCS3, 90pc duty cycle)	Х	4.71	66.72	16,37	0.46	130.0	± 9.6 %
		Υ	4.31	67.86	16.91		130.0	
		Z	4.70	66.80	16.50		130.0	
10595- AAB	IEEE 802.11n (HT Mixed, 20MHz, MCS4, 90pc duty cycle)	X	4.67	66.68	16.26	0.46	130.0	± 9.6 %
		Y	4.27	67.85	16.83		130.0	
		Z	4.66	66.76	16.40		130.0	
10596- AAB	IEEE 802.11n (HT Mixed, 20MHz, MCS5, 90pc duty cycle)	X	4.60	66,65	16.25	0.46	130.0	± 9.6 %
		Υ	4.18	67.67	16.75		130.0	
		Z	4.59	66.73	16.39		130.0	
10597- AAB	IEEE 802.11n (HT Mixed, 20MHz, MCS6, 90pc duty cycle)	X	4.55	66.52	16.11	0.46	130.0	± 9.6 %
		Y	4.16	67.60	16.61		130.0	
		Z	4.54	66.60	16.24		130.0	
10598- AAB	IEEE 802.11n (HT Mixed, 20MHz, MCS7, 90pc duty cycle)	X	4.54	66.75	16.38	0.46	130.0	± 9.6 %
		Y	4.21	68.06	17.02		130.0	
		Z	4.53	66.84	16.52		130.0	
10599- AAB	IEEE 802.11n (HT Mixed, 40MHz, MCS0, 90pc duty cycle)	Х	5.29	66.89	16.48	0.46	130.0	± 9.6 %
		Y	5.11	68.25	17.34		130.0	
		Z	5.30	66.99	16.63		130.0	
10600- AAB	IEEE 802.11n (HT Mixed, 40MHz, MCS1, 90pc duty cycle)	Х	5.40	67.29	16.65	0.46	130.0	± 9.6 %
		Υ	5.01	67.95	17.16		130.0	
		Z	5.43	67.45	16.83		130.0	
10601- AAB	IEEE 802.11n (HT Mixed, 40MHz, MCS2, 90pc duty cycle)	Х	5.30	67.04	16.55	0.46	130.0	± 9.6 %
		Υ	4.95	67.81	17.11		130.0	
		Z	5.31	67.16	16.70		130.0	
10602- AAB	IEEE 802.11n (HT Mixed, 40MHz, MCS3, 90pc duty cycle)	X	5.43	67.22	16.56	0.46	130.0	± 9.6 %
		Υ	4.98	67.69	16.96		130.0	
		Z	5.44	67.31	16.70		130.0	<u> </u>
10603- AAB	IEEE 802.11n (HT Mixed, 40MHz, MCS4, 90pc duty cycle)	X	5.50	67.52	16.84	0.46	130.0	± 9.6 %
		Y	5.00	67.82	17.18		130.0	
		Z	5.52	67.67	17.02		130.0	
10604- AAB	IEEE 802.11n (HT Mixed, 40MHz, MCS5, 90pc duty cycle)	Х	5.38	67.17	16.65	0.46	130.0	±9.6 %
		Y	4.97	67.66	17.06		130.0	
		Z	5.40	67.31	16.82	<u> </u>	130.0	
10605- AAB	IEEE 802.11n (HT Mixed, 40MHz, MCS6, 90pc duty cycle)	X	5.40	67.20	16.66	0.46	130.0	± 9.6 %
		Y	4.93	67.56	17.02		130.0	
		Z	5.42	67.33	16.82		130.0	
10606- AAB	IEEE 802.11n (HT Mixed, 40MHz, MCS7, 90pc duty cycle)	Х	5.15	66.52	16.17	0.46	130.0	± 9.6 %
<u> </u>		Y	4.95	67.77	16.96	1	130.0	
<b></b>		Z	5.16	66.62	16.32		130.0	

10607- AAB	IEEE 802.11ac WiFi (20MHz, MCS0, 90pc duty cycle)	Х	4.44	65.66	15.83	0.46	130.0	± 9.6 %
		Y	4.14	67.09	16.52		130.0	
-		Ż	4.44	65.75	15.97		130.0	
10608- AAB	IEEE 802.11ac WiFi (20MHz, MCS1, 90pc duty cycle)	X	4.60	66.02	15.98	0.46	130.0	± 9.6 %
		Y	4.22	67.28	16.62	- mt	130.0	
		Z	4.59	66.11	16,13		130.0	
10609- AAB	IEEE 802.11ac WiFi (20MHz, MCS2, 90pc duty cycle)	Х	4.49	65.84	15.80	0.46	130.0	± 9.6 %
		Y	4.13	67.14	16.44		130.0	
		Z	4.48	65.93	15.94		130.0	
10610- AAB	IEEE 802.11ac WiFi (20MHz, MCS3, 90pc duty cycle)	X	4.54	66.01	15.97	0.46	130.0	± 9.6 %
		Y	4.18	67.30	16.61		130.0	
		Z	4.53	66.10	16.12		130.0	
10611- AAB	IEEE 802.11ac WiFi (20MHz, MCS4, 90pc duty cycle)	Х	4.45	65.81	15.81	0.46	130.0	± 9.6 %
		Υ	4.09	67.07	16.44		130.0	
		Z	4.45	65.90	15.96		130.0	
10612- AAB	IEEE 802.11ac WiFi (20MHz, MCS5, 90pc duty cycle)	X	4.45	65.93	15.85	0.46	130.0	± 9.6 %
		Y	4.03	67.00	16.38		130.0	
		Z	4.44	66.03	15.99		130.0	
10613- AAB	IEEE 802.11ac WiFi (20MHz, MCS6, 90pc duty cycle)	X	4.44	65.77	15.70	0.46	130.0	± 9.6 %
		Y	4.05	66.88	16.24		130.0	
		Z	4.44	65.85	15.84		130.0	
10614- AAB	IEEE 802.11ac WiFi (20MHz, MCS7, 90pc duty cycle)	X	4.41	65.98	15.95	0.46	130.0	± 9.6 %
		Υ	4.08	67.31	16.62		130.0	
		Z	4.40	66.08	16.10		130.0	
10615- AAB	IEEE 802.11ac WiFi (20MHz, MCS8, 90pc duty cycle)	Х	4.45	65.64	15.58	0.46	130.0	± 9.6 %
		Υ	4.06	66.87	16.16		130.0	
		Z	4.44	65.72	15.71		130.0	
10616- AAB	IEEE 802.11ac WiFi (40MHz, MCS0, 90pc duty cycle)	X	5.09	66.09	16.06	0.46	130.0	± 9.6 %
		Υ	4.76	66.84	16.63		130.0	
		Z	5.10	66.16	16.20		130.0	
10617- AAB	IEEE 802.11ac WiFi (40MHz, MCS1, 90pc duty cycle)	X	5.16	66.28	16.13	0.46	130.0	± 9.6 %
		Υ	4.76	66.87	16.63		130.0	
		Z	5.16	66.37	16.28		130.0	
10618- AAB	IEEE 802.11ac WiFi (40MHz, MCS2, 90pc duty cycle)	×	5.05	66.30	16.16	0.46	130.0	± 9.6 %
		Υ	4.69	66.97	16.69		130.0	
		Z	5.06	66.39	16.30		130.0	
10619- AAB	IEEE 802.11ac WiFi (40MHz, MCS3, 90pc duty cycle)	X	5.06	66.08	15.98	0.46	130.0	± 9.6 %
		Y	4.75	66.94	16.61		130.0	
		Z	5.07	66.17	16.13		130.0	
10620- AAB	IEEE 802.11ac WiFi (40MHz, MCS4, 90pc duty cycle)	Х	5.14	66.12	16.05	0.46	130.0	± 9.6 %
		Y	4.76	66.75	16.54		130.0	
		Z	5.15	66.20	16.19		130.0	
10621- AAB	IEEE 802.11ac WiFi (40MHz, MCS5, 90pc duty cycle)	X	5.15	66.26	16.24	0.46	130.0	± 9.6 %
		Υ	4.80	66.94	16.78		130.0	
		Z	5.16	66.33	16.38		130.0	
10622- AAB	IEEE 802.11ac WiFi (40MHz, MCS6, 90pc duty cycle)	X	5.15	66.36	16.29	0.46	130.0	± 9.6 %
		Υ	4.77	66.96	16.79		130.0	
		Z	5,15	66.43	16.42		130.0	

10623- AAB	IEEE 802.11ac WiFi (40MHz, MCS7, 90pc duty cycle)	X	5.03	65.89	15.92	0.46	130.0	± 9.6 %
		Y	4.69	66.61	16.45		130.0	
		Z	5.03	65.94	16.04		130.0	
10624- AAB	IEEE 802.11ac WiFi (40MHz, MCS8, 90pc duty cycle)	Х	5.23	66.15	16.11	0.46	130.0	± 9.6 %
		Y	4.85	66.81	16.62		130.0	
		Z	5.23	66.22	16.25		130.0	
10625- AAB	IEEE 802.11ac WiFi (40MHz, MCS9, 90pc duty cycle)	X	5.41	66.58	16.39	0.46	130.0	± 9.6 %
		Y	4.98	67.17	16.88		130.0	
	4 Here Man	Z	5.39	66.59	16.50		130.0	
10626- AAB	IEEE 802.11ac WiFi (80MHz, MCS0, 90pc duty cycle)	X	5.42	66.17	16.04	0.46	130.0	± 9.6 %
		Y	5.14	66.64	16.52		130.0	
4000=		Z	5.42	66.21	16.16		130.0	
10627- AAB	IEEE 802.11ac WiFi (80MHz, MCS1, 90pc duty cycle)	X	5.65	66.77	16.32	0.46	130.0	± 9.6 %
		Y	5.31	67.18	16.77		130.0	
40000	1555 000 44 - 1175 (001 %) - 1255	Z	5.68	66.90	16.48		130.0	
10628- AAB	IEEE 802.11ac WiFi (80MHz, MCS2, 90pc duty cycle)	X	5.42	66.16	15.94	0.46	130.0	± 9.6 %
		Y	5.11	66.54	16.37		130.0	
		Z	5.42	66.21	16.06		130.0	
10629- AAB	IEEE 802.11ac WiFi (80MHz, MCS3, 90pc duty cycle)	X	5.51	66.29	16.00	0.46	130.0	± 9.6 %
		Y	5.29	67.09	16.65		130.0	
		Z	5.53	66.38	16.14		130.0	
10630- AAB	IEEE 802.11ac WiFi (80MHz, MCS4, 90pc duty cycle)	Х	5.82	67.43	16.57	0.46	130.0	± 9.6 %
		Y	5.21	66.99	16.61		130.0	
		Z	5.87	67.63	16.77		130.0	-
10631- AAB	IEEE 802.11ac WiFi (80MHz, MCS5, 90pc duty cycle)	X	5.76	67.37	16.74	0.46	130.0	±9.6%
		Y	5.33	67.57	17.10		130.0	
		Z	5.78	67.47	16.89		130.0	
10632- AAB	IEEE 802.11ac WiFi (80MHz, MCS6, 90pc duty cycle)	Х	5.64	66.89	16.52	0.46	130.0	± 9.6 %
		Y	5.50	68.05	17.35		130.0	
		Z	5.67	67.03	16.69		130.0	
10633- AAB	IEEE 802.11ac WiFi (80MHz, MCS7, 90pc duty cycle)	X	5.49	66.38	16.08	0.46	130.0	± 9.6 %
		Y	5.12	66.68	16.49		130.0	
		Z	5.49	66.42	16.20		130.0	
10634- AAB	IEEE 802.11ac WiFi (80MHz, MCS8, 90pc duty cycle)	X	5.47	66.40	16.15	0.46	130.0	± 9.6 %
		Υ	5.20	67.06	16.73		130.0	
		Z	5.47	66.45	16.27		130.0	
10635- AAB	IEEE 802.11ac WiFi (80MHz, MCS9, 90pc duty cycle)	×	5.34	65,69	15.52	0.46	130.0	± 9.6 %
		Y	4.98	66.00	15.88		130.0	
		Z	5.34	65.71	15.62		130.0	
10636- AAC	IEEE 802.11ac WiFi (160MHz, MCS0, 90pc duty cycle)	Х	5.85	66.55	16.15	0.46	130.0	± 9.6 %
		Y	5.60	66.87	16.55		130.0	
		Z	5.86	66.59	16.27		130.0	
10637- AAC	IEEE 802.11ac WiFi (160MHz, MCS1, 90pc duty cycle)	X	5.99	66.90	16.31	0.46	130.0	±9.6%
		Y	5.71	67.22	16.72		130.0	
		Z	6.00	66.97	16.44		130.0	
10638- AAC	IEEE 802.11ac WiFi (160MHz, MCS2, 90pc duty cycle)	X	5,99	66.89	16.28	0.46	130.0	± 9.6 %
		Y	5.74	67.30	16.74		130.0	1
		Z	6.01	66.96	16.42	1	130.0	

10639-	IEEE 802.11ac WiFi (160MHz, MCS3,	Х	5.96	66.80	16.28	0.46	130.0	± 9.6 %
AAC	90pc duty cycle)					0.40	130,0	19.0 %
		Y	5.67	67.08	16.67		130.0	
10040	JEEE 000 14 WIE 110	Z	5.97	66.85	16.40		130.0	
10640- AAC	IEEE 802.11ac WiFi (160MHz, MCS4, 90pc duty cycle)	X	5.95	66.77	16.21	0.46	130.0	± 9.6 %
		Y	5.56	66.76	16.45		130.0	
		Z	5.95	66.81	16.32	- <del> </del>	130.0	
10641- AAC	IEEE 802.11ac WiFi (160MHz, MCS5, 90pc duty cycle)	Х	6.02	66.79	16.24	0.46	130.0	± 9.6 %
		Y	5.69	66.96	16.57		130.0	
40040		Z	6.04	66.86	16.37		130.0	
10642- AAC	IEEE 802.11ac WiFi (160MHz, MCS6, 90pc duty cycle)	X	6.05	66.99	16.51	0.46	130.0	± 9.6 %
		Y	5.71	67.14	16.83		130.0	
10010		Z	6.06	67.04	16.63		130.0	1
10643- AAC	IEEE 802.11ac WiFi (160MHz, MCS7, 90pc duty cycle)	Х	5.89	66.69	16.25	0.46	130.0	± 9.6 %
		Y	5.55	66.75	16.51		130.0	
40041	15-00	Z	5.91	66.75	16.38		130.0	
10644- AAC	IEEE 802.11ac WiFi (160MHz, MCS8, 90pc duty cycle)	Х	5.98	66.95	16.40	0.46	130.0	± 9.6 %
		Y	5.64	67.07	16.70		130.0	
		Z	5.98	66.98	16.51		130.0	
10645- AAC	IEEE 802.11ac WiFi (160MHz, MCS9, 90pc duty cycle)	X	6.12	67.04	16.41	0.46	130.0	±9.6 %
<u></u>		Y	6.04	68.05	17.16		130.0	
		Z	6.18	67.23	16.60		130.0	***************************************
10646- AAD	LTE-TDD (SC-FDMA, 1 RB, 5 MHz, QPSK, UL Subframe=2,7)	Х	9.30	96.04	33.28	9.30	60.0	± 9.6 %
		Υ	4.72	85.46	29,98		60.0	
		Z	9.03	95.55	33.06		60.0	
10647- AAC	LTE-TDD (SC-FDMA, 1 RB, 20 MHz, QPSK, UL Subframe=2,7)	Х	8,21	93.71	32.60	9.30	60.0	± 9.6 %
		Υ	4.16	82.96	29.11		60.0	
		Z	7.96	93.24	32.39		60.0	
10648- AAA	CDMA2000 (1x Advanced)	Х	0.48	60.73	7.74	0.00	150.0	± 9.6 %
		Υ	0.28	60.00	2.97		150.0	
		Z	0.45	60.55	7.36		150.0	
10652- AAB	LTE-TDD (OFDMA, 5 MHz, E-TM 3.1, Clipping 44%)	Х	3.22	65.68	15.68	2.23	80.0	± 9.6 %
		Y	3.30	69.14	16.34		80.0	
***************************************		Z	3.22	65.91	15.87		80.0	
10653- AAB	LTE-TDD (OFDMA, 10 MHz, E-TM 3.1, Clipping 44%)	X	3.80	65.29	16.06	2.23	80.0	± 9.6 %
		Υ	3.72	67.55	16.85		80.0	
		Z	3.78	65.38	16.21		80.0	
10654- AAB	LTE-TDD (OFDMA, 15 MHz, E-TM 3.1, Clipping 44%)	X	3.81	64.97	16.11	2.23	80.0	± 9.6 %
		Y	3.74	66.80	16.91	*******	80.0	
		Z	3.80	65.03	16.25		80.0	
10655- AAB	LTE-TDD (OFDMA, 20 MHz, E-TM 3.1, Clipping 44%)	Х	3.89	64.93	16.16	2.23	80.0	± 9.6 %
		Υ	3.83	66.43	16.92		80.0	
400		Z	3.87	64.98	16.29		80.0	
10658- AAA	Pulse Waveform (200Hz, 10%)	Х	14.05	86.04	19.08	10.00	50.0	± 9.6 %
		Υ	3.58	69.28	11.90		50.0	
		Z	8.33	79.49	16.82		50.0	
10659- AAA	Pulse Waveform (200Hz, 20%)	Х	100.00	106.74	22.89	6.99	60.0	± 9.6 %
		Υ	3.69	71.79	11.78		60.0	
		Z	100.00	105.40	22.19		60.0	

EX3DV4- SN:7406 May 22, 2018

10660- AAA	Pulse Waveform (200Hz, 40%)	X	100.00	104.23	20.43	3.98	80.0	± 9.6 %
		Y	100.00	95.42	16.30		80.0	
		Z	100.00	101.41	19.06		80.0	
10661- AAA	Pulse Waveform (200Hz, 60%)	Х	100.00	99.34	17.30	2.22	100.0	± 9.6 %
		Y	100.00	88.65	12.65		100.0	
······································		Z	15.45	82.53	12.34		100.0	
10662- AAA	Pulse Waveform (200Hz, 80%)	X	0.16	60.00	3.79	0.97	120.0	± 9.6 %
		Y	0.01	60.00	22597. 33		120.0	
		Z	27.38	213.45	12.35		120.0	

 $^{^{\}rm E}$  Uncertainty is determined using the max, deviation from linear response applying rectangular distribution and is expressed for the square of the field value.

## **Calibration Laboratory of**

Schmid & Partner
Engineering AG
Zeughausstrasse 43, 8004 Zurich, Switzerland





S Schweizerischer Kalibrierdienst
Service suisse d'étalonnage
Servizio svizzero di taratura
Swiss Calibration Service

Accreditation No.: SCS 0108

Accredited by the Swiss Accreditation Service (SAS)

The Swiss Accreditation Service is one of the signatories to the EA Multilateral Agreement for the recognition of calibration certificates

Client

PC Test

Certificate No: ES3-3347_Mar18

## **CALIBRATION CERTIFICATE**

Object

ES3DV3 - SN:3347

Calibration procedure(s)

QA CAL-01.v9, QA CAL-23.v5, QA CAL-25.v6 Calibration procedure for dosimetric E-field probes 204-05 2018

Calibration date:

March 27, 2018

This calibration certificate documents the traceability to national standards, which realize the physical units of measurements (SI).

The measurements and the uncertainties with confidence probability are given on the following pages and are part of the certificate.

All calibrations have been conducted in the closed laboratory facility: environment temperature (22 ± 3)°C and humidity < 70%.

Calibration Equipment used (M&TE critical for calibration)

Primary Standards	ID	Cal Date (Certificate No.)	Scheduled Calibration
Power meter NRP	SN: 104778	04-Apr-17 (No. 217-02521/02522)	Apr-18
Power sensor NRP-Z91	SN: 103244	04-Apr-17 (No. 217-02521)	Apr-18
Power sensor NRP-Z91	SN: 103245	04-Apr-17 (No. 217-02525)	Apr-18
Reference 20 dB Attenuator	SN: S5277 (20x)	07-Apr-17 (No. 217-02528)	Apr-18
Reference Probe ES3DV2	SN: 3013	30-Dec-17 (No. ES3-3013_Dec17)	Dec-18
DAE4	SN: 660	21-Dec-17 (No. DAE4-660_Dec17)	Dec-18
Secondary Standards	ID ID	Check Date (in house)	Scheduled Check
Power meter E4419B	SN: GB41293874	06-Apr-16 (in house check Jun-16)	In house check: Jun-18
Power sensor E4412A	SN: MY41498087	06-Apr-16 (in house check Jun-16)	In house check: Jun-18
Power sensor E4412A	SN: 000110210	06-Apr-16 (in house check Jun-16)	In house check: Jun-18
RF generator HP 8648C	SN: US3642U01700	04-Aug-99 (in house check Jun-16)	In house check: Jun-18
Network Analyzer HP 8753E	SN: 11S37390585	18-Oct-01 (in house check Oct-17)	In house check: Oct-18

Name Function Signature

Calibrated by: Michael Weber Laboratory Technician

Approved by: Katja Pokovic Technical Manager

Issued: March 27, 2018

This calibration certificate shall not be reproduced except in full without written approval of the laboratory.

Certificate No: ES3-3347_Mar18

Page 1 of 39

### **Calibration Laboratory of**

Schmid & Partner
Engineering AG
Zeughausstrasse 43, 8004 Zurich, Switzerland





S Schweizerischer Kalibrierdienst
C Service suisse d'étalonnage
Servizio svizzero di taratura
Swiss Calibration Service

Accreditation No.: SCS 0108

Accredited by the Swiss Accreditation Service (SAS)

The Swiss Accreditation Service is one of the signatories to the EA Multilateral Agreement for the recognition of calibration certificates

#### Glossary:

TSL NORMx,y,z tissue simulating liquid sensitivity in free space

ConvF

sensitivity in TSL / NORMx,y,z

DCP

diode compression point

CF A, B, C, D crest factor (1/duty_cycle) of the RF signal modulation dependent linearization parameters

Polarization φ

φ rotation around probe axis

Polarization 9

9 rotation around an axis that is in the plane normal to probe axis (at measurement center),

i.e., 9 = 0 is normal to probe axis

Connector Angle

information used in DASY system to align probe sensor X to the robot coordinate system

## Calibration is Performed According to the Following Standards:

- a) IEEE Std 1528-2013, "IEEE Recommended Practice for Determining the Peak Spatial-Averaged Specific Absorption Rate (SAR) in the Human Head from Wireless Communications Devices: Measurement Techniques", June 2013
- b) IEC 62209-1, ", "Measurement procedure for the assessment of Specific Absorption Rate (SAR) from hand-held and body-mounted devices used next to the ear (frequency range of 300 MHz to 6 GHz)", July 2016
- c) IEC 62209-2, "Procedure to determine the Specific Absorption Rate (SAR) for wireless communication devices used in close proximity to the human body (frequency range of 30 MHz to 6 GHz)", March 2010
- d) KDB 865664, "SAR Measurement Requirements for 100 MHz to 6 GHz"

## Methods Applied and Interpretation of Parameters:

- NORMx,y,z: Assessed for E-field polarization 9 = 0 (f ≤ 900 MHz in TEM-cell; f > 1800 MHz: R22 waveguide).
   NORMx,y,z are only intermediate values, i.e., the uncertainties of NORMx,y,z does not affect the E²-field uncertainty inside TSL (see below ConvF).
- NORM(f)x,y,z = NORMx,y,z * frequency_response (see Frequency Response Chart). This linearization is
  implemented in DASY4 software versions later than 4.2. The uncertainty of the frequency response is included
  in the stated uncertainty of ConvF.
- DCPx,y,z: DCP are numerical linearization parameters assessed based on the data of power sweep with CW signal (no uncertainty required). DCP does not depend on frequency nor media.
- PAR: PAR is the Peak to Average Ratio that is not calibrated but determined based on the signal characteristics
- Ax,y,z; Bx,y,z; Cx,y,z; Dx,y,z; VRx,y,z: A, B, C, D are numerical linearization parameters assessed based on the data of power sweep for specific modulation signal. The parameters do not depend on frequency nor media. VR is the maximum calibration range expressed in RMS voltage across the diode.
- ConvF and Boundary Effect Parameters: Assessed in flat phantom using E-field (or Temperature Transfer Standard for f ≤ 800 MHz) and inside waveguide using analytical field distributions based on power measurements for f > 800 MHz. The same setups are used for assessment of the parameters applied for boundary compensation (alpha, depth) of which typical uncertainty values are given. These parameters are used in DASY4 software to improve probe accuracy close to the boundary. The sensitivity in TSL corresponds to NORMx,y,z * ConvF whereby the uncertainty corresponds to that given for ConvF. A frequency dependent ConvF is used in DASY version 4.4 and higher which allows extending the validity from ± 50 MHz to ± 100 MHz
- Spherical isotropy (3D deviation from isotropy): in a field of low gradients realized using a flat phantom exposed by a patch antenna.
- Sensor Offset: The sensor offset corresponds to the offset of virtual measurement center from the probe tip (on probe axis). No tolerance required.
- Connector Angle: The angle is assessed using the information gained by determining the NORMx (no uncertainty required).

# Probe ES3DV3

SN:3347

Manufactured:

March 15, 2012

Repaired:

March 15, 2018

Calibrated:

March 27, 2018

Calibrated for DASY/EASY Systems

(Note: non-compatible with DASY2 system!)

# DASY/EASY - Parameters of Probe: ES3DV3 - SN:3347

#### **Basic Calibration Parameters**

	Sensor X	Sensor Y	Sensor Z	Unc (k=2)
Norm $(\mu V/(V/m)^2)^A$	1.15	1.18	1.21	± 10.1 %
DCP (mV) ^B	101.9	105.1	102.9	

**Modulation Calibration Parameters** 

UID	Communication System Name		A dB	B dB√μV	С	D dB	VR mV	Unc ^t (k=2)
0	CW	X	0.0	0.0	1.0	0.00	201.8	±3.3 %
		Υ	0,0	0.0	1.0		203.9	
		Z	0.0	0.0	1.0		204.8	

Note: For details on UID parameters see Appendix.

#### **Sensor Model Parameters**

Certificate No: ES3-3347_Mar18

	C1 fF	C2 fF	α V-1	T1 ms.V ⁻²	T2 ms.V ⁻¹	T3 ms	T4 V⁻²	T5 V⁻¹	Т6
X	52.41	376.6	35.43	28.01	1.852	5.10	0.578	0.488	1.008
Y	42.65	300.9	34.31	25.12	1.310	5.10	1.279	0.204	1.011
Z	48.12	344.8	35.26	27.10	1.587	5.10	0.868	0.385	1.009

The reported uncertainty of measurement is stated as the standard uncertainty of measurement multiplied by the coverage factor k=2, which for a normal distribution corresponds to a coverage probability of approximately 95%.

A The uncertainties of Norm X,Y,Z do not affect the E²-field uncertainty inside TSL (see Pages 5 and 6).

B Numerical linearization parameter: uncertainty not required.

C Uncertainty is determined using the max. deviation from linear response applying rectangular distribution and is expressed for the square of the field value.

## DASY/EASY - Parameters of Probe: ES3DV3 - SN:3347

## Calibration Parameter Determined in Head Tissue Simulating Media

f (MHz) ^C	Relative Permittivity ^F	Conductivity (S/m) F	ConvF X	ConvF Y	ConvF Z	Alpha ^G	Depth ^G (mm)	Unc (k=2)
750	41.9	0.89	6.77	6.77	6.77	0.65	1.32	± 12.0 %
835	41.5	0.90	6.41	6.41	6.41	0.40	1.64	± 12.0 %
1750	40.1	1.37	5.58	5.58	5.58	0.54	1.42	± 12.0 %
1900	40.0	1.40	5.36	5.36	5.36	0.80	1.16	± 12.0 %
2300	39.5	1.67	5.11	5.11	5.11	0.74	1.29	± 12.0 %
2450	39.2	1.80	4.81	4.81	4.81	0.80	1.24	± 12.0 %
2600	39.0	1.96	4.66	4.66	4.66	0.75	1.25	± 12.0 %

^c Frequency validity above 300 MHz of ± 100 MHz only applies for DASY v4.4 and higher (see Page 2), else it is restricted to ± 50 MHz. The uncertainty is the RSS of the ConvF uncertainty at calibration frequency and the uncertainty for the indicated frequency band. Frequency validity below 300 MHz is ± 10, 25, 40, 50 and 70 MHz for ConvF assessments at 30, 64, 128, 150 and 220 MHz respectively. Above 5 GHz frequency validity can be extended to ± 110 MHz.

At frequencies below 3 CHz the weight of the properties of the convF assessments at 30, 44, 128, 150 and 220 MHz respectively.

At frequencies below 3 GHz, the validity of tissue parameters ( $\epsilon$  and  $\sigma$ ) can be relaxed to  $\pm$  10% if liquid compensation formula is applied to measured SAR values. At frequencies above 3 GHz, the validity of tissue parameters ( $\epsilon$  and  $\sigma$ ) is restricted to  $\pm$  5%. The uncertainty is the RSS of

the ConvF uncertainty for indicated target tissue parameters.

Alpha/Depth are determined during calibration. SPEAG warrants that the remaining deviation due to the boundary effect after compensation is always less than ± 1% for frequencies below 3 GHz and below ± 2% for frequencies between 3-6 GHz at any distance larger than half the probe tip diameter from the boundary.

Certificate No: ES3-3347_Mar18

## DASY/EASY - Parameters of Probe: ES3DV3 - SN:3347

## Calibration Parameter Determined in Body Tissue Simulating Media

f (MHz) ^C	Relative Permittivity ^F	Conductivity (S/m) F	ConvF X	ConvF Y	ConvF Z	Alpha ^G	Depth ^G (mm)	Unc (k=2)
750	55.5	0.96	6.59	6.59	6.59	0.77	1.22	± 12.0 %
835	55.2	0.97	6.37	6.37	6.37	0.80	1.17	± 12.0 %
1750	53.4	1.49	5.17	5.17	5.17	0.49	1.59	± 12.0 %
1900	53.3	1.52	4.94	4.94	4.94	0.52	1.49	± 12.0 %
2300	52.9	1.81	4.74	4.74	4.74	0.80	1.25	± 12.0 %
2450	52.7	1.95	4.64	4.64	4.64	0.75	1.20	± 12.0 %
2600	52.5	2.16	4.49	4.49	4.49	0.80	1.20	± 12.0 %

^c Frequency validity above 300 MHz of ± 100 MHz only applies for DASY v4.4 and higher (see Page 2), else it is restricted to ± 50 MHz. The uncertainty is the RSS of the ConvF uncertainty at calibration frequency and the uncertainty for the indicated frequency band. Frequency validity below 300 MHz is ± 10, 25, 40, 50 and 70 MHz for ConvF assessments at 30, 64, 128, 150 and 220 MHz respectively. Above 5 GHz frequency validity can be extended to ± 110 MHz.

validity can be extended to ± 110 MHz.

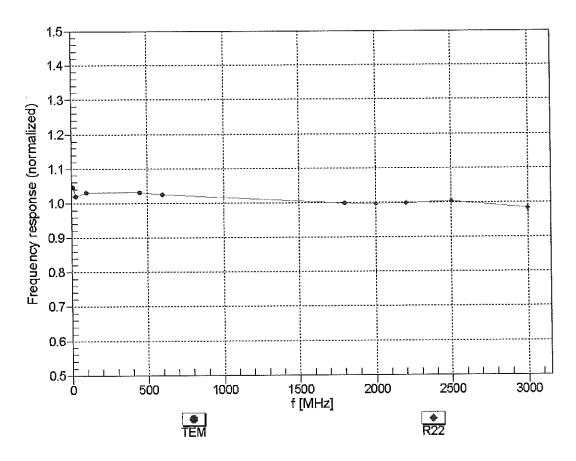
At frequencies below 3 GHz, the validity of tissue parameters (ε and σ) can be relaxed to ± 10% if liquid compensation formula is applied to measured SAR values. At frequencies above 3 GHz, the validity of tissue parameters (ε and σ) is restricted to ± 5%. The uncertainty is the RSS of the Coast function of the coast formula is applied to parameters.

the ConvF uncertainty for indicated target tissue parameters.

Alpha/Depth are determined during calibration. SPEAG warrants that the remaining deviation due to the boundary effect after compensation is always less than ± 1% for frequencies below 3 GHz and below ± 2% for frequencies between 3-6 GHz at any distance larger than half the probe tip diameter from the boundary.

ES3DV3-- SN:3347 March 27, 2018

# Frequency Response of E-Field (TEM-Cell:ifi110 EXX, Waveguide: R22)



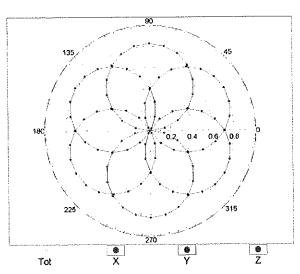
Uncertainty of Frequency Response of E-field: ± 6.3% (k=2)

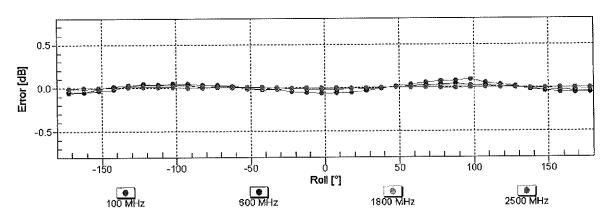
Tot

# Receiving Pattern ( $\phi$ ), $9 = 0^{\circ}$

f=600 MHz,TEM

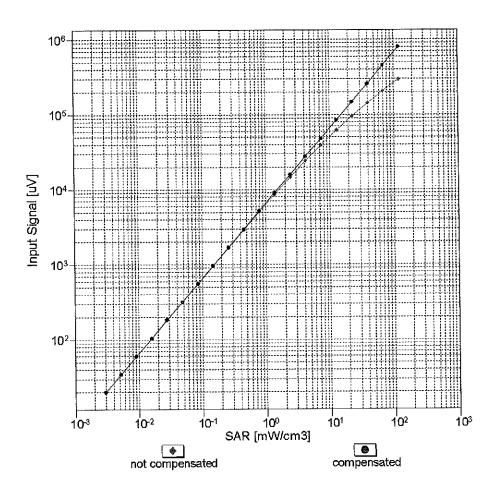
f=1800 MHz,R22

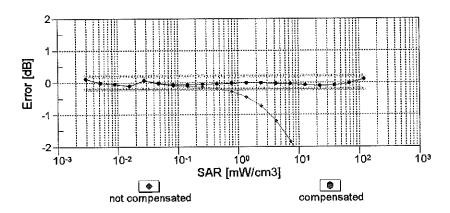




Uncertainty of Axial Isotropy Assessment: ± 0.5% (k=2)

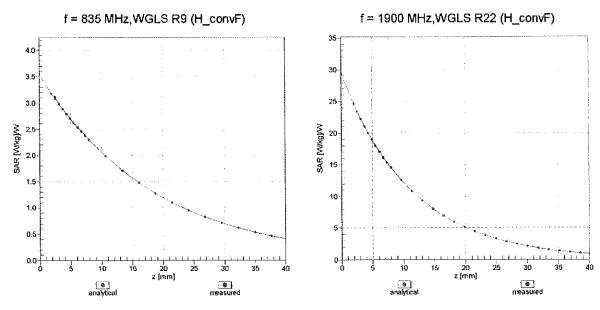
## Dynamic Range f(SAR_{head}) (TEM cell , f_{eval}= 1900 MHz)



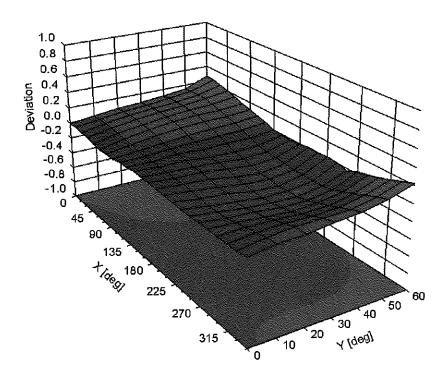



Uncertainty of Linearity Assessment: ± 0.6% (k=2)

## **Conversion Factor Assessment**



Deviation from Isotropy in Liquid Error (0, 9), f = 900 MHz





# DASY/EASY - Parameters of Probe: ES3DV3 - SN:3347

## **Other Probe Parameters**

Certificate No: ES3-3347_Mar18

Sensor Arrangement	Triangular
Connector Angle (°)	-16.5
Mechanical Surface Detection Mode	enabled
Optical Surface Detection Mode	disabled
Probe Overall Length	337 mm
Probe Body Diameter	10 mm
Tip Length	10 mm
Tip Diameter	4 mm
Probe Tip to Sensor X Calibration Point	2 mm
Probe Tip to Sensor Y Calibration Point	2 mm
Probe Tip to Sensor Z Calibration Point	2 mm
Recommended Measurement Distance from Surface	3 mm

Appendix: Modulation Calibration Parameters

UID	Communication System Name		A dB	B dBõV	С	D dB	VR mV	Max Unc ^E (k=2)
0	CW	X	0.00	0.00	1.00	0.00	201.8	± 3.3 %
		Υ	0.00	0.00	1.00		203.9	10.070
		Z	0.00	0.00	1.00		204.8	
10010- CAA	SAR Validation (Square, 100ms, 10ms)	Х	7.57	78.06	17.49	10.00	25.0	± 9.6 %
		Υ	9.85	82.39	18.69		25.0	
		Z	7.35	77.81	17.08		25.0	
10011- CAB	UMTS-FDD (WCDMA)	X	0.93	66,02	14.08	0.00	150.0	± 9.6 %
		Y	0.97	66.67	14.52		150.0	
10012-	ICEC 000 44F MOTI 0 4 OUT (DOOD 4	Z	0.93	66.21	14.17		150.0	
CAB	IEEE 802.11b WiFi 2.4 GHz (DSSS, 1 Mbps)	X	1.22	64.40	15.16	0.41	150.0	± 9.6 %
	4	Y	1.24	64.68	15.35		150.0	
10013-	IEEE 802.11g WiFi 2.4 GHz (DSSS-	Z	1.21	64.49	15.23	1	150.0	
CAB	OFDM, 6 Mbps)	X	5.02	67.09	17.26	1.46	150.0	± 9.6 %
		Y	4.93	67.32	17.31		150.0	
10021-	GSM-FDD (TDMA, GMSK)	Z	4.97	67.16	17.27		150.0	
DAC	GSIVI-PDD (TDIVIA, GIVISK)	X	91.36	118.07	31.34	9.39	50.0	± 9.6 %
W*******		Y	100.00	119.30	31.14	ļ	50.0	
10023-	GPRS-FDD (TDMA, GMSK, TN 0)	Z	100.00	118.75	31.10		50.0	
DAC	GPRS-FDD (TDIVIA, GWSK, TN 0)	X	58.54	111.16	29.65	9.57	50.0	± 9.6 %
		Y	100.00	119.20	31.14	ļ	50.0	
10024- DAC	GPRS-FDD (TDMA, GMSK, TN 0-1)	X	100.00 100.00	118.71 115.85	31.13 28.82	6.56	50.0 60.0	± 9.6 %
<i>D/</i> (0		Y	100.00	116.32	28.70	*****	60.0	
		Z	100.00	115.26	28.36		60.0	
10025- DAC	EDGE-FDD (TDMA, 8PSK, TN 0)	X	19.84	109.66	41.73	12.57	50.0	± 9.6 %
		Y	49.03	143.08	53.86		50.0	
		Z	21.37	113.26	43.24		50.0	
10026- DAC	EDGE-FDD (TDMA, 8PSK, TN 0-1)	X	21.22	106.46	36,65	9.56	60.0	± 9.6 %
		Υ	31.58	119.85	41.69		60.0	
		Z	22.56	108.96	37.62		60.0	
10027- DAC	GPRS-FDD (TDMA, GMSK, TN 0-1-2)	X	100.00	114.36	27.28	4.80	80.0	± 9.6 %
		Y	100.00	115.58	27.56		80.0	
10028- DAC	GPRS-FDD (TDMA, GMSK, TN 0-1-2-3)	Z X	100.00 100.00	113.91 113.86	26.92 26.30	3.55	80.0 100.0	± 9.6 %
		1/	400.00	44500	07.00	<u> </u>	4000	
		Y	100.00	115.98	27.02	<u> </u>	100.0	
10029- DAC	EDGE-FDD (TDMA, 8PSK, TN 0-1-2)	X	100.00 12.94	95.02	26.01 31.64	7.80	100.0 80.0	± 9.6 %
		Y	14.07	99.40	33.81		80.0	
		Ż	12.89	95.72	32.02		80.0	
10030- CAA	IEEE 802.15.1 Bluetooth (GFSK, DH1)	X	100.00	113.99	27.43	5.30	70.0	± 9.6 %
		Υ	100.00	114.60	27.41		70.0	
		Z	100.00	113.38	26.98		70.0	
10031- CAA	IEEE 802.15.1 Bluetooth (GFSK, DH3)	Х	100.00	111.77	23.93	1.88	100.0	± 9.6 %
		Y	100.00	115.39	25.33		100.0	
		Z	100.00	111.26	23.59		100.0	

ES3DV3- SN:3347 March 27, 2018

10032-	IEEE 802.15.1 Bluetooth (GFSK, DH5)	Х	100.00	111.85	22.94	1.17	100.0	± 9.6 %
CAA		Y	400.00	118.40	25.59		100.0	
		Z	100.00 100.00	111.34	22.62		100.0	
10033- CAA	IEEE 802.15.1 Bluetooth (PI/4-DQPSK, DH1)	X	23.91	101.19	27.41	5.30	70.0	± 9.6 %
		Υ	36.18	107.81	28.88		70.0	
		Z	30.63	104.89	28.18		70.0	
10034- CAA	IEEE 802.15.1 Bluetooth (PI/4-DQPSK, DH3)	Х	6.24	84.08	20.44	1.88	100.0	± 9.6 %
		Υ	7.24	85.92	20.55		100.0	
		Z	6.85	85.19	20.50		100.0	
10035- CAA	IEEE 802.15.1 Bluetooth (PI/4-DQPSK, DH5)	Х	3.29	76.95	17.63	1.17	100.0	± 9.6 %
		7	3.58	78.09	17.57		100.0	
10000	LEEE COOKE A DILLY AL CO DEDOKE DILLY	Z	3,42	77.43	17.51	5.00	100.0	. 0 0 0/
10036- CAA	IEEE 802.15.1 Bluetooth (8-DPSK, DH1)	X	32.79	106.39	28.91	5.30	70.0	±9.6 %
······································		Υ	55.24	114.58	30.68		70.0	
10007	IEEE 000 45 4 Divistants (0 DDOM DUO)	Z	45.73	111.34 83.28	29.95	1.88	70.0 100.0	± 9.6 %
10037- CAA	IEEE 802.15.1 Bluetooth (8-DPSK, DH3)		5.86		20.13	1.00		± 9.0 %
		Y	6.54	84.66	20.12		100.0	
10038-	IEEE 000 45 4 Divisto att (0 DDCK DUS)	Z X	6.31	84.13 77.59	20.12	1.17	100.0 100.0	± 9.6 %
CAA	IEEE 802.15.1 Bluetooth (8-DPSK, DH5)		3.39		17.96	1.17		± 9.0 %
		Y Z	3.66	78.64	17.87		100.0 100.0	
10020	CDMA2000 (4vBTT_BC4)	X	3.53	78.11	17.85	0.00	150.0	± 9.6 %
10039- CAB	CDMA2000 (1xRTT, RC1)		1.52	69.16	14.18	0.00		± 9.0 %
		Y	1.40 1.46	68.90	13.55		150.0 150.0	
10042- CAB	IS-54 / IS-136 FDD (TDMA/FDM, PI/4- DQPSK, Halfrate)	X	100.00	69.03 114.62	13.83 28.47	7.78	50.0	± 9.6 %
CAB	DQF3A, Halliate)	Y	100.00	114.70	28.14		50.0	
		Z	100.00	113.88	27.92		50.0	
10044- CAA	IS-91/EIA/TIA-553 FDD (FDMA, FM)	X	0.01	121.88	0.68	0.00	150.0	± 9.6 %
		Y	0.00	97.83	1.91		150.0	
		Z	0.01	122.55	0.35		150.0	
10048- CAA	DECT (TDD, TDMA/FDM, GFSK, Full Slot, 24)	X	17.94	92.17	26.06	13.80	25.0	± 9.6 %
		Y	42.19	107.21	29.95		25.0	
		Z	24.74	97.63	27.36		25.0	
10049- CAA	DECT (TDD, TDMA/FDM, GFSK, Double Slot, 12)	X	22.69	96.29	25.94	10.79	40.0	±9.6 %
		Υ	68.20	113.74	30.23		40.0	
		Z	32.65	101.85	27.19		40.0	
10056- CAA	UMTS-TDD (TD-SCDMA, 1.28 Mcps)	X	16.99	92.79	25.84	9.03	50.0	± 9.6 %
		Υ	27.63	101.84	28.34		50.0	
		Z	20.13	95.81	26.57		50.0	
10058- DAC	EDGE-FDD (TDMA, 8PSK, TN 0-1-2-3)	X	9.12	87.95	28.36	6.55	100.0	± 9.6 %
		Υ	8.98	89.45	29.43		100.0	
10059-	IEEE 802.11b WiFi 2.4 GHz (DSSS, 2	Z X	8.90 1.37	88.06 66.39	28.51 16.16	0.61	100.0 110.0	± 9.6 %
CAB	Mbps)	Y	4 20	66.50	46.00		4400	
			1.38	66.59	16.33		110.0	
10060-	IFFE 802 11h WiFi 2 4 GU- (Deec FF	Z X	1.36	66.49	16.23	1 20	110.0	+060/
CAB	IEEE 802.11b WiFi 2.4 GHz (DSSS, 5.5 Mbps)		100.00	128.08	31.98	1.30	110.0	± 9.6 %
		Y	100.00	131.22	33.31		110.0	ļ
		Z	100.00	128.65	32.15		110.0	

10061- CAB	IEEE 802.11b WiFi 2.4 GHz (DSSS, 11 Mbps)	X	9.25	94.71	26.12	2.04	110.0	± 9.6 %
		Υ	9.59	96.73	27.06		110.0	
		Z	10.28	96.95	26.85		110.0	
10062- CAC	IEEE 802.11a/h WiFi 5 GHz (OFDM, 6 Mbps)	Х	4.74	66.85	16.53	0.49	100.0	± 9.6 %
		Υ	4.66	67.04	16.57		100.0	
		Z	4.70	66.90	16.54		100.0	
10063- CAC	IEEE 802.11a/h WiFi 5 GHz (OFDM, 9 Mbps)	Х	4.78	67.00	16.67	0.72	100.0	± 9.6 %
		Υ	4.69	67.19	16.70		100.0	
10001		Z	4.73	67.05	16.68		100.0	
10064- CAC	IEEE 802.11a/h WiFi 5 GHz (OFDM, 12 Mbps)	Х	5.09	67.32	16.93	0.86	100.0	± 9.6 %
		Y	4.97	67.46	16.94		100.0	
40005	1555 000 44 4	Z	5.03	67.35	16.93		100.0	
10065- CAC	IEEE 802.11a/h WiFi 5 GHz (OFDM, 18 Mbps)	Х	4.99	67.34	17.10	1.21	100.0	± 9.6 %
		Υ	4.88	67.46	17.11		100.0	
40000	1555 000 44 11 11 15 15 15 15 15 15 15 15 15 15 15	Z	4.93	67.36	17.10		100.0	
10066- CAC	IEEE 802.11a/h WiFi 5 GHz (OFDM, 24 Mbps)	X	5.05	67.46	17.33	1.46	100.0	± 9.6 %
h		Y	4.92	67.57	17.33		100.0	
		Z	4.98	67.48	17.32		100.0	
10067- CAC	IEEE 802.11a/h WiFi 5 GHz (OFDM, 36 Mbps)	X	5.36	67.67	17.81	2.04	100.0	± 9.6 %
		Y	5.25	67.92	17.88		100.0	
		Z	5.30	67.73	17.82		100.0	
10068- CAC	IEEE 802.11a/h WiFi 5 GHz (OFDM, 48 Mbps)	X	5.48	67.95	18.15	2.55	100.0	± 9.6 %
		Y	5.33	68.04	18.16		100.0	
		Z	5.40	67.94	18.13		100.0	
10069- CAC	IEEE 802.11a/h WiFi 5 GHz (OFDM, 54 Mbps)	Х	5.56	67.94	18.35	2.67	100.0	± 9.6 %
		Y	5.42	68.11	18.40		100.0	
		Z	5.49	67.96	18.34		100.0	
10071- CAB	IEEE 802.11g WiFi 2.4 GHz (DSSS/OFDM, 9 Mbps)	Х	5.16	67.32	17.64	1.99	100.0	± 9.6 %
		Υ	5.07	67.53	17.70		100.0	
		Z	5.11	67.37	17.65		100.0	
10072- CAB	IEEE 802.11g WiFi 2.4 GHz (DSSS/OFDM, 12 Mbps)	Х	5.20	67.83	17.95	2.30	100.0	± 9.6 %
		Υ	5.09	67.99	18.00		100.0	
		Z	5.14	67.86	17.96		100.0	
10073- CAB	IEEE 802.11g WiFi 2.4 GHz (DSSS/OFDM, 18 Mbps)	Х	5.32	68.17	18.37	2.83	100.0	± 9.6 %
		Υ	5.22	68.36	18.44		100.0	
		Z	5.26	68.20	18.38		100.0	
10074- CAB	IEEE 802.11g WiFi 2.4 GHz (DSSS/OFDM, 24 Mbps)	X	5.35	68.22	18.60	3.30	100.0	± 9.6 %
		Υ	5.26	68.43	18.68		100.0	
		Z	5,29	68.25	18.61		100.0	
10075- CAB	IEEE 802.11g WiFi 2.4 GHz (DSSS/OFDM, 36 Mbps)	Х	5.48	68.62	19.07	3.82	90.0	± 9.6 %
		Υ	5.35	68.73	19.11		90.0	
400==		Z	5.40	68.60	19.05		90.0	
10076- CAB	IEEE 802.11g WiFi 2.4 GHz (DSSS/OFDM, 48 Mbps)	Х	5.50	68.45	19.21	4.15	90.0	± 9.6 %
		Y	5.40	68.64	19.31		90.0	
4000		Z	5.44	68.46	19.21	*****	90.0	
10077- CAB	IEEE 802.11g WiFi 2.4 GHz (DSSS/OFDM, 54 Mbps)	X	5.54	68.54	19.31	4.30	90.0	± 9.6 %
		Υ	5,44	68.76	19.43		90.0	
		Z	5.48	68.56	19.32		90.0	

ES3DV3- SN:3347 March 27, 2018

10090- DAC  10097- CAB  10098- CAB  10098- CAB  10099- DAC  10100- CAD  10101- CAD  10102- CAD  10102- CAD  10103- CAD  10103- CAD  10104- CAD  10104- CAD  10105- CAD  10105- CAD  10108- CAD  10108- CAE  10109- CAE  10109- CAE  10109- CAE  10109- CAE  10109- CAE  10109- CAE  10109- CAE  10109- CAE  10109- CAE  10109- CAE  10109- CAE  10109- CAE  10109- CAE  10109- CAE  10109- CAE  10109- CAE  10109- CAE  10109- CAE  10109- CAE  10109- CAE  10109- CAE  10109- CAE  10109- CAE  10109- CAE  10109- CAE  10109- CAE  10109- CAE  10109- CAE  10109- CAE  10109- CAE  10109- CAE  10109- CAE  10109- CAE  10109- CAE  10109- CAE  10109- CAE  10109- CAE  10109- CAE  10109- CAE  10109- CAE  10109- CAE  10109- CAE  10109- CAE  10109- CAE  10109- CAE  10109- CAE  10109- CAE  10109- CAE  10109- CAE  10109- CAE  10109- CAE  10109- CAE  10109- CAE  10109- CAE  10109- CAE  10109- CAE  10109- CAE  10109- CAE  10109- CAE  10109- CAE  10109- CAE  10109- CAE  10109- CAE  10109- CAE  10109- CAE  10109- CAE  10109- CAE  10109- CAE  10109- CAE  10109- CAE  10109- CAE  10109- CAE  10109- CAE  10109- CAE  10109- CAE  10109- CAE  10109- CAE  10109- CAE  10109- CAE  10109- CAE  10109- CAE  10109- CAE  10109- CAE  10109- CAE  10109- CAE  10109- CAE  10109- CAE  10109- CAE  10109- CAE  10109- CAE  10109- CAE  10109- CAE  10109- CAE  10109- CAE  10109- CAE  10109- CAE  10109- CAE  10109- CAE  10109- CAE  10109- CAE  10109- CAE  10109- CAE  10109- CAE  10109- CAE  10109- CAE  10109- CAE  10109- CAE  10109- CAE  10109- CAE  10109- CAE  10109- CAE  10109- CAE  10109- CAE  10109- CAE  10109- CAE  10109- CAE  10109- CAE  10109- CAE  10109- CAE  10109- CAE  10109- CAE  10109- CAE  10109- CAE  10109- CAE  10109- CAE  10109- CAE  10109- CAE  10109- CAE  10109- CAE  10109- CAE  10109- CAE  10109- CAE  10109- CAE  10109- CAE  10109- CAE  10109- CAE  10109- CAE  10109- CAE  10109- CAE  10109- CAE  10109- CAE  10109- CAE  10109- CAE  10109- CAE  10109- CAE  10109- CAE  10109- CAE  10109- CAE  10109- CAE  10109- CAE  10109- CAE  10109- CAE  10109- CAE  10109-	TT, RC3)	Х	0.74	64.32	11.31	0.00	150.0	± 9.6 %
10090-DAC   GPRS-FDD (TDM		Υ	0.70	64.20	10.81		150.0	
10090-DAC   GPRS-FDD (TDM		Z	0.71	64.15	10.92		150.0	
10090- DAC  10097- CAB  10098- CAB  10098- CAB  10099- DAC  10100- CAD  10101- CAD  10102- CAD  MHz, 16-QAM)  10103- CAD  MHz, QPSK)  10104- CAD  10104- CAD  10105- CAD  10105- CAD  10108- CAD  10108- CAD  10108- CAD  10108- CAD  10108- CAD  10108- CAD  10108- CAD  10108- CAD  10108- CAD  10108- CAD  10108- CAD  10108- CAD  10108- CAD  10108- CAD  10109- CAE  MHz, QPSK)  10109- CAE  MHz, QPSK)	DD (TDMA/FDM, PI/4-	x	1.69	62.26	7.32	4.77	80.0	± 9.6 %
10097- CAB  10098- CAB  10098- CAB  10099- DAC  10100- CAD  10101- CAD  10102- CAD  MHz, 16-QAM)  10103- CAD  MHz, QPSK)  10104- CAD  10104- CAD  10105- CAD  10105- CAD  10105- CAD  10108- CAD  10108- CAD  10108- CAD  10108- CAD  10108- CAE  MHz, QPSK)  10108- CAE  MHz, G4-QAM)  10108- CAE  MHz, G4-QAM)  10108- CAE  10109- CAE  MHz, G4-QAM)		Υ	1.49	62.02	6.99		80.0	
10097- CAB  10098- CAB  10098- CAB  10099- DAC  10100- CAD  10101- CAD  10102- CAD  MHz, 16-QAM)  10103- CAD  MHz, QPSK)  10104- CAD  10104- CAD  10105- CAD  10105- CAD  10105- CAD  10108- CAD  10108- CAD  10108- CAD  10108- CAD  10108- CAE  MHz, QPSK)  10108- CAE  MHz, G4-QAM)  10108- CAE  MHz, G4-QAM)  10108- CAE  10109- CAE  MHz, G4-QAM)		Z	1.55	61.83	6.90		80.0	
10097- CAB  10098- CAB  10098- CAB  10099- DAC  10100- LTE-FDD (SC-FE MHz, QPSK)  10101- CAD  10102- CAD  10103- CAD  10103- CAD  10104- CAD  10104- CAD  10105- CAD  10105- CAD  10105- CAD  10108- CAD  10108- CAD  10108- CAD  10108- CAD  10108- CAD  10108- CAD  10108- CAD  10108- CAD  10108- CAD  10108- CAD  10108- CAD  10108- CAD  10108- CAE  10109- CAE  10109- CAE  10109- CAE  10109- CAE  10109- CAE  10109- CAE  10109- CAE  10109- CAE  10109- CAE  10109- CAE  10109- CAE  10109- CAE  10109- CAE  10109- CAE  10109- CAE  10109- CAE  10109- CAE  10109- CAE  10109- CAE  10109- CAE  10109- CAE  10109- CAE  10109- CAE  10109- CAE  10109- CAE  10109- CAE  10109- CAE  10109- CAE  10109- CAE  10109- CAE  10109- CAE  10109- CAE  10110-  LTE-FDD (SC-FI MHz, 16-QAM)	MA, GMSK, TN 0-4)	X	100.00	115.94	28.89	6.56	60.0	± 9.6 %
10098- CAB  10098- CAB  10099- DAC  10100- CAD  LTE-FDD (SC-FE MHz, QPSK)  10101- CAD  LTE-FDD (SC-FE MHz, 16-QAM)  10102- CAD  LTE-FDD (SC-FE MHz, 64-QAM)  10103- CAD  LTE-TDD (SC-FE MHz, QPSK)  10104- CAD  LTE-TDD (SC-FE MHz, 16-QAM)  10105- CAD  LTE-TDD (SC-FE MHz, 16-QAM)  10108- CAD  LTE-FDD (SC-FE MHz, 16-QAM)  10108- CAE  LTE-FDD (SC-FE MHz, QPSK)  10109- CAE  LTE-FDD (SC-FE MHz, QPSK)		Υ	100.00	116.39	28.75		60.0	
10098- CAB  10098- CAB  10099- DAC  10100- CAD  LTE-FDD (SC-FE MHz, QPSK)  10101- CAD  LTE-FDD (SC-FE MHz, 16-QAM)  10102- CAD  LTE-FDD (SC-FE MHz, 64-QAM)  10103- CAD  LTE-TDD (SC-FE MHz, QPSK)  10104- CAD  LTE-TDD (SC-FE MHz, 16-QAM)  10105- CAD  LTE-TDD (SC-FE MHz, 16-QAM)  10108- CAD  LTE-FDD (SC-FE MHz, 16-QAM)  10108- CAE  LTE-FDD (SC-FE MHz, QPSK)  10109- CAE  LTE-FDD (SC-FE MHz, QPSK)		Ζ	100.00	115.35	28.42		60.0	
10099- DAC  10100- CAD  LTE-FDD (SC-FE MHz, QPSK)  10101- CAD  LTE-FDD (SC-FE MHz, 16-QAM)  10102- CAD  LTE-FDD (SC-FE MHz, 64-QAM)  10103- CAD  LTE-TDD (SC-FE MHz, QPSK)  10104- CAD  LTE-TDD (SC-FE MHz, 16-QAM)  10105- CAD  MHz, 16-QAM)  10108- CAD  LTE-FDD (SC-FE MHz, 16-QAM)  10108- CAE  LTE-FDD (SC-FE MHz, QPSK)	DPA)	Х	1.73	66.76	14.97	0.00	150.0	± 9.6 %
10109-DAC  10100-LTE-FDD (SC-FEMHz, QPSK)  10101-LTE-FDD (SC-FEMHz, 16-QAM)  10102-LTE-FDD (SC-FEMHz, 64-QAM)  10103-LTE-TDD (SC-FEMHz, QPSK)  10104-LTE-TDD (SC-FEMHz, 16-QAM)  10105-LTE-TDD (SC-FEMHz, 16-QAM)  10108-LTE-FDD (SC-FEMHz, 16-QAM)  10109-CAEMHz, 16-QAM)  10109-CAEMHz, 16-QAM)		Υ	1.76	67.41	15.16		150.0	
10099- DAC  10100- CAD  LTE-FDD (SC-FE MHz, QPSK)  10101- CAD  LTE-FDD (SC-FE MHz, 16-QAM)  10102- CAD  LTE-FDD (SC-FE MHz, 64-QAM)  10103- CAD  LTE-TDD (SC-FE MHz, QPSK)  10104- CAD  LTE-TDD (SC-FE MHz, 16-QAM)  10105- CAD  MHz, 16-QAM)  10108- CAD  LTE-FDD (SC-FE MHz, 16-QAM)  10108- CAE  LTE-FDD (SC-FE MHz, QPSK)		Z	1.72	67.00	15.02		150.0	
10100- LTE-FDD (SC-FE MHz, QPSK)  10101- LTE-FDD (SC-FE MHz, 16-QAM)  10102- LTE-FDD (SC-FE MHz, 64-QAM)  10103- LTE-TDD (SC-FE MHz, QPSK)  10104- LTE-TDD (SC-FE MHz, 16-QAM)  10105- LTE-TDD (SC-FE MHz, 16-QAM)  10108- LTE-FDD (SC-FE MHz, 64-QAM)  10108- LTE-FDD (SC-FE MHz, 16-QAM)  10109- LTE-FDD (SC-FE MHz, QPSK)	UPA, Subtest 2)	Х	1.69	66.71	14.93	0.00	150.0	± 9.6 %
10100- CAD LTE-FDD (SC-FE MHz, QPSK)  10101- CAD MHz, 16-QAM)  10102- CAD MHz, 64-QAM)  10103- CAD MHz, 64-QAM)  10104- CAD LTE-TDD (SC-FE MHz, QPSK)  10104- CAD MHz, 16-QAM)  10105- CAD MHz, 64-QAM)  10108- CAE MHz, QPSK)  10109- CAE MHz, 16-QAM)  10109- CAE MHz, 16-QAM)		<u>Y</u>	1.72	67.36	15.13		150.0	
10100- CAD LTE-FDD (SC-FE MHz, QPSK)  10101- CAD MHz, 16-QAM)  10102- CAD MHz, 64-QAM)  10103- CAD MHz, 64-QAM)  10104- CAD LTE-TDD (SC-FE MHz, QPSK)  10104- CAD MHz, 16-QAM)  10105- CAD MHz, 64-QAM)  10108- CAE MHz, QPSK)  10109- CAE MHz, 16-QAM)  10109- CAE MHz, 16-QAM)	III ADOLO TO LA IN	Z	1.69	66.94	14.98		150.0	+0.00/
10101- LTE-FDD (SC-FE CAD MHz, 16-QAM)  10102- LTE-FDD (SC-FE CAD MHz, 64-QAM)  10103- LTE-TDD (SC-FE CAD MHz, QPSK)  10104- LTE-TDD (SC-FE CAD MHz, 16-QAM)  10105- LTE-TDD (SC-FE CAD MHz, 16-QAM)  10108- LTE-FDD (SC-FE CAD MHz, 64-QAM)  10109- LTE-FDD (SC-FE MHz, QPSK)	MA, 8PSK, TN 0-4)	X	21.17	106.37	36.62	9.56	60.0	± 9.6 %
10101- LTE-FDD (SC-FE CAD MHz, 16-QAM)  10102- LTE-FDD (SC-FE CAD MHz, 64-QAM)  10103- LTE-TDD (SC-FE CAD MHz, QPSK)  10104- LTE-TDD (SC-FE CAD MHz, 16-QAM)  10105- LTE-TDD (SC-FE CAD MHz, 16-QAM)  10108- LTE-FDD (SC-FE CAD MHz, 64-QAM)  10109- LTE-FDD (SC-FE MHz, QPSK)		Y	31.53	119.75	41.66		60.0	
10101- LTE-FDD (SC-FE CAD MHz, 16-QAM)  10102- LTE-FDD (SC-FE CAD MHz, 64-QAM)  10103- LTE-TDD (SC-FE CAD MHz, QPSK)  10104- LTE-TDD (SC-FE CAD MHz, 16-QAM)  10105- LTE-TDD (SC-FE CAD MHz, 16-QAM)  10108- LTE-FDD (SC-FE CAD MHz, 64-QAM)  10109- LTE-FDD (SC-FE MHz, QPSK)		Z	22.53	108.88	37.59	0.00	60.0	±9.6%
CAD MHz, 16-QAM)  10102- LTE-FDD (SC-FE MHz, 64-QAM)  10103- LTE-TDD (SC-FE MHz, QPSK)  10104- LTE-TDD (SC-FE MHz, 16-QAM)  10105- LTE-TDD (SC-FE MHz, 64-QAM)  10108- LTE-FDD (SC-FE MHz, QPSK)  10109- LTE-FDD (SC-FE MHz, QPSK)  10109- LTE-FDD (SC-FE MHz, QPSK)	DMA, 100% RB, 20	X	3.02	69.66	16.13	0.00	150.0	± 9.6 %
10102- CAD MHz, 16-QAM)  10102- CAD MHz, 64-QAM)  10103- CAD MHz, QPSK)  10104- CAD MHz, QPSK)  10105- CAD MHz, 16-QAM)  10105- CAD MHz, 64-QAM)  10108- CAE MHz, QPSK)  10109- CAE MHz, QPSK)  10109- CAE MHz, 16-QAM)	****	Y	2.98	69.86	16.33	i	150.0	
CAD MHz, 16-QAM)  10102- LTE-FDD (SC-FE MHz, 64-QAM)  10103- LTE-TDD (SC-FE MHz, QPSK)  10104- LTE-TDD (SC-FE MHz, 16-QAM)  10105- LTE-TDD (SC-FE MHz, 64-QAM)  10108- LTE-FDD (SC-FE MHz, QPSK)  10109- LTE-FDD (SC-FE MHz, QPSK)  10109- LTE-FDD (SC-FE MHz, QPSK)		Z	2.99	69.71	16.19	0.00	150.0	1000
10103- LTE-TDD (SC-FI MHz, QPSK)  10104- LTE-TDD (SC-FI MHz, 16-QAM)  10105- LTE-TDD (SC-FI MHz, 64-QAM)  10108- LTE-FDD (SC-FI MHz, QPSK)  10109- LTE-FDD (SC-FI MHz, QPSK)  10109- LTE-FDD (SC-FI MHz, QPSK)	DMA, 100% RB, 20	X	3.20	67.30	15.63	0.00	150.0	± 9.6 %
10103- CAD MHz, 64-QAM)  10103- CAD MHz, QPSK)  10104- CAD LTE-TDD (SC-FI MHz, 16-QAM)  10105- CAD MHz, 64-QAM)  10108- CAE MHz, QPSK)  10109- CAE MHz, 16-QAM)  10110- LTE-FDD (SC-FI MHz, QPSK)		Υ	3.15	67.42	15.72		150.0	
10103- LTE-TDD (SC-FI MHz, QPSK)  10104- LTE-TDD (SC-FI MHz, 16-QAM)  10105- LTE-TDD (SC-FI MHz, 64-QAM)  10108- LTE-FDD (SC-FI MHz, QPSK)  10109- LTE-FDD (SC-FI MHz, QPSK)  10109- LTE-FDD (SC-FI MHz, QPSK)		Z	3.17	67.31	15.65		150.0	
10104- LTE-TDD (SC-FI MHz, 16-QAM)  10105- LTE-TDD (SC-FI MHz, 64-QAM)  10108- LTE-FDD (SC-FI MHz, QPSK)  10109- LTE-FDD (SC-FI MHz, QPSK)  10109- LTE-FDD (SC-FI MHz, 16-QAM)	DMA, 100% RB, 20	Х	3.31	67.28	15.74	0.00	150.0	± 9.6 %
10104- LTE-TDD (SC-FI MHz, 16-QAM)  10105- LTE-TDD (SC-FI MHz, 64-QAM)  10108- LTE-FDD (SC-FI MHz, QPSK)  10109- LTE-FDD (SC-FI MHz, QPSK)  10109- LTE-FDD (SC-FI MHz, 16-QAM)		Y	3.26	67.39	15,81		150.0	
10104- LTE-TDD (SC-FI MHz, 16-QAM)  10105- LTE-TDD (SC-FI MHz, 64-QAM)  10108- LTE-FDD (SC-FI MHz, QPSK)  10109- LTE-FDD (SC-FI MHz, QPSK)  10109- LTE-FDD (SC-FI MHz, 16-QAM)		Z	3.27	67.30	15.76		150.0	
10105- LTE-TDD (SC-FI MHz, 64-QAM)  10108- LTE-FDD (SC-FI MHz, QPSK)  10109- LTE-FDD (SC-FI MHz, 16-QAM)  10110- LTE-FDD (SC-FI MHz, 16-QAM)	DMA, 100% RB, 20	Х	8.39	78.42	21.27	3.98	65.0	±9.6 %
10105- LTE-TDD (SC-FI MHz, 64-QAM)  10108- LTE-FDD (SC-FI MHz, QPSK)  10109- LTE-FDD (SC-FI MHz, 16-QAM)  10110- LTE-FDD (SC-FI MHz, 16-QAM)		Υ	8.55	79.75	21.92		65.0	
10105- LTE-TDD (SC-FI MHz, 64-QAM)  10108- LTE-FDD (SC-FI MHz, QPSK)  10109- LTE-FDD (SC-FI MHz, 16-QAM)  10110- LTE-FDD (SC-FI MHz, 16-QAM)		Z	8.43	78.92	21.50		65.0	
10108- LTE-FDD (SC-FI MHz, QPSK)  10109- LTE-FDD (SC-FI MHz, 16-QAM)  10110- LTE-FDD (SC-FI MHz, 16-QAM)	DMA, 100% RB, 20	Х	8.28	76.92	21.52	3.98	65.0	± 9.6 %
10108- LTE-FDD (SC-FI MHz, QPSK)  10109- LTE-FDD (SC-FI MHz, 16-QAM)  10110- LTE-FDD (SC-FI MHz, 16-QAM)		Y	8.11	77.48	21.85		65.0	
10108- LTE-FDD (SC-FI MHz, QPSK)  10109- LTE-FDD (SC-FI MHz, 16-QAM)  10110- LTE-FDD (SC-FI MHz, 16-QAM)		Z	8.18	77.09	21.61		65.0	
10109- LTE-FDD (SC-FI MHz, 16-QAM)  10110- LTE-FDD (SC-FI MHz, 16-QAM)	DMA, 100% RB, 20	X	7.63	75.31	21.13	3.98	65.0	± 9.6 %
10109- LTE-FDD (SC-FI MHz, 16-QAM)  10110- LTE-FDD (SC-FI MHz, 16-QAM)		Υ	7.72	76.48	21.73		65.0	
10109- LTE-FDD (SC-FI MHz, 16-QAM)  10110- LTE-FDD (SC-FI MHz, 16-QAM)		Z	7.57	75.55	21.26		65.0	
CAE MHz, 16-QAM)  10110- LTE-FDD (SC-F	DMA, 100% RB, 10	Х	2.65	68.92	15.95	0.00	150.0	± 9.6 %
CAE MHz, 16-QAM)  10110- LTE-FDD (SC-F		Y	2.59	69.14	16.15		150.0	<u> </u>
CAE MHz, 16-QAM)  10110- LTE-FDD (SC-F		Z	2.61	68.99	16.01		150.0	1000
	DMA, 100% RB, 10	X	2.86	67.08	15.50	0.00	150.0	± 9.6 %
		Υ	2.80	67.24	15.55	1	150.0	ļ
CAE QPSK)	FDMA, 100% RB, 5 MHz,	Z X	2.82 2.15	67.11 67.97	15.51 15.52	0.00	150.0 150.0	± 9.6 %
		,	2.00	60.07	45.60		150.0	
		Y	2.09	68.27	15.68 15.56		150.0	
40444   ITE CDD (00 E	DMA 1000/ DD # MU-	<u>Z</u>	2.11	68.06 67.60	15.65	0.00	150.0	± 9.6 %
10111- LTE-FDD (SC-F CAE 16-QAM)	FDMA, 100% RB, 5 MHz,					0.00		1 3.0 /0
		Y	2.49	67.90 67.74	15.64 15.66		150.0 150.0	<u> </u>

10112- CAE	LTE-FDD (SC-FDMA, 100% RB, 10 MHz, 64-QAM)	X	2.98	67.08	15.57	0.00	150.0	± 9.6 %
		Y	2.92	67.27	15.62		150.0	
	***************************************	Ż	2.94	67.13	15.58		150.0	
10113- CAE	LTE-FDD (SC-FDMA, 100% RB, 5 MHz, 64-QAM)	X	2.70	67.76	15.81	0.00	150.0	± 9.6 %
		Y	2.63	68.07	15.78		150.0	
		Z	2.66	67.92	15.82		150.0	
10114- CAC	IEEE 802.11n (HT Greenfield, 13.5 Mbps, BPSK)	Х	5.13	67.22	16.34	0.00	150.0	± 9.6 %
		Y	5.06	67.35	16.39		150.0	
		Z	5.10	67.28	16.37		150.0	
10115- CAC	IEEE 802.11n (HT Greenfield, 81 Mbps, 16-QAM)	Х	5.46	67.47	16.48	0.00	150.0	± 9.6 %
***************************************		Υ	5.32	67.42	16.43		150.0	
40440		Ζ	5.39	67.43	16.46		150.0	
10116- CAC	IEEE 802.11n (HT Greenfield, 135 Mbps, 64-QAM)	X	5.25	67.46	16.39	0.00	150.0	± 9.6 %
		Y	5.15	67.53	16.41		150.0	
40447	1555 000 44 (0.555)	Z	5,20	67.47	16.40		150.0	
10117- CAC	IEEE 802.11n (HT Mixed, 13.5 Mbps, BPSK)	X	5.10	67.11	16.30	0.00	150.0	± 9.6 %
		Υ	5.03	67.22	16.34		150.0	
40440	1	Ζ	5.06	67.11	16.31		150.0	
10118- CAC	IEEE 802.11n (HT Mixed, 81 Mbps, 16-QAM)	X	5.56	67.71	16.61	0.00	150.0	± 9.6 %
		Y	5.40	67.63	16.55		150.0	
40440		Z	5.48	67.67	16.59		150.0	
10119- CAC	IEEE 802.11π (HT Mixed, 135 Mbps, 64- QAM)	X	5.22	67.39	16.37	0.00	150.0	± 9.6 %
		Υ	5.13	67.49	16.40		150.0	
		Z	5.18	67.42	16.38		150.0	
10140- CAD	LTE-FDD (SC-FDMA, 100% RB, 15 MHz, 16-QAM)	Х	3.35	67.28	15.66	0.00	150.0	± 9.6 %
		Υ	3.29	67.41	15.73		150.0	
		Z	3.31	67.30	15.68		150.0	
10141- CAD	LTE-FDD (SC-FDMA, 100% RB, 15 MHz, 64-QAM)	Х	3.47	67.38	15.84	0.00	150,0	±9.6%
		Υ	3.41	67.52	15.90		150.0	
		Z	3.43	67.42	15.86		150.0	
10142- CAD	LTE-FDD (SC-FDMA, 100% RB, 3 MHz, QPSK)	Х	1.91	67.75	15.10	0.00	150.0	± 9.6 %
		Υ	1.84	68.07	15.11		150.0	
		Z	1.87	67.86	15.08		150.0	
10143- CAD	LTE-FDD (SC-FDMA, 100% RB, 3 MHz, 16-QAM)	X	2.37	68.04	15.25	0.00	150.0	± 9.6 %
		Υ	2.29	68.28	15.02		150.0	
		Z	2.33	68.17	15.16		150.0	
10144- CAD	LTE-FDD (SC-FDMA, 100% RB, 3 MHz, 64-QAM)	Х	2.20	66.14	13.84	0.00	150.0	± 9.6 %
,		Y	2.08	66.17	13.48		150.0	
10112		Z	2.13	66.11	13.65		150.0	
10145- CAE	LTE-FDD (SC-FDMA, 100% RB, 1.4 MHz, QPSK)	X	1.17	64.40	11.32	0.00	150.0	± 9.6 %
		Y	0.99	63.23	9.93		150.0	
10146-	LTE-FDD (SC-FDMA, 100% RB, 1.4	X	1.08 2.07	63.80 66.79	10.61 12.08	0.00	150.0 150.0	± 9.6 %
CAE	MHz, 16-QAM)	<del>  ,  </del>	474	05.40	40.50	ļ	450.0	
***************************************		Y	1.74	65.46	10.58		150.0	
40447	LTE EDD (OC EDMA 4000/ DD 4.4	Z	1.93	66.25	11.43	0.00	150.0	1000
10147- CAE	LTE-FDD (SC-FDMA, 100% RB, 1.4 MHz, 64-QAM)	Х	2.41	68.68	13.11	0.00	150.0	± 9.6 %
		Υ	2.02	67.13	11.50		150.0	
		Z	2.26	68.13	12.45		150.0	L

ES3DV3- SN:3347 March 27, 2018

10149- CAD	LTE-FDD (SC-FDMA, 50% RB, 20 MHz, 16-QAM)	Х	2.87	67.13	15.54	0.00	150.0	± 9.6 %
		Υ	2.81	67.29	15.59		150.0	
		ż	2.83	67.17	15.55		150.0	
10150- CAD	LTE-FDD (SC-FDMA, 50% RB, 20 MHz, 64-QAM)	X	2.99	67.13	15.61	0.00	150.0	± 9.6 %
		Υ	2.93	67.31	15.66		150.0	
		Ζ	2,95	67.18	15.62		150.0	
10151- CAD	LTE-TDD (SC-FDMA, 50% RB, 20 MHz, QPSK)	Х	9.21	81.33	22.45	3.98	65.0	± 9.6 %
		Υ	9.55	83.12	23.24		65.0	
		Z	9.38	82.15	22.79		65.0	
10152- CAD	LTE-TDD (SC-FDMA, 50% RB, 20 MHz, 16-QAM)	Х	7.89	77.12	21.32	3.98	65.0	± 9.6 %
		Υ	7.75	77.78	21.62		65.0	
		Ζ	7.80	77.32	21.39		65.0	
10153- CAD	LTE-TDD (SC-FDMA, 50% RB, 20 MHz, 64-QAM)	X	8.33	78.05	22.06	3.98	65.0	± 9.6 %
		Υ	8.20	78.76	22.36		65.0	
		Z	8.27	78.34	22.17		65.0	
10154- CAE	LTE-FDD (SC-FDMA, 50% RB, 10 MHz, QPSK)	Х	2.19	68.34	15.77	0.00	150.0	± 9.6 %
		Υ	2.13	68.58	15.88		150.0	
		Ζ	2.15	68.43	15.80		150.0	
10155- CAE	LTE-FDD (SC-FDMA, 50% RB, 10 MHz, 16-QAM)	X	2.54	67.61	15.66	0.00	150,0	± 9.6 %
		Υ	2.49	67.93	15.66		150.0	
		Ζ	2.51	67.76	15.67		150.0	
10156- CAE	LTE-FDD (SC-FDMA, 50% RB, 5 MHz, QPSK)	X	1.75	67.70	14.83	0.00	150.0	± 9.6 %
		Υ	1.67	67.86	14.67		150.0	
		Z	1.70	67.75	14.73		150.0	
10157- CAE	LTE-FDD (SC-FDMA, 50% RB, 5 MHz, 16-QAM)	Х	2.01	66.49	13.77	0.00	150.0	± 9.6 %
		Υ	1.89	66.41	13.28		150.0	
		Z	1.95	66.44	13.53		150.0	
10158- CAE	LTE-FDD (SC-FDMA, 50% RB, 10 MHz, 64-QAM)	Х	2.70	67.82	15.85	0.00	150.0	± 9.6 %
		Υ	2.64	68.13	15.83		150.0	
		Ζ	2.67	67.98	15.86		150.0	
10159- CAE	LTE-FDD (SC-FDMA, 50% RB, 5 MHz, 64-QAM)	X	2.11	66.90	14.04	0.00	150.0	± 9.6 %
		Υ	1.98	66.74	13.50		150.0	
		Ζ	2.04	66.83	13.79		150.0	<u> </u>
10160- CAD	LTE-FDD (SC-FDMA, 50% RB, 15 MHz, QPSK)	Х	2.69	68.21	15.87	0.00	150.0	± 9.6 %
		Υ	2.64	68.50	16.02		150.0	
		Z	2.66	68.34	15.93		150.0	
10161- CAD	LTE-FDD (SC-FDMA, 50% RB, 15 MHz, 16-QAM)	X	2.88	67.04	15.53	0.00	150.0	± 9.6 %
		Υ	2.82	67.25	15.56		150.0	
		Z	2.84	67.11	15.53		150.0	
10162- CAD	LTE-FDD (SC-FDMA, 50% RB, 15 MHz, 64-QAM)	X	2.99	67.17	15.64	0.00	150.0	± 9.6 %
		Y	2.93	67.43	15.68		150.0	
10166-	LTE-FDD (SC-FDMA, 50% RB, 1.4 MHz,	Z X	2.96 3.67	67.27 69.76	15.66 19.07	3.01	150.0 150.0	± 9.6 %
CAE	QPSK)			1	ļ			
		Υ	3.59	70.61	19.72		150.0	
		Z	3.64	70.17	19.36		150.0	
10167- CAE	LTE-FDD (SC-FDMA, 50% RB, 1.4 MHz, 16-QAM)	Х	4.60	72.78	19.56	3.01	150.0	±9.6%
		Υ	4.59	74.59	20.58		150.0	
		Z	4.60	73.54	19.97		150.0	1

10168- CAE	LTE-FDD (SC-FDMA, 50% RB, 1.4 MHz, 64-QAM)	Х	5.10	75.00	20.86	3.01	150.0	± 9.6 %
		Υ	5.17	77.15	22.00		150.0	
		Z	5.18	76.08	21.41		150.0	<b>-</b>
10169- CAD	LTE-FDD (SC-FDMA, 1 RB, 20 MHz, QPSK)	X	3.14	69.82	19.09	3.01	150.0	± 9.6 %
		Υ	2,99	70.11	19.57		150.0	
		Z	3.08	69.99	19.30		150.0	
10170- CAD	LTE-FDD (SC-FDMA, 1 RB, 20 MHz, 16-QAM)	Х	4.48	76.11	21.47	3.01	150.0	± 9.6 %
		Υ	4.42	77.92	22.61		150.0	
10171-	LTE EDD (OG EDMA ( DD GO)	Z	4.51	77.09	22.03		150.0	
AAD	LTE-FDD (SC-FDMA, 1 RB, 20 MHz, 64-QAM)	X	3.64	71.74	18.65	3.01	150.0	±9.6 %
		Y	3.56	73.31	19.70		150.0	
10172	LTE TDD (CC TDMA 4 DD CO MIL)	Z	3.59	72.29	19.01		150.0	
10172- CAD	LTE-TDD (SC-FDMA, 1 RB, 20 MHz, QPSK)	Х	21.10	104.74	32.18	6.02	65.0	± 9.6 %
		Υ	44.31	124.23	38.59		65.0	
10173-	LTE TOD (CO EDMA 4 DD CO	Z	24.87	109.58	33.89		65.0	
CAD	LTE-TDD (SC-FDMA, 1 RB, 20 MHz, 16-QAM)	X	37.36	109.91	31.76	6.02	65.0	± 9.6 %
		Υ	100.00	131.53	37.83		65.0	
10174-	LTE TDD (CO FDMA 4 DD CO FV)	Z	66,45	121.49	34.95		65.0	
CAD	LTE-TDD (SC-FDMA, 1 RB, 20 MHz, 64-QAM)	Х	28.71	103.81	29.50	6.02	65.0	± 9.6 %
		Υ	93.12	128.22	36.43		65.0	
10175	LTE EDD (OO EDMA 4 DE 400M)	Z	36.57	109.34	31.20		65.0	
10175- CAE	LTE-FDD (SC-FDMA, 1 RB, 10 MHz, QPSK)	Х	3.10	69.50	18.83	3.01	150.0	±9.6 %
		Υ	2.96	69.84	19.35		150.0	
		Ζ	3.04	69.66	19.04		150.0	
10176- CAE	LTE-FDD (SC-FDMA, 1 RB, 10 MHz, 16-QAM)	X	4.49	76.13	21.48	3.01	150.0	± 9.6 %
***************************************		Υ	4.43	77.95	22.63	ļ	150.0	
		Z	4.52	77.11	22.04		150.0	
10177- CAG	LTE-FDD (SC-FDMA, 1 RB, 5 MHz, QPSK)	X	3.13	69.65	18.93	3.01	150.0	± 9.6 %
		Υ	2.98	69.97	19.42		150.0	
		Ζ	3.07	69.81	19.14		150.0	
10178- CAE	LTE-FDD (SC-FDMA, 1 RB, 5 MHz, 16-QAM)	Х	4.43	75.88	21.35	3.01	150.0	± 9.6 %
		Υ	4.39	77.75	22.52		150.0	
		Z	4.47	76.86	21.91		150.0	
10179- CAE	LTE-FDD (SC-FDMA, 1 RB, 10 MHz, 64-QAM)	Х	4.01	73.75	19.90	3.01	150.0	± 9.6 %
		Y	3.96	75.54	21.04		150.0	
40400	LTE EDD (OO EDLA)	Z	4.01	74.52	20.37		150.0	*****
10180- CAE	LTE-FDD (SC-FDMA, 1 RB, 5 MHz, 64-QAM)	X	3.63	71.66	18.60	3.01	150.0	± 9.6 %
		Υ	3.55	73.25	19.66		150.0	
40464	1.75 FDD (00 FD)	Ζ	3.59	72.21	18.96		150.0	
10181- CAD	LTE-FDD (SC-FDMA, 1 RB, 15 MHz, QPSK)	X	3.13	69.64	18.92	3.01	150.0	± 9.6 %
		Υ	2.98	69.95	19.42		150.0	
10182- CAD	LTE-FDD (SC-FDMA, 1 RB, 15 MHz,	Z X	3.06 4.42	69.80 75.86	19.13 21.34	3.01	150.0 150.0	± 9.6 %
UAD	16-QAM)		4.00	77 70	00.51		4=0 -	
		Y	4.38	77.72	22.51		150.0	
10183-	LTE-FDD (SC-FDMA, 1 RB, 15 MHz,	Z	4.46	76.83	21.90	0.04	150.0	1000
AAC	64-QAM)	X	3.62	71.63	18.59	3.01	150.0	± 9.6 %
		Y	3.55	73.22	19.65		150.0	
		Z	3.58	72.19	18.94		150.0	

10184-	LTE-FDD (SC-FDMA, 1 RB, 3 MHz,	Х	3,14	69.68	18.95	3.01	150.0	± 9.6 %
CAD	QPSK)			00.00	46.41		450.0	
		Υ	2.99	69.99	19.44		150.0	
		Z	3.07	69.84	19.16		150.0	
10185- CAD	LTE-FDD (SC-FDMA, 1 RB, 3 MHz, 16-QAM)	×	4.45	75.93	21.38	3.01	150.0	± 9.6 %
•		Υ	4.40	77.80	22.55		150.0	
		Ζ	4.48	76.92	21.94		150.0	
10186- AAD	LTE-FDD (SC-FDMA, 1 RB, 3 MHz, 64-QAM)	Х	3.64	71.70	18.62	3.01	150.0	± 9.6 %
		Υ	3.56	73.30	19.69		150.0	
		Z	3.60	72.26	18.98		150.0	
10187- CAE	LTE-FDD (SC-FDMA, 1 RB, 1.4 MHz, QPSK)	Х	3,15	69.73	19.01	3.01	150.0	± 9.6 %
		Υ	3.00	70.06	19.51		150.0	
		Z	3.08	69.90	19.22		150.0	
10188- CAE	LTE-FDD (SC-FDMA, 1 RB, 1.4 MHz, 16-QAM)	Х	4.60	76.65	21.77	3.01	150.0	± 9.6 %
		Υ	4.55	78.49	22.93		150.0	
		Z	4.65	77.69	22.36		150.0	
10189- AAE	LTE-FDD (SC-FDMA, 1 RB, 1.4 MHz, 64-QAM)	X	3.72	72.15	18.90	3.01	150.0	± 9.6 %
		Υ	3.65	73.76	19.97		150.0	
		Z	3.69	72.74	19.28	***************************************	150.0	
10193- CAC	IEEE 802.11n (HT Greenfield, 6.5 Mbps, BPSK)	Х	4.52	66.58	16.02	0.00	150.0	± 9.6 %
		Υ	4.45	66.79	16.05		150.0	
		Z	4.48	66.63	16.03		150.0	
10194- CAC	IEEE 802.11n (HT Greenfield, 39 Mbps, 16-QAM)	X	4.70	66,91	16.15	0.00	150.0	± 9.6 %
0/10	10 Q/ ((/))	Υ	4.60	67.08	16.18		150.0	
		Ż	4.65	66.95	16.16		150.0	
10195- CAC	IEEE 802.11n (HT Greenfield, 65 Mbps, 64-QAM)	X	4.74	66.94	16.17	0.00	150.0	± 9.6 %
0.70	0+Q/(W)	Y	4.65	67.11	16.20		150.0	
		Z	4.69	66.98	16.18		150.0	
10196- CAC	IEEE 802.11n (HT Mixed, 6.5 Mbps, BPSK)	X	4.53	66.65	16.05	0.00	150.0	±9.6 %
0,10	Di City	Y	4.44	66.83	16.06	***************************************	150.0	
		Ż	4.48	66.69	16.05		150.0	
10197- CAC	IEEE 802.11n (HT Mixed, 39 Mbps, 16-QAM)	X	4.72	66.93	16.16	0.00	150.0	± 9.6 %
0, 10	33 11.7	Υ	4.62	67.10	16.19		150.0	
		Z	4.66	66.97	16.17		150.0	
10198- CAC	IEEE 802.11n (HT Mixed, 65 Mbps, 64-QAM)	X	4.75	66,96	16.18	0.00	150.0	±9.6 %
		Υ	4.64	67.13	16.21		150.0	
		Z	4.69	67.00	16.19		150.0	
10219- CAC	IEEE 802.11n (HT Mixed, 7.2 Mbps, BPSK)	X	4.48	66.66	16.00	0.00	150.0	± 9.6 %
		Y	4.39	66.84	16.01		150.0	
		Ż	4.43	66.70	16.00		150.0	
10220- CAC	IEEE 802.11n (HT Mixed, 43.3 Mbps, 16-QAM)	X	4.71	66.91	16.16	0.00	150.0	±9.6 %
,-		Y	4.61	67.06	16.18	1	150.0	
		Z	4.66	66.94	16.16		150.0	
10221- CAC	IEEE 802.11n (HT Mixed, 72.2 Mbps, 64-QAM)	X	4.76	66.89	16.17	0.00	150.0	± 9.6 %
		Y	4.65	67.06	16.20		150.0	
		Ż	4.70	66.93	16.18		150.0	
10222- CAC	IEEE 802.11n (HT Mixed, 15 Mbps, BPSK)	X	5.08	67.11	16.29	0.00	150.0	± 9.6 %
		Y	5.00	67.21	16.33		150.0	
	3		, 0.00	~			,	

10223- CAC	IEEE 802.11n (HT Mixed, 90 Mbps, 16-QAM)	Х	5.40	67.34	16.44	0.00	150.0	± 9.6 %
		Υ	5.30	67.47	16,48		150.0	
		Z	5.35	67.37	16.45		150.0	
10224- CAC	IEEE 802.11n (HT Mixed, 150 Mbps, 64-QAM)	Х	5.12	67.22	16.27	0.00	150.0	± 9.6 %
		Υ	5.04	67.32	16.31		150.0	
		Z	5.08	67.23	16.28		150.0	
10225- CAB	UMTS-FDD (HSPA+)	Х	2.77	65.87	15.07	0.00	150.0	± 9.6 %
		Υ	2.71	66.11	14.95		150.0	
10000		Z	2.73	65.95	15.01		150.0	
10226- CAA	LTE-TDD (SC-FDMA, 1 RB, 1.4 MHz, 16-QAM)	Х	40.90	111.69	32.33	6.02	65.0	±9.6 %
		Υ	100.00	131.74	37.97		65.0	
40007		Z	76.08	124.13	35.71		65.0	
10227- CAA	LTE-TDD (SC-FDMA, 1 RB, 1.4 MHz, 64-QAM)	X	32.04	105.79	30.14	6.02	65.0	±9.6%
		Y	100.00	129.20	36.63		65.0	
40000	LITT TOD (OO =====	Z	56,03	116.66	33,17		65.0	
10228- CAA	LTE-TDD (SC-FDMA, 1 RB, 1.4 MHz, QPSK)	Х	32.49	113.40	34.73	6.02	65.0	± 9.6 %
		Υ	63.93	131.79	40.55		65.0	
4000-		Z	42.68	120.45	36.94		65.0	
10229- CAB	LTE-TDD (SC-FDMA, 1 RB, 3 MHz, 16-QAM)	Х	37.48	109.96	31.78	6.02	65.0	± 9.6 %
		Υ	100.00	131.51	37.84	***************************************	65.0	
		Z	66.68	121.54	34.97	***************************************	65.0	
10230- CAB	LTE-TDD (SC-FDMA, 1 RB, 3 MHz, 64-QAM)	Х	29.78	104.42	29.68	6.02	65.0	± 9.6 %
		Υ	100.00	129.07	36.54		65.0	
		Ζ	50.21	114.61	32.57	***	65.0	***************************************
10231- CAB	LTE-TDD (SC-FDMA, 1 RB, 3 MHz, QPSK)	Х	30.12	111.79	34.20	6.02	65.0	± 9.6 %
		Υ	57.30	129.38	39.87		65.0	
		Z	38.78	118.39	36.30		65.0	
10232- CAD	LTE-TDD (SC-FDMA, 1 RB, 5 MHz, 16-QAM)	Х	37.48	109.97	31.78	6.02	65.0	± 9.6 %
W-7/		Υ	100.00	131.53	37.84		65.0	
		Ζ	66.72	121.56	34.98		65.0	
10233- CAD	LTE-TDD (SC-FDMA, 1 RB, 5 MHz, 64-QAM)	Х	29.77	104.42	29.68	6.02	65.0	± 9.6 %
		Υ	100.00	129.09	36.55		65.0	
		Ζ	50.19	114.62	32.57		65.0	
10234- CAD	LTE-TDD (SC-FDMA, 1 RB, 5 MHz, QPSK)	Х	28.05	110.17	33.63	6.02	65.0	± 9.6 %
		Υ	51.99	127.09	39.16		65.0	
		Z	35.54	116.41	35.65		65.0	
10235- CAD	LTE-TDD (SC-FDMA, 1 RB, 10 MHz, 16-QAM)	Х	37.64	110.05	31.80	6.02	65.0	± 9.6 %
		Υ	100.00	131.54	37.84		65.0	
		Z	67.18	121.70	35.01		65.0	
10236- CAD	LTE-TDD (SC-FDMA, 1 RB, 10 MHz, 64-QAM)	Х	30.09	104.58	29,72	6.02	65.0	±9.6 %
		Υ	100.00	129.03	36.52		65.0	
		Z	50.96	114.84	32.62		65.0	
10237- CAD	LTE-TDD (SC-FDMA, 1 RB, 10 MHz, QPSK)	Х	30.42	112.00	34.26	6.02	65.0	± 9.6 %
		Υ	58.39	129.80	39.98		65.0	
		Z	39.25	118.66	36.38		65.0	
10238- CAD	LTE-TDD (SC-FDMA, 1 RB, 15 MHz, 16-QAM)	Х	37.48	109.98	31.78	6.02	65.0	± 9.6 %
CAD		Υ	100.00	131.54	37.84		65.0	

10239- CAD	LTE-TDD (SC-FDMA, 1 RB, 15 MHz, 64-QAM)	Х	29.75	104.43	29.68	6.02	65.0	± 9.6 %
0/10	0.7 (2,111)	Y	100.00	129.11	36.55		65.0	
		Z	50.17	114.63	32.57		65.0	
10240- CAD	LTE-TDD (SC-FDMA, 1 RB, 15 MHz, QPSK)	X	30.30	111.94	34.24	6.02	65.0	± 9.6 %
		Υ	58.14	129.72	39.96		65.0	
		Z	39.09	118.59	36.36		65.0	
10241- CAA	LTE-TDD (SC-FDMA, 50% RB, 1.4 MHz, 16-QAM)	Х	11.80	86.80	27.35	6.98	65.0	± 9.6 %
		Y	13.67	92.53	29.81		65.0	
		Z	12.27	88.56	28.08		65.0	
10242- CAA	LTE-TDD (SC-FDMA, 50% RB, 1.4 MHz, 64-QAM)	Х	10.15	83.59	26.03	6.98	65.0	± 9.6 %
		Y	12.26	90.20	28.90		65.0	
		Z	10.49	85.23	26.75	0.00	65.0	1000
10243- CAA	LTE-TDD (SC-FDMA, 50% RB, 1.4 MHz, QPSK)	X	8.15	80.45	25.67	6.98	65.0	± 9.6 %
.,,		Y	9.07	85.16	28.03		65.0	
		Z	8.20	81.43	26.18	~ ~~	65.0	1000
10244- CAB	LTE-TDD (SC-FDMA, 50% RB, 3 MHz, 16-QAM)	X	8.77	79.58	20.12	3.98	65.0	± 9.6 %
		Y	8.68	79.98	19.73		65.0	
		Z	8.93	80.10	20.07		65.0	. 0 0 0/
10245- CAB	LTE-TDD (SC-FDMA, 50% RB, 3 MHz, 64-QAM)	X	8.56	78.94	19.83	3.98	65.0	± 9.6 %
		Υ	8.27	79.00	19.30		65.0	
		Z	8.60	79.28	19.71		65.0	1000
10246- CAB	LTE-TDD (SC-FDMA, 50% RB, 3 MHz, QPSK)	×	9.05	82.96	21.42	3.98	65.0	± 9.6 %
		Y	8.67	82.79	20.89		65.0	
		Z	9.07	83.18	21.25		65.0	
10247- CAD	LTE-TDD (SC-FDMA, 50% RB, 5 MHz, 16-QAM)	Х	7.31	77.47	20.01	3.98	65.0	± 9.6 %
		Υ	6.88	77.10	19.42		65.0	
		Z	7.16	77.42	19.78		65.0	
10248- CAD	LTE-TDD (SC-FDMA, 50% RB, 5 MHz, 64-QAM)	X	7.23	76.85	19.75	3.98	65.0	± 9.6 %
		Υ	6.75	76.40	19.13		65.0	
		Z	7.04	76.72	19.48		65.0	
10249- CAD	LTE-TDD (SC-FDMA, 50% RB, 5 MHz, QPSK)	X	10.55	85.88	23.24	3.98	65.0	±9.6%
		Υ	11.23	87.71	23.62		65.0	
		<u>Z</u>	11.08	87.02	23.49		65.0	
10250- CAD	LTE-TDD (SC-FDMA, 50% RB, 10 MHz, 16-QAM)	X	8.37	79.97	22.44	3.98	65.0	±9.6%
		Y	8.25	80.64	22.58		65.0	
		Z	8.37	80.40	22.54		65.0	\
10251- CAD	LTE-TDD (SC-FDMA, 50% RB, 10 MHz, 64-QAM)	X	7.79	77.55	21.17	3.98	65.0	± 9.6 %
	-	Υ	7.62	78.12	21.26		65.0	
		Z	7.71	77.78	21.18		65.0	
10252- CAD	LTE-TDD (SC-FDMA, 50% RB, 10 MHz, QPSK)	X	10.26	85.03	23.77	3.98	65.0	±9.6%
		Υ	11.07	87.53	24.67		65.0	
		Z	10.72	86.30	24.20	<u> </u>	65.0	
10253- CAD	LTE-TDD (SC-FDMA, 50% RB, 15 MHz, 16-QAM)	Х	7.69	76.53	21.09	3.98	65.0	± 9.6 %
		Y	7.57	77.22	21.35		65.0	
		Z	7,61	76.75	21.15	1	65.0	
10254- CAD	LTE-TDD (SC-FDMA, 50% RB, 15 MHz, 64-QAM)	Х	8.11	77.42	21.76	3.98	65.0	± 9.6 %
		Y	7.99	78.11	22.01		65.0	
		Z	8.04	77.70	21.84		65.0	

10255- CAD	LTE-TDD (SC-FDMA, 50% RB, 15 MHz, QPSK)	Х	8.87	80.90	22.51	3.98	65.0	± 9.6 %
		Υ	9.18	82.66	23.26		65.0	
		Z	9.01	81.69	22.82		65.0	
10256- CAA	LTE-TDD (SC-FDMA, 100% RB, 1.4 MHz, 16-QAM)	Х	7.19	76.04	17.83	3.98	65.0	± 9.6 %
		Y	6.37	74.72	16.60		65,0	
		Z	6.91	75.63	17.34	•	65.0	
10257- CAA	LTE-TDD (SC-FDMA, 100% RB, 1.4 MHz, 64-QAM)	Х	6.95	75.20	17.41	3.98	65.0	± 9.6 %
		Y	6.01	73.59	16.03		65.0	
40050		Z	6.60	74.62	16.84		65.0	
10258- CAA	LTE-TDD (SC-FDMA, 100% RB, 1.4 MHz, QPSK)	X	7.08	78.57	19.08	3.98	65.0	±9.6%
		Υ	5.96	76.36	17.58		65.0	
10050	• • • • • • • • • • • • • • • • • • • •	Z	6.63	77.70	18.41		65.0	
10259- CAB	LTE-TDD (SC-FDMA, 100% RB, 3 MHz, 16-QAM)	Х	7.72	78.37	20.87	3.98	65.0	± 9.6 %
		Υ	7.43	78.48	20.58		65.0	
		Z	7.64	78.54	20.77		65.0	
10260- CAB	LTE-TDD (SC-FDMA, 100% RB, 3 MHz, 64-QAM)	Х	7.71	78.04	20.75	3.98	65.0	±9.6%
		Υ	7.37	78.04	20.41		65.0	
		Z	7.60	78.14	20.63		65.0	
10261- CAB	LTE-TDD (SC-FDMA, 100% RB, 3 MHz, QPSK)	Х	9.91	84.71	23.20	3.98	65.0	± 9.6 %
		Y	10.51	86.66	23.72		65.0	·
***************************************		Z	10.31	85.78	23.47		65.0	•
10262- CAD	LTE-TDD (SC-FDMA, 100% RB, 5 MHz, 16-QAM)	X	8.35	79.91	22.40	3.98	65.0	± 9.6 %
		Y	8.23	80.57	22.53		65.0	
		Z	8.35	80.33	22.49		65.0	
10263- CAD	LTE-TDD (SC-FDMA, 100% RB, 5 MHz, 64-QAM)	Х	7.78	77.53	21.17	3.98	65.0	±9.6 %
		Υ	7.61	78.09	21.25		65.0	
		Z	7.70	77.76	21.18		65.0	
10264- CAD	LTE-TDD (SC-FDMA, 100% RB, 5 MHz, QPSK)	Х	10.16	84.83	23.68	3.98	65.0	±9.6 %
		Υ	10.94	87.30	24.57		65.0	
		Z	10.60	86.08	24.10		65.0	
10265- CAD	LTE-TDD (SC-FDMA, 100% RB, 10 MHz, 16-QAM)	Х	7.89	77.12	21.33	3.98	65.0	± 9.6 %
		Y	7.75	77.78	21.62		65.0	
		Z	7.80	77.33	21.40		65.0	
10266- CAD	LTE-TDD (SC-FDMA, 100% RB, 10 MHz, 64-QAM)	Х	8.32	78.04	22.05	3.98	65.0	± 9.6 %
		Υ	8.20	78.75	22.36		65.0	
		Z	8.26	78.33	22.16		65.0	
10267- CAD	LTE-TDD (SC-FDMA, 100% RB, 10 MHz, QPSK)	Х	9.19	81.29	22.44	3.98	65.0	± 9.6 %
		Υ	9.53	83.07	23.22		65.0	
		Z	9.36	82,10	22.77	-	65.0	
10268- CAD	LTE-TDD (SC-FDMA, 100% RB, 15 MHz, 16-QAM)	Х	8.37	76.65	21.54	3.98	65.0	±9.6 %
		Υ	8.20	77.22	21.85		65.0	
		Z	8.27	76.83	21.63		65.0	
10269- CAD	LTE-TDD (SC-FDMA, 100% RB, 15 MHz, 64-QAM)	X	8.29	76.22	21.43	3.98	65.0	± 9.6 %
		Υ	8.13	76.76	21.72		65.0	
		Ζ	8.20	76.38	21.51		65.0	
10270- CAD	LTE-TDD (SC-FDMA, 100% RB, 15	Х	8.55	78.25	21.44	3.98	65.0	±9.6%
10270- CAD	MHz, QPSK)							
		Y	8.58	79.32	21.98		65.0	

10274- CAB	UMTS-FDD (HSUPA, Subtest 5, 3GPP Rel8.10)	Х	2.53	66.08	14.88	0.00	150.0	± 9.6 %
CAD	reio. 10)	Υ	2.52	66.54	14.91		150.0	
		Z	2.52	66.24	14.87		150.0	
10275- CAB	UMTS-FDD (HSUPA, Subtest 5, 3GPP Rel8.4)	X	1.51	66.90	14.72	0.00	150.0	±9.6 %
01.0		Υ	1.52	67.44	14.98		150.0	
		Z	1.50	67.06	14.77		150.0	
10277- CAA	PHS (QPSK)	X	4.49	67.07	11.86	9.03	50.0	± 9.6 %
		Υ	3.76	65.67	10.51		50.0	
	4444	Z	4.09	66.15	11.03		50.0	
10278- CAA	PHS (QPSK, BW 884MHz, Rolloff 0.5)	Х	8.37	78.55	19.37	9.03	50.0	± 9.6 %
		Υ	7.19	76.56	17.89		50.0	
		Z	7.75	77.39	18.52		50.0	
10279- CAA	PHS (QPSK, BW 884MHz, Rolloff 0.38)	X	8.51	78.75	19.47	9.03	50.0	± 9.6 %
		Υ	7.31	76.76	18.01		50.0	
		Ζ	7.88	77.58	18.63		50.0	
10290- AAB	CDMA2000, RC1, SO55, Full Rate	X	1.28	66.85	12.83	0.00	150.0	± 9.6 %
		Υ	1.15	66.36	12.07		150.0	
		Z	1.21	66.57	12.40		150.0	
10291- AAB	CDMA2000, RC3, SO55, Full Rate	X	0.73	64.15	11.20	0.00	150.0	± 9.6 %
		Υ	0.69	64.04	10.71		150.0	
		Z	0.69	63.98	10.82		150.0	
10292- AAB	CDMA2000, RC3, SO32, Full Rate	Х	0.85	66.79	12.92	0.00	150.0	±9.6 %
		Υ	0.83	67.15	12.67		150.0	
		Ζ	0.82	66.81	12.63		150.0	
10293- AAB	CDMA2000, RC3, SO3, Full Rate	Х	1.14	70.77	15.25	0.00	150.0	± 9.6 %
		Υ	1.22	72.07	15.35		150.0	<u> </u>
		Z	1.16	71.38	15.20		150.0	
10295- AAB	CDMA2000, RC1, SO3, 1/8th Rate 25 fr.	X	11.92	86.64	24.71	9.03	50.0	± 9.6 %
		Υ	15.63	91.98	26.09		50.0	
		Z	13.21	88.61	25,13		50.0	
10297- AAC	LTE-FDD (SC-FDMA, 50% RB, 20 MHz, QPSK)	Х	2.66	69.01	16.01	0.00	150.0	± 9.6 %
		Υ	2.60	69.22	16.21		150.0	
		Z	2.62	69.08	16.08		150.0	
10298- AAC	LTE-FDD (SC-FDMA, 50% RB, 3 MHz, QPSK)	X	1.46	66.51	13.33	0.00	150.0	± 9.6 %
		Υ	1.32	65.99	12.56		150.0	<u> </u>
		Z	1.39	66.26	12.94		150.0	<u> </u>
10299- AAC	LTE-FDD (SC-FDMA, 50% RB, 3 MHz, 16-QAM)	Х	2.70	69.70	14.37	0.00	150.0	± 9.6 %
		Υ	2.67	70.31	14.00		150.0	
		Z	2.72	70.11	14.27	ļ	150.0	<u> </u>
10300- AAC	LTE-FDD (SC-FDMA, 50% RB, 3 MHz, 64-QAM)	X	2.09	65.56	11.69	0.00	150.0	± 9.6 %
		Υ	1.84	65.02	10.77	1	150.0	
		Z	1.98	65.35	11.29		150.0	
10301- AAA	IEEE 802.16e WiMAX (29:18, 5ms, 10MHz, QPSK, PUSC)	Х	5.46	67.87	18.50	4.17	80.0	± 9.6 %
		Υ	5.32	68.03	18.43		80.0	
		Z	5.39	67.94	18.48		80.0	
10302- AAA	IEEE 802.16e WiMAX (29:18, 5ms, 10MHz, QPSK, PUSC, 3 CTRL symbols)	Х	5.85	67.98	18.95	4.96	80.0	± 9.6 %
		Υ	5.80	68.69	19.24		80.0	
		Z	5.75	67.96	18.88		80.0	

40000								
10303- AAA	IEEE 802.16e WIMAX (31:15, 5ms, 10MHz, 64QAM, PUSC)	X	5.66	67.92	18.92	4.96	80.0	± 9.6 %
		Υ	5.61	68.61	19.19		80.0	
40004	155500000000000000000000000000000000000	Z	5.56	67.86	18.83		80.0	
10304- AAA	IEEE 802.16e WiMAX (29:18, 5ms, 10MHz, 64QAM, PUSC)	X	5.35	67.35	18.18	4.17	80.0	± 9.6 %
		Υ	5.30	68.04	18.43		80.0	
		Z	5.26	67.36	18.12		80.0	
10305- AAA	IEEE 802.16e WiMAX (31:15, 10ms, 10MHz, 64QAM, PUSC, 15 symbols)	Х	7.05	76.99	23.82	6.02	50.0	± 9.6 %
		Υ	7.19	78.32	24.16		50.0	
40000		Z	6.80	76.50	23.43		50.0	
10306- AAA	IEEE 802.16e WiMAX (29:18, 10ms, 10MHz, 64QAM, PUSC, 18 symbols)	X	5.82	69.84	20.44	6.02	50.0	± 9.6 %
****		Y	5.84	70.99	20.86		50.0	
40007		Z	6.02	71.90	21.62		50.0	
10307- AAA	IEEE 802.16e WiMAX (29:18, 10ms, 10MHz, QPSK, PUSC, 18 symbols)	Х	6.31	73.07	22.13	6.02	50.0	± 9.6 %
		Υ	5.83	71.38	20.88		50.0	
10200		Z	6.11	72.72	21.84		50.0	
10308- AAA	IEEE 802.16e WIMAX (29:18, 10ms, 10MHz, 16QAM, PUSC)	X	6.39	73.64	22.41	6.02	50.0	± 9.6 %
		Υ	5.90	71.88	21.13		50.0	
		Z	6.20	73.31	22.13		50.0	
10309- AAA	IEEE 802.16e WiMAX (29:18, 10ms, 10MHz, 16QAM, AMC 2x3, 18 symbols)	Х	5.91	70.12	20.60	6.02	50.0	± 9.6 %
		Y	5.91	71.23	21.02		50.0	
		Z	6.11	72.19	21.79		50.0	
10310- AAA	IEEE 802.16e WIMAX (29:18, 10ms, 10MHz, QPSK, AMC 2x3, 18 symbols)	Х	6.22	72.50	21.95	6.02	50.0	± 9.6 %
		Υ	5.84	71.19	20.88		50.0	
		Z	6.05	72.25	21.70		50.0	
10311- AAC	LTE-FDD (SC-FDMA, 100% RB, 15 MHz, QPSK)	Х	3.00	68.33	15.71	0.00	150.0	± 9.6 %
		Y	2.96	68.52	15.89		150.0	
		Z	2.97	68.38	15.77		150.0	
10313- AAA	iDEN 1:3	X	6.99	77.76	18.02	6.99	70.0	± 9.6 %
		Y	8.29	81.34	19.42		70.0	
		Z	7.24	78.54	18.23		70.0	
10314- AAA	iDEN 1:6	X	10.49	86.54	23.63	10.00	30.0	± 9.6 %
		Y	12.83	91.81	25.63		30.0	
		Z	11.85	89.04	24.41	,	30.0	
10315- AAB	IEEE 802.11b WiFi 2.4 GHz (DSSS, 1 Mbps, 96pc duty cycle)	Х	1.08	63,85	14.84	0.17	150.0	± 9.6 %
		Υ	1.11	64.19	15.04		150.0	
		Ζ	1.08	63.97	14.91		150.0	
10316- AAB	IEEE 802.11g WiFi 2.4 GHz (ERP- OFDM, 6 Mbps, 96pc duty cycle)	Х	4.62	66.77	16.25	0.17	150.0	± 9.6 %
		Y	4.54	66.97	16.29		150.0	,,,,,,,
		Z	4.57	66.82	16.26		150.0	
10317- AAC	IEEE 802.11a WiFi 5 GHz (OFDM, 6 Mbps, 96pc duty cycle)	Х	4.62	66.77	16.25	0.17	150.0	± 9.6 %
		Υ	4.54	66.97	16.29		150.0	
		Z	4.57	66,82	16.26		150.0	
10400- AAD	IEEE 802.11ac WiFi (20MHz, 64-QAM, 99pc duty cycle)	X	4.70	66,97	16.15	0.00	150.0	± 9.6 %
		Y	4.59	67.15	16.19		150.0	
		Z	4.64	67.01	16.16	***************************************	150.0	***************************************
10401- AAD	IEEE 802.11ac WiFi (40MHz, 64-QAM, 99pc duty cycle)	Х	5.41	67.24	16.37	0.00	150.0	± 9.6 %
		Y	E 22	67.38	40.40		450.0	
		1 1	5.32	07.30 :	16.42		150.0	

10402- AAD	IEEE 802.11ac WiFi (80MHz, 64-QAM, 99pc duty cycle)	Х	5.66	67.55	16.37	0.00	150.0	± 9.6 %
	55,5 43., 5,5.5,	Υ	5.56	67.58	16.37		150.0	
		Z	5.60	67.52	16.36	***************************************	150.0	
10403- AAB	CDMA2000 (1xEV-DO, Rev. 0)	X	1.28	66.85	12.83	0.00	115.0	±9.6 %
		Υ	1.15	66.36	12.07		115.0	
		Ζ	1.21	66.57	12.40		115.0	
10404- AAB	CDMA2000 (1xEV-DO, Rev. A)	Х	1.28	66.85	12.83	0.00	115.0	± 9.6 %
		Y	1.15	66.36	12.07		115.0	
		Z	1.21	66.57	12.40		115.0	
10406- AAB	CDMA2000, RC3, SO32, SCH0, Full Rate	X	31.97	105.65	26.52	0.00	100.0	± 9.6 %
		Υ	100.00	119.11	28.78		100.0	
****		Z	100.00	120.25	29.60		100.0	
10410- AAD	LTE-TDD (SC-FDMA, 1 RB, 10 MHz, QPSK, UL Subframe=2,3,4,7,8,9, Subframe Conf=4)	Х	100.00	119.16	29.68	3.23	80.0	± 9.6 %
		Υ	100.00	122.81	30.98		80.0	
		Z	100.00	120.19	29.97		80.0	
10415- AAA	IEEE 802.11b WiFi 2.4 GHz (DSSS, 1 Mbps, 99pc duty cycle)	×	0.96	62.46	13.98	0.00	150.0	±9.6 %
		Υ	0.99	62.90	14.23		150.0	
		Z	0.95	62.59	14.06		150.0	
10416- AAA	IEEE 802.11g WiFi 2.4 GHz (ERP- OFDM, 6 Mbps, 99pc duty cycle)	Х	4.53	66.62	16.09	0.00	150.0	±9.6 %
		Υ	4.45	66.83	16.13		150.0	
		Z	4.48	66.68	16.10		150.0	
10417- AAB	IEEE 802.11a/h WiFi 5 GHz (OFDM, 6 Mbps, 99pc duty cycle)	Х	4.53	66.62	16.09	0.00	150.0	±9.6%
		Υ	4.45	66.83	16.13		150.0	
		Z	4.48	66.68	16.10		150.0	
10418- AAA	IEEE 802.11g WiFi 2.4 GHz (DSSS- OFDM, 6 Mbps, 99pc duty cycle, Long preambule)	Х	4.51	66.76	16.09	0.00	150.0	±9.6 %
		Υ	4.44	67.00	16.16		150.0	
		Z	4.47	66.83	16.12		150.0	
10419- AAA	IEEE 802.11g WiFi 2.4 GHz (DSSS- OFDM, 6 Mbps, 99pc duty cycle, Short preambule)	X	4.54	66.72	16.10	0.00	150.0	± 9.6 %
		Υ	4.46	66.94	16.15		150.0	
		Z	4.49	66.78	16.12		150.0	
10422- AAB	IEEE 802.11n (HT Greenfield, 7.2 Mbps, BPSK)	X	4.66	66.73	16.13	0.00	150.0	± 9.6 %
		Y	4.57	66.94	16.17	1	150.0	<u> </u>
		Z	4.61	66.79	16.14		150.0	
10423- AAB	IEEE 802.11n (HT Greenfield, 43.3 Mbps, 16-QAM)	Х	4.83	67.07	16.25	0.00	150.0	± 9.6 %
		Υ	4.72	67.22	16.28		150.0	
		Z	4.77	67.10	16.25		150.0	
10424- AAB	IEEE 802.11n (HT Greenfield, 72.2 Mbps, 64-QAM)	Х	4.75	67.01	16.22	0,00	150.0	± 9.6 %
		Y	4.64	67.18	16.25		150.0	<u> </u>
		Z	4.69	67.05	16.23		150.0	
10425- AAB	IEEE 802.11n (HT Greenfield, 15 Mbps, BPSK)	Х	5.37	67.43	16.45	0.00	150.0	± 9.6 %
		Υ	5.26	67.46	16.45		150.0	
		Z	5.32	67.43	16.46		150.0	
10426- AAB	IEEE 802.11n (HT Greenfield, 90 Mbps, 16-QAM)	X	5.37	67.44	16.46	0.00	150.0	± 9.6 %
		Y	5.28	67.55	16.49		150.0	
		Z	5.33	67.49	16.49		150.0	1

Y   4.03   70.48   17.58   150.0   10431-   10431-   10431-   10431-   10431-   10431-   10431-   10431-   10431-   10431-   10431-   10431-   10431-   10431-   10431-   10431-   10431-   10431-   10431-   10431-   10431-   10431-   10431-   10431-   10431-   10431-   10431-   10431-   10431-   10431-   10431-   10431-   10431-   10431-   10431-   10431-   10431-   10431-   10431-   10431-   10431-   10431-   10431-   10431-   10431-   10431-   10431-   10431-   10431-   10431-   10431-   10431-   10431-   10431-   10431-   10431-   10431-   10431-   10431-   10431-   10431-   10431-   10431-   10431-   10431-   10431-   10431-   10431-   10431-   10431-   10431-   10431-   10431-   10431-   10431-   10431-   10431-   10431-   10431-   10431-   10431-   10431-   10431-   10431-   10431-   10431-   10431-   10431-   10431-   10431-   10431-   10431-   10431-   10431-   10431-   10431-   10431-   10431-   10431-   10431-   10431-   10431-   10431-   10431-   10431-   10431-   10431-   10431-   10431-   10431-   10431-   10431-   10431-   10431-   10431-   10431-   10431-   10431-   10431-   10431-   10431-   10431-   10431-   10431-   10431-   10431-   10431-   10431-   10431-   10431-   10431-   10431-   10431-   10431-   10431-   10431-   10431-   10431-   10431-   10431-   10431-   10431-   10431-   10431-   10431-   10431-   10431-   10431-   10431-   10431-   10431-   10431-   10431-   10431-   10431-   10431-   10431-   10431-   10431-   10431-   10431-   10431-   10431-   10431-   10431-   10431-   10431-   10431-   10431-   10431-   10431-   10431-   10431-   10431-   10431-   10431-   10431-   10431-   10431-   10431-   10431-   10431-   10431-   10431-   10431-   10431-   10431-   10431-   10431-   10431-   10431-   10431-   10431-   10431-   10431-   10431-   10431-   10431-   10431-   10431-   10431-   10431-   10431-   10431-   10431-   10431-   10431-   10431-   10431-   10431-   10431-   10431-   10431-   10431-   10431-   10431-   10431-   10431-   10431-   10431-   10431-   10431-   10431-   10	10427- AAB	IEEE 802.11n (HT Greenfield, 150 Mbps, 64-QAM)	X	5.38	67.41	16.44	0.00	150.0	± 9.6 %
TE-FDD (OFDMA, 5 MHz, E-TM 3.1)			Y	5.27	67.46	16.44		150.0	
10430-  17-F-PD (OFDMA, 5 MHz, E-TM 3.1)   X   4.17   70.27   17.81   0.00   150.0   ± 9.6 %   10431-  10431-  10431-  10431-  10431-  10431-  10431-  10431-  10431-  10431-  10431-  10431-  10431-  10431-  10431-  10431-  10431-  10431-  10431-  10431-  10431-  10431-  10431-  10431-  10431-  10431-  10431-  10431-  10431-  10431-  10431-  10431-  10431-  10431-  10431-  10431-  10431-  10431-  10431-  10431-  10431-  10431-  10431-  10431-  10431-  10431-  10431-  10431-  10431-  10431-  10431-  10431-  10431-  10431-  10431-  10431-  10431-  10431-  10431-  10431-  10431-  10431-  10431-  10431-  10431-  10431-  10431-  10431-  10431-  10431-  10431-  10431-  10431-  10431-  10431-  10431-  10431-  10431-  10431-  10431-  10431-  10431-  10431-  10431-  10431-  10431-  10431-  10431-  10431-  10431-  10431-  10431-  10431-  10431-  10431-  10431-  10431-  10431-  10431-  10431-  10431-  10431-  10431-  10431-  10431-  10431-  10431-  10431-  10431-  10431-  10431-  10431-  10431-  10431-  10431-  10431-  10431-  10431-  10431-  10431-  10431-  10431-  10431-  10431-  10431-  10431-  10431-  10431-  10431-  10431-  10431-  10431-  10431-  10431-  10431-  10431-  10431-  10431-  10431-  10431-  10431-  10431-  10431-  10431-  10431-  10431-  10431-  10431-  10431-  10431-  10431-  10431-  10431-  10431-  10431-  10431-  10431-  10431-  10431-  10431-  10431-  10431-  10431-  10431-  10431-  10431-  10431-  10431-  10431-  10431-  10431-  10431-  10431-  10431-  10431-  10431-  10431-  10431-  10431-  10431-  10431-  10431-  10431-  10431-  10431-  10431-  10431-  10431-  10431-  10431-  10431-  10431-  10431-  10431-  10431-  10431-  10431-  10431-  10431-  10431-  10431-  10431-  10431-  10431-  10431-  10431-  10431-  10431-  10431-  10431-  10431-  10431-  10431-  10431-  10431-  10431-  10431-  10431-  10431-  10431-  10431-  10431-  10431-  10431-  10431-  10431-  10431-  10431-  10431-  10431-  10431-  10431-  10431-  10431-  10431-  10431-  10431-  10431-  10431-  10431-  10431-  10431-  10431-  10431						· <del>}</del>			
Tempo		LTE-FDD (OFDMA, 5 MHz, E-TM 3.1)					0.00		± 9.6 %
10431-			Y	4.03	70.48	17.58		150.0	
1043-			Z	4.14			<del>                                     </del>		<del> </del>
Total		LTE-FDD (OFDMA, 10 MHz, E-TM 3.1)					0.00		± 9.6 %
Total			Υ	4.09	67.33	16.03		150.0	
10432- AAA  LTE-FDD (OFDMA, 15 MHz, E-TM 3.1) X 4.51 67.03 16.15 0.00 150.0 ±9.6 %  V 4.40 67.23 16.17 150.0  LTE-FDD (OFDMA, 20 MHz, E-TM 3.1) X 4.76 67.08 16.15 150.0 150.0 ±9.6 %  AAB  LTE-FDD (OFDMA, 20 MHz, E-TM 3.1) X 4.76 67.04 16.27 150.0 150.0 ±9.6 %  V 4.66 67.21 16.27 150.0 150.0 ±9.6 %  V 4.67 67.04 16.24 0.00 150.0 ±9.6 %  V 4.67 67.04 16.24 0.00 150.0 ±9.6 %  V 4.07 71.14 17.40 150.0 150.0 ±9.6 %  AAA  W-CDMA (BS Test Model 1, 64 DPCH) X 4.23 70.97 17.72 0.00 150.0 ±9.6 %  LTE-FDD (SC-FDMA, 1 RB, 20 MHz, Z 4.21 71.31 17.74 150.0 150.0 ±9.6 %  AAC QPSK, UL Subframe=2,3.4,7.8,9) X 100.00 118.98 29.60 3.23 80.0 ±9.6 %  LTE-FDD (OFDMA, 5 MHz, E-TM 3.1, X 3.49 66.99 15.32 0.00 150.0 ±9.6 %  CIpping 44%) Y 3.34 67.04 15.22 150.0 150.0 100.0 100.0 150.0 ±9.6 %  LTE-FDD (OFDMA, 10 MHz, E-TM 3.1, X 4.04 66.88 15.90 0.00 150.0 ±9.6 %  LTE-FDD (OFDMA, 15 MHz, E-TM 3.1, X 4.04 66.88 15.90 0.00 150.0 ±9.6 %  CIpping 44%) Y 3.94 67.12 15.89 150.0 150.0 150.0 150.0 ±9.6 %  LTE-FDD (OFDMA, 15 MHz, E-TM 3.1, X 4.04 66.88 15.90 0.00 150.0 ±9.6 %  CIpping 44%) Y 3.94 67.12 15.89 150.0 150.0 150.0 150.0 ±9.6 %  LTE-FDD (OFDMA, 15 MHz, E-TM 3.1, X 4.22 66.84 16.03 0.00 150.0 ±9.6 %  LTE-FDD (OFDMA, 20 MHz, E-TM 3.1, X 4.32 66.84 16.03 0.00 150.0 ±9.6 %  CIpping 44%) Y 4.44 66.97 16.08 0.00 150.0 ±9.6 %  LTE-FDD (OFDMA, 20 MHz, E-TM 3.1, X 4.51 66.99 16.08 0.00 150.0 ±9.6 %  LTE-FDD (OFDMA, 20 MHz, E-TM 3.1, X 4.51 66.99 16.08 0.00 150.0 ±9.6 %  LTE-FDD (OFDMA, 20 MHz, E-TM 3.1, X 4.51 66.99 16.08 0.00 150.0 ±9.6 %  LTE-FDD (OFDMA, 50 MHz, E-TM 3.1, X 4.51 66.99 16.08 0.00 150.0 ±9.6 %  LTE-FDD (OFDMA, 50 MHz, E-TM 3.1, X 4.51 66.99 16.08 0.00 150.0 ±9.6 %  LTE-FDD (OFDMA, 50 MHz, E-TM 3.1, X 4.51 66.99 16.08 0.00 150.0 ±9.6 %  LTE-FDD (OFDMA, 50 MHz, E-TM 3.1, X 4.51 66.99 16.08 0.00 150.0 ±9.6 %  LTE-FDD (OFDMA, 50 MHz, E-TM 3.1, X 4.51 66.99 16.08 0.00 150.0 ±9.6 %  LTE-FDD (OFDMA, 50 MHz, E-TM 3.1, X 4.51 66.99 16.08 0.00 150.0 ±9.6 %  LTE-FDD (OFDMA, 50 MHz, E-TM 3.1, X 4.51 66.90 16.04 150.0 150.0 ±9.6 %  LTE-FDD			Z	4.15					
10433-		LTE-FDD (OFDMA, 15 MHz, E-TM 3.1)					0.00		± 9.6 %
10433- AAA    TE-FDD (OFDMA, 20 MHz, E-TM 3.1)   X   4.76   67.04   16.24   0.00   150.0   ± 9.6 %				4.40	67.23	16.17		150.0	
AAB  Y 4.66 67.21 16.27 150.0  10434-AAA  W-CDMA (BS Test Model 1, 64 DPCH) X 4.23 70.97 17.72 0.00 150.0 ±9.6 %  Y 4.07 71.14 17.40 150.0  Z 4.21 71.31 17.74 150.0  LTE-TDD (SC-FDMA, 1 RB, 20 MHz, X 100.00 118.98 29.60 3.23 80.0 ±9.6 %  ACC  QPSK, UL Subframe=2.3.4,7,8,9) Y 100.00 118.98 29.60 3.23 80.0 ±9.6 %  LTE-FDD (OFDMA, 5 MHz, E-TM 3.1, X 3.49 66.99 15.32 0.00 150.0 ±9.6 %  Clipping 44%) Y 3.34 67.16 15.09 150.0 ±9.6 %  LTE-FDD (OFDMA, 10 MHz, E-TM 3.1, X 4.04 66.88 15.90 0.00 150.0 ±9.6 %  Clipping 44%) Y 3.94 67.12 15.89 150.0  LTE-FDD (OFDMA, 15 MHz, E-TM 3.1, X 4.22 66.44 16.03 0.00 150.0 ±9.6 %  Clipping 44%) Y 4.23 67.04 16.06 150.0  LTE-FDD (OFDMA, 20 MHz, E-TM 3.1, X 4.51 66.79 16.04 150.0  Clipping 44%) Y 4.23 67.04 16.06 150.0  LTE-FDD (OFDMA, 20 MHz, E-TM 3.1, X 4.51 66.79 16.04 150.0  Clipping 44%) Y 4.23 67.04 16.06 150.0  LTE-FDD (OFDMA, 20 MHz, E-TM 3.1, X 4.51 66.79 16.04 150.0  LTE-FDD (OFDMA, 20 MHz, E-TM 3.1, X 4.51 66.79 16.04 150.0  LTE-FDD (OFDMA, 20 MHz, E-TM 3.1, X 4.51 66.79 16.04 150.0  LTE-FDD (OFDMA, 20 MHz, E-TM 3.1, X 4.51 66.79 16.06 150.0 ±9.6 %  Clipping 44%) Y 4.44 66.97 16.11 150.0  LTE-FDD (OFDMA, 20 MHz, E-TM 3.1, X 4.51 66.79 16.04 150.0  LTE-FDD (OFDMA, 20 MHz, E-TM 3.1, X 4.51 66.79 16.04 150.0  LTE-FDD (OFDMA, 20 MHz, E-TM 3.1, X 4.51 66.79 16.06 150.0 ±9.6 %  LTE-FDD (OFDMA, 20 MHz, E-TM 3.1, X 4.51 66.79 16.06 150.0 ±9.6 %  LTE-FDD (OFDMA, 20 MHz, E-TM 3.1, X 4.51 66.79 16.06 150.0 ±9.6 %  LTE-FDD (OFDMA, 20 MHz, E-TM 3.1, X 4.51 66.79 16.06 150.0 ±9.6 %  LTE-FDD (OFDMA, 20 MHz, E-TM 3.1, X 4.51 66.79 16.06 150.0 ±9.6 %  LTE-FDD (OFDMA, 20 MHz, E-TM 3.1, X 4.51 66.79 16.06 150.0 ±9.6 %  LTE-FDD (OFDMA, 20 MHz, E-TM 3.1, X 4.51 66.79 16.06 150.0 ±9.6 %  LTE-FDD (OFDMA, 20 MHz, E-TM 3.1, X 4.51 66.79 16.06 150.0 ±9.6 %  LTE-FDD (OFDMA, 20 MHz, E-TM 3.1, X 4.51 66.79 16.06 150.0 ±9.6 %  LTE-FDD (OFDMA, 20 MHz, E-TM 3.1, X 4.51 66.79 16.06 150.0 ±9.6 %  LTE-FDD (OFDMA, 20 MHz, E-TM 3.1, X 4.51 66.79 16.06 150.0 ±9.6 %  LTE-FDD (OFDMA, 20 MHz, E-TM 3.1, X 4.51 66.79	10100	- Want		4.46	67.08	16.15		150.0	
10434-		LTE-FDD (OFDMA, 20 MHz, E-TM 3.1)				16.24	0.00	150.0	± 9.6 %
10434- AAA  W-CDMA (BS Test Model 1, 64 DPCH)  X				4.66		16.27		150.0	
10447- AAB LTE-FDD (OFDMA, 15 MHz, E-TM 3.1, ABB LTE-FDD (OFDMA, 15 MHz, E-TM 3.1, Clipping 44%)  LTE-FDD (OFDMA, 15 MHz, E-TM 3.1, AAB LTE-FDD (OFDMA, 15 MHz, E-TM 3.1, ABB LTE-FDD (OFDMA, 15 MHz, E-TM 3.1, ABB LTE-FDD (OFDMA, 15 MHz, E-TM 3.1, ABB LTE-FDD (OFDMA, 15 MHz, E-TM 3.1, ABB LTE-FDD (OFDMA, 15 MHz, E-TM 3.1, ABB LTE-FDD (OFDMA, 15 MHz, E-TM 3.1, ABB LTE-FDD (OFDMA, 15 MHz, E-TM 3.1, ABB LTE-FDD (OFDMA, 15 MHz, E-TM 3.1, ABB LTE-FDD (OFDMA, 15 MHz, E-TM 3.1, ABB LTE-FDD (OFDMA, 15 MHz, E-TM 3.1, ABB LTE-FDD (OFDMA, 15 MHz, E-TM 3.1, ABB LTE-FDD (OFDMA, 15 MHz, E-TM 3.1, ABB LTE-FDD (OFDMA, 15 MHz, E-TM 3.1, ABB LTE-FDD (OFDMA, 15 MHz, E-TM 3.1, ABB LTE-FDD (OFDMA, 15 MHz, E-TM 3.1, ABB LTE-FDD (OFDMA, 15 MHz, E-TM 3.1, ABB LTE-FDD (OFDMA, 15 MHz, E-TM 3.1, ABB LTE-FDD (OFDMA, 15 MHz, E-TM 3.1, ABB LTE-FDD (OFDMA, 15 MHz, E-TM 3.1, ABB LTE-FDD (OFDMA, 20 MHz, E-TM 3.1, ABB LTE-FDD (OFDMA, 20 MHz, E-TM 3.1, ABB LTE-FDD (OFDMA, 20 MHz, E-TM 3.1, ABB LTE-FDD (OFDMA, 20 MHz, E-TM 3.1, ABB LTE-FDD (OFDMA, 20 MHz, E-TM 3.1, ABB LTE-FDD (OFDMA, 20 MHz, E-TM 3.1, ABB LTE-FDD (OFDMA, 20 MHz, E-TM 3.1, ABB LTE-FDD (OFDMA, 20 MHz, E-TM 3.1, ABB LTE-FDD (OFDMA, 20 MHz, E-TM 3.1, ABB LTE-FDD (OFDMA, 20 MHz, E-TM 3.1, ABB LTE-FDD (OFDMA, 20 MHz, E-TM 3.1, ABB LTE-FDD (OFDMA, 20 MHz, E-TM 3.1, ABB LTE-FDD (OFDMA, 20 MHz, E-TM 3.1, ABB LTE-FDD (OFDMA, 20 MHz, E-TM 3.1, ABB LTE-FDD (OFDMA, 20 MHz, E-TM 3.1, ABB LTE-FDD (OFDMA, 20 MHz, E-TM 3.1, ABB LTE-FDD (OFDMA, 20 MHz, E-TM 3.1, ABB LTE-FDD (OFDMA, 20 MHz, E-TM 3.1, ABB LTE-FDD (OFDMA, 20 MHz, E-TM 3.1, ABB LTE-FDD (OFDMA, 20 MHz, E-TM 3.1, ABB LTE-FDD (OFDMA, 20 MHz, E-TM 3.1, ABB LTE-FDD (OFDMA, 20 MHz, E-TM 3.1, ABB LTE-FDD (OFDMA, 20 MHz, E-TM 3.1, ABB LTE-FDD (OFDMA, 20 MHz, E-TM 3.1, ABB LTE-FDD (OFDMA, 20 MHz, E-TM 3.1, ABB LTE-FDD (OFDMA, 20 MHz, E-TM 3.1, ABB LTE-FDD (OFDMA, 20 MHz, E-TM 3.1, ABB LTE-FDD (OFDMA, 20 MHz, E-TM 3.1, ABB LTE-FDD (OFDMA, 20 MHz, E-TM 3.1, ABB LTE-FDD (OFDMA, 20 MHz, E-TM 3.1, ABB LTE-FDD (OFDMA, 20 MHz, E-TM 3.1, ABB LTE-FDD (O	40404	N. Salvers							
TE-FDD (SC-FDMA, 1 RB, 20 MHz, AB   TE-FDD (SC-FDMA, 5 MHz, E-TM 3.1, Clipping 44%)   TE-FDD (OFDMA, 10 MHz, E-TM 3.1, Clipping 44%)   TE-FDD (OFDMA, 10 MHz, E-TM 3.1, Clipping 44%)   TE-FDD (OFDMA, 10 MHz, E-TM 3.1, Clipping 44%)   TE-FDD (OFDMA, 10 MHz, E-TM 3.1, Clipping 44%)   TE-FDD (OFDMA, 10 MHz, E-TM 3.1, Clipping 44%)   TE-FDD (OFDMA, 10 MHz, E-TM 3.1, Clipping 44%)   TE-FDD (OFDMA, 10 MHz, E-TM 3.1, Clipping 44%)   TE-FDD (OFDMA, 10 MHz, E-TM 3.1, Clipping 44%)   TE-FDD (OFDMA, 10 MHz, E-TM 3.1, Clipping 44%)   TE-FDD (OFDMA, 15 MHz, E-TM 3.1, Clipping 44%)   TE-FDD (OFDMA, 15 MHz, E-TM 3.1, Clipping 44%)   TE-FDD (OFDMA, 15 MHz, E-TM 3.1, Clipping 44%)   TE-FDD (OFDMA, 20 MHz, E-TM 3.1, Clipping 44%)   TE-FDD (OFDMA, 20 MHz, E-TM 3.1, Clipping 44%)   TE-FDD (OFDMA, 20 MHz, E-TM 3.1, Clipping 44%)   TE-FDD (OFDMA, 20 MHz, E-TM 3.1, Clipping 44%)   TE-FDD (OFDMA, 20 MHz, E-TM 3.1, Clipping 44%)   TE-FDD (OFDMA, 20 MHz, E-TM 3.1, Clipping 44%)   TE-FDD (OFDMA, 20 MHz, E-TM 3.1, Clipping 44%)   TE-FDD (OFDMA, 20 MHz, E-TM 3.1, Clipping 44%)   TE-FDD (OFDMA, 20 MHz, E-TM 3.1, Clipping 44%)   TE-FDD (OFDMA, 20 MHz, E-TM 3.1, Clipping 44%)   TE-FDD (OFDMA, 20 MHz, E-TM 3.1, Clipping 44%)   TE-FDD (OFDMA, 20 MHz, E-TM 3.1, Clipping 44%)   TE-FDD (OFDMA, 20 MHz, E-TM 3.1, Clipping 44%)   TE-FDD (OFDMA, 20 MHz, E-TM 3.1, TE-FDD (OFDMA, 20 MHz, E-TM 3.1, TE-FDD (OFDMA, 20 MHz, E-TM 3.1, TE-FDD (OFDMA, 20 MHz, E-TM 3.1, TE-FDD (OFDMA, 20 MHz, E-TM 3.1, TE-FDD (OFDMA, 20 MHz, E-TM 3.1, TE-FDD (OFDMA, 20 MHz, E-TM 3.1, TE-FDD (OFDMA, 20 MHz, E-TM 3.1, TE-FDD (OFDMA, 20 MHz, E-TM 3.1, TE-FDD (OFDMA, 20 MHz, E-TM 3.1, TE-FDD (OFDMA, 20 MHz, E-TM 3.1, TE-FDD (OFDMA, 20 MHz, E-TM 3.1, TE-FDD (OFDMA, 20 MHz, E-TM 3.1, TE-FDD (OFDMA, 20 MHz, E-TM 3.1, TE-FDD (OFDMA, 20 MHz, E-TM 3.1, TE-FDD (OFDMA, 20 MHz, E-TM 3.1, TE-FDD (OFDMA, 20 MHz, E-TM 3.1, TE-FDD (OFDMA, 20 MHz, E-TM 3.1, TE-FDD (OFDMA, 20 MHz, E-TM 3.1, TE-FDD (OFDMA, 20 MHz, E-TM 3.1, TE-FDD (OFDMA, 20 MHz, E-TM 3.1, TE-FDD (OFDMA, 20 MHz, E-TM 3.1, TE-FDD		W-CDMA (BS Test Model 1, 64 DPCH)					0.00		± 9.6 %
10435- AAC								150.0	
AAC QPSK, UL Subframe=2,3,4,7,8,9)  Y 100.00 122.59 30.87 80.0  ILTE-FDD (OFDMA, 5 MHz, E-TM 3.1, Clipping 44%)  Y 3.34 67.16 15.09 150.0 150.0 ± 9.6 %  ILTE-FDD (OFDMA, 10 MHz, E-TM 3.1, X 4.04 66.88 15.90 0.00 150.0 ± 9.6 %  ILTE-FDD (OFDMA, 15 MHz, E-TM 3.1, X 4.04 66.88 15.90 0.00 150.0 ± 9.6 %  ILTE-FDD (OFDMA, 15 MHz, E-TM 3.1, X 4.32 66.84 16.03 0.00 150.0 ± 9.6 %  ILTE-FDD (OFDMA, 15 MHz, E-TM 3.1, X 4.32 66.84 16.03 0.00 150.0 ± 9.6 %  ILTE-FDD (OFDMA, 20 MHz, E-TM 3.1, X 4.51 66.79 16.06 150.0 150.0 ± 9.6 %  ILTE-FDD (OFDMA, 20 MHz, E-TM 3.1, X 4.51 66.79 16.08 0.00 150.0 ± 9.6 %  ILTE-FDD (OFDMA, 20 MHz, E-TM 3.1, X 4.51 66.79 16.08 0.00 150.0 ± 9.6 %  ILTE-FDD (OFDMA, 20 MHz, E-TM 3.1, X 4.51 66.79 16.08 0.00 150.0 ± 9.6 %  ILTE-FDD (OFDMA, 20 MHz, E-TM 3.1, X 4.51 66.79 16.08 0.00 150.0 ± 9.6 %  ILTE-FDD (OFDMA, 20 MHz, E-TM 3.1, X 4.51 66.79 16.08 0.00 150.0 ± 9.6 %  ILTE-FDD (OFDMA, 20 MHz, E-TM 3.1, X 4.51 66.79 16.08 0.00 150.0 ± 9.6 %  ILTE-FDD (OFDMA, 20 MHz, E-TM 3.1, X 4.51 66.79 16.08 0.00 150.0 ± 9.6 %  ILTE-FDD (OFDMA, 20 MHz, E-TM 3.1, X 4.51 66.79 16.08 0.00 150.0 ± 9.6 %  ILTE-FDD (OFDMA, 20 MHz, E-TM 3.1, X 4.51 66.99 16.08 0.00 150.0 ± 9.6 %  ILTE-FDD (OFDMA, 20 MHz, E-TM 3.1, X 4.51 66.99 16.09 150.0 150.0 ± 9.6 %  ILTE-FDD (OFDMA, 20 MHz, E-TM 3.1, X 4.51 66.99 16.09 150.0 150.0 ± 9.6 %  ILTE-FDD (OFDMA, 20 MHz, E-TM 3.1, X 4.51 66.99 16.09 150.0 150.0 ± 9.6 %  ILTE-FDD (OFDMA, 20 MHz, E-TM 3.1, X 4.51 66.99 16.09 150.0 150.0 ± 9.6 %  ILTE-FDD (OFDMA, 20 MHz, E-TM 3.1, X 4.51 66.99 16.09 16.09 150.0 150.0 ± 9.6 %  ILTE-FDD (OFDMA, 20 MHz, E-TM 3.1, X 4.51 66.99 16.09 16.09 150.0 150.0 ± 9.6 %  ILTE-FDD (OFDMA, 20 MHz, E-TM 3.1, X 4.51 66.99 16.09 16.09 150.0 150.0 150.0 150.0 150.0 150.0 150.0 150.0 150.0 150.0 150.0 150.0 150.0 150.0 150.0 150.0 150.0 150.0 150.0 150.0 150.0 150.0 150.0 150.0 150.0 150.0 150.0 150.0 150.0 150.0 150.0 150.0 150.0 150.0 150.0 150.0 150.0 150.0 150.0 150.0 150.0 150.0 150.0 150.0 150.0 150.0 150.0 150.0 150.0 150.0 150.0 150.0 150.0 150.0 150.0 150.	4040=							150.0	
TO447-   LTE-FDD (OFDMA, 5 MHz, E-TM 3.1, AB   Clipping 44%)		LTE-TDD (SC-FDMA, 1 RB, 20 MHz, QPSK, UL Subframe=2,3,4,7,8,9)			L		3.23	80.0	± 9.6 %
10447-   AAB						30.87		80.0	
AAB Clipping 44%)    Y   3.34   67.16   15.09   150.0     Z   3.41   67.04   15.22   150.0     Z   3.41   67.04   15.22   150.0     AAB Clippin 44%)    Y   3.94   67.12   15.89   150.0     Y   3.99   66.95   15.89   150.0     10449- AAB Clippin 44%)    X   4.32   66.84   16.03   0.00   150.0   ±9.6 %    X   4.32   66.84   16.03   0.00   150.0     X   4.23   67.04   16.06   150.0     X   4.27   66.90   16.04   150.0     10450- AAB Clipping 44%)    X   4.44   66.97   16.11   150.0     X   4.47   66.83   16.09   150.0     X   4.48   67.11   14.76   150.0     X   4.49   67.13   14.54   150.0     X   3.19   67.19   16.62   0.00   150.0   ±9.6 %    X   3.77   65.25   15.79   0.00   150.0   ±9.6 %    X   3.77   65.25   15.79   0.00   150.0   ±9.6 %    X   3.75   65.50   15.83   150.0     X   3.75   65.50   15.83   150.0     X   3.75   65.50   15.80   150.0     X   3.76   65.50   15.80   150.0     X   3.77   65.25   15.79   0.00   150.0   ±9.6 %    X   3.71   70.34   16.66   150.0     X   3.71   70.34   16.66   150.0     X   3.84   70.49   17.05   150.0     X   4.84   4.84   4.84   4.84   4.84   4.84     X   4.84   4.84   4.84   4.84   4.84     X   3.84   70.49   17.05   150.0     X   3.84   70.49   17.05   150.0     X   4.84   4.84   4.84   4.84   4.84     X   4.84   4.84   4.84   4.84     X	1011-			100.00	119.99	29.88		80.0	
10448-						15.32	0.00	150.0	± 9.6 %
10448-   LTE-FDD (OFDMA, 10 MHz, E-TM 3.1,   X   4.04   66.88   15.90   0.00   150.0   ± 9.6 %				3.34	67.16	15.09		150.0	
AAB Clippin 44%)  Y 3.94 67.12 15.89 150.0  10449- AAB Cliping 44%)  LTE-FDD (OFDMA, 15 MHz, E-TM 3.1, X 4.32 66.84 16.03 0.00 150.0 ±9.6 %  Cliping 44%)  Y 4.23 67.04 16.06 150.0  Z 4.27 66.90 16.04 150.0  LTE-FDD (OFDMA, 20 MHz, E-TM 3.1, X 4.51 66.79 16.08 0.00 150.0 ±9.6 %  Clipping 44%)  Y 4.44 66.97 16.11 150.0  LTE-FDD (OFDMA, 20 MHz, E-TM 3.1, X 4.51 66.83 16.09 150.0 ±9.6 %  W-CDMA (BS Test Model 1, 64 DPCH, X 3.37 67.12 14.92 0.00 150.0 ±9.6 %  Y 3.19 67.13 14.54 150.0  LEEE 802.11ac WiFi (160MHz, 64-QAM, AB)  99pc duty cycle)  Y 6.17 68.10 16.67 150.0  LEEE 802.11ac WiFi (160MHz, 64-QAM, AB)  UMTS-FDD (DC-HSDPA)  X 3.77 65.25 15.79 0.00 150.0 ±9.6 %  AAA Carriers)  Y 3.71 70.34 16.66 150.0  LEDMA2000 (1xEV-DO, Rev. B, 2 X 3.87 70.16 17.10 0.00 150.0 ±9.6 %  CDMA2000 (1xEV-DO, Rev. B, 3 X 5.00 67.94 17.87 0.00 150.0 ±9.6 %  CDMA2000 (1xEV-DO, Rev. B, 3 X 5.00 67.94 17.87 0.00 150.0 ±9.6 %  CDMA2000 (1xEV-DO, Rev. B, 3 X 5.00 67.94 17.87 0.00 150.0 ±9.6 %  CDMA2000 (1xEV-DO, Rev. B, 3 X 5.00 67.94 17.87 0.00 150.0 ±9.6 %  CDMA2000 (1xEV-DO, Rev. B, 3 X 5.00 67.94 17.87 0.00 150.0 ±9.6 %  CDMA2000 (1xEV-DO, Rev. B, 3 X 5.00 67.94 17.87 0.00 150.0 ±9.6 %  AAA CARRIED TO THE TOTAL TO THE TOTAL TO THE TOTAL TO THE TOTAL TO THE TOTAL TOTAL TOTAL TOTAL TO THE TOTAL TOTAL TOTAL TOTAL TOTAL TOTAL TOTAL TOTAL TOTAL TOTAL TOTAL TOTAL TOTAL TOTAL TOTAL TOTAL TOTAL TOTAL TOTAL TOTAL TOTAL TOTAL TOTAL TOTAL TOTAL TOTAL TOTAL TOTAL TOTAL TOTAL TOTAL TOTAL TOTAL TOTAL TOTAL TOTAL TOTAL TOTAL TOTAL TOTAL TOTAL TOTAL TOTAL TOTAL TOTAL TOTAL TOTAL TOTAL TOTAL TOTAL TOTAL TOTAL TOTAL TOTAL TOTAL TOTAL TOTAL TOTAL TOTAL TOTAL TOTAL TOTAL TOTAL TOTAL TOTAL TOTAL TOTAL TOTAL TOTAL TOTAL TOTAL TOTAL TOTAL TOTAL TOTAL TOTAL TOTAL TOTAL TOTAL TOTAL TOTAL TOTAL TOTAL TOTAL TOTAL TOTAL TOTAL TOTAL TOTAL TOTAL TOTAL TOTAL TOTAL TOTAL TOTAL TOTAL TOTAL TOTAL TOTAL TOTAL TOTAL TOTAL TOTAL TOTAL TOTAL TOTAL TOTAL TOTAL TOTAL TOTAL TOTAL TOTAL TOTAL TOTAL TOTAL TOTAL TOTAL TOTAL TOTAL TOTAL TOTAL TOTAL TOTAL TOTAL TOTAL TOTAL TOTAL T	***************************************			3.41	67.04	15.22		150.0	
10449-   AAB			X		66.88	15.90	0.00		± 9.6 %
10449-   AAB			Υ	3.94	67.12	15.89		150.0	
AAB Cliping 44%)  Y 4.23 67.04 16.06 150.0  INVESTIGATION OF THE PROPERTY OF THE PROPERTY OF THE PROPERTY OF THE PROPERTY OF THE PROPERTY OF THE PROPERTY OF THE PROPERTY OF THE PROPERTY OF THE PROPERTY OF THE PROPERTY OF THE PROPERTY OF THE PROPERTY OF THE PROPERTY OF THE PROPERTY OF THE PROPERTY OF THE PROPERTY OF THE PROPERTY OF THE PROPERTY OF THE PROPERTY OF THE PROPERTY OF THE PROPERTY OF THE PROPERTY OF THE PROPERTY OF THE PROPERTY OF THE PROPERTY OF THE PROPERTY OF THE PROPERTY OF THE PROPERTY OF THE PROPERTY OF THE PROPERTY OF THE PROPERTY OF THE PROPERTY OF THE PROPERTY OF THE PROPERTY OF THE PROPERTY OF THE PROPERTY OF THE PROPERTY OF THE PROPERTY OF THE PROPERTY OF THE PROPERTY OF THE PROPERTY OF THE PROPERTY OF THE PROPERTY OF THE PROPERTY OF THE PROPERTY OF THE PROPERTY OF THE PROPERTY OF THE PROPERTY OF THE PROPERTY OF THE PROPERTY OF THE PROPERTY OF THE PROPERTY OF THE PROPERTY OF THE PROPERTY OF THE PROPERTY OF THE PROPERTY OF THE PROPERTY OF THE PROPERTY OF THE PROPERTY OF THE PROPERTY OF THE PROPERTY OF THE PROPERTY OF THE PROPERTY OF THE PROPERTY OF THE PROPERTY OF THE PROPERTY OF THE PROPERTY OF THE PROPERTY OF THE PROPERTY OF THE PROPERTY OF THE PROPERTY OF THE PROPERTY OF THE PROPERTY OF THE PROPERTY OF THE PROPERTY OF THE PROPERTY OF THE PROPERTY OF THE PROPERTY OF THE PROPERTY OF THE PROPERTY OF THE PROPERTY OF THE PROPERTY OF THE PROPERTY OF THE PROPERTY OF THE PROPERTY OF THE PROPERTY OF THE PROPERTY OF THE PROPERTY OF THE PROPERTY OF THE PROPERTY OF THE PROPERTY OF THE PROPERTY OF THE PROPERTY OF THE PROPERTY OF THE PROPERTY OF THE PROPERTY OF THE PROPERTY OF THE PROPERTY OF THE PROPERTY OF THE PROPERTY OF THE PROPERTY OF THE PROPERTY OF THE PROPERTY OF THE PROPERTY OF THE PROPERTY OF THE PROPERTY OF THE PROPERTY OF THE PROPERTY OF THE PROPERTY OF THE PROPERTY OF THE PROPERTY OF THE PROPERTY OF THE PROPERTY OF THE PROPERTY OF THE PROPERTY OF THE PROPERTY OF THE PROPERTY OF THE PROPERTY OF THE PROPERTY OF THE PROPERTY OF THE PROPERTY OF THE PROPERTY OF THE PROPERTY OF THE PROPERTY OF T				3.99	66.95	15.89		150.0	
Tourish			Х	4.32	66.84	16.03	0.00	150.0	± 9.6 %
10450-   AAB				4.23	67.04	16.06		150.0	
AAB Clipping 44%)  Y 4.44 66.97 16.11 150.0  10451- AAA Clipping 44%)  Y 3.19 67.13 14.54 150.0  Z 3.28 67.11 14.76 150.0  10456- AAB 99pc duty cycle)  Y 6.17 68.10 16.67 150.0  Z 6.19 67.99 16.63 150.0  Y 3.77 65.25 15.79 0.00 150.0 ± 9.6 %  Y 3.75 65.50 15.83 150.0  10458- AAA Carriers)  Y 3.71 70.34 16.66 150.0  10459- AAA CDIMA2000 (1xEV-DO, Rev. B, 2 AAA carriers)  Y 4.81 68.13 17.56 150.0  Y 4.81 68.13 17.56 150.0			Ζ	4.27	66.90	16.04		150.0	
Tourish					66.79		0.00		± 9.6 %
10451-   AAA			Υ	4.44	66.97	16.11		150.0	
AAA Clipping 44%)  Y 3.19 67.13 14.54 150.0  10456- AAB 99pc duty cycle)  Y 6.17 68.10 16.67 150.0  Z 6.19 67.99 16.63 150.0  10457- AAA  UMTS-FDD (DC-HSDPA)  Y 3.75 65.25 15.79 0.00 150.0 ± 9.6 %  Y 3.75 65.32 15.80 150.0  Z 3.75 65.32 15.80 150.0  10458- AAA  CDMA2000 (1xEV-DO, Rev. B, 2 X 3.87 70.16 17.10 0.00 150.0 ± 9.6 %  Y 3.71 70.34 16.66 150.0  Z 3.84 70.49 17.05 150.0  10459- AAA  CDMA2000 (1xEV-DO, Rev. B, 3 X 5.00 67.94 17.87 0.00 150.0 ± 9.6 %  CDMA2000 (1xEV-DO, Rev. B, 3 X 5.00 67.94 17.87 0.00 150.0 ± 9.6 %  CDMA2000 (1xEV-DO, Rev. B, 3 X 5.00 67.94 17.87 0.00 150.0 ± 9.6 %  CDMA2000 (1xEV-DO, Rev. B, 3 X 5.00 67.94 17.87 0.00 150.0 ± 9.6 %  CDMA2000 (1xEV-DO, Rev. B, 3 X 5.00 67.94 17.87 0.00 150.0 ± 9.6 %  CDMA2000 (1xEV-DO, Rev. B, 3 X 5.00 67.94 17.87 0.00 150.0 ± 9.6 %						16.09		150.0	
Touriers   Touriers   Touriers   Touriers   Touriers   Touriers   Touriers   Touriers   Touriers   Touriers   Touriers   Touriers   Touriers   Touriers   Touriers   Touriers   Touriers   Touriers   Touriers   Touriers   Touriers   Touriers   Touriers   Touriers   Touriers   Touriers   Touriers   Touriers   Touriers   Touriers   Touriers   Touriers   Touriers   Touriers   Touriers   Touriers   Touriers   Touriers   Touriers   Touriers   Touriers   Touriers   Touriers   Touriers   Touriers   Touriers   Touriers   Touriers   Touriers   Touriers   Touriers   Touriers   Touriers   Touriers   Touriers   Touriers   Touriers   Touriers   Touriers   Touriers   Touriers   Touriers   Touriers   Touriers   Touriers   Touriers   Touriers   Touriers   Touriers   Touriers   Touriers   Touriers   Touriers   Touriers   Touriers   Touriers   Touriers   Touriers   Touriers   Touriers   Touriers   Touriers   Touriers   Touriers   Touriers   Touriers   Touriers   Touriers   Touriers   Touriers   Touriers   Touriers   Touriers   Touriers   Touriers   Touriers   Touriers   Touriers   Touriers   Touriers   Touriers   Touriers   Touriers   Touriers   Touriers   Touriers   Touriers   Touriers   Touriers   Touriers   Touriers   Touriers   Touriers   Touriers   Touriers   Touriers   Touriers   Touriers   Touriers   Touriers   Touriers   Touriers   Touriers   Touriers   Touriers   Touriers   Touriers   Touriers   Touriers   Touriers   Touriers   Touriers   Touriers   Touriers   Touriers   Touriers   Touriers   Touriers   Touriers   Touriers   Touriers   Touriers   Touriers   Touriers   Touriers   Touriers   Touriers   Touriers   Touriers   Touriers   Touriers   Touriers   Touriers   Touriers   Touriers   Touriers   Touriers   Touriers   Touriers   Touriers   Touriers   Touriers   Touriers   Touriers   Touriers   Touriers   Touriers   Touriers   Touriers   Touriers   Touriers   Touriers   Touriers   Touriers   Touriers   Touriers   Touriers   Touriers   Touriers   Touriers   Touriers   Touriers   Touriers   Touriers   Touriers   Touriers							0.00	150.0	± 9.6 %
10456- AAB 99pc duty cycle)  Y 6.17 68.10 16.67 150.0  Z 6.19 67.99 16.63 150.0  10457- AAA  UMTS-FDD (DC-HSDPA)  X 3.77 65.25 15.79 0.00 150.0 ± 9.6 %  Y 3.75 65.50 15.83 150.0  Z 3.75 65.32 15.80 150.0  10458- AAA  CDMA2000 (1xEV-DO, Rev. B, 2 X 3.87 70.16 17.10 0.00 150.0 ± 9.6 %  Y 3.71 70.34 16.66 150.0  Z 3.84 70.49 17.05 150.0  10459- AAA  CDMA2000 (1xEV-DO, Rev. B, 3 X 5.00 67.94 17.87 0.00 150.0 ± 9.6 %  Y 4.81 68.13 17.56 150.0									
AAB 99pc duty cycle)  Y 6.17 68.10 16.67 150.0  Z 6.19 67.99 16.63 150.0  10457- AAA  UMTS-FDD (DC-HSDPA)  X 3.77 65.25 15.79 0.00 150.0 ± 9.6 %  Y 3.75 65.50 15.83 150.0  Z 3.75 65.32 15.80 150.0  10458- AAA  CDMA2000 (1xEV-DO, Rev. B, 2 X 3.87 70.16 17.10 0.00 150.0 ± 9.6 %  Y 3.71 70.34 16.66 150.0  Z 3.84 70.49 17.05 150.0  10459- AAA  CDMA2000 (1xEV-DO, Rev. B, 3 X 5.00 67.94 17.87 0.00 150.0 ± 9.6 %  Y 4.81 68.13 17.56 150.0	40450	IEEE 000 44	_						
Total Color							0.00		± 9.6 %
10457-AAA       UMTS-FDD (DC-HSDPA)       X       3.77       65.25       15.79       0.00       150.0       ± 9.6 %         Y       3.75       65.50       15.83       150.0         Z       3.75       65.32       15.80       150.0         10458-AAA       CDMA2000 (1xEV-DO, Rev. B, 2 carriers)       X       3.87       70.16       17.10       0.00       150.0       ± 9.6 %         Y       3.71       70.34       16.66       150.0       150.0       150.0       150.0       150.0       150.0       150.0       150.0       150.0       150.0       150.0       150.0       150.0       150.0       150.0       150.0       150.0       150.0       150.0       150.0       150.0       150.0       150.0       150.0       150.0       150.0       150.0       150.0       150.0       150.0       150.0       150.0       150.0       150.0       150.0       150.0       150.0       150.0       150.0       150.0       150.0       150.0       150.0       150.0       150.0       150.0       150.0       150.0       150.0       150.0       150.0       150.0       150.0       150.0       150.0       150.0       150.0       150.0       150.0	·····								***************************************
AAA	40453	LIMTO FDD /F C 1105 - 43							
10458- AAA   CDMA2000 (1xEV-DO, Rev. B, 2		UNITS-FUD (DC-HSDPA)					0.00		± 9.6 %
10458- AAA     CDMA2000 (1xEV-DO, Rev. B, 2 carriers)     X     3.87     70.16     17.10     0.00     150.0     ± 9.6 %       Y     3.71     70.34     16.66     150.0       Z     3.84     70.49     17.05     150.0       10459- AAA     CDMA2000 (1xEV-DO, Rev. B, 3 carriers)     X     5.00     67.94     17.87     0.00     150.0     ± 9.6 %       Y     4.81     68.13     17.56     150.0									
Y 3.71 70.34 16.66 150.0  Z 3.84 70.49 17.05 150.0  10459- AAA carriers)  Y 4.81 68.13 17.56 150.0							0.00		± 9.6 %
10459-   CDMA2000 (1xEV-DO, Rev. B, 3   X   5.00   67.94   17.87   0.00   150.0   ± 9.6 %				2 74	70.24	16.60		450.0	
10459- AAA									
Y 4.81 68.13 17.56 150.0							0.00		± 9.6 %
				/ Ω1	60 40	17 56		450.0	
			Z	4.96	68.23	17.89		150.0	

10460-	UMTS-FDD (WCDMA, AMR)	ΧТ	0.79	66.34	14.61	0.00	150.0	± 9.6 %
AAA					45.45		450.0	
		Y	0.84	67.16	15.15		150.0 150.0	
40404	LTE TDD (CC EDMA 4 DB 4 4 MU»	Z X	0.79 100.00	66.65 122.59	14.76 31.33	3.29	80.0	± 9.6 %
10461- AAA	LTE-TDD (SC-FDMA, 1 RB, 1.4 MHz, QPSK, UL Subframe=2,3,4,7,8,9)					3.29		1 9.0 70
		Y	100.00	128.70	33.71		80.0	
		Ζ	100.00	124.88	32.17	0.00	80.0	1069/
10462- AAA	LTE-TDD (SC-FDMA, 1 RB, 1.4 MHz, 16-QAM, UL Subframe=2,3,4,7,8,9)	Х	21.46	90.49	19.92	3.23	80.0	± 9.6 %
		Y	100.00	107.87	23.85		80.0	
		Z	100.00	106.49 74.65	23.49	3.23	80.0 80.0	± 9.6 %
10463- AAA	LTE-TDD (SC-FDMA, 1 RB, 1.4 MHz, 64-QAM, UL Subframe=2,3,4,7,8,9)	Х	5.25		14.70	3.23		I 9.0 %
		Υ	19.71	88.51	18.38		80.0	
		Z	7.19	78.06	15.56	0.00	80.0	1069
10464- AAA	LTE-TDD (SC-FDMA, 1 RB, 3 MHz, QPSK, UL Subframe=2,3,4,7,8,9)	X	100.00	120.34	30.14	3.23	80.0	± 9.6 %
		Υ	100.00	126.35	32.46		80.0	
		Ζ	100.00	122.50	30.92		80.0	
10465- AAA	LTE-TDD (SC-FDMA, 1 RB, 3 MHz, 16- QAM, UL Subframe=2,3,4,7,8,9)	Х	11.73	83.97	18.05	3.23	80.0	± 9.6 %
		Υ	100.00	107.24	23.55		80.0	
		Z	41.80	97.17	21.26		80.0	
10466- AAA	LTE-TDD (SC-FDMA, 1 RB, 3 MHz, 64- QAM, UL Subframe=2,3,4,7,8,9)	X	4.09	72.04	13.74	3.23	80.0	± 9.6 %
		Υ	8.97	80.87	16.24		80.0	
		Z	4.77	73.97	14.19		80.0	
10467- AAC	LTE-TDD (SC-FDMA, 1 RB, 5 MHz, QPSK, UL Subframe=2,3,4,7,8,9)	Х	100.00	120.57	30.24	3.23	80.0	± 9.6 %
		Υ	100.00	126.64	32.58		80.0	
		Z	100.00	122.76	31.03		80.0	
10468- AAC	LTE-TDD (SC-FDMA, 1 RB, 5 MHz, 16- QAM, UL Subframe=2,3,4,7,8,9)	Х	13.52	85.52	18.51	3.23	80.0	± 9.6 %
		Y	100.00	107.47	23.65		80.0	l l
		Z	60.78	101.09	22.20		80.0	
10469- AAC	LTE-TDD (SC-FDMA, 1 RB, 5 MHz, 64- QAM, UL Subframe=2,3,4,7,8,9)	Х	4.11	72.11	13.77	3.23	80.0	± 9.6 %
		Y	9.29	81.22	16.33		80.0	
		Z	.4.83	74.11	14.24		80.0	
10470- AAC	LTE-TDD (SC-FDMA, 1 RB, 10 MHz, QPSK, UL Subframe=2,3,4,7,8,9)	Х	100,00	120.59	30.24	3.23	80.0	± 9.6 %
		Y	100.00	126.67	32.59		80.0	1
,		Z	100.00	122.78	31.03		80.0	
10471- AAC	LTE-TDD (SC-FDMA, 1 RB, 10 MHz, 16- QAM, UL Subframe=2,3,4,7,8,9)	Х	13.37	85.38	18.46	3.23	80.0	± 9.6 %
		Υ	100.00	107.40	23.62		80.0	
		Z	59.33	100.79	22.11		80.0	
10472- AAC	LTE-TDD (SC-FDMA, 1 RB, 10 MHz, 64-QAM, UL Subframe=2,3,4,7,8,9)	Х	4.08	72.03	13.72	3.23	80.0	± 9.6 %
		Y	9.15	81.05	16.27		80.0	
		Z	4.78	73.98	14.18		80.0	
10473- AAC	LTE-TDD (SC-FDMA, 1 RB, 15 MHz, QPSK, UL Subframe=2,3,4,7,8,9)	X	100.00	120.56	30.23	3.23	80.0	± 9.6 %
		Υ	100.00	126,64	32.58		80.0	
		Z	100.00	122.75	31.02		80.0	
10474- AAC	LTE-TDD (SC-FDMA, 1 RB, 15 MHz, 16-QAM, UL Subframe=2,3,4,7,8,9)	X	13.19	85.24	18.42	3.23	80.0	± 9.6 %
, 100	1	Υ	100.00	107.40	23.61		80.0	
,,,,,		Z	57.55	100.49	22.04		80.0	
10475-	LTE-TDD (SC-FDMA, 1 RB, 15 MHz, 64-	X	4.06	71.97	13.71	3.23	80.0	± 9.6 %
	I DAM III Subtrame=23.4 / 8.91							
AAC	QAM, UL Subframe=2,3,4,7,8,9)	Y	8.99	80.90	16.23		80.0	

10477- AAC	LTE-TDD (SC-FDMA, 1 RB, 20 MHz, 16-QAM, UL Subframe=2,3,4,7,8,9)	Х	11.86	84.06	18.05	3.23	80.0	± 9.6 %
		Y	100.00	107.19	23.51		80.0	
40470	LTE TDD (06	Z	43.65	97.56	21.32		80.0	
10478- AAC	LTE-TDD (SC-FDMA, 1 RB, 20 MHz, 64-QAM, UL Subframe=2,3,4,7,8,9)	X	4.02	71.87	13.66	3.23	80.0	± 9.6 %
		Υ	8.76	80.61	16.13		80.0	
40470	LTC TDD (OO TDV)	Z	4.66	73.74	14.09		80.0	
10479- AAA	LTE-TDD (SC-FDMA, 50% RB, 1.4 MHz, QPSK, UL Subframe=2,3,4,7,8,9)	Х	14.17	93.60	25.28	3.23	80.0	± 9.6 %
		Υ	63.86	118.32	31.85		80.0	
10480-	LTE-TDD (SC-FDMA, 50% RB, 1.4 MHz,	Z	30.71	105.97	28.68		80.0	
AAA	16-QAM, UL Subframe=2,3,4,7,8,9)	X	12,48	86.47	21.39	3.23	80.0	± 9.6 %
		Y	53.06	106.13	26.31		0.08	
10481-	LTE-TDD (SC-FDMA, 50% RB, 1.4 MHz,	Z	23.73	95.20	23.69		80.0	
AAA	64-QAM, UL Subframe=2,3,4,7,8,9)	Х	9.79	82.49	19.78	3.23	80.0	± 9.6 %
		Y	26.62	95.88	23.20		80.0	
10482-	LTE-TDD (SC-FDMA, 50% RB, 3 MHz,	Z	15.46	88.60	21.40		80.0	
AAA	QPSK, UL Subframe=2,3,4,7,8,9)	X	4.76	76.35	18.33	2.23	80.0	±9.6%
		Y	4.38	75.77	17.66		80.0	
10483-	LTE-TDD (SC-FDMA, 50% RB, 3 MHz,	Z	4.74	76.54	18.16		80.0	
AAA	16-QAM, UL Subframe=2,3,4,7,8,9)	X	6.86	78.09	18.71	2.23	80.0	± 9.6 %
		Y	7.58	79.80	18.72		80.0	
10484-	LTC TDD (CC EDMA 500/ DD C MIL	Z	7.91	80.19	19.17		80.0	
AAA	LTE-TDD (SC-FDMA, 50% RB, 3 MHz, 64-QAM, UL Subframe=2,3,4,7,8,9)	X	6.29	76.73	18.22	2.23	80.0	±9.6 %
		Υ	6.51	77.64	17.97		80.0	
40405		Ζ	6.95	78.27	18.51		80.0	
10485- AAC	LTE-TDD (SC-FDMA, 50% RB, 5 MHz, QPSK, UL Subframe=2,3,4,7,8,9)	Х	5.21	77.92	19.79	2.23	80.0	± 9.6 %
		Υ	5.14	78.56	19.82		80.0	
40400		Z	5.34	78.68	19.95		80.0	
10486- AAC	LTE-TDD (SC-FDMA, 50% RB, 5 MHz, 16-QAM, UL Subframe=2,3,4,7,8,9)	Х	4.30	72.12	17.19	2.23	80.0	± 9.6 %
		Υ	4.02	71.85	16.65		80.0	
1010=		Ζ	4.23	72.22	17.03		80.0	
10487- AAC	LTE-TDD (SC-FDMA, 50% RB, 5 MHz, 64-QAM, UL Subframe=2,3,4,7,8,9)	Х	4.25	71.63	16.98	2.23	80.0	± 9.6 %
***************************************		Υ	3.95	71.26	16.39		80.0	
40405		Z	4.16	71.66	16.79		80.0	
10488- AAC	LTE-TDD (SC-FDMA, 50% RB, 10 MHz, QPSK, UL Subframe=2,3,4,7,8,9)	Х	5.17	76.41	19.90	2.23	80.0	± 9.6 %
		Υ	5.01	76.93	20.15		80.0	
40400	LITE TOD (OO FOLK FOR FOR	Z	5.17	76.91	20.10		80.0	
10489- AAC	LTE-TDD (SC-FDMA, 50% RB, 10 MHz, 16-QAM, UL Subframe=2,3,4,7,8,9)	Х	4.47	71.61	18.14	2.23	80.0	± 9.6 %
·····		Υ	4.30	71.84	18.12		80.0	
40400	LITE TOP (OO FOLK)	Z	4.42	71.84	18.19		80.0	
10490- AAC	LTE-TDD (SC-FDMA, 50% RB, 10 MHz, 64-QAM, UL Subframe=2,3,4,7,8,9)	Х	4.53	71.33	18.05	2.23	80.0	± 9.6 %
		Υ	4.36	71.56	18.01		80.0	
10491-	LTE-TDD (SC-FDMA, 50% RB, 15 MHz,	Z X	4.48 5.06	71.55 74.04	18.09 19.16	2.23	80.0 80.0	± 9.6 %
AAC	QPSK, UL Subframe=2,3,4,7,8,9)		***************************************					
		Y	4.88	74.37	19.37	***************************************	80,0	
/ 0 / 0 - 0		Z	5.01	74.33	19.30		80.0	
10492- AAC	LTE-TDD (SC-FDMA, 50% RB, 15 MHz, 16-QAM, UL Subframe=2,3,4,7,8,9)	Х	4.71	70.55	18.02	2.23	80.0	± 9.6 %
		Υ	4.54	70.71	18.05		80.0	
		Z	4.64	70.68	18.06			

10493- AAC	LTE-TDD (SC-FDMA, 50% RB, 15 MHz, 64-QAM, UL Subframe=2,3,4,7,8,9)	Х	4.76	70.36	17.96	2.23	80.0	± 9.6 %
	5 - 2 (iii) 0 a 0 0 0 0 0 iii) 1   1   1   1   1   1   1   1   1   1	Y	4.58	70.52	17.98		80.0	
		Z	4.69	70.49	18.00		80.0	
10494- AAC	LTE-TDD (SC-FDMA, 50% RB, 20 MHz, QPSK, UL Subframe=2,3,4,7,8,9)	X	5.60	75.75	19.64	2.23	80.0	± 9.6 %
7770	Qi Cit; OE Gabitanto 2,6,1,1,6,6,7	Y	5.37	76.02	19.87		80.0	
		Z	5.56	76.06	19.81		80.0	
10495- AAC	LTE-TDD (SC-FDMA, 50% RB, 20 MHz, 16-QAM, UL Subframe=2,3,4,7,8,9)	X	4.78	71.03	18.23	2.23	80.0	± 9.6 %
<u> </u>	10 Q/ tivi, GE Oubildino 2,0,111,0,0)	Υ	4.59	71.11	18.27		0.08	
***************************************		ż	4.71	71.14	18,28		80.0	
10496- AAC	LTE-TDD (SC-FDMA, 50% RB, 20 MHz, 64-QAM, UL Subframe=2,3,4,7,8,9)	X	4.83	70.65	18.12	2.23	80.0	± 9.6 %
		Υ	4.64	70.74	18.15		80.0	
		Z	4.75	70.76	18.17	***************************************	80.0	
10497- AAA	LTE-TDD (SC-FDMA, 100% RB, 1.4 MHz, QPSK, UL Subframe=2,3,4,7,8,9)	X	3,37	71.45	15.57	2.23	80.0	± 9.6 %
		Υ	2.72	69.17	13.95		80.0	
		Z	3.09	70.50	14.83		80.0	
10498- AAA	LTE-TDD (SC-FDMA, 100% RB, 1.4 MHz, 16-QAM, UL Subframe=2,3,4,7,8,9)	X	2.40	64.81	11.76	2.23	80.0	±9.6%
	,,,,,,,	Y	1.75	62.03	9.60		80.0	
		Z	2.07	63.39	10.68		80.0	
10499- AAA	LTE-TDD (SC-FDMA, 100% RB, 1.4 MHz, 64-QAM, UL Subframe=2,3,4,7,8,9)	X	2.32	64.18	11.33	2.23	80.0	± 9.6 %
		Υ	1.68	61.41	9.14		80.0	<u> </u>
		Z	1.99	62.76	10.23		80.0	
10500- AAA	LTE-TDD (SC-FDMA, 100% RB, 3 MHz, QPSK, UL Subframe=2,3,4,7,8,9)	Х	5.05	76.85	19.69	2.23	80.0	± 9.6 %
		Υ	4.98	77.59	19.85		80.0	1
		Z	5.12	77,53	19.88		80.0	
10501- AAA	LTE-TDD (SC-FDMA, 100% RB, 3 MHz, 16-QAM, UL Subframe=2,3,4,7,8,9)	X	4.38	71.91	17.55	2.23	80.0	± 9.6 %
		Y	4.19	72.01	17.27		80.0	
		Z	4.33	72.13	17.50		80.0	
10502- AAA	LTE-TDD (SC-FDMA, 100% RB, 3 MHz, 64-QAM, UL Subframe=2,3,4,7,8,9)	Х	4.41	71.66	17.40	2.23	80.0	± 9.6 %
		Υ	4.21	71.71	17.09		80.0	
		Z	4.36	71.85	17.33		80.0	
10503- AAC	LTE-TDD (SC-FDMA, 100% RB, 5 MHz, QPSK, UL Subframe=2,3,4,7,8,9)	Х	5.10	76.19	19.80	2.23	80.0	± 9.6 %
		Y	4.94	76.71	20.05		80.0	
		Z	5.10	76.67	19.99		80.0	
10504- AAC	LTE-TDD (SC-FDMA, 100% RB, 5 MHz, 16-QAM, UL Subframe=2,3,4,7,8,9)	Х	4,44	71.51	18.08	2.23	80.0	±9.6%
		Υ	4.28	71.74	18.06		80.0	
		Z	4.39	71.73	18.13		80.0	
10505- AAC	LTE-TDD (SC-FDMA, 100% RB, 5 MHz, 64-QAM, UL Subframe=2,3,4,7,8,9)	Х	4.51	71.23	18.00	2.23	80.0	± 9.6 %
		Υ	4.34	71.46	17.96		80.0	
		Z	4.45	71.44	18.03		80.0	
10506- AAC	LTE-TDD (SC-FDMA, 100% RB, 10 MHz, QPSK, UL Subframe=2,3,4,7,8,9)	X	5.55	75.59	19.57	2.23	80.0	± 9.6 %
		Υ	5.33	75.87	19.80		80.0	
		Z	5.51	75.90	19.73		80.0	ļ
10507- AAC	LTE-TDD (SC-FDMA, 100% RB, 10 MHz, 16-QAM, UL Subframe=2,3,4,7,8,9)	X	4.76	70.96	18.19	2.23	80.0	± 9.6 %
		Y	4.57	71.05	18.23		80.0	
		Z	4.69	71.07	18.24		80.0	

10508- AAC	LTE-TDD (SC-FDMA, 100% RB, 10 MHz, 64-QAM, UL Subframe=2,3,4,7,8,9)	Х	4.81	70.58	18.08	2.23	80.0	± 9.6 %
		Y	4.62	70.68	18.11		80.0	
		Z	4.73	70.68	18.12		80.0	
10509- AAC	LTE-TDD (SC-FDMA, 100% RB, 15 MHz, QPSK, UL Subframe=2,3,4,7,8,9)	X	5.59	73.58	18.84	2.23	80.0	± 9.6 %
		Y	5.39	73.76	19.02		80.0	<del>-</del>
		Z	5.53	73.76	18.95		80.0	
10510- AAC	LTE-TDD (SC-FDMA, 100% RB, 15 MHz, 16-QAM, UL Subframe=2,3,4,7,8,9)	Х	5.20	70.42	18.08	2.23	80.0	±9.6 %
		Υ	4.99	70.43	18.12		80.0	
		Z	5.11	70.45	18.12		80.0	
10511- AAC	LTE-TDD (SC-FDMA, 100% RB, 15 MHz, 64-QAM, UL Subframe=2,3,4,7,8,9)	X	5.22	70.10	18.00	2.23	80.0	±9.6 %
		Υ	5.03	70.13	18.04		80.0	
		Z	5.14	70.14	18.03		80.0	<u> </u>
10512- AAC	LTE-TDD (SC-FDMA, 100% RB, 20 MHz, QPSK, UL Subframe=2,3,4,7,8,9)	Х	6.02	75.44	19.39	2.23	80.0	± 9.6 %
		Υ	5.78	75.56	19.57		80.0	
10510		Z	5.97	75.65	19.51		80.0	
10513- AAC	LTE-TDD (SC-FDMA, 100% RB, 20 MHz, 16-QAM, UL Subframe=2,3,4,7,8,9)	X	5.12	70.82	18.23	2.23	80.0	± 9.6 %
		Υ	4.91	70.75	18.25	····	80.0	
40544	LTC TDD (OO FOLK)	Z	5.03	70.83	18.26		80.0	
10514- AAC	LTE-TDD (SC-FDMA, 100% RB, 20 MHz, 64-QAM, UL Subframe=2,3,4,7,8,9)	X	5.09	70.31	18.08	2.23	80.0	± 9.6 %
		Υ	4.90	70.27	18.11		80.0	
		Z	5.01	70.33	18.11		80.0	
10515- AAA	IEEE 802.11b WiFi 2.4 GHz (DSSS, 2 Mbps, 99pc duty cycle)	X	0.92	62.60	13.99	0.00	150.0	± 9.6 %
		Y	0.95	63.05	14.27		150.0	
10516-	IEEE 000 44h MEE 0 4 OU (DOOD E.E.	Z	0.91	62.72	14.07		150.0	
AAA	IEEE 802.11b WiFi 2.4 GHz (DSSS, 5.5 Mbps, 99pc duty cycle)	X	0.48	67.26	14.71	0.00	150.0	± 9.6 %
		Y	0.54	68.48	15.75		150.0	
10517-	IEEE 802,11b WiFi 2.4 GHz (DSSS, 11	Z	0.49 0.75	67.82	15.05	0.00	150.0	
AAA	Mbps, 99pc duty cycle)	Y	0.79	64.05 64.60	14.24	0.00	150.0	± 9.6 %
		Z	0.75	64.23	14.65 14.37		150.0 150.0	<u></u>
10518- AAB	IEEE 802.11a/h WiFi 5 GHz (OFDM, 9 Mbps, 99pc duty cycle)	X	4.52	66.69	16.06	0.00	150.0	± 9.6 %
		Υ	4.44	66.90	16.10		150.0	
		Z	4.47	66.75	16.07		150.0	
10519- AAB	IEEE 802.11a/h WiFi 5 GHz (OFDM, 12 Mbps, 99pc duty cycle)	Х	4.71	66.95	16.20	0.00	150.0	± 9.6 %
		Υ	4.60	67.11	16.21		150.0	
40500		Z	4.65	66.98	16.20		150.0	
10520- AAB	IEEE 802.11a/h WiFi 5 GHz (OFDM, 18 Mbps, 99pc duty cycle)	X	4.56	66.90	16.11	0.00	150.0	± 9.6 %
		Y	4.46	67.05	16.12		150.0	
10521- AAB	IEEE 802.11a/h WiFi 5 GHz (OFDM, 24 Mbps, 99pc duty cycle)	Z X	4.50 4.49	66.93 66.89	16.11 16.09	0.00	150.0 150.0	± 9.6 %
***		Y	4.39	67.03	16.11		150.0	
		Z	4.44	66.91	16.09		150.0	
10522- AAB	IEEE 802.11a/h WiFi 5 GHz (OFDM, 36 Mbps, 99pc duty cycle)	Х	4.55	66.96	16.17	0.00	150.0	± 9.6 %
		Υ	4.45	67.16	16.21		150.0	
		Z	4.50	67.02	16.19		150.0	

10500	IEEE 802.11a/h WiFi 5 GHz (OFDM, 48	X	4,43	66.81	16.00	0.00	150.0	± 9.6 %
10523- AAB	Mbps, 99pc duty cycle)					0.00		± 0.0 /a
		Y	4.35	67.05	16.07		150.0	
		Z	4.38	66.88	16.02		150.0	
10524- AAB	IEEE 802.11a/h WiFi 5 GHz (OFDM, 54 Mbps, 99pc duty cycle)	Х	4.50	66,89	16.14	0.00	150.0	± 9.6 %
		Υ	4.39	67.08	16.18		150.0	
		Z	4.44	66.94	16.15		150.0	
10525- AAB	IEEE 802.11ac WiFi (20MHz, MCS0, 99pc duty cycle)	Х	4.47	65.92	15.72	0.00	150.0	± 9.6 %
		Y	4.40	66.15	15.78		150.0	
		Z	4.43	65.98	15.74	2.00	150.0	. 0.0.0/
10526- AAB	IEEE 802.11ac WiFi (20MHz, MCS1, 99pc duty cycle)	X	4.65	66.29	15.87	0.00	150.0	± 9.6 %
		Y	4.55	66.47	15.91		150.0	
		Z	4.59	66.34	15.88	0.00	150.0	1000
10527- AAB	IEEE 802.11ac WiFi (20MHz, MCS2, 99pc duty cycle)	X	4.57	66.25	15.81	0.00	150.0	± 9.6 %
		Υ	4.47	66.43	15.85		150.0	
		Z	4.52	66.29	15.82		150.0	
10528- AAB	IEEE 802.11ac WiFi (20MHz, MCS3, 99pc duty cycle)	Х	4.58	66.27	15.84	0.00	150.0	± 9.6 %
		Υ	4.49	66.45	15.88		150.0	
		Z	4.53	66.31	15.85	0.00	150.0	± 9.6 %
10529- AAB	IEEE 802.11ac WiFi (20MHz, MCS4, 99pc duty cycle)	Х	4.58	66.27	15.84	0.00	150.0	± 9.6 %
		Y	4.49	66.45	15.88		150.0	
		Z	4.53	66.31	15.85	0.00	150.0	1000
10531- AAB	IEEE 802.11ac WiFi (20MHz, MCS6, 99pc duty cycle)	Х	4.58	66.38	15.85	0.00	150.0	± 9.6 %
		Υ	4.46	66.51	15.87		150.0	
		Z	4.52	66.40	15.86		150.0	
10532- AAB	IEEE 802.11ac WiFi (20MHz, MCS7, 99pc duty cycle)	Х	4.44	66.22	15.78	0.00	150.0	± 9.6 %
		Υ	4.33	66.36	15.80		150.0	
		Z	4.38	66.25	15.78		150.0	
10533- AAB	IEEE 802.11ac WiFi (20MHz, MCS8, 99pc duty cycle)	X	4.59	66.30	15.83	0.00	150.0	± 9.6 %
		Υ	4.49	66.51	15.88		150.0	ļ
		Z	4.54	66.36	15.84		150.0	
10534- AAB	IEEE 802.11ac WiFi (40MHz, MCS0, 99pc duty cycle)	Х	5.13	66.43	15.94	0.00	150.0	±9.6 %
		Υ	5.04	66.54	15.97		150.0	
		Z	5.08	66.45	15.95		150.0	
10535- AAB	IEEE 802.11ac WiFi (40MHz, MCS1, 99pc duty cycle)	Х	5.20	66.61	16.01	0.00	150.0	± 9.6 %
		Υ	5.10	66.71	16.05	ļ	150.0	<u> </u>
		Z	5.15	66.64	16.04		150.0	1.000
10536- AAB	IEEE 802.11ac WiFi (40MHz, MCS2, 99pc duty cycle)	Х	5.06	66.54	15.96	0.00	150.0	± 9.6 %
		Y	4.98	66.67	16.01		150.0	<u> </u>
		Z	5.01	66.57	15.98		150.0	
10537- AAB	IEEE 802.11ac WiFi (40MHz, MCS3, 99pc duty cycle)	X	5.12	66.52	15.95	0.00	150.0	± 9.6 %
		Y	5.03	66.63	15.99		150.0	
10538-	IEEE 802.11ac WiFi (40MHz, MCS4,	Z X	5.07 5.22	66.54 66.56	15.97 16.02	0.00	150.0 150.0	± 9.6 %
AAB	99pc duty cycle)			00.04	40.04	<u> </u>	150.0	-
		Y	5.11	66.64	16.04		150.0	
10515		Z	5.16	66.56	16.02	0.00	150.0	1069
10540- AAB	IEEE 802.11ac WiFi (40MHz, MCS6, 99pc duty cycle)	X	5.14	66.57	16.03	0.00	150.0	± 9.6 %
		Υ	5.04	66.62	16.05		150.0	
		Z	5.10	66.60	16.05		150.0	

10541-	IEEE 802.11ac WiFi (40MHz, MCS7,	V	EAA	00.40	15.50	I 600	1 4=0 =	1
AAB	99pc duty cycle)	X	5,11	66.43	15.96	0.00	150.0	±9.6%
		Y	5.02	66.51	15.98		150.0	
10542-	IEEE 802.11ac WiFi (40MHz, MCS8,	Z	5.07	66.45	15.97		150.0	
AAB	99pc duty cycle)		5.27	66.51	16.02	0.00	150.0	± 9.6 %
		Y	5.18	66.61	16.04		150.0	
10543-	IPEE 000 44 14/5" / 40141 - 14000	Z	5.22	66.53	16.03		150.0	
AAB	IEEE 802.11ac WiFi (40MHz, MCS9, 99pc duty cycle)	X	5.36	66.57	16.06	0.00	150.0	± 9.6 %
		Y	5.24	66.63	16.08		150.0	
10544-	IEEE 900 44 so MIEE (DOMNIE MOOD	Z	5.30	66.57	16.07		150.0	
AAB	IEEE 802.11ac WiFi (80MHz, MCS0, 99pc duty cycle)	X	5.43	66.55	15.94	0.00	150.0	± 9.6 %
		Y	5.37	66.65	15.97		150.0	
10545-	1555 000 44 M/S (00ML) 14004	Z	5.40	66.56	15.95		150.0	
AAB	IEEE 802.11ac WiFi (80MHz, MCS1, 99pc duty cycle)	Х	5.64	67.00	16.11	0.00	150.0	±9.6%
		Y	5.55	67.08	16.15		150.0	
10540		Z	5.60	67.02	16.13		150.0	
10546- AAB	IEEE 802.11ac WiFi (80MHz, MCS2, 99pc duty cycle)	X	5.50	66.78	16.02	0.00	150.0	± 9.6 %
		Y	5.41	66.80	16.02		150.0	
10547-	IFFE 000 44 MEET (COLUMN MOCO)	Z	5.46	66.76	16.01		150.0	
AAB	IEEE 802.11ac WiFi (80MHz, MCS3, 99pc duty cycle)	Х	5.58	66.83	16.03	0.00	150.0	± 9.6 %
		Y	5.49	66.87	16.05		150.0	
40540	1555 000 (4 ) 1415 (000 )	Z	5.53	66.81	16.03		150.0	
10548- AAB	IEEE 802.11ac WiFi (80MHz, MCS4, 99pc duty cycle)	Х	5.89	67.94	16.56	0.00	150.0	± 9.6 %
		Y	5.69	67.68	16.43		150.0	
		Z	5.80	67.83	16.51		150.0	
10550- AAB	IEEE 802.11ac WiFi (80MHz, MCS6, 99pc duty cycle)	X	5.53	66.79	16.03	0.00	150.0	± 9.6 %
·		Y	5.46	66.91	16.08		150.0	
40004		Z	5.49	66,81	16.05		150.0	
10551- AAB	IEEE 802.11ac WiFi (80MHz, MCS7, 99pc duty cycle)	X	5.53	66.82	16.01	0.00	150.0	± 9.6 %
		Y	5.44	66,85	16.02		150.0	
		Z	5.49	66.83	16.02		150.0	
10552- AAB	IEEE 802.11ac WiFi (80MHz, MCS8, 99pc duty cycle)	X	5.44	66.61	15.91	0.00	150.0	± 9.6 %
		Υ	5.38	66.72	15.95	4.4	150.0	
		Z	5.40	66.62	15.92		150.0	
10553- AAB	IEEE 802.11ac WiFi (80MHz, MCS9, 99pc duty cycle)	Х	5.53	66.66	15.96	0.00	150.0	± 9.6 %
		Y	5.45	66.72	15.99		150.0	
		Z	5.48	66.65	15.97		150.0	
10554- AAC	IEEE 802.11ac WiFi (160MHz, MCS0, 99pc duty cycle)	×	5.84	66.93	16.04	0.00	150.0	± 9.6 %
·		Y	5.78	67.01	16.06		150.0	
		Z	5.81	66.94	16.05		150.0	
10555- AAC	IEEE 802.11ac WiFi (160MHz, MCS1, 99pc duty cycle)	Х	5.98	67.25	16.17	0.00	150.0	± 9.6 %
		Y	5.90	67.29	16.19		150.0	
1000		Z	5.94	67.25	16.18		150.0	
10556- AAC	IEEE 802.11ac WiFi (160MHz, MCS2, 99pc duty cycle)	X	6.00	67.29	16.19	0.00	150.0	± 9.6 %
		Υ	5.93	67.35	16.21		150.0	
		Z	5.96	67.30	16.20		150.0	
10557- AAC	IEEE 802.11ac WiFi (160MHz, MCS3, 99pc duty cycle)	X	5.96	67.20	16.16	0.00	150.0	± 9.6 %
		Υ	5.88	67.23	16.17		150.0	
		Z	5.92	67.18	16.16		150,0	

10558- AAC	IEEE 802.11ac WiFi (160MHz, MCS4, 99pc duty cycle)	Х	6.01	67.37	16.26	0.00	150.0	± 9.6 %
		Y	5.92	67.38	16.26		150.0	
		Z	5.97	67.35	16.26	<u> </u>	150.0	
10560- AAC	IEEE 802.11ac WiFi (160MHz, MCS6, 99pc duty cycle)	X	6.01	67.21	16.22	0.00	150.0	± 9.6 %
-		Y	5.92	67.24	16.23		150.0	
		Z	5.96	67.19	16.22		150.0	
10561- AAC	IEEE 802.11ac WiFi (160MHz, MCS7, 99pc duty cycle)	Х	5.93	67.18	16.25	0.00	150.0	± 9.6 %
		Y	5.85	67.23	16.26		150.0	
		Ζ	5.89	67.18	16.25		150.0	
10562- AAC	IEEE 802.11ac WiFi (160MHz, MCS8, 99pc duty cycle)	X	6.07	67.61	16.46	0.00	150.0	± 9.6 %
		Υ	5.94	67.50	16.40		150.0	
		Ζ	6.01	67.54	16.43		150.0	
10563- AAC	IEEE 802.11ac WiFi (160MHz, MCS9, 99pc duty cycle)	Х	6.39	68.16	16.69	0.00	150.0	± 9.6 %
		Υ	6.02	67.41	16.31		150.0	
	***************************************	Z	6.19	67.71	16.48		150.0	
10564- AAA	IEEE 802.11g WiFi 2.4 GHz (DSSS- OFDM, 9 Mbps, 99pc duty cycle)	X	4.86	66.83	16.26	0.46	150.0	±9.6%
		Υ	4.78	67.03	16.31		150.0	
		Ζ	4.81	66.87	16.27		150.0	
10565- AAA	IEEE 802.11g WiFi 2.4 GHz (DSSS- OFDM, 12 Mbps, 99pc duty cycle)	Х	5.09	67.28	16.58	0.46	150.0	± 9.6 %
		Υ	4.98	67.43	16.60		150.0	i
		Z	5,03	67.31	16.59		150.0	
10566- AAA	IEEE 802.11g WiFi 2.4 GHz (DSSS- OFDM, 18 Mbps, 99pc duty cycle)	Х	4.93	67,13	16.40	0.46	150.0	±9.6 %
		Υ	4.82	67.27	16.42		150.0	
		Z	4.87	67.15	16.40		150.0	
10567- AAA	IEEE 802.11g WiFi 2.4 GHz (DSSS- OFDM, 24 Mbps, 99pc duty cycle)	X	4.95	67.50	16.74	0.46	150.0	± 9.6 %
		Y	4.84	67.61	16.74		150.0	
		Z	4.90	67.52	16.74		150.0	
10568- AAA	IEEE 802.11g WiFi 2.4 GHz (DSSS- OFDM, 36 Mbps, 99pc duty cycle)	X	4.85	66.93	16.19	0.46	150.0	± 9.6 %
		Y	4.74	67.12	16.24		150.0	
		Z	4.79	66.97	16.19		150.0	
10569- AAA	IEEE 802.11g WiFi 2.4 GHz (DSSS- OFDM, 48 Mbps, 99pc duty cycle)	Х	4.91	67.57	16.79	0.46	150.0	± 9.6 %
.,		Y	4.82	67.76	16.84		150.0	
		Z	4.86	67.64	16.82		150.0	
10570- AAA	IEEE 802.11g WiFi 2.4 GHz (DSSS- OFDM, 54 Mbps, 99pc duty cycle)	X	4.94	67.43	16.73	0.46	150.0	±9.6 %
		Υ	4.84	67.60	16.77		150.0	
		Z	4.89	67.48	16.75		150.0	
10571- AAA	IEEE 802.11b WiFi 2.4 GHz (DSSS, 1 Mbps, 90pc duty cycle)	Х	1.25	65.19	15.53	0.46	130.0	± 9.6 %
		Y	1.27	65.45	15.71		130.0	
		Ż	1.24	65.29	15.60		130.0	
10572- AAA	IEEE 802.11b WiFi 2.4 GHz (DSSS, 2 Mbps, 90pc duty cycle)	X	1.27	65.79	15.87	0.46	130.0	± 9.6 %
		Υ	1.28	66.03	16.05	-	130.0	
		Z	1.26	65.90	15.96		130.0	
10573- AAA	IEEE 802.11b WiFi 2.4 GHz (DSSS, 5.5 Mbps, 90pc duty cycle)	X	2.61	85.52	21.81	0.46	130.0	± 9.6 %
1		Y	2.97	88.51	23.34		130.0	
		Ż	3.01	88.05	22.71		130.0	
10574- AAA	IEEE 802.11b WiFi 2.4 GHz (DSSS, 11 Mbps, 90pc duty cycle)	X	1.44	71.64	18.59	0.46	130.0	± 9.6 %
	par adea add alaid	Y	1.44	71.68	18.74	1	130.0	1

10575- AAA	IEEE 802.11g WiFi 2.4 GHz (DSSS-	X	4.68	66.71	16.37	0.46	130.0	± 9.6 %
AAA	OFDM, 6 Mbps, 90pc duty cycle)	<del>  .</del> _	4.50					
		Y Z	4.59 4.63	66.91 66.76	16.41		130.0	1
10576-	IEEE 802.11g WiFi 2.4 GHz (DSSS-	X	4.70	66.86	16.38	0.46	130.0 130.0	± 9.6 %
AAA	OFDM, 9 Mbps, 90pc duty cycle)				10.70	0.40	100.0	1 3.0 %
		Y	4.61	67.07	16.47		130.0	
10577-	IEEE 802.11g WiFi 2.4 GHz (DSSS-	Z	4.65	66.92	16,44		130.0	
AAA	OFDM, 12 Mbps, 90pc duty cycle)		4.91	67.16	16.60	0.46	130.0	± 9.6 %
<del></del>		Y	4.79 4.85	67.31	16.62		130.0	
10578- AAA	IEEE 802.11g WiFi 2.4 GHz (DSSS- OFDM, 18 Mbps, 90pc duty cycle)	X	4.81	67.20 67.32	16.60 16.69	0.46	130.0 130.0	± 9.6 %
		Y	4.69	67.44	16.70		130.0	
40570		Z	4.75	67.35	16.70		130.0	
10579- AAA	IEEE 802.11g WiFi 2.4 GHz (DSSS- OFDM, 24 Mbps, 90pc duty cycle)	X	4.58	66.65	16.03	0.46	130.0	± 9.6 %
· · · · · · · · · · · · · · · · · · ·		Y	4.47	66.80	16.06		130.0	
10580-	IEEE 802.11g WiFi 2.4 GHz (DSSS-	Z	4.52	66.66	16.02		130.0	
AAA	OFDM, 36 Mbps, 90pc duty cycle)	^   _	4.63	66.68	16.05	0.46	130.0	± 9.6 %
*****		Z	4.52 4.57	66.87	16.11 16.05		130.0	
10581-	IEEE 802.11g WiFi 2.4 GHz (DSSS-	X	4.71	67.36	16.64	0.46	130.0 130.0	± 9.6 %
AAA	OFDM, 48 Mbps, 90pc duty cycle)					0.70		19.0 %
		Y	4.60	67.52	16.66		130.0	
10582- AAA	IEEE 802.11g WiFi 2.4 GHz (DSSS- OFDM, 54 Mbps, 90pc duty cycle)	X	4.65 4.53	67.41 66.42	16.65 15.83	0.46	130.0 130.0	± 9.6 %
	ST SWI, OF MISPS, COPE daily cycle)	Y	4.41	66.60	15.88		130.0	
		Z	4.46	66.43	15.82		130.0	
10583- AAB	IEEE 802.11a/h WiFi 5 GHz (OFDM, 6 Mbps, 90pc duty cycle)	Х	4.68	66.71	16.37	0.46	130.0	± 9.6 %
		Υ	4.59	66.91	16.41		130.0	
10584-	IEEE 802.11a/h WiFi 5 GHz (OFDM, 9	Z	4.63	66.76	16.38		130.0	
AAB	Mbps, 90pc duty cycle)	X	4.70	66.86	16.43	0.46	130.0	± 9.6 %
		Y	4.61	67.07	16.47		130.0	
10585- AAB	IEEE 802.11a/h WiFi 5 GHz (OFDM, 12 Mbps, 90pc duty cycle)	X	4.65 4.91	66.92 67.16	16.44 16.60	0.46	130.0 130.0	± 9.6 %
		Y	4.79	67.31	16,62		130.0	
		Z	4.85	67.20	16.60		130.0	
10586- AAB	IEEE 802.11a/h WiFi 5 GHz (OFDM, 18 Mbps, 90pc duty cycle)	Х	4.81	67.32	16.69	0.46	130.0	± 9.6 %
		Υ	4.69	67.44	16.70		130.0	
10587-	IEEE 902 44 of Wift E CUL (OFDM 24	Z	4.75	67.35	16.70		130.0	
AAB	IEEE 802.11a/h WiFi 5 GHz (OFDM, 24 Mbps, 90pc duty cycle)	X	4.58	66.65	16.03	0.46	130.0	± 9.6 %
		Y	4.47 4.52	66.80	16.06		130.0	
10588-	IEEE 802.11a/h WiFi 5 GHz (OFDM, 36	X	4.63	66.66 66.68	16.02 16.05	0.46	130.0 130.0	± 9.6 %
AAB	Mbps, 90pc duty cycle)	Y	4.52	66.87	16.11	V. <del>T</del> U	L	± 3.0 76
		Z	4.57	66.71	16.11		130.0 130.0	
10589- AAB	IEEE 802.11a/h WiFi 5 GHz (OFDM, 48 Mbps, 90pc duty cycle)	X	4.71	67.36	16.64	0.46	130.0	± 9.6 %
		Υ	4.60	67.52	16.66		130.0	
10500		Z	4.65	67.41	16.65		130.0	
10590- AAB	IEEE 802.11a/h WiFi 5 GHz (OFDM, 54 Mbps, 90pc duty cycle)	Х	4.53	66.42	15.83	0.46	130.0	± 9.6 %
		Y	4.41	66,60	15.88		130.0	
		Z	4.46	66.43	15.82		130.0	

10591-	IEEE 802.11n (HT Mixed, 20MHz,	X	4.83	66.77	16.47	0.46	130.0	± 9.6 %
AAB	MCS0, 90pc duty cycle)	<del></del>		60.00	16.50		130.0	
		Y	4.74	66.96	16.48		130.0	
		Z	4.78	66.82	16.60	0.46	130.0	± 9.6 %
10592- AAB	IEEE 802.11n (HT Mixed, 20MHz, MCS1, 90pc duty cycle)	X	4.98	67.10		0.40		2 3.0 70
		Y	4.87	67.27	16.63		130.0	
		Z	4.93	67.14	16.61		130.0	
10593- AAB	IEEE 802.11n (HT Mixed, 20MHz, MCS2, 90pc duty cycle)	X	4.91	67.02	16.48	0.46	130.0	± 9.6 %
		Y	4.80	67.17	16.51		130.0	
		Z	4.85	67.05	16.49		130.0	
10594- AAB	IEEE 802.11n (HT Mixed, 20MHz, MCS3, 90pc duty cycle)	X	4.96	67,18	16.63	0.46	130.0	± 9.6 %
		Y	4.85	67.33	16.66		130.0	
		Z	4.90	67.22	16.64		130.0	
10595- AAB	IEEE 802.11n (HT Mixed, 20MHz, MCS4, 90pc duty cycle)	X	4.93	67.14	16.53	0.46	130.0	± 9.6 %
		Y	4.82	67.31	16.57		130.0	
		Ż	4.87	67.18	16.54		130.0	
10596- AAB	IEEE 802.11n (HT Mixed, 20MHz, MCS5, 90pc duty cycle)	X	4.87	67.14	16.54	0.46	130.0	± 9.6 %
7010	Mood, cope daty cycley	Y	4.76	67.30	16.57		130.0	
		Z	4.81	67.18	16.54		130.0	
10597- AAB	IEEE 802.11n (HT Mixed, 20MHz, MCS6, 90pc duty cycle)	Х	4.82	67.05	16.42	0.46	130.0	± 9.6 %
7010	11000, 0000 daily 0,007	Y	4.71	67.19	16.44		130.0	
		Z	4.76	67.07	16.42		130.0	
10598- AAB	IEEE 802.11n (HT Mixed, 20MHz, MCS7, 90pc duty cycle)	X	4.80	67.28	16.68	0.46	130.0	± 9.6 %
AAD	West, sope daty cyclej	Y	4.69	67.37	16.67		130.0	
		Z	4.74	67.29	16.67		130.0	
10599-	IEEE 802.11n (HT Mixed, 40MHz,	X	5.50	67.33	16.69	0.46	130.0	± 9.6 %
AAB	MCS0, 90pc duty cycle)	Y	5.40	67.43	16.72		130.0	
		$\frac{1}{Z}$	5.46	67.38	16.72		130.0	
10600-	IEEE 802.11n (HT Mixed, 40MHz,	X	5.67	67.87	16.93	0.46	130.0	±9.6%
AAB	MCS1, 90pc duty cycle)	$\neg \uparrow_{Y}$	5.53	67.86	16.92		130.0	
		$\frac{1}{Z}$	5.61	67.87	16.94		130.0	
10601-	IEEE 802.11n (HT Mixed, 40MHz,	X	5.54	67.56	16.79	0.46	130.0	± 9.6 %
AAB	MCS2, 90pc duty cycle)	Y	5.42	67.61	16.80		130.0	
		Z	5.48	67.56	16.80		130.0	
10602- AAB	IEEE 802.11n (HT Mixed, 40MHz, MCS3, 90pc duty cycle)	X	5.63	67.58	16.72	0.46	130.0	± 9.6 %
VVD	Wicco, cope daty cycle)	Y	5.55	67.79	16.82		130.0	
		ż	5.59	67.64	16.76		130.0	
10603- AAB	IEEE 802.11n (HT Mixed, 40MHz, MCS4, 90pc duty cycle)	X	5.71	67.86	16,99	0.46	130.0	± 9.6 %
770	WOOT, Jopo daily Gyolo)	Y	5.61	68.00	17.05		130.0	
			5.65	67.89	17.01		130.0	
10604- AAB	IEEE 802.11n (HT Mixed, 40MHz, MCS5, 90pc duty cycle)	X	5.50	67.29	16.70	0.46	130.0	± 9.6 %
,,,,,	1	Y	5.49	67.68	16.88		130.0	
		Z	5.47	67.39	16.75		130.0	
10605- AAB	IEEE 802.11n (HT Mixed, 40MHz, MCS6, 90pc duty cycle)	X	5.63	67.69	16.90	0.46	130.0	± 9.6 %
		Y	5.53	67.80	16.94		130.0	
		Z	5.59	67.74	16.92		130.0	
10606- AAB	IEEE 802.11n (HT Mixed, 40MHz, MCS7, 90pc duty cycle)	X	5.39	67.07	16.45	0,46	130.0	± 9.6 %
טאט	,,,oo,, oopo daty oyolo,			07.40	40.45	1	130.0	
i		Υ	5.27	67.10	16.45	1	1 130.0	1

10607- AAB	IEEE 802.11ac WiFi (20MHz, MCS0, 90pc duty cycle)	Х	4.65	66.04	16.07	0.46	130.0	± 9.6 %
7770	sope duty cycle)	Y	4.58	66.26	40.40		100.0	
*****		Z	4.61	66.10	16.12 16.08		130.0 130.0	
10608- AAB	IEEE 802.11ac WiFi (20MHz, MCS1, 90pc duty cycle)	X	4.85	66.45	16.23	0.46	130.0	± 9.6 %
		Υ	4.74	66.63	16.28		130.0	
		Z	4.79	66.50	16.25		130.0	
10609- AAB	IEEE 802.11ac WiFi (20MHz, MCS2, 90pc duty cycle)	Х	4.74	66.30	16.07	0.46	130.0	± 9.6 %
		Υ	4.63	66.48	16.11		130.0	
10610-	IFFE 900 445 - WIFE (90M) - 14000	Z	4.68	66,35	16.08		130.0	
AAB	IEEE 802.11ac WiFi (20MHz, MCS3, 90pc duty cycle)	X	4.79	66.46	16.23	0.46	130.0	± 9.6 %
		Y	4.68	66.63	16.27		130.0	
10611-	IEEE 902 4400 WIE: /20MI I - MOOA	Z	4.73	66.50	16.25		130.0	
AAB	IEEE 802.11ac WiFi (20MHz, MCS4, 90pc duty cycle)	X	4.70	66.28	16.09	0.46	130.0	± 9.6 %
		Y	4.60	66.45	16.12		130.0	
10612-	IEEE 802.11ac WiFi (20MHz, MCS5,	Z	4.65	66.31	16.10		130.0	
AAB	90pc duty cycle)	X	4.72	66.43	16.13	0.46	130.0	± 9.6 %
		Y	4.60	66.61	16.18		130.0	
10613-	IEEE 802.11ac WiFi (20MHz, MCS6,	Z	4.66	66.47	16.14		130.0	
AAB	90pc duty cycle)	Х	4.72	66.33	16.02	0.46	130.0	± 9.6 %
		Y	4.60	66.47	16.05		130.0	
10614- AAB	IEEE 802.11ac WiFi (20MHz, MCS7, 90pc duty cycle)	Z X	4.66 4.66	66.35 66.50	16.02 16.24	0.46	130.0 130.0	± 9.6 %
, , , , ,	Sopo daty cycle)	Y	4,55	66.60	40.05		400.0	
		Z	4.60	66.62 66.53	16.25 16.25		130.0	
10615- AAB	IEEE 802.11ac WiFi (20MHz, MCS8, 90pc duty cycle)	X	4.71	66.12	15.87	0.46	130.0 130.0	± 9.6 %
····	John day Gjoloj	Y	4.60	66.33	15.93		130.0	
		T ż l	4.65	66.16	15.88		130.0	
10616- AAB	IEEE 802.11ac WiFi (40MHz, MCS0, 90pc duty cycle)	X	5.31	66.56	16.28	0.46	130.0	± 9.6 %
		Y	5.21	66.65	16.31		130.0	
		Z	5.26	66.57	16.29		130.0	
10617- AAB	IEEE 802.11ac WiFi (40MHz, MCS1, 90pc duty cycle)	X	5.38	66.74	16.35	0.46	130.0	± 9.6 %
		Y	5.29	66.86	16.39		130.0	
		Z	5.34	66.79	16.37		130.0	
10618- AAB	IEEE 802.11ac WiFi (40MHz, MCS2, 90pc duty cycle)	Х	5.26	66.74	16.36	0.46	130.0	± 9.6 %
		Y	5.18	66.87	16.40		130.0	
40046		Z	5.22	66.77	16.38		130.0	
10619- AAB	IEEE 802.11ac WiFi (40MHz, MCS3, 90pc duty cycle)	X	5.29	66.59	16.22	0.46	130.0	± 9.6 %
		Y	5.19	66.67	16.25		130.0	
40000	IEEE 000 44. WIE (40)	Z	5.23	66.58	16.22		130.0	
10620- AAB	IEEE 802.11ac WiFi (40MHz, MCS4, 90pc duty cycle)	X	5.38	66.62	16.29	0.46	130.0	± 9.6 %
		Y	5.27	66.70	16.31		130.0	
10621- AAB	IEEE 802.11ac WiFi (40MHz, MCS5, 90pc duty cycle)	Z X	5.32 5.37	66.62 66.71	16.29 16.45	0.46	130.0 130.0	± 9.6 %
NO	Jope duty cycle)	Υ	5.27	66.00	10.47		400.0	
***************************************		Z	5.32	66.80	16.47		130.0	
10622- AAB	IEEE 802.11ac WiFi (40MHz, MCS6, 90pc duty cycle)	X	5,32	66.74 66.89	16.47 16.53	0.46	130.0 130.0	± 9.6 %
		Y	5.29	66.97	16.55		130.0	
		Z	5.34	66.92	16.55			
			J.J4	UU.8Z	10.00		130.0	

10623-	IEEE 802.11ac WiFi (40MHz, MCS7,	X	5.26	66.41	16.17	0.46	130.0	± 9.6 %
AAB	90pc duty cycle)	^	3.20	00.41	10.17	0.40	100.0	± 0.0 70
<u>-</u>		Y	5.16	66.51	16.20		130.0	
		Z	5.21	66.44	16.19		130.0	
10624- AAB	IEEE 802.11ac WiFi (40MHz, MCS8, 90pc duty cycle)	X	5.45	66.63	16.34	0.46	130.0	± 9.6 %
		Y	5,35	66.71	16.36		130.0	
······································		Z	5.40	66.64	16.35		130.0	
10625- AAB	IEEE 802.11ac WiFi (40MHz, MCS9, 90pc duty cycle)	X	5.87	67.75	16.95	0.46	130.0	± 9.6 %
		Υ	5.59	67.32	16.72		130.0	
		Z	5.77	67.62	16.89		130.0	
10626- AAB	IEEE 802.11ac WiFi (80MHz, MCS0, 90pc duty cycle)	Х	5,59	66.61	16.24	0.46	130.0	± 9.6 %
		Y	5.53	66.71	16.27		130.0	
		Z	5.56	66.63	16.25	0.40	130.0	
10627- AAB	IEEE 802.11ac WiFi (80MHz, MCS1, 90pc duty cycle)	Х	5.86	67.23	16.51	0.46	130.0	± 9.6 %
		Y	5.77	67.31	16.54		130.0	·
		Z	5.82	67.26	16.53	<u> </u>	130.0	
10628- AAB	IEEE 802.11ac WIFi (80MHz, MCS2, 90pc duty cycle)	X	5.64	66.75	16.20	0.46	130.0	± 9.6 %
		Υ	5.54	66.76	16.20		130.0	
		Z	5.59	66.73	16.20	0.42	130.0	1000
10629- AAB	IEEE 802.11ac WiFi (80MHz, MCS3, 90pc duty cycle)	Х	5.74	66.86	16.25	0.46	130.0	± 9.6 %
		Y	5.63	66.85	16.25		130.0	
10630- AAB	IEEE 802.11ac WiFi (80MHz, MCS4,	X	5.67 6.27	66.78 68.62	16.22 17.13	0.46	130.0 130.0	± 9.6 %
AAD	90pc duty cycle)	Y	5.98	68.12	16.89		130.0	
		Z	6.16	68.44	17.05		130.0	
10631- AAB	IEEE 802.11ac WiFi (80MHz, MCS5, 90pc duty cycle)	X	6.08	68.18	17.10	0.46	130.0	±9.6 %
71710	oopo daty cyclo)	Y	5.89	67.92	16.96		130.0	
		Z	6.00	68.07	17.05		130.0	
10632- AAB	IEEE 802.11ac WiFi (80MHz, MCS6, 90pc duty cycle)	X	5,81	67.25	16.65	0.46	130.0	± 9.6 %
		Υ	5.73	67.36	16.70		130.0	
		Z	5.78	67.29	16.68		130.0	
10633- AAB	IEEE 802.11ac WiFi (80MHz, MCS7, 90pc duty cycle)	Х	5.70	66.88	16.30	0.46	130.0	± 9.6 %
		Υ	5.61	66.94	16.32		130.0	
		Z	5.64	66.86	16.29		130.0	
10634- AAB	IEEE 802.11ac WiFi (80MHz, MCS8, 90pc duty cycle)	Х	5.68	66.90	16.36	0.46	130.0	± 9.6 %
		Y	5.59	66.94	16.37		130.0	ļ
		Z	5.63	66.89	16.36		130.0	
10635- AAB	IEEE 802.11ac WiFi (80MHz, MCS9, 90pc duty cycle)	X	5.57	66.28	15.80	0.46	130.0	± 9.6 %
		Y	5.47	66.33	15.83		130.0	
		Z	5.52	66.25	15.79		130.0	
10636- AAC	IEEE 802.11ac WiFi (160MHz, MCS0, 90pc duty cycle)	X	6.01	67.00	16.34	0.46	130.0	± 9.6 %
		Y	5.95	67.08	16.37	-	130.0	1
10637-	IEEE 802.11ac WiFi (160MHz, MCS1,	Z X	5.98 6.18	67.00 67.41	16.35 16.53	0.46	130.0 130.0	± 9.6 %
AAC	90pc duty cycle)		6 10	67 45	16.54	+	130.0	
		Y	6.10	67.45	16.54	<u> </u>		<u> </u>
40000	1EEE 000 44 \0/25 /4005#11   \$4000	Z	6.14	67.41	16.54	0.46	130.0	± 9.6 %
10638- AAC	IEEE 802.11ac WiFi (160MHz, MCS2, 90pc duty cycle)	X	6.18	67.38	16.49	0,46	130.0	19.0 %
		Y	6.10	67.42	16.51	1	130.0	-
í		Z	6.14	67.38	16.50	1	130.0	1

10639- AAC	IEEE 802.11ac WiFi (160MHz, MCS3, 90pc duty cycle)	X	6.15	67.32	16.51	0.46	130.0	± 9.6 %
AAO	aope daty cycle)	Y	6.07	67.34	16.50	ļ	120.0	
		Ż	6.11	67.30	16.50		130.0 130.0	
10640- AAC	IEEE 802.11ac WiFi (160MHz, MCS4, 90pc duty cycle)	X	6.17	67.36	16.47	0.46	130.0	± 9.6 %
		Υ	6.07	67.36	16.47		130.0	
		Z	6.11	67.32	16.45		130.0	
10641- AAC	IEEE 802.11ac WiFi (160MHz, MCS5, 90pc duty cycle)	Х	6.20	67.22	16.42	0.46	130.0	± 9.6 %
		Y	6.14	67.34	16.48		130.0	
10642-	IEEE 902 44 co WEE (400MH- MOOO	Z	6.17	67.26	16.44		130.0	
AAC	IEEE 802.11ac WiFi (160MHz, MCS6, 90pc duty cycle)	X	6.24	67.47	16.71	0.46	130.0	± 9.6 %
		Y	6.15	67.50	16.71		130.0	
10643-	IEEE 802.11ac WiFi (160MHz, MCS7,	Z	6.19	67.46	16.71		130.0	
AAC	90pc duty cycle)	X	6.08	67.18	16.46	0.46	130.0	± 9.6 %
		Y	6.01	67.25	16.50		130.0	
10644-	IEEE 802.11ac WiFi (160MHz, MCS8,	Z	6.04	67.18	16.47		130.0	
AAC AAC	90pc duty cycle)	X	6.27	67.76	16.77	0.46	130.0	± 9.6 %
		Y	6.11	67.57	16.67		130.0	
10645-	IEEE 802.11ac WiFi (160MHz, MCS9,	Z	6.19	67.64	16.72		130.0	
AAC	90pc duty cycle)	X	6.75	68.75	17.22	0.46	130.0	± 9.6 %
		Y	6.24	67.62	16.66		130.0	
10646- AAD	LTE-TDD (SC-FDMA, 1 RB, 5 MHz, QPSK, UL Subframe=2,7)	Z X	6.47 46.96	68.11 124.69	16.92 40.77	9.30	130.0 60.0	± 9.6 %
	GI ON, OE SUBMUNC-2,17)	Y	100.00	148.37	48.20		60.0	
		Z	67.01	134.85	43.85		60.0	
10647- AAC	LTE-TDD (SC-FDMA, 1 RB, 20 MHz, QPSK, UL Subframe=2,7)	Х	46.42	125.36	41.11	9.30	60.0	± 9.6 %
	•	Y	100.00	149.72	48.78		60.0	
		Z	63.71	134.73	44.00		60.0	
10648- AAA	CDMA2000 (1x Advanced)	X	0.63	62.54	9.79	0.00	150.0	± 9.6 %
***************************************		Υ	0.58	62.24	9.19		150.0	
		Z	0.59	62.30	9.35		150.0	
10652- AAB	LTE-TDD (OFDMA, 5 MHz, E-TM 3.1, Clipping 44%)	Х	4.19	68.34	17.06	2.23	80.0	± 9.6 %
		Υ	4.08	68.62	17.03		80.0	
		Z	4.14	68.48	17.06		80.0	
10653- AAB	LTE-TDD (OFDMA, 10 MHz, E-TM 3.1, Clipping 44%)	X	4.68	67.61	17.18	2.23	80.0	± 9.6 %
		Υ	4.56	67.77	17.19		80.0	
10654-	THE TOD (OCDAA) ACARL C TAAC	Z	4.62	67.66	17.19		80,0	
AAB	LTE-TDD (OFDMA, 15 MHz, E-TM 3.1, Clipping 44%)	X	4.63	67.27	17.19	2.23	80.0	± 9.6 %
		Y	4.54	67.39	17.21		80.0	
10655-	LTE-TDD (OFDMA, 20 MHz, E-TM 3.1,	Z X	4.58	67.31	17.20	0.00	80.0	1000
AAB	Clipping 44%)		4.69	67.27	17.23	2.23	80.0	± 9.6 %
		Y	4.60	67.35	17.25		80.0	
10658- AAA	Pulse Waveform (200Hz, 10%)	X	4.64 19.17	67.28 92.59	17.23 24.24	10.00	80.0 50.0	± 9.6 %
		Y	41.94	104.68	27.26		50.0	
		Z	24.50	96.17	24.98		50.0	
10659- AAA	Pulse Waveform (200Hz, 20%)	X	100.00	114.36	28.32	6.99	60.0	± 9.6 %
***************************************		Υ	100.00	114.20	27.89		60.0	
					21.00		00.0	

10660- AAA	Pulse Waveform (200Hz, 40%)	X	100.00	111.43	25.50	3.98	80.0	± 9.6 %
		Y	100.00	112.46	25.73		80.0	
· · · · · · · · · · · · · · · · · · ·		Z	100.00	110.79	25.07		80.0	
10661- AAA	Pulse Waveform (200Hz, 60%)	X	100.00	110.47	23.74	2.22	100.0	± 9.6 %
		Y	100.00	113.22	24.78		100.0	
***********		Z	100.00	109.90	23.38		100.0	
10662- AAA	Pulse Waveform (200Hz, 80%)	Х	100.00	107.83	20.92	0.97	120.0	± 9.6 %
		Y	100.00	115.39	23.98		120.0	
		Z	100.00	107.00	20.48		120.0	

^E Uncertainty is determined using the max. deviation from linear response applying rectangular distribution and is expressed for the square of the field value.

#### Calibration Laboratory of Schmid & Partner Engineering AG Zeughausstrasse 43, 8004 Zurich, Switzerland





S Schweizerischer Kalibrierdienst
C Service suisse d'étalonnage
Servizio svizzero di taratura
Swiss Calibration Service

Accredited by the Swiss Accreditation Service (SAS)

The Swiss Accreditation Service is one of the signatories to the EA

Multilateral Agreement for the recognition of calibration certificates

Accreditation No.: SCS 0108

Client

PC Test

Certificate No: EX3-7357_Apr18

# **CALIBRATION CERTIFICATE**

Object

EX3DV4 - SN:7357

Calibration procedure(s)

QA CAL-01.v9, QA CAL-12.v9, QA CAL-14.v4, QA CAL-23.v5,

QA CAL-25.v6

Calibration procedure for dosimetric E-field probes

2N 5-01-208

Calibration date:

April 18, 2018

This calibration certificate documents the traceability to national standards, which realize the physical units of measurements (SI). The measurements and the uncertainties with confidence probability are given on the following pages and are part of the certificate.

All calibrations have been conducted in the closed laboratory facility; environment temperature (22 ± 3)°C and humidity < 70%.

Calibration Equipment used (M&TE critical for calibration)

Primary Standards	iD	Cal Date (Certificate No.)	Scheduled Calibration
Power meter NRP	SN: 104778	04-Apr-18 (No. 217-02672/02673)	Apr-19
Power sensor NRP-Z91	SN: 103244	04-Apr-18 (No. 217-02672)	Apr-19
Power sensor NRP-Z91	SN: 103245	04-Apr-18 (No. 217-02673)	Apr-19
Reference 20 dB Attenuator	SN: S5277 (20x)	04-Apr-18 (No. 217-02682)	Apr-19
Reference Probe ES3DV2	SN: 3013	30-Dec-17 (No. ES3-3013_Dec17)	Dec-18
DAE4	SN: 660	21-Dec-17 (No. DAE4-660_Dec17)	Dec-18
Secondary Standards	ID	Check Date (in house)	Scheduled Check
Power meter E4419B	SN: GB41293874	06-Apr-16 (in house check Jun-16)	In house check: Jun-18
Power sensor E4412A	SN: MY41498087	06-Apr-16 (in house check Jun-16)	In house check: Jun-18
Power sensor E4412A	SN: 000110210	06-Apr-16 (in house check Jun-16)	In house check: Jun-18
RF generator HP 8648C	SN: US3642U01700	04-Aug-99 (in house check Jun-16)	In house check; Jun-18
Network Analyzer HP 8753E	SN: US37390585	18-Oct-01 (in house check Oct-17)	In house check: Oct-18

Calibrated by:

Name

Function

Claudio Leubler

Laboratory Technician

Approved by:

Katja Pokovic

Technical Manager

Issued: April 19, 2018

This calibration certificate shall not be reproduced except in full without written approval of the laboratory.

Certificate No: EX3-7357_Apr18

Page 1 of 39

# **Calibration Laboratory of**

Schmid & Partner
Engineering AG
Zeughausstrasse 43, 8004 Zurich, Switzerland





S Schweizerischer Kalibrierdienst
C Service suisse d'étalonnage
S Servizio svizzero di taratura

Accreditation No.: SCS 0108

**Swiss Calibration Service** 

Accredited by the Swiss Accreditation Service (SAS)

The Swiss Accreditation Service is one of the signatories to the EA Multilateral Agreement for the recognition of calibration certificates

#### Glossary:

TSL NORMx,y,z tissue simulating liquid sensitivity in free space

ConvF 77

sensitivity in TSL / NORMx,y,z diode compression point

CF

crest factor (1/duty_cycle) of the RF signal

A, B, C, D

modulation dependent linearization parameters

Polarization φ

φ rotation around probe axis

Polarization 9

9 rotation around an axis that is in the plane normal to probe axis (at measurement center),

i.e., 9 = 0 is normal to probe axis

Connector Angle

information used in DASY system to align probe sensor X to the robot coordinate system

#### Calibration is Performed According to the Following Standards:

- a) IEEE Std 1528-2013, "IEEE Recommended Practice for Determining the Peak Spatial-Averaged Specific Absorption Rate (SAR) in the Human Head from Wireless Communications Devices: Measurement Techniques", June 2013
- b) IEC 62209-1, ", "Measurement procedure for the assessment of Specific Absorption Rate (SAR) from handheld and body-mounted devices used next to the ear (frequency range of 300 MHz to 6 GHz)", July 2016
- c) IEC 62209-2, "Procedure to determine the Specific Absorption Rate (SAR) for wireless communication devices used in close proximity to the human body (frequency range of 30 MHz to 6 GHz)", March 2010
- d) KDB 865664, "SAR Measurement Requirements for 100 MHz to 6 GHz"

#### Methods Applied and Interpretation of Parameters:

- NORMx,y,z: Assessed for E-field polarization 9 = 0 (f ≤ 900 MHz in TEM-cell; f > 1800 MHz: R22 waveguide). NORMx,y,z are only intermediate values, i.e., the uncertainties of NORMx,y,z does not affect the E²-field uncertainty inside TSL (see below ConvF).
- NORM(f)x,y,z = NORMx,y,z * frequency_response (see Frequency Response Chart). This linearization is
  implemented in DASY4 software versions later than 4.2. The uncertainty of the frequency response is included
  in the stated uncertainty of ConvF.
- DCPx,y,z: DCP are numerical linearization parameters assessed based on the data of power sweep with CW signal (no uncertainty required). DCP does not depend on frequency nor media.
- PAR: PAR is the Peak to Average Ratio that is not calibrated but determined based on the signal characteristics
- Ax,y,z; Bx,y,z; Cx,y,z; Dx,y,z; VRx,y,z: A, B, C, D are numerical linearization parameters assessed based on the data of power sweep for specific modulation signal. The parameters do not depend on frequency nor media. VR is the maximum calibration range expressed in RMS voltage across the diode.
- ConvF and Boundary Effect Parameters: Assessed in flat phantom using E-field (or Temperature Transfer Standard for f ≤ 800 MHz) and inside waveguide using analytical field distributions based on power measurements for f > 800 MHz. The same setups are used for assessment of the parameters applied for boundary compensation (alpha, depth) of which typical uncertainty values are given. These parameters are used in DASY4 software to improve probe accuracy close to the boundary. The sensitivity in TSL corresponds to NORMx,y,z * ConvF whereby the uncertainty corresponds to that given for ConvF. A frequency dependent ConvF is used in DASY version 4.4 and higher which allows extending the validity from ± 50 MHz to ± 100 MHz.
- Spherical isotropy (3D deviation from isotropy): in a field of low gradients realized using a flat phantom exposed by a patch antenna.
- Sensor Offset: The sensor offset corresponds to the offset of virtual measurement center from the probe tip (on probe axis). No tolerance required.
- Connector Angle: The angle is assessed using the information gained by determining the NORMx (no uncertainty required).

Certificate No: EX3-7357_Apr18 Page 2 of 39

# Probe EX3DV4

SN:7357

Manufactured: February 5, 2015

Calibrated:

April 18, 2018

Calibrated for DASY/EASY Systems

(Note: non-compatible with DASY2 system!)

## DASY/EASY - Parameters of Probe: EX3DV4 - SN:7357

#### **Basic Calibration Parameters**

	Sensor X	Sensor Y	Sensor Z	Unc (k=2)
Norm $(\mu V/(V/m)^2)^A$	0.37	0.48	0.40	± 10.1 %
DCP (mV) ⁸	89.1	99.1	96.4	

#### **Modulation Calibration Parameters**

UID	Communication System Name		A dB	B dB√μV	С	D dB	VR mV	Unc ^t (k=2)
0	CW	Х	0.0	0,0	1.0	0.00	151.5	±2.7 %
		Y	0.0	0.0	1.0		139.1	
		Z	0.0	0.0	1.0		158.4	

Note: For details on UID parameters see Appendix.

#### **Sensor Model Parameters**

	C1 fF	C2 fF	α V ⁻¹	T1 ms.V ⁻²	T2 ms.V ⁻¹	T3 ms	T4 V ⁻²	T5 V ⁻¹	Т6
X	37.91	303.3	40.25	6.413	0.832	4.998	0.00	0.454	1.006
Υ	48.33	363.1	36.01	10.58	0.113	5.100	0.00	0.458	1.004
Z	39.38	305.2	38.03	5.76	0.610	5.046	0.00	0.461	1.008

The reported uncertainty of measurement is stated as the standard uncertainty of measurement multiplied by the coverage factor k=2, which for a normal distribution corresponds to a coverage probability of approximately 95%.

^A The uncertainties of Norm X,Y,Z do not affect the E²-field uncertainty inside TSL (see Pages 5 and 6).

Numerical linearization parameter: uncertainty not required.

E Uncertainty is determined using the max. deviation from linear response applying rectangular distribution and is expressed for the square of the field value.

# DASY/EASY - Parameters of Probe: EX3DV4 - SN:7357

#### Calibration Parameter Determined in Head Tissue Simulating Media

f (MHz) ^c	Relative Permittivity ^F	Conductivity (S/m) ^F	ConvF X	ConvF Y	ConvF Z	Alpha ^G	Depth ^G (mm)	Unc (k=2)
64	54.2	0.75	14.92	14.92	14.92	0.00	1,00	± 13.3 %
150	52.3	0.76	13.49	13.49	13.49	0.00	1.00	± 13.3 %
300	45.3	0.87	12.37	12.37	12,37	0.08	1.20	± 13.3 %
450	43.5	0.87	11.17	11.17	11.17	0.14	1.20	± 13.3 %
750	41.9	0.89	10.50	10.50	10.50	0.45	0.85	± 12.0 %
835	41.5	0.90	10.11	10.11	10.11	0.37	0.93	± 12.0 %
1750	40.1	1.37	8.80	8.80	8.80	0.38	0.86	± 12.0 %
1900	40.0	1.40	8.47	8.47	8.47	0.18	0.83	± 12.0 %
2300	39.5	1.67	7.83	7.83	7.83	0.33	0.86	± 12.0 %
2450	39.2	1.80	7.43	7.43	7.43	0.37	0.89	± 12.0 %
2600	39.0	1.96	7.13	7.13	7.13	0.27	0.98	± 12.0 %
5250	35.9	4.71	5.62	5.62	5.62	0.35	1.80	± 13.1 %
5600	35.5	5.07	4.93	4.93	4.93	0.40	1.80	± 13.1 %
5750	35.4	5.22	5.23	5.23	5.23	0.40	1.80	± 13.1 %

^c Frequency validity above 300 MHz of ± 100 MHz only applies for DASY v4.4 and higher (see Page 2), else it is restricted to ± 50 MHz. The uncertainty is the RSS of the ConvF uncertainty at calibration frequency and the uncertainty for the indicated frequency band. Frequency validity below 300 MHz is ± 10, 25, 40, 50 and 70 MHz for ConvF assessments at 30, 64, 128, 150 and 220 MHz respectively. Above 5 GHz frequency validity can be extended to ± 110 MHz.

validity can be extended to ± 110 MHz.

F At frequencies below 3 GHz, the validity of tissue parameters (ε and σ) can be relaxed to ± 10% if liquid compensation formula is applied to measured SAR values. At frequencies above 3 GHz, the validity of tissue parameters (ε and σ) is restricted to ± 5%. The uncertainty is the RSS of the ConvF uncertainty for indicated target tissue parameters.

the ConvF uncertainty for indicated target tissue parameters.

Galpha/Depth are determined during calibration. SPEAG warrants that the remaining deviation due to the boundary effect after compensation is always less than ± 1% for frequencies below 3 GHz and below ± 2% for frequencies between 3-6 GHz at any distance larger than half the probe tip diameter from the boundary.

### DASY/EASY - Parameters of Probe: EX3DV4 - SN:7357

#### Calibration Parameter Determined in Body Tissue Simulating Media

f (MHz) ^C	Relative Permittivity ^F	Conductivity (S/m) F	ConvF X	ConvF Y	ConvF Z	Alpha ^G	Depth ^G (mm)	Unc (k=2)
150	61.9	0.80	12.99	12.99	12.99	0.00	1.00	± 13.3 %
300	58.2	0.92	12.08	12.08	12.08	0.05	1.20	± 13.3 %
450	56.7	0.94	11.52	11.52	11.52	0.08	1.20	± 13.3 %
750	55.5	0.96	10.37	10.37	10.37	0.47	0.85	± 12.0 %
835	55.2	0.97	10.17	10.17	10.17	0.37	0.93	± 12.0 %
1750	53.4	1.49	8.43	8.43	8.43	0.37	0.86	± 12.0 %
1900	53.3	1.52	8.08	8.08	8.08	0.36	0.83	± 12.0 %
2300	52.9	1.81	7.74	7.74	7.74	0.38	0.85	± 12.0 %
2450	52.7	1.95	7.60	7.60	7.60	0.35	0.88	± 12.0 %
2600	52.5	2.16	7.44	7.44	7.44	0.33	0.93	± 12.0 %
5250	48.9	5.36	4.78	4.78	4.78	0.50	1.80	± 13.1 %
5600	48.5	5.77	4.20	4.20	4.20	0.50	1.80	± 13.1 %
5750	48.3	5.94	4.21	4.21	4.21	0.50	1.80	± 13.1 %

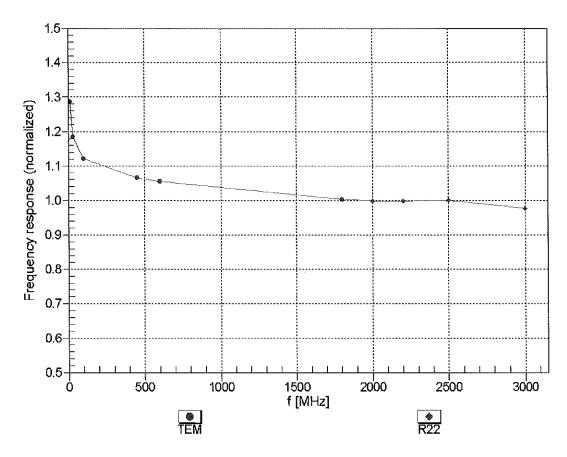
^c Frequency validity above 300 MHz of  $\pm$  100 MHz only applies for DASY v4.4 and higher (see Page 2), else it is restricted to  $\pm$  50 MHz. The uncertainty is the RSS of the ConvF uncertainty at calibration frequency and the uncertainty for the indicated frequency band. Frequency validity below 300 MHz is  $\pm$  10, 25, 40, 50 and 70 MHz for ConvF assessments at 30, 64, 128, 150 and 220 MHz respectively. Above 5 GHz frequency validity can be extended to  $\pm$  110 MHz.

Certificate No: EX3-7357_Apr18

F At frequencies below 3 GHz, the validity of tissue parameters (ε and σ) can be relaxed to  $\pm$  10% if liquid compensation formula is applied to measured SAR values. At frequencies above 3 GHz, the validity of tissue parameters (ε and σ) is restricted to  $\pm$  5%. The uncertainty is the RSS of the ConvF uncertainty for indicated target tissue parameters.

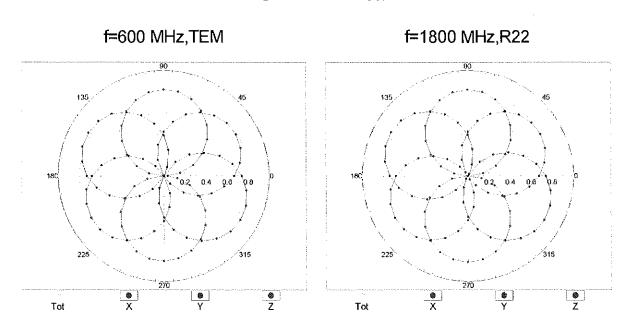
⁶ Alpha/Depth are determined during calibration. SPEAG warrants that the remaining deviation due to the boundary effect after compensation is always less than ± 1% for frequencies below 3 GHz and below ± 2% for frequencies between 3-6 GHz at any distance larger than half the probe tip diameter from the boundary.

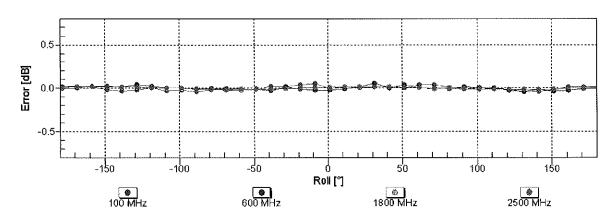
# Frequency Response of E-Field (TEM-Cell:ifi110 EXX, Waveguide: R22)



Uncertainty of Frequency Response of E-field: ± 6.3% (k=2)

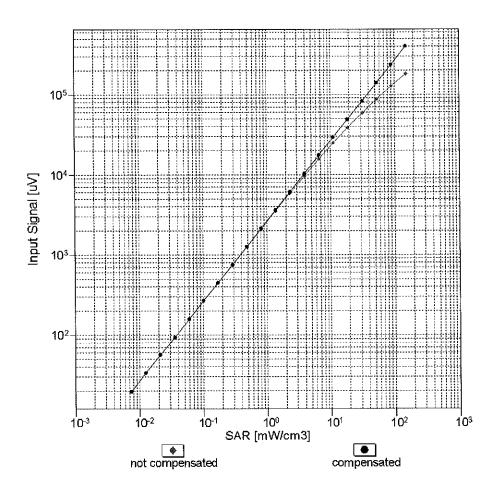
# Receiving Pattern ( $\phi$ ), $\vartheta = 0^{\circ}$

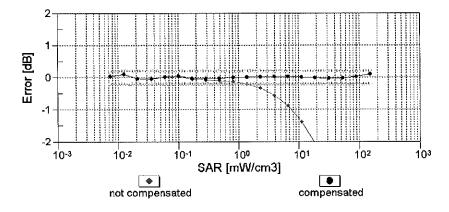




Uncertainty of Axial Isotropy Assessment: ± 0.5% (k=2)

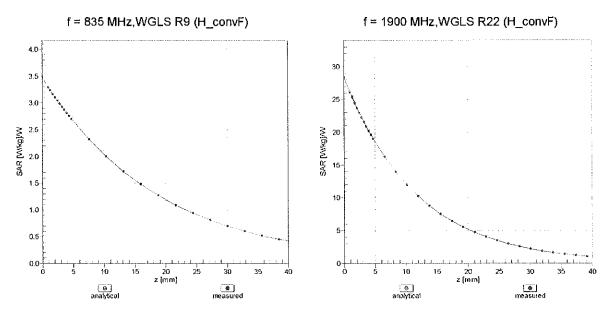
# Dynamic Range f(SAR_{head}) (TEM cell , f_{eval}= 1900 MHz)



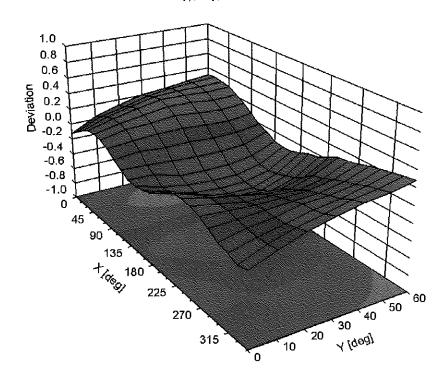



Uncertainty of Linearity Assessment: ± 0.6% (k=2)

### **Conversion Factor Assessment**



# Deviation from Isotropy in Liquid Error (φ, θ), f = 900 MHz





# DASY/EASY - Parameters of Probe: EX3DV4 - SN:7357

#### **Other Probe Parameters**

Sensor Arrangement	Triangular
Connector Angle (°)	11.4
Mechanical Surface Detection Mode	enabled
Optical Surface Detection Mode	disabled
Probe Overall Length	337 mm
Probe Body Diameter	10 mm
Tip Length	9 mm
Tip Diameter	2.5 mm
Probe Tip to Sensor X Calibration Point	1 mm
Probe Tip to Sensor Y Calibration Point	1 mm
Probe Tip to Sensor Z Calibration Point	1 mm
Recommended Measurement Distance from Surface	1.4 mm

**Appendix: Modulation Calibration Parameters** 

ÜID	lix: Modulation Calibration Parar Communication System Name		A dB	B dBõV	С	D dB	VR mV	Max Unc ^E (k=2)
0	CW	Х	0.00	0.00	1.00	0.00	151.5	± 2.7 %
		Υ	0.00	0.00	1.00		139.1	
		Z	0.00	0.00	1.00		158.4	
10010- CAA	SAR Validation (Square, 100ms, 10ms)	·X	1.67	61.93	7.65	10.00	20.0	± 9.6 %
		Y	2.82	69.17	11.50		20.0	
		Ζ	1.68	62.20	7.72		20.0	
10011- CAB	UMTS-FDD (WCDMA)	Х	0.91	67.36	14.64	0.00	150.0	± 9.6 %
		Υ	1.03	67.52	15.32		150.0	
		Ζ	0.87	67.00	14.33		150.0	
10012- CAB	IEEE 802.11b WiFi 2.4 GHz (DSSS, 1 Mbps)	Х	1.03	63.20	14.83	0.41	150.0	± 9.6 %
****		Υ	1.15	63.79	15.34		150.0	
		Z	1.01	63.27	14.81		150.0	
10013- CAB	IEEE 802.11g WiFi 2.4 GHz (DSSS- OFDM, 6 Mbps)	Х	4.63	66,39	16.96	1.46	150.0	± 9.6 %
		Υ	4.87	66.69	17.19		150.0	
		Z	4.64	66.53	16.99		150.0	
10021- D <b>A</b> C	GSM-FDD (TDMA, GMSK)	Х	3.67	70.27	12.79	9.39	50,0	± 9.6 %
		Υ	100.00	116,17	27.83		50.0	
		Z	17.04	87.58	18.77		50.0	
10023- DAC	GPRS-FDD (TDMA, GMSK, TN 0)	X	3.48	69.40	12.45	9.57	50.0	± 9.6 %
		Υ	100.00	115.39	27.52		50.0	
		Z	8.91	80.25	16.55		50.0	
10024- DAC	GPRS-FDD (TDMA, GMSK, TN 0-1)	Х	1.80	66.18	9.84	6.56	60.0	±9.6%
		Υ	100.00	120.19	28.55		60.0	
		Z	100.00	103.30	20.82		60.0	
10025- DAC	EDGE-FDD (TDMA, 8PSK, TN 0)	Х	3.42	64.49	22.34	12.57	50.0	± 9.6 %
		Y	6.04	85.62	35.55		50.0	
		Z	3.44	65.04	22.85		50.0	
10026- DAC	EDGE-FDD (TDMA, 8PSK, TN 0-1)	Х	6.25	83.47	29.08	9.56	60.0	±9.6 %
		Υ	9.24	95.88	35.47		60.0	
		Z	6.56	85.41	30.17	·	60.0	
10027- DAC	GPRS-FDD (TDMA, GMSK, TN 0-1-2)	Х	0.96	63.24	7.67	4.80	80.0	± 9.6 %
		Υ	100.00	125.59	30.06		80.0	
		Z	100.00	100.14	18.62	ļ	80.0	
10028- DAC	GPRS-FDD (TDMA, GMSK, TN 0-1-2-3)	Х	0.48	60.36	5.50	3.55	100.0	± 9.6 %
		Υ	100.00	132.37	32.13		100.0	
		Z	99.97	95.45	15.98		100.0	
10029- DAC	EDGE-FDD (TDMA, 8PSK, TN 0-1-2)	Х	4.19	75.28	24.64	7.80	80.0	± 9.6 %
		Υ	5.35	81.78	28.49		80.0	
10030-	IEEE 802.15.1 Bluetooth (GFSK, DH1)	Z X	4.26 1.09	76.21 63.09	25.31 7.76	5.30	80.0 70.0	± 9.6 %
CAA		1	400.00	400.44	00.00		70.0	
		Y	100.00	120.14	28.06	<u> </u>	70.0	
10024	JEEE 900 45 4 Division to (OFOX DUO)	Z	4.93	76.05	12.90	4.00	70.0	+060
10031- CAA	IEEE 802.15.1 Bluetooth (GFSK, DH3)	X	0.27	60.00	3.17	1.88	100.0	± 9.6 %
		Y	100.00	135.00	31.47	1	100.0	1
		Z	0.26	60.00	3.07	1	100.0	1

10032-	IEEE 802.15.1 Bluetooth (GFSK, DH5)	Х	27.08	314.20	3,36	1.17	100.0	± 9.6 %
CAA		Υ	400.00	440.00	05.00		400.0	
		Z	100.00 1.21	149.06 330.96	35.68 55.77		100.0 100.0	
10033- CAA	IEEE 802.15.1 Bluetooth (PI/4-DQPSK, DH1)	X	3.08	73.10	16.00	5.30	70.0	± 9.6 %
		Υ	100.00	136.30	37.75		70.0	
		Z	7.37	86.92	21.69		70.0	
10034- CAA	IEEE 802.15.1 Bluetooth (PI/4-DQPSK, DH3)	Х	1.25	65.91	11.39	1.88	100.0	± 9.6 %
		Υ	5.27	87.77	22.72		100.0	
		Z	1.70	70.42	13.93		100.0	
10035- CAA	IEEE 802.15.1 Bluetooth (PI/4-DQPSK, DH5)	X	0.99	64.64	10.52	1.17	100.0	± 9.6 %
		Y	2.59	77.96	18.88		100.0	
10036-	IEEE 802.15.1 Bluetooth (8-DPSK, DH1)	X	1.19 3.48	67.26 74.91	12.19 16.77	E 20	100.0	1060/
CAA	IEEE 002.13.1 Bide(00th (6-DPSK, DH1)					5.30	70.0	± 9.6 %
		Y Z	100.00 11.33	136.90 93.27	38.02 23.71	·	70.0	
10037- CAA	IEEE 802.15.1 Bluetooth (8-DPSK, DH3)	X	1.18	65.50	11.18	1.88	100.0	± 9.6 %
		Υ	4.66	86.12	22.16		100.0	
		Z	1.56	69.56	13.55		100.0	
10038- CAA	IEEE 802.15.1 Bluetooth (8-DPSK, DH5)	Х	1.00	64.92	10.78	1.17	100.0	± 9.6 %
		Υ	2.61	78.41	19.18		100.0	
		Z	1.21	67.70	12.52		100.0	
10039- CAB	CDMA2000 (1xRTT, RC1)	Х	0.95	64.99	10.40	0.00	150.0	± 9.6 %
		Υ	1.84	72.12	15.71		150.0	
40040	IO SALID AGO EDD (TDMA EDM DIA	Z	1.02	65.84	10.98		150.0	
10042- CAB	IS-54 / IS-136 FDD (TDMA/FDM, PI/4- DQPSK, Halfrate)	Х	1.77	64.37	9.09	7.78	50.0	±9.6%
		Y Z	100.00 2.56	113.16	25.71		50.0	
10044- CAA	IS-91/EIA/TIA-553 FDD (FDMA, FM)	X	0.31	68.32 133.81	10.93 11.51	0.00	50.0 150.0	± 9.6 %
		Υ	0.00	104.03	5.27		150.0	
		Z	0.33	142.49	0.98		150.0	
10048- CAA	DECT (TDD, TDMA/FDM, GFSK, Full Slot, 24)	Х	4.01	66.51	12.74	13.80	25.0	±9.6%
		Υ	100.00	110.91	26.95		25.0	
10010		Z	5.44	70.40	14.40		25.0	
10049- CAA	DECT (TDD, TDMA/FDM, GFSK, Double Slot, 12)	X	3.70	68.56	12.33	10.79	40.0	± 9.6 %
		Y	100.00	112.50	26.54		40.0	
10056- CAA	UMTS-TDD (TD-SCDMA, 1.28 Mcps)	X	5.22 6.09	72.87 76.95	14.17 17.81	9.03	40.0 50.0	± 9.6 %
		Υ	100.00	128.62	35.43		50.0	
		Ζ	13.22	89.10	22.41		50.0	
10058- DAC	EDGE-FDD (TDMA, 8PSK, TN 0-1-2-3)	Х	3.39	71.63	22.33	6.55	100.0	± 9.6 %
		Υ	4.14	76.10	25.11		100.0	
10059-	IEEE 802.11b WiFi 2.4 GHz (DSSS, 2	Z X	3,42 1.03	72.27 63.98	22.83 15.22	0.61	100.0 110.0	±9.6 %
CAB	Mbps)	Υ	1.18	64.90	16.05	-	1100	
		Z	1.02	64.18	15.34	-	110.0 110.0	
10060- CAB	IEEE 802.11b WiFi 2.4 GHz (DSSS, 5.5 Mbps)	X	5.25	93.28	23,11	1.30	110.0	± 9.6 %
	- Y - Z	Υ	100.00	145.92	38.93		110.0	
	· · · · · · · · · · · · · · · · · · ·	Z	39.44	123.36	31,22		110.0	1

10061-	IEEE 802.11b WiFi 2.4 GHz (DSSS, 11	Х	1.80	74.31	19.24	2.04	110.0	± 9.6 %
CAB	Mbps)							
		Y	3.02	83.93	24.56		110.0	
10062-	AFFE 000 44-9, WES 5 OLL (OFD) 4 O	Z	2.14	78.36	21.37		110.0	
CAC	IEEE 802.11a/h WiFi 5 GHz (OFDM, 6 Mbps)	X	4.44	66.41	16.45	0.49	100.0	± 9.6 %
		Υ	4.68	66.67	16.57		100.0	
		Z	4.45	66.51	16.42		100.0	
10063- CAC	IEEE 802.11a/h WiFi 5 GHz (OFDM, 9 Mbps)	X	4.45	66.48	16.52	0.72	100.0	± 9.6 %
		Υ	4.69	66.78	16.69		100.0	
		Z	4.46	66.59	16.51		100.0	******
10064- CAC	IEEE 802.11a/h WiFi 5 GHz (OFDM, 12 Mbps)	X	4.70	66.70	16.72	0,86	100.0	± 9.6 %
***		Y	4.99	67.05	16.93		100.0	
40005		Z	4.72	66.83	16.73		100.0	
10065- CAC	IEEE 802.11a/h WiFi 5 GHz (OFDM, 18 Mbps)	X	4.56	66.53	16.77	1.21	100.0	± 9.6 %
		Υ	4.85	66.96	17.05		100.0	
10555		Z	4.58	66.69	16.81		100.0	
10066- CAC	IEEE 802.11a/h WiFi 5 GHz (OFDM, 24 Mbps)	Х	4.57	66.51	16.90	1.46	100.0	±9.6 %
		Υ	4.87	66.98	17.22		100.0	
105	<u> </u>	Z	4.60	66.69	16.96		100.0	
10067- CAC	IEEE 802.11a/h WiFi 5 GHz (OFDM, 36 Mbps)	X	4.86	66.77	17.36	2.04	100.0	± 9.6 %
		Υ	5.15	67.13	17.68		100.0	
		Z	4.89	66.94	17.44		100.0	
10068- CAC	IEEE 802.11a/h WiFi 5 GHz (OFDM, 48 Mbps)	X	4.88	66.65	17.49	2.55	100.0	±9.6 %
		Υ	5.20	67.19	17.93		100.0	
		Z	4.91	66.87	17.60		100.0	
10069- CAC	IEEE 802.11a/h WiFi 5 GHz (OFDM, 54 Mbps)	Х	4.95	66.72	17.70	2.67	100.0	± 9.6 %
		Υ	5.28	67.17	18.11		100.0	
		Z	4.99	66.91	17.80		100.0	
10071- CAB	IEEE 802.11g WiFi 2.4 GHz (DSSS/OFDM, 9 Mbps)	Х	4.71	66.43	17.22	1.99	100.0	± 9.6 %
		Υ	4.96	66.77	17.51		100.0	
		Z	4.73	66.59	17.28		100.0	
10072- CAB	IEEE 802.11g WiFi 2.4 GHz (DSSS/OFDM, 12 Mbps)	Х	4.67	66.65	17.37	2.30	100.0	± 9.6 %
		Υ	4.94	67.10	17.75		100.0	
		Z	4.69	66.85	17.47		100.0	
10073- CAB	IEEE 802.11g WiFi 2.4 GHz (DSSS/OFDM, 18 Mbps)	Х	4.72	66.79	17.66	2.83	100.0	± 9.6 %
		Υ	4.99	67.24	18.08		100.0	
		Z	4.75	67.01	17.79		100.0	
10074- CAB	IEEE 802.11g WiFi 2.4 GHz (DSSS/OFDM, 24 Mbps)	X	4.72	66.70	17.78	3.30	100.0	± 9.6 %
		Υ	4.95	67.09	18.23		100.0	
		Z	4.74	66.91	17.92		100.0	
10075- CAB	IEEE 802.11g WiFi 2.4 GHz (DSSS/OFDM, 36 Mbps)	Х	4.74	66.71	18.01	3.82	90.0	± 9.6 %
		Υ	4.98	67.20	18,56		90.0	
		<u>  Z</u>	4.76	66.94	18.18		90.0	
10076- CAB	IEEE 802.11g WiFi 2.4 GHz (DSSS/OFDM, 48 Mbps)	X	4.77	66.58	18.17	4.15	90.0	± 9.6 %
	.,	Υ	4.98	66.93	18.66		90.0	ļ
		Z	4.79	66.78	18.33		90.0	
10077- CAB	IEEE 802.11g WiFi 2.4 GHz (DSSS/OFDM, 54 Mbps)	Х	4.80	66.66	18.27	4.30	90.0	± 9.6 %
		Υ	5.00	66.98	18.75		90.0	
		Z	4.82	66.86	18.43		90.0	

	·							
10081- CAB	CDMA2000 (1xRTT, RC3)	X	0.45	61.00	7.50	0.00	150.0	± 9.6 %
	***	Υ	0.83	65.94	12.49	<u> </u>	150.0	
		Z	0.46	61.34	7.83		150.0	
10082- CAB	IS-54 / IS-136 FDD (TDMA/FDM, PI/4- DQPSK, Fullrate)	Х	0.68	60.00	3.10	4.77	80.0	± 9.6 %
		Υ	0.78	61.11	4.54		80.0	
		Ζ	0.72	60.00	2.85		80.0	
10090- DAC	GPRS-FDD (TDMA, GMSK, TN 0-4)	X	1.84	66,30	9.91	6.56	60.0	± 9.6 %
· · · · · · · · · · · · · · · · · · ·		Υ	100.00	120.24	28.59		60.0	
		Z	100.00	103.44	20.90		60.0	
10097- CAB	UMTS-FDD (HSDPA)	Х	1.71	67.90	15.28	0.00	150.0	± 9.6 %
		Υ	1.82	67.70	15.69		150.0	
10000		Z	1.68	67.71	15.15		150.0	
10098- CAB	UMTS-FDD (HSUPA, Subtest 2)	Х	1.67	67.85	15.26	0.00	150.0	± 9.6 %
·	***************************************	Y	1.79	67.66	15.66		150.0	
40000	EDOE EDD (TDMA COCK THE C	Z	1.64	67.65	15.11		150.0	
10099- DAC	EDGE-FDD (TDMA, 8PSK, TN 0-4)	Х	6.29	83.56	29.10	9.56	60.0	± 9.6 %
		Υ	9.34	96.14	35.56		60.0	
		Z	6.61	85.53	30.21		60.0	
10100- CAD	LTE-FDD (SC-FDMA, 100% RB, 20 MHz, QPSK)	×	2.90	69.76	16.53	0.00	150.0	± 9.6 %
		Υ	3.14	70.37	16.71	·	150.0	
		Z	2.89	69.82	16.39		150.0	
10101- CAD	LTE-FDD (SC-FDMA, 100% RB, 20 MHz, 16-QAM)	Х	3.04	67.08	15.83	0.00	150.0	± 9.6 %
		Υ	3.24	67.51	15.94		150.0	
		Z	3.03	67.13	15.70		150.0	
10102- CAD	LTE-FDD (SC-FDMA, 100% RB, 20 MHz, 64-QAM)	Х	3.15	67.10	15.95	0.00	150.0	± 9.6 %
		Υ	3.34	67.47	16.02		150.0	
		Z	3.13	67.15	15.83		150.0	
10103- CAD	LTE-TDD (SC-FDMA, 100% RB, 20 MHz, QPSK)	Х	4.81	72.04	18.88	3.98	65.0	± 9.6 %
		Υ	6.41	77.25	21.56		65.0	
		Z	5.14	73.67	19.73		65.0	
10104- CAD	LTE-TDD (SC-FDMA, 100% RB, 20 MHz, 16-QAM)	Х	5.09	70.84	19.13	3.98	65.0	± 9.6 %
		Υ	5.94	73.69	20.83		65.0	
		Z	5.16	71.44	19.51		65.0	
10105- CAD	LTE-TDD (SC-FDMA, 100% RB, 20 MHz, 64-QAM)	Х	4.78	69.37	18.75	3.98	65.0	± 9,6 %
		Υ	5.83	73.15	20.89		65.0	
		Z	4.90	70.20	19.25		65.0	
10108- CAE	LTE-FDD (SC-FDMA, 100% RB, 10 MHz, QPSK)	X	2.51	69.24	16.41	0.00	150.0	± 9.6 %
		Υ	2.74	69.60	16.54		150.0	
		Z	2.49	69.21	16.24	ļ	150.0	
10109- CAE	LTE-FDD (SC-FDMA, 100% RB, 10 MHz, 16-QAM)	Х	2.68	67.06	15.67	0.00	150.0	± 9.6 %
		Υ	2.89	67.36	15.84		150.0	
45445		Z	2.67	67.07	15.55		150.0	
10110- CAE	LTE-FDD (SC-FDMA, 100% RB, 5 MHz, QPSK)	Х	1.99	68.49	15.84	0.00	150.0	± 9.6 %
		Υ	2.22	68.71	16.15		150.0	
		Z	1.98	68.38	15.68		150.0	
10111- CAE	LTE-FDD (SC-FDMA, 100% RB, 5 MHz, 16-QAM)	Х	2.41	68.19	15.80	0.00	150.0	± 9.6 %
		Υ	2.61	68.17	16.11		150.0	
		Z	2.40	68.17	15.74	1	150.0	