DIPOLE CALIBRATION EXTENSION

Per KDB 865664 D01, calibration intervals of up to three years may be considered for reference dipoles when it is demonstrated that the SAR target, impedance and return loss of a dipole have remained stable according to the following requirements:

- The measured SAR does not deviate more than 10% from the target on the calibration certificate.
- 2. The return-loss does not deviate more than 20% from the previous measurement and meets the required 20dB minimum return-loss requirement.
- 3. The measurement of real or imaginary parts of impedance does not deviate more than 5Ω from the previous measurement.

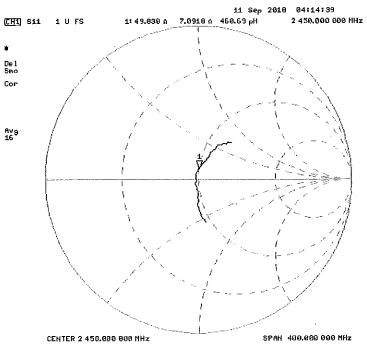
The following dipole was checked to pass the above 3 requirements to have 2-year calibration period from the calibration date:

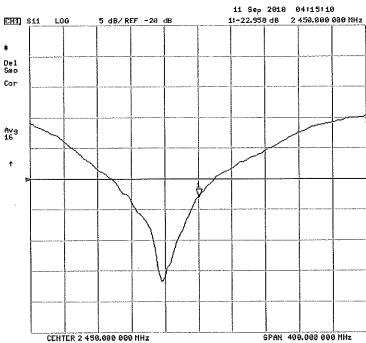
Calbraton Date	Extension Date	Certificate Electrical Delay (ns)	Certificate SAR Target Head (1g) W/kg @ 20,0 dBm	Measured Head SAR (1g) W/kg @ 20.0 dBm	Devator 1g (%)	SAR Target Head (10g) W/kg @ 20.0 dBm	Measured Head SAR (10g) W/kg @ 20,0 dBm	Deviation 10g (%)	Certificate Impedance Head (Ohm) Real	Measured Impedance Head (Ohm) Real	Difference (Ohm) Real	Certificate Impedance Head (Ohm) Imaginary	Measured Impedance Head (Ohm) Imaginary	Difference (Ohm) Imaginary	Gertificate Return Loss Head (dB)	Measured Return Loss Head (dB)	Deviation (%)	PASS/FAIL
9/11/2017	9/11/2018	1.152	5.27	5.52	4.74%	2.48	2.54	2.42%	53.8	49.8	4	7.4	7.1	0,3	-21.9	-23	-4.80%	PASS

Calibration Date	Extension Date	Certificate Ejectrical Delay (ns)	Certificate SAR Target Body (1g) W/kg @ 20.0 dBm	Measured Body SAR (1g) W/kg @ 20,0 dBm	Deviation 1g (%)	Certificate SAR Target Body (10g) W/kg @ 20.0 dBm	Measured Body SAR (10g) W/kg @ 20,0 dBm	Deviation 10g (%)	Certificate Impedance Body (Ohm) Real	Measured Impedance Body (Ohm) Real	Difference (Ohm) Real	Certificate Impedance Body (Ohm) Imaginary	Measured Impedance Body (Ohm) Imaginary	Difference (Ohm) Imaginary	Certificate Return Loss Body (dB)	Measured Return Loss Body (dB)	Deviation (%)	PASS/FAIL
9/11/2017	9/11/2018	1.152	5.11	5.17	1.17%	2.42	2.37	-2,07%	49.7	49.8	0.1	9.1	7.2	1.9	-20,9	-22.6	-8.20%	PASS

Object:	Date Issued:	Page 2 of 4
D2450V2 - SN: 797	09/11/2018	Page 2 of 4

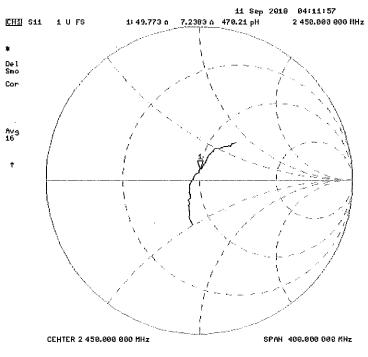
Impedance & Return-Loss Measurement Plot for Head TSL

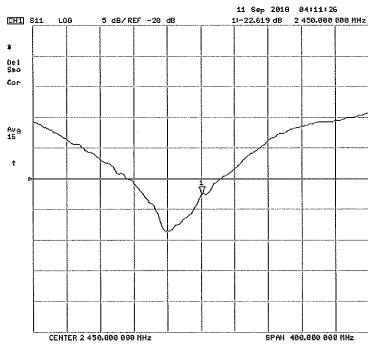




Object:	Date Issued:	Page 3 of 4
D2450V2 SN: 797	09/11/2018	r ago o or r

Impedance & Return-Loss Measurement Plot for Body TSL





Object:	Date Issued:	Page 4 of 4
D2450V2 - SN: 797	09/11/2018	Page 4 of 4

Calibration Laboratory of Schmid & Partner Engineering AG Zeughausstrasse 43, 8004 Zurich, Switzerland





S Schweizerischer Kalibrierdienst
C Service suisse d'étalonnage
Servizio svizzero di taratura
S Swiss Calibration Service

Accredited by the Swiss Accreditation Service (SAS)

The Swiss Accreditation Service is one of the signatories to the EA Multilateral Agreement for the recognition of calibration certificates

Accreditation No.: SCS 0108

Client

PC Test

Certificate No: D2450V2-981_Aug18

CALIBRATION CERTIFICATE

Object

D2450V2 - SN:981

Calibration procedure(s)

QA CAL-05.v10

Calibration procedure for dipole validation kits above 700 MHz

BN V 09-06/2012

Calibration date:

August 16, 2018

This calibration certificate documents the traceability to national standards, which realize the physical units of measurements (SI). The measurements and the uncertainties with confidence probability are given on the following pages and are part of the certificate.

All calibrations have been conducted in the closed laboratory facility: environment temperature (22 ± 3) °C and humidity < 70%.

Calibration Equipment used (M&TE critical for calibration)

Primary Standards	ID#	Cal Date (Certificate No.)	Scheduled Calibration
Power meter NRP	SN: 104778	04-Apr-18 (No. 217-02672/02673)	Apr-19
Power sensor NRP-Z91	SN: 103244	04-Apr-18 (No. 217-02672)	Apr-19
Power sensor NRP-Z91	SN: 103245	04-Apr-18 (No. 217-02673)	Apr-19
Reference 20 dB Attenuator	SN: 5058 (20k)	04-Apr-18 (No. 217-02682)	Apr-19
Type-N mismatch combination	SN: 5047.2 / 06327	04-Apr-18 (No. 217-02683)	•
Reference Probe EX3DV4	SN: 7349	30-Dec-17 (No. EX3-7349_Dec17)	Apr-19
DAE4	SN: 601	26-Oct-17 (No. DAE4-601_Oct17)	Dec-18 Oct-18
Secondary Standards	ID#	Check Date (in house)	Scheduled Check
Power meter EPM-442A	SN: GB37480704	07-Oct-15 (in house check Oct-16)	In house check: Oct-18
Power sensor HP 8481A	SN: US37292783	07-Oct-15 (in house check Oct-16)	In house check: Oct-18
Power sensor HP 8481A	SN: MY41092317	07-Oct-15 (in house check Oct-16)	In house check: Oct-18
RF generator R&S SMT-06	SN: 100972	15-Jun-15 (in house check Oct-16)	In house check: Oct-18
Network Analyzer Agilent E8358A	SN: US41080477	31-Mar-14 (in house check Oct-17)	In house check: Oct-18
	Name	Function	Signature
Calibrated by:	Leif Klysner	Laboratory Technician	C'14/1
	н		self freeze
Approved by:	Katja Pokovic	Technical Manager	MM
			All as

Issued: August 23, 2018

This calibration certificate shall not be reproduced except in full without written approval of the laboratory.

Certificate No: D2450V2-981_Aug18

Page 1 of 11

Calibration Laboratory of

Schmid & Partner
Engineering AG
Zeughausstrasse 43, 8004 Zurich, Switzerland





Schweizerischer Kalibrierdienst
Service suisse d'étalonnage

Servizio svizzero di taratura
S Swiss Calibration Service

Accreditation No.: SCS 0108

Accredited by the Swiss Accreditation Service (SAS)

The Swiss Accreditation Service is one of the signature.

The Swiss Accreditation Service is one of the signatories to the EA Multilateral Agreement for the recognition of calibration certificates

Glossary:

TSL

tissue simulating liquid

ConvF

sensitivity in TSL / NORM x,y,z

N/A

not applicable or not measured

Calibration is Performed According to the Following Standards:

- a) IEEE Std 1528-2013, "IEEE Recommended Practice for Determining the Peak Spatial-Averaged Specific Absorption Rate (SAR) in the Human Head from Wireless Communications Devices: Measurement Techniques", June 2013
- b) IEC 62209-1, "Measurement procedure for the assessment of Specific Absorption Rate (SAR) from hand-held and body-mounted devices used next to the ear (frequency range of 300 MHz to 6 GHz)", July 2016
- c) IEC 62209-2, "Procedure to determine the Specific Absorption Rate (SAR) for wireless communication devices used in close proximity to the human body (frequency range of 30 MHz to 6 GHz)", March 2010
- d) KDB 865664, "SAR Measurement Requirements for 100 MHz to 6 GHz"

Additional Documentation:

e) DASY4/5 System Handbook

Methods Applied and Interpretation of Parameters:

- Measurement Conditions: Further details are available from the Validation Report at the end
 of the certificate. All figures stated in the certificate are valid at the frequency indicated.
- Antenna Parameters with TSL: The dipole is mounted with the spacer to position its feed
 point exactly below the center marking of the flat phantom section, with the arms oriented
 parallel to the body axis.
- Feed Point Impedance and Return Loss: These parameters are measured with the dipole
 positioned under the liquid filled phantom. The impedance stated is transformed from the
 measurement at the SMA connector to the feed point. The Return Loss ensures low
 reflected power. No uncertainty required.
- Electrical Delay: One-way delay between the SMA connector and the antenna feed point. No uncertainty required.
- SAR measured: SAR measured at the stated antenna input power.
- SAR normalized: SAR as measured, normalized to an input power of 1 W at the antenna connector.
- SAR for nominal TSL parameters: The measured TSL parameters are used to calculate the nominal SAR result.

The reported uncertainty of measurement is stated as the standard uncertainty of measurement multiplied by the coverage factor k=2, which for a normal distribution corresponds to a coverage probability of approximately 95%.

Measurement Conditions

DASY system configuration, as far as not given on page 1.

DASY Version	DASY5	V52.10.1
Extrapolation	Advanced Extrapolation	
Phantom	Modular Flat Phantom	
Distance Dipole Center - TSL	10 mm	with Spacer
Zoom Scan Resolution	dx, dy, dz = 5.0 mm	
Frequency	2450 MHz ± 1 MHz	

Head TSL parameters

The following parameters and calculations were applied.

	Temperature	Permittivity	Conductivity
Nominal Head TSL parameters	22.0 °C	39.2	1.80 mho/m
Measured Head TSL parameters	(22.0 ± 0.2) °C	37.7 ± 6 %	1.86 mho/m ± 6 %
Head TSL temperature change during test	< 0.5 °C		

SAR result with Head TSL

SAR averaged over 1 cm ³ (1 g) of Head TSL	Condition	
SAR measured	250 mW input power	13.4 W/kg
SAR for nominal Head TSL parameters	normalized to 1W	52.3 W/kg ± 17.0 % (k=2)

SAR averaged over 10 cm ³ (10 g) of Head TSL	condition	
SAR measured	250 mW input power	6.20 W/kg
SAR for nominal Head TSL parameters	normalized to 1W	24.4 W/kg ± 16.5 % (k=2)

Body TSL parameters

The following parameters and calculations were applied.

	Temperature	Permittivity	Conductivity
Nominal Body TSL parameters	22.0 °C	52.7	1.95 mho/m
Measured Body TSL parameters	(22.0 ± 0.2) °C	51.8 ± 6 %	2.02 mho/m ± 6 %
Body TSL temperature change during test	< 0.5 °C		

SAR result with Body TSL

SAR averaged over 1 cm ³ (1 g) of Body TSL	Condition	
SAR measured	250 mW input power	13.0 W/kg
SAR for nominal Body TSL parameters	normalized to 1W	50.9 W/kg ± 17.0 % (k=2)

SAR averaged over 10 cm ³ (10 g) of Body TSL	condition	
SAR measured	250 mW input power	6.11 W/kg
SAR for nominal Body TSL parameters	normalized to 1W	24.2 W/kg ± 16.5 % (k=2)

Appendix (Additional assessments outside the scope of SCS 0108)

Antenna Parameters with Head TSL

Impedance, transformed to feed point	55.0 Ω + 2.3 jΩ
Return Loss	- 25.6 dB

Antenna Parameters with Body TSL

Impedance, transformed to feed point	50.2 Ω + 4.7 jΩ
Return Loss	- 26.6 dB

General Antenna Parameters and Design

Electrical Delay (one direction)	1,162 ns

After long term use with 100W radiated power, only a slight warming of the dipole near the feedpoint can be measured.

The dipole is made of standard semirigid coaxial cable. The center conductor of the feeding line is directly connected to the second arm of the dipole. The antenna is therefore short-circuited for DC-signals. On some of the dipoles, small end caps are added to the dipole arms in order to improve matching when loaded according to the position as explained in the "Measurement Conditions" paragraph. The SAR data are not affected by this change. The overall dipole length is still according to the Standard.

No excessive force must be applied to the dipole arms, because they might bend or the soldered connections near the feedpoint may be damaged.

Additional EUT Data

Manufactured by	SPEAG	
Manufactured on	December 30, 2014	

Certificate No: D2450V2-981_Aug18

Appendix (Additional assessments outside the scope of SCS 0108)

Measurement Conditions

DASY system configuration, as far as not given on page 1 and 3.

Phantom	0.4144	
T Halltolli	SAM Head Phantom	For usage with cSAR3DV2-R/L
		1 0 404g0 Will OOA 10D VZ-11/L

SAR result with SAM Head (Top)

SAR averaged over 1 cm ³ (1 g) of Head TSL	Condition	
SAR measured	250 mW input power	13.6 W/kg
SAR for nominal Head TSL parameters	normalized to 1W	54.0 W/kg ± 17.5 % (k=2)

SAR averaged over 10 cm ³ (10 g) of Head TSL	condition	
SAR measured	250 mW input power	6.33 W/kg
SAR for nominal Head TSL parameters	normalized to 1W	25.2 W/kg ± 16.9 % (k=2)

SAR result with SAM Head (Mouth)

SAR averaged over 1 cm³ (1 g) of Head TSL	Condition	
SAR measured	250 mW input power	13.6 W/kg
SAR for nominal Head TSL parameters	normalized to 1W	54.0 W/kg ± 17.5 % (k=2)

SAR averaged over 10 cm ³ (10 g) of Head TSL	condition	
SAR measured	250 mW input power	6.35 W/kg
SAR for nominal Head TSL parameters	normalized to 1W	25.3 W/kg ± 16.9 % (k=2)

SAR result with SAM Head (Neck)

SAR averaged over 1 cm ³ (1 g) of Head TSL	Condition	
SAR measured	250 mW input power	12.9 W/kg
SAR for nominal Head TSL parameters	normalized to 1W	51.2 W/kg ± 17.5 % (k=2)

SAR averaged over 10 cm ³ (10 g) of Head TSL	condition	
SAR measured	250 mW input power	6.11 W/kg
SAR for nominal Head TSL parameters	normalized to 1W	24.4 W/kg ± 16.9 % (k=2)

SAR result with SAM Head (Ear)

SAR averaged over 1 cm ³ (1 g) of Head TSL	Condition	
SAR measured	250 mW input power	8.74 W/kg
SAR for nominal Head TSL parameters	normalized to 1W	34.7 W/kg ± 17.5 % (k=2)

SAR averaged over 10 cm ³ (10 g) of Head TSL	condition	
SAR measured	250 mW input power	4.40 W/kg
SAR for nominal Head TSL parameters	normalized to 1W	17.5 W/kg ± 16.9 % (k=2)

Certificate No: D2450V2-981_Aug18

DASY5 Validation Report for Head TSL

Date: 13.08.2018

Test Laboratory: SPEAG, Zurich, Switzerland

DUT: Dipole 2450 MHz; Type: D2450V2; Serial: D2450V2 - SN:981

Communication System: UID 0 - CW; Frequency: 2450 MHz

Medium parameters used: f = 2450 MHz; $\sigma = 1.86$ S/m; $\epsilon_r = 37.7$; $\rho = 1000$ kg/m³

Phantom section: Flat Section

Measurement Standard: DASY5 (IEEE/IEC/ANSI C63.19-2011)

DASY52 Configuration:

Probe: EX3DV4 - SN7349; ConvF(7.88, 7.88, 7.88) @ 2450 MHz; Calibrated: 30.12.2017

• Sensor-Surface: 1.4mm (Mechanical Surface Detection)

Electronics: DAE4 Sn601; Calibrated: 26.10.2017

Phantom: Flat Phantom 5.0 (front); Type: QD 000 P50 AA; Serial: 1001

• DASY52 52.10.1(1476); SEMCAD X 14.6.11(7439)

Dipole Calibration for Head Tissue/Pin=250 mW, d=10mm/Zoom Scan (7x7x7)/Cube 0:


Measurement grid: dx=5mm, dy=5mm, dz=5mm

Reference Value = 116.6 V/m; Power Drift = -0.03 dB

Peak SAR (extrapolated) = 26.7 W/kg

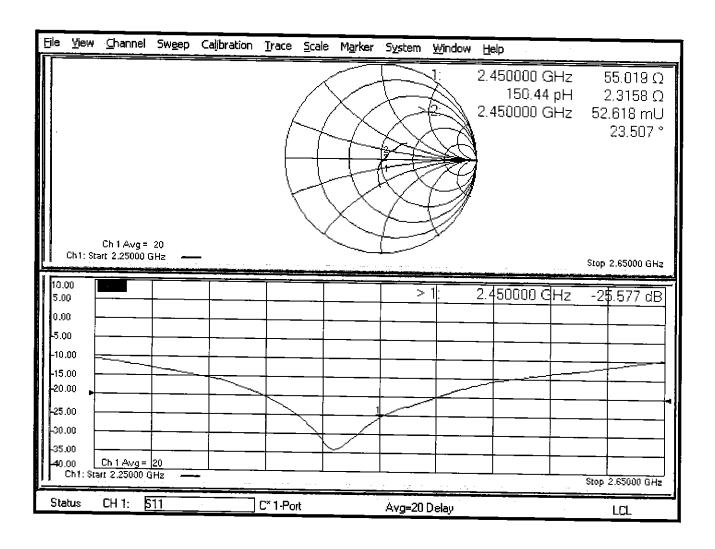
SAR(1 g) = 13.4 W/kg; SAR(10 g) = 6.2 W/kg

Maximum value of SAR (measured) = 22.1 W/kg



0 dB = 22.1 W/kg = 13.44 dBW/kg

Impedance Measurement Plot for Head TSL



DASY5 Validation Report for Body TSL

Date: 13.08.2018

Test Laboratory: SPEAG, Zurich, Switzerland

DUT: Dipole 2450 MHz; Type: D2450V2; Serial: D2450V2 - SN:981

Communication System: UID 0 - CW; Frequency: 2450 MHz

Medium parameters used: f = 2450 MHz; $\sigma = 2.02$ S/m; $\epsilon_r = 51.8$; $\rho = 1000$ kg/m³

Phantom section: Flat Section

Measurement Standard: DASY5 (IEEE/IEC/ANSI C63.19-2011)

DASY52 Configuration:

• Probe: EX3DV4 - SN7349; ConvF(8.01, 8.01, 8.01) @ 2450 MHz; Calibrated: 30.12.2017

• Sensor-Surface: 1.4mm (Mechanical Surface Detection)

Electronics: DAE4 Sn601; Calibrated: 26.10.2017

Phantom: Flat Phantom 5.0 (back); Type: QD 000 P50 AA; Serial: 1002

• DASY52 52.10.1(1476); SEMCAD X 14.6.11(7439)

Dipole Calibration for Body Tissue/Pin=250 mW, d=10mm/Zoom Scan (7x7x7)/Cube 0:

Measurement grid: dx=5mm, dy=5mm, dz=5mm

Reference Value = 107.0 V/m; Power Drift = -0.08 dB

Peak SAR (extrapolated) = 25.3 W/kg

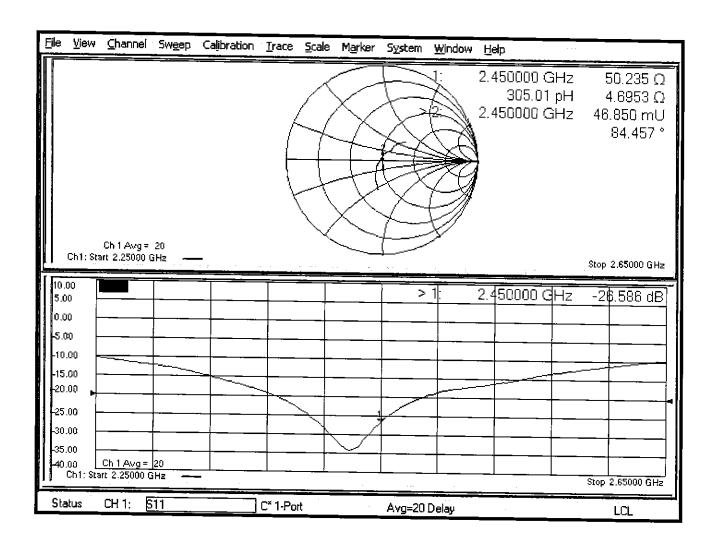
SAR(1 g) = 13 W/kg; SAR(10 g) = 6.11 W/kg

Maximum value of SAR (measured) = 20.7 W/kg



0 dB = 20.7 W/kg = 13.16 dBW/kg

Impedance Measurement Plot for Body TSL



DASY5 Validation Report for SAM Head

Date: 16.08.2018

Test Laboratory: SPEAG, Zurich, Switzerland

DUT: Dipole 2450 MHz; Type: D2450V2; Serial: D2450V2 - SN:981

Communication System: UID 0 - CW; Frequency: 2450 MHz

Medium parameters used: f = 2450 MHz; $\sigma = 1.85$ S/m; $\epsilon_r = 40.2$; $\rho = 1000$ kg/m³

Measurement Standard: DASY5 (IEEE/IEC/ANSI C63.19-2011)

DASY52 Configuration:

- Probe: EX3DV4 SN7349; ConvF(7.88, 7.88, 7.88) @ 2450 MHz; Calibrated: 30.12.2017
- Sensor-Surface: 1.4mm (Mechanical Surface Detection)
- Electronics: DAE4 Sn601; Calibrated: 26.10.2017
- Phantom: SAM Head
- DASY52 52.10.1(1476); SEMCAD X 14.6.11(7439)

SAM Head Top/Zoom Scan (7x7x7)/Cube 0: Measurement grid: dx=5mm, dy=5mm, dz=5mm

Reference Value = 116.2 V/m; Power Drift = 0.00 dB

Peak SAR (extrapolated) = 26.4 W/kg

SAR(1 g) = 13.6 W/kg; SAR(10 g) = 6.33 W/kg

Maximum value of SAR (measured) = 22.0 W/kg

SAM Head Mouth/Zoom Scan (7x7x7)/Cube 0: Measurement grid: dx=5mm, dy=5mm, dz=5mm

Reference Value = 116.9 V/m; Power Drift = 0.01 dB

Peak SAR (extrapolated) = 26.3 W/kg

SAR(1 g) = 13.6 W/kg; SAR(10 g) = 6.35 W/kg

Maximum value of SAR (measured) = 21.7 W/kg

SAM Head Neck/Zoom Scan (7x7x7)/Cube 0: Measurement grid: dx=5mm, dy=5mm, dz=5mm

Reference Value = 112.0 V/m; Power Drift = 0.03 dB

Peak SAR (extrapolated) = 24.1 W/kg

SAR(1 g) = 12.9 W/kg; SAR(10 g) = 6.11 W/kg

Maximum value of SAR (measured) = 20.5 W/kg

SAM Head Ear/Zoom Scan (7x7x7)/Cube 0: Measurement grid: dx=5mm, dy=5mm, dz=5mm


Reference Value = 91.03 V/m; Power Drift = -0.01 dB

Peak SAR (extrapolated) = 15.8 W/kg

SAR(1 g) = 8.74 W/kg; SAR(10 g) = 4.4 W/kg

Maximum value of SAR (measured) = 13.5 W/kg

Certificate No: D2450V2-981_Aug18



0 dB = 22.0 W/kg = 13.42 dBW/kg

Calibration Laboratory of Schmid & Partner Engineering AG Zeughausstrasse 43, 8004 Zurich, Switzerland





S Schweizerischer Kalibrierdienst
Service suisse d'étalonnage
Servizio svizzero di taratura
Swiss Calibration Service

Accreditation No.: SCS 0108

Accredited by the Swiss Accreditation Service (SAS)

The Swiss Accreditation Service is one of the signatories to the EA

Multilateral Agreement for the recognition of calibration certificates

Client

PC Test

Certificate No: D2600V2-1004_Apr18

CALIBRATION CERTIFICATE

Object

D2600V2 - SN:1004

Calibration procedure(s)

QA CAL-05.v10

Calibration procedure for dipole validation kits above 700 MHz

BN 15-01-20

Calibration date:

April 11, 2018

This calibration certificate documents the traceability to national standards, which realize the physical units of measurements (SI).

The measurements and the uncertainties with confidence probability are given on the following pages and are part of the certificate.

All calibrations have been conducted in the closed laboratory facility: environment temperature (22 ± 3)°C and humidity < 70%.

Calibration Equipment used (M&TE critical for calibration)

Primary Standards	ID#	Cal Date (Certificate No.)	Scheduled Calibration
Power meter NRP	SN: 104778	04-Apr-18 (No. 217-02672/02673)	Apr-19
Power sensor NRP-Z91	SN: 103244	04-Apr-18 (No. 217-02672)	Apr-19
Power sensor NRP-Z91	SN: 103245	04-Apr-18 (No. 217-02673)	Apr-19
Reference 20 dB Attenuator	SN: 5058 (20k)	04-Apr-18 (No. 217-02682)	Apr-19
Type-N mismatch combination	SN: 5047.2 / 06327	04-Apr-18 (No. 217-02683)	Apr-19
Reference Probe EX3DV4	SN: 7349	30-Dec-17 (No. EX3-7349_Dec17)	Dec-18
DAE4	SN: 601	26-Oct-17 (No. DAE4-601_Oct17)	Oct-18
Secondary Standards	ID#	Check Date (in house)	Scheduled Check
Power meter EPM-442A	SN: GB37480704	07-Oct-15 (in house check Oct-16)	In house check: Oct-18
Power sensor HP 8481A	SN: US37292783	07-Oct-15 (in house check Oct-16)	In house check: Oct-18
Power sensor HP 8481A	SN: MY41092317	07-Oct-15 (in house check Oct-16)	In house check: Oct-18
RF generator R&S SMT-06	SN: 100972	15-Jun-15 (in house check Oct-16)	In house check: Oct-18
Network Analyzer HP 8753E	SN: US37390585	18-Oct-01 (in house check Oct-17)	In house check: Oct-18
	Name	Function	Signature
Calibrated by:	Michael Weber	Laboratory Technician	MIGHT
Approved by:	Katja Pokovic	Technical Manager	1016

Issued: April 12, 2018

This calibration certificate shall not be reproduced except in full without written approval of the laboratory.

Certificate No: D2600V2-1004_Apr18

Page 1 of 8

Calibration Laboratory of

Schmid & Partner
Engineering AG
Zeughausstrasse 43, 8004 Zurich, Switzerland





S Schweizerischer Kalibrierdienst
C Service suisse d'étalonnage
Servizio svizzero di taratura
Swiss Calibration Service

Accreditation No.: SCS 0108

Accredited by the Swiss Accreditation Service (SAS)

The Swiss Accreditation Service is one of the signatories to the EA Multilateral Agreement for the recognition of calibration certificates

Glossary:

TSL

tissue simulating liquid

ConvF N/A

sensitivity in TSL / NORM x,y,z

not applicable or not measured

Calibration is Performed According to the Following Standards:

- a) IEEE Std 1528-2013, "IEEE Recommended Practice for Determining the Peak Spatial-Averaged Specific Absorption Rate (SAR) in the Human Head from Wireless Communications Devices: Measurement Techniques", June 2013
- b) IEC 62209-1, "Measurement procedure for the assessment of Specific Absorption Rate (SAR) from hand-held and body-mounted devices used next to the ear (frequency range of 300 MHz to 6 GHz)", July 2016
- c) IEC 62209-2, "Procedure to determine the Specific Absorption Rate (SAR) for wireless communication devices used in close proximity to the human body (frequency range of 30 MHz to 6 GHz)", March 2010
- d) KDB 865664, "SAR Measurement Requirements for 100 MHz to 6 GHz"

Additional Documentation:

e) DASY4/5 System Handbook

Methods Applied and Interpretation of Parameters:

- Measurement Conditions: Further details are available from the Validation Report at the end of the certificate. All figures stated in the certificate are valid at the frequency indicated.
- Antenna Parameters with TSL: The dipole is mounted with the spacer to position its feed
 point exactly below the center marking of the flat phantom section, with the arms oriented
 parallel to the body axis.
- Feed Point Impedance and Return Loss: These parameters are measured with the dipole
 positioned under the liquid filled phantom. The impedance stated is transformed from the
 measurement at the SMA connector to the feed point. The Return Loss ensures low
 reflected power. No uncertainty required.
- Electrical Delay: One-way delay between the SMA connector and the antenna feed point. No uncertainty required.
- SAR measured: SAR measured at the stated antenna input power.
- SAR normalized: SAR as measured, normalized to an input power of 1 W at the antenna connector.
- SAR for nominal TSL parameters: The measured TSL parameters are used to calculate the nominal SAR result.

The reported uncertainty of measurement is stated as the standard uncertainty of measurement multiplied by the coverage factor k=2, which for a normal distribution corresponds to a coverage probability of approximately 95%.

Certificate No: D2600V2-1004_Apr18

Page 2 of 8

Measurement Conditions

DASY system configuration, as far as not given on page 1.

DASY Version	DASY5	V52.10.0
Extrapolation	Advanced Extrapolation	·
Phantom	Modular Flat Phantom	
Distance Dipole Center - TSL	10 mm	with Spacer
Zoom Scan Resolution	dx, dy, dz = 5 mm	
Frequency	2600 MHz ± 1 MHz	

Head TSL parametersThe following parameters and calculations were applied.

	Temperature	Permittivity	Conductivity
Nominal Head TSL parameters	22.0 °C	39.0	1.96 mho/m
Measured Head TSL parameters	(22.0 ± 0.2) °C	37.8 ± 6 %	2.03 mho/m ± 6 %
Head TSL temperature change during test	< 0.5 °C		

SAR result with Head TSL

SAR averaged over 1 cm ³ (1 g) of Head TSL	Condition	
SAR measured	250 mW input power	14.3 W/kg
SAR for nominal Head TSL parameters	normalized to 1W	55.9 W/kg ± 17.0 % (k=2)

SAR averaged over 10 cm ³ (10 g) of Head TSL	condition	
SAR measured	250 mW input power	6.35 W/kg
SAR for nominal Head TSL parameters	normalized to 1W	25.1 W/kg ± 16.5 % (k=2)

Body TSL parameters

The following parameters and calculations were applied.

	Temperature	Permittivity	Conductivity
Nominal Body TSL parameters	22.0 °C	52.5	2.16 mho/m
Measured Body TSL parameters	(22.0 ± 0.2) °C	52.1 ± 6 %	2.19 mho/m ± 6 %
Body TSL temperature change during test	< 0.5 °C		

SAR result with Body TSL

SAR averaged over 1 cm ³ (1 g) of Body TSL	Condition	
SAR measured	250 mW input power	13.8 W/kg
SAR for nominal Body TSL parameters	normalized to 1W	54.8 W/kg ± 17.0 % (k=2)

SAR averaged over 10 cm ³ (10 g) of Body TSL	condition	
SAR measured	250 mW input power	6.20 W/kg
SAR for nominal Body TSL parameters	normalized to 1W	24.7 W/kg ± 16.5 % (k=2)

Certificate No: D2600V2-1004_Apr18 Page 3 of 8

Appendix (Additional assessments outside the scope of SCS 0108)

Antenna Parameters with Head TSL

Impedance, transformed to feed point	47.7 Ω - 5.7 jΩ
Return Loss	- 24.1 dB

Antenna Parameters with Body TSL

Impedance, transformed to feed point	46.0 Ω - 3.8 jΩ
Return Loss	- 24.9 dB

General Antenna Parameters and Design

Electrical Delay (one direction)	ļ	1.149 ns

After long term use with 100W radiated power, only a slight warming of the dipole near the feedpoint can be measured.

The dipole is made of standard semirigid coaxial cable. The center conductor of the feeding line is directly connected to the second arm of the dipole. The antenna is therefore short-circuited for DC-signals. On some of the dipoles, small end caps are added to the dipole arms in order to improve matching when loaded according to the position as explained in the "Measurement Conditions" paragraph. The SAR data are not affected by this change. The overall dipole length is still according to the Standard.

No excessive force must be applied to the dipole arms, because they might bend or the soldered connections near the feedpoint may be damaged.

Additional EUT Data

Manufactured by	SPEAG
Manufactured on	December 23, 2006

DASY5 Validation Report for Head TSL

Date: 11.04.2018

Test Laboratory: SPEAG, Zurich, Switzerland

DUT: Dipole 2600 MHz; Type: D2600V2; Serial: D2600V2 - SN: 1004

Communication System: UID 0 - CW; Frequency: 2600 MHz

Medium parameters used: f = 2600 MHz; $\sigma = 2.03 \text{ S/m}$; $\varepsilon_r = 37.8$; $\rho = 1000 \text{ kg/m}^3$

Phantom section: Flat Section

Measurement Standard: DASY5 (IEEE/IEC/ANSI C63.19-2011)

DASY52 Configuration:

• Probe: EX3DV4 - SN7349; ConvF(7.7, 7.7, 7.7); Calibrated: 30.12.2017;

• Sensor-Surface: 1.4mm (Mechanical Surface Detection)

• Electronics: DAE4 Sn601; Calibrated: 26.10.2017

• Phantom: Flat Phantom 5.0 (front); Type: QD 000 P50 AA; Serial: 1001

DASY52 52.10.0(1446); SEMCAD X 14.6.10(7417)

Dipole Calibration for Head Tissue/Pin=250 mW, d=10mm/Zoom Scan (7x7x7)/Cube 0:


Measurement grid: dx=5mm, dy=5mm, dz=5mm

Reference Value = 118.5 V/m; Power Drift = -0.04 dB

Peak SAR (extrapolated) = 28.6 W/kg

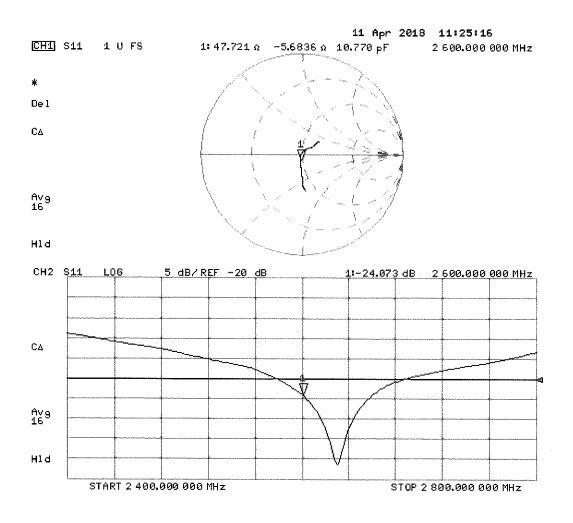
SAR(1 g) = 14.3 W/kg; SAR(10 g) = 6.35 W/kg

Maximum value of SAR (measured) = 23.9 W/kg



0 dB = 23.9 W/kg = 13.78 dBW/kg

Impedance Measurement Plot for Head TSL



DASY5 Validation Report for Body TSL

Date: 11.04.2018

Test Laboratory: SPEAG, Zurich, Switzerland

DUT: Dipole 2600 MHz; Type: D2600V2; Serial: D2600V2 - SN: 1004

Communication System: UID 0 - CW; Frequency: 2600 MHz

Medium parameters used: f = 2600 MHz; $\sigma = 2.19 \text{ S/m}$; $\varepsilon_r = 52.1$; $\rho = 1000 \text{ kg/m}^3$

Phantom section: Flat Section

Measurement Standard: DASY5 (IEEE/IEC/ANSI C63.19-2011)

DASY52 Configuration:

• Probe: EX3DV4 - SN7349; ConvF(7.81, 7.81, 7.81); Calibrated: 30.12.2017;

Sensor-Surface: 1.4mm (Mechanical Surface Detection)

Electronics: DAE4 Sn601; Calibrated: 26.10.2017

Phantom: Flat Phantom 5.0 (back); Type: QD 000 P50 AA; Serial: 1002

• DASY52 52.10.0(1446); SEMCAD X 14.6.10(7417)

Dipole Calibration for Body Tissue/Pin=250 mW, d=10mm/Zoom Scan (7x7x7)/Cube 0:


Measurement grid: dx=5mm, dy=5mm, dz=5mm

Reference Value = 108.5 V/m; Power Drift = -0.09 dB

Peak SAR (extrapolated) = 28.3 W/kg

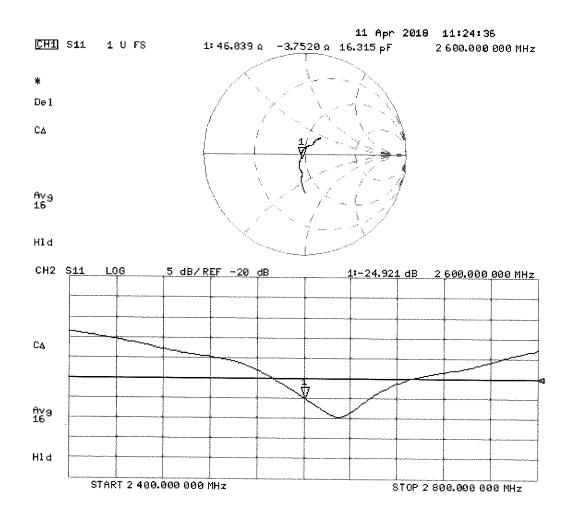
SAR(1 g) = 13.8 W/kg; SAR(10 g) = 6.2 W/kg

Maximum value of SAR (measured) = 22.9 W/kg



0 dB = 22.9 W/kg = 13.60 dBW/kg

Impedance Measurement Plot for Body TSL



Calibration Laboratory of Schmid & Partner

Engineering AG Zeughausstrasse 43, 8004 Zurich, Switzerland





Schweizerischer Kalibrierdienst Service suisse d'étalonnage Servizio svizzero di taratura **Swiss Calibration Service**

Accredited by the Swiss Accreditation Service (SAS) The Swiss Accreditation Service is one of the signatories to the EA Multilateral Agreement for the recognition of calibration certificates

Accreditation No.: SCS 0108

Client

PC Test

! Certificate No: D2600V2-1071_Sep16

CALIBRATION CERTIFICATE

Object

D2600V2 - SN:1071

Calibration procedure(s)

QA CAL-05.v9

Calibration procedure for dipole validation kits above 700 MHz

Calibration date:

September 13, 2016

Extended PM \
9/20/2018

This callbration certificate documents the traceability to national standards, which realize the physical units of measurements (SI). The measurements and the uncertainties with confidence probability are given on the following pages and are part of the certificate,

All calibrations have been conducted in the closed laboratory facility; environment temperature (22 \pm 3)°C and humidity < 70%.

Calibration Equipment used (M&TE critical for calibration)

Primary Standards	ID#	Cal Date (Certificate No.)	Scheduled Calibration
Power meter NRP	SN: 104778	06-Apr-16 (No. 217-02288/02289)	Apr-17
Power sensor NRP-Z91	SN: 103244	06-Apr-16 (No. 217-02288)	Apr-17
Power sensor NRP-Z91	SN: 103245	06-Apr-16 (No. 217-02289)	Apr-17
Reference 20 dB Attenuator	SN: 5058 (20k)	05-Apr-16 (No. 217-02292)	Apr-17
Type-N mismatch combination	SN: 5047.2 / 06327	05-Apr-16 (No. 217-02295)	Apr-17
Reference Probe EX3DV4	SN: 7349	15-Jun-16 (No. EX3-7349_Jun16)	Jun-17
DAE4	SN: 601	30-Dec-15 (No. DAE4-601_Dec15)	Dec-16
Secondary Standards	וו מו	Check Date (in house)	Scheduled Check
Power meter EPM-442A	SN: GB37480704	07-Oct-15 (No. 217-02222)	In house check: Oct-16
Power sensor HP 8481A	SN: US37292783	07-Oct-15 (No. 217-02222)	In house check: Oct-18
Power sensor HP 8481A	SN: MY41092317	07-Oct-15 (No. 217-02223)	In house check: Oct-16
RF generator R&S SMT-06	SN: 100972	15-Jun-15 (in house check Jun-15)	In house check: Oct-16
Network Analyzer HP 8753E	SN: US37390585	18-Oct-01 (in house check Oct-15)	In house check: Oct-16
	Name	Function	Signature 2
Calibrated by:	Jeton Kastrati	Laboratory Technician	121/1
	•		9
Approved by:	, Kalja Pokovic	Technical Manager	1811C
		· · · · · · /	- Colored

issued: September 13, 2016

This calibration certificate shall not be reproduced except in full without written approval of the laboratory.

Certificate No: D2600V2-1071_Sep16

Page 1 of 8

Calibration Laboratory of

Schmid & Partner
Engineering AG
Zeughausstrasse 43, 8004 Zurlch, Switzerland





C

Sohweizerischer Kalibrierdienst Service suisse d'étalonnage Servizio svizzero di taratura Swiss Calibration Service

Accreditation No.: SCS 0108

Accredited by the Swiss Accreditation Service (SAS)

The Swiss Accreditation Service is one of the signatories to the EA Multilateral Agreement for the recognition of calibration certificates

Glossary:

TSL

tissue simulating liquid

ConvF N/A sensitivity in TSL / NORM x,y,z not applicable or not measured

Calibration is Performed According to the Following Standards:

- a) IEEE Std 1528-2013, "IEEE Recommended Practice for Determining the Peak Spatial-Averaged Specific Absorption Rate (SAR) in the Human Head from Wireless Communications Devices: Measurement Techniques", June 2013
- b) IEC 62209-1, "Procedure to measure the Specific Absorption Rate (SAR) for hand-held devices used in close proximity to the ear (frequency range of 300 MHz to 3 GHz)", February 2005
- c) IEC 62209-2, "Procedure to determine the Specific Absorption Rate (SAR) for wireless communication devices used in close proximity to the human body (frequency range of 30 MHz to 6 GHz)". March 2010
- d) KDB 865664, "SAR Measurement Requirements for 100 MHz to 6 GHz"

Additional Documentation:

e) DASY4/5 System Handbook

Methods Applied and Interpretation of Parameters:

- Measurement Conditions: Further details are available from the Validation Report at the end
 of the certificate. All figures stated in the certificate are valid at the frequency indicated.
- Antenna Parameters with TSL: The dipole is mounted with the spacer to position its feed point exactly below the center marking of the flat phantom section, with the arms oriented parallel to the body axis.
- Feed Point Impedance and Return Loss: These parameters are measured with the dipole
 positioned under the liquid filled phantom. The impedance stated is transformed from the
 measurement at the SMA connector to the feed point. The Return Loss ensures low
 reflected power. No uncertainty required.
- Electrical Delay: One-way delay between the SMA connector and the antenna feed point.
 No uncertainty required.
- SAR measured: SAR measured at the stated antenna input power.
- SAR normalized: SAR as measured, normalized to an input power of 1 W at the antenna connector.
- SAR for nominal TSL parameters: The measured TSL parameters are used to calculate the nominal SAR result.

The reported uncertainty of measurement is stated as the standard uncertainty of measurement multiplied by the coverage factor k=2, which for a normal distribution corresponds to a coverage probability of approximately 95%.

Measurement Conditions

DASY system configuration, as far as not given on page 1.

DASY Version	DASY5	V52.8.8
Extrapolation	Advanced Extrapolation	
Phantom	Modular Flat Phantom	
Distance Dipole Center - TSL	10 mm	with Spacer
Zoom Scan Resolution	dx, dy, dz = 5 mm	
Frequency	2600 MHz ± 1 MHz	

Head TSL parameters

The following parameters and calculations were applied.

	Temperature	Permittivity	Conductivity
Nominal Head TSL parameters	22.0 °C	39.0	1.96 mho/m
Measured Head TSL parameters	(22.0 ± 0.2) °C	37.3 ± 6 %	2.05 mho/m ± 6 %
Head TSL temperature change during test	< 0.5 °C		bà nà âr ann

SAR result with Head TSL

SAR averaged over 1 cm ³ (1 g) of Head TSL	Condition	
SAR measured	250 mW input power	14.5 W/kg
SAR for nominal Head TSL parameters	normalized to 1W	56.3 W/kg ± 17.0 % (k=2)

SAR averaged over 10 cm ³ (10 g) of Head TSL	condition	
SAR measured	250 mW input power	6.45 W/kg
SAR for nominal Head TSL parameters	normalized to 1W	25.3 W/kg ± 16.5 % (k=2)

Body TSL parameters

The following parameters and calculations were applied.

	Temperature	Permittivity	Conductivity
Nominal Body TSL parameters	22.0 °C	52.5	2,16 mho/m
Measured Body TSL parameters	(22.0 ± 0.2) °C	51.1 ± 6 %	2.22 mho/m ± 6 %
Body TSL temperature change during test	< 0.5 °C	. 14 16-44	

SAR result with Body TSL

SAR averaged over 1 cm ³ (1 g) of Body TSL	Condition	
SAR measured	250 mW Input power	13.8 W/kg
SAR for nominal Body TSL parameters	normalized to 1W	54.2 W/kg ± 17.0 % (k=2)

SAR averaged over 10 cm ³ (10 g) of Body TSL	condition	
SAR measured	250 mW input power	6.20 W/kg
SAR for nominal Body TSL parameters	normalized to 1W	24,5 W/kg ± 16.5 % (k=2)

Appendix (Additional assessments outside the scope of SCS 0108)

Antenna Parameters with Head TSL

Impedance, transformed to feed point	49.9 Ω - 6.7]Ω
Return Loss	- 23.5 dB

Antenna Parameters with Body TSL

Impedance, transformed to feed point	46.1 Ω - 2.1 jΩ
Return Loss	-26.7 dB

General Antenna Parameters and Design

Electrical Delay (one direction)	1.153 ns

After long term use with 100W radiated power, only a slight warming of the dipole near the feedpoint can be measured.

The dipole is made of standard semirigid coaxial cable. The center conductor of the feeding line is directly connected to the second arm of the dipole. The antenna is therefore short-circuited for DC-signals. On some of the dipoles, small end caps are added to the dipole arms in order to improve matching when loaded according to the position as explained in the "Measurement Conditions" paragraph. The SAR data are not affected by this change. The overall dipole length is still according to the Standard.

No excessive force must be applied to the dipole arms, because they might bend or the soldered connections near the feedpoint may be damaged.

Additional EUT Data

Manufactured by	SPEAG
Manufactured on	July 17, 2013

DASY5 Validation Report for Head TSL

Date: 13.09.2016

Test Laboratory: SPEAG, Zurich, Switzerland

DUT: Dipole 2600 MHz; Type: D2600V2; Serial: D2600V2 - SN:1071

Communication System: UID 0 - CW; Frequency: 2600 MHz

Medium parameters used: f = 2600 MHz; $\sigma = 2.05 \text{ S/m}$; $\varepsilon_r = 37.3$; $\rho = 1000 \text{ kg/m}^3$

Phantom section: Flat Section

Measurement Standard: DASY5 (IEEE/IEC/ANSI C63.19-2011)

DASY52 Configuration:

• Probe: EX3DV4 - SN7349; ConvF(7.56, 7.56, 7.56); Calibrated: 15.06.2016;

• Sensor-Surface: 1.4mm (Mechanical Surface Detection)

• Electronics: DAE4 Sn601; Calibrated: 30.12.2015

• Phantom: Flat Phantom 5.0 (front); Type: QD000P50AA; Serial: 1001

DASY52 52.8.8(1258); SEMCAD X 14.6.10(7372)

Dipole Calibration for Head Tissue/Pin=250 mW, d=10mm/Zoom Scan (7x7x7)/Cube 0:


Measurement grid: dx=5mm, dy=5mm, dz=5mm

Reference Value = 115.1 V/m; Power Drift = -0.02 dB

Peak SAR (extrapolated) = 30.4 W/kg

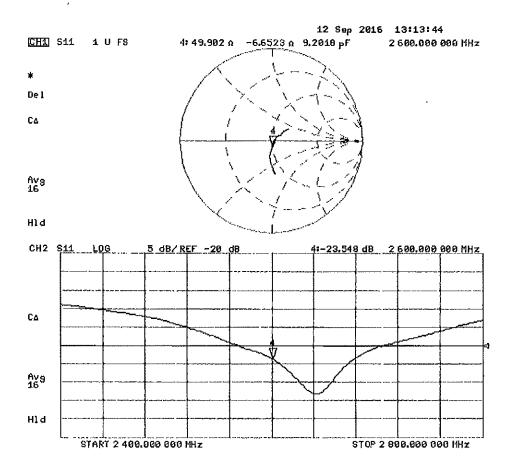
SAR(1 g) = 14.5 W/kg; SAR(10 g) = 6.45 W/kg

Maximum value of SAR (measured) = 24.6 W/kg



0 dB = 24.6 W/kg = 13.91 dBW/kg

Impedance Measurement Plot for Head TSL



DASY5 Validation Report for Body TSL

Date: 13.09.2016

Test Laboratory: SPEAG, Zurich, Switzerland

DUT: Dipole 2600 MHz; Type: D2600V2; Serial: D2600V2 - SN:1071

Communication System: UID 0 - CW; Frequency: 2600 MHz

Medium parameters used: f = 2600 MHz; $\sigma = 2.22 \text{ S/m}$; $\varepsilon_r = 51.1$; $\rho = 1000 \text{ kg/m}^3$

Phantom section: Flat Section

Measurement Standard: DASY5 (IEEE/IEC/ANSI C63.19-2011)

DASY52 Configuration:

Probe: EX3DV4 - SN7349; ConvF(7.48, 7.48, 7.48); Calibrated: 15.06.2016;

Sensor-Surface: 1.4mm (Mechanical Surface Detection)

Electronics: DAE4 Sn601; Calibrated: 30.12.2015

Phantom: Flat Phantom 5.0 (back); Type: QD000P50AA; Serial: 1002

• DASY52 52.8.8(1258); SEMCAD X 14.6.10(7372)

Dipole Calibration for Body Tissue/Pin=250 mW, d=10mm/Zoom Scan (7x7x7)/Cube 0:


Measurement grid: dx=5mm, dy=5mm, dz=5mm

Reference Value = 107.7 V/m; Power Drift = -0.03 dB

Peak SAR (extrapolated) = 28.3 W/kg

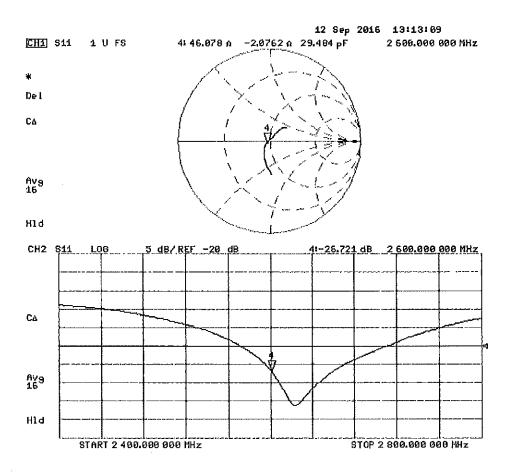
SAR(1 g) = 13.8 W/kg; SAR(10 g) = 6.2 W/kg

Maximum value of SAR (measured) = 23.3 W/kg



0 dB = 23.3 W/kg = 13.67 dBW/kg

Impedance Measurement Plot for Body TSL



PCTEST ENGINEERING LABORATORY, INC.



7185 Oakland Mills Road, Columbia, MD 21046 USA Tel. +1.410.290.6652 / Fax +1.410.290.6654 http://www.pctest.com



Certification of Calibration

Object

D2600V2 - SN: 1071

Calibration procedure(s)

Procedure for Calibration Extension for SAR Dipoles.

Calibration date:

09/07/2017

Description:

SAR Validation Dipole at 2600 MHz.

Calibration Equipment used:

Manufacturer	Model	Description	Cal Date	Cal Interval	Cal Due	Serial Number
Control Company	4040	Therm./Clock/Humidity Monitor	3/31/2017	Biennial	3/31/2019	170232394
Control Company	4352	Ultra Long Stem Thermometer	5/2/2017	Biennial	5/2/2019	170330156
Amplifier Research	15S1G6	Amplifier	CBT	N/A	CBT	433971
Narda	4772-3	Attenuator (3dB)	CBT	N/A	CBT	9406
Keysight	7720	Dual Directional Coupler	CBT	N/A	CBT	MY52180215
Keysight Technologies	85033E	Standard Mechanical Calibration Kit (DC to 9GHz, 3.5mm)	6/1/2017	Annual	6/1/2018	MY53401181
Agilent	8753ES	S-Parameter Network Analyzer	10/26/2016	Annual	10/26/2017	US39170118
Mini-Circuits	BW-N20W5+	DC to 18 GHz Precision Fixed 20 dB Attenuator	CBT	N/A	CBT	N/A
SPEAG	DAE4	Dasy Data Acquisition Electronics	7/13/2017	Annual	7/13/2018	1322
SPEAG	DAK-3,5	Dielectric Assessment Kit	5/10/2017	Annual	5/10/2018	1070
SPEAG	EX3DV4	SAR Probe	7/17/2017	Annual	7/17/2018	7410
Anritsu	MA2411B	Pulse Power Sensor	2/10/2017	Annual	2/10/2018	1207364
Anritsu	MA24118	Pulse Power Sensor	2/10/2017	Annual	2/10/2018	1339018
Anritsu	ML2495A	Power Meter	10/16/2015	Biennial	10/16/2017	941001
Agilent	N5182A	MXG Vector Signal Generator	2/28/2017	Annual	2/28/2018	MY47420800
Seekonk	NC-100	Torque Wrench	11/6/2015	Biennial	11/6/2017	N/A
Mini-Circuits	NLP-2950+	Low Pass Filter DC to 2700 MHz	CBT	N/A	CBT	N/A

Note: CBT (Calibrated Before Testing). Prior to testing, the measurement paths containing a cable, amplifier, attenuator, coupler or filter were connected to a calibrated source (i.e. a signal generator) to determine the losses of the measurement path.

Measurement Uncertainty = ±23% (k=2)

	Name	Function	Signature
Calibrated By:	Brodie Halbfoster	Test Engineer	BAOPTE HALBFOSTER
Approved By:	Kaitlin O'Keefe	Senior Technical Manager	70K-

Object:	Date Issued:	Page 1 of 4
D2600V2 SN: 1071	09/07/2017	·g- · ·

DIPOLE CALIBRATION EXTENSION

Per KDB 865664 D01, calibration intervals of up to three years may be considered for reference dipoles when it is demonstrated that the SAR target, impedance and return loss of a dipole have remained stable according to the following requirements:

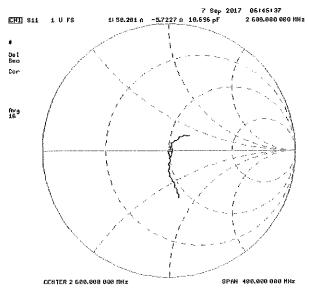
- 1. The measured SAR does not deviate more than 10% from the target on the calibration certificate.
- 2. The return-loss does not deviate more than 20% from the previous measurement and meets the required 20dB minimum return-loss requirement.
- 3. The measurement of real or imaginary parts of impedance does not deviate more than 5Ω from the previous measurement.

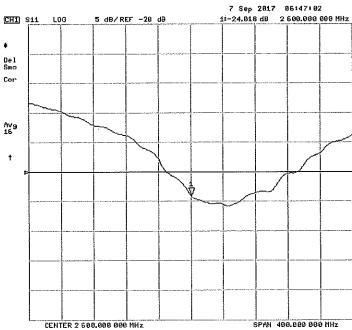
The following dipole was checked to pass the above 3 requirements to have 2-year calibration period from the calibration date:

Calibration Date	Extension Date	Certificate Electrical Delay (ns)	Certificate SAR Target Head (1g) W/kg @ 20.0 dBm	Measured Head SAR (1g) W/kg @ 20.0 dBm	70/)	Certificate SAR Target Head (10g) W/kg @ 20.0 dBm	Measured Head SAR (10g) W/kg @ 20.0 dBm	Deviation 10g (%)	Certificate Impedance Head (Ohm) Real	Measured Impedance Head (Ohm) Real	Difference (Ohm) Real	Certificate Impedance Head (Ohm) Imaginary	Measured Impedance Head (Ohm) Imaginary	Difference (Ohm) Imaginary	Certificate Return Loss Head (dB)	Measured Return Loss Head (dB)	Deviation (%)	PASS/FAIL
9/13/2016	9/7/2017	1.153	5.63	5.73	1.78%	2.53	2.52	-0.40%	49.9	50.3	0.4	-6.7	-5.7	1.0	-23.5	-24.0	-2.10%	PASS
Calibration Date	Extension Date	Certificate Electrical Delay (ns)	Certificate SAR Target Body (1g) W/kg @ 20.0 dBm	Measured Body SAR (1g) W/kg @ 20.0 dBm	Deviation 1g (%)	Certificate SAR Target Body (10g) W/kg @ 20.0 dBm		Deviation 10g (%)	Certificate Impedance Body (Ohm) Real	Measured Impedance Body (Ohm) Real	Difference (Ohm) Real	Certificate Impedance Body (Ohm) Imaginary	Measured Impedance Body (Ohm) Imaginary	Difference (Ohm) Imaginary	Certificate Return Loss Body (dB)	Measured Return Loss Body (dB)	Deviation (%)	PASS/FAIL
9/13/2016	9/7/2017	1.153	5.42	5.34	-1.48%	2.45	2.33	-4.90%	46.1	47.9	1.8	-2.1	-5.3	3.2	-26.7	-25.0	6.40%	PASS

Object:	Date Issued:	Page 2 of 4
D2600V2 - SN: 1071	09/07/2017	Page 2 of 4

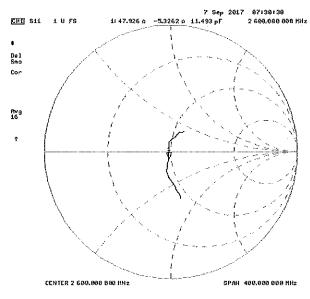
Impedance & Return-Loss Measurement Plot for Head TSL

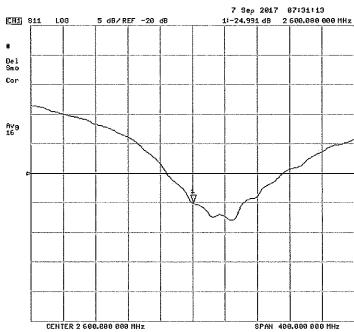




Object:	Date Issued:	Page 3 of 4
D2600V2 - SN: 1071	09/07/2017	rage 5 or 4

Impedance & Return-Loss Measurement Plot for Body TSL





Object:	Date Issued:	Page 4 of 4	
D2600V2 - SN: 1071	09/07/2017	1 age 4 01 4	

PCTEST ENGINEERING LABORATORY, INC. 7185 Oakland Mills Road, Columbia, MD 21046 USA



7185 Oakland Mills Road, Columbia, MD 21046 USA Tel. +1.410.290.6652 / Fax +1.410.290.6654 http://www.pctest.com



Certification of Calibration

Object

D2600V2 - SN: 1071

Calibration procedure(s)

Procedure for Calibration Extension for SAR Dipoles.

Calibration date:

09/11/2018

Description:

SAR Validation Dipole at 2600 MHz.

Calibration Equipment used:

				ECONOMIC TO THE PARTY OF THE PA		
Manufacturer	Model	Description	Cal Date	Cal Interval	Cal Due	Serial Number
Control Company	4040	Therm./Clock/Humidity Monitor	3/31/2017	Biennial	3/31/2019	170232394
Control Company	4352	Ultra Long Stem Thermometer	5/2/2017	Biennlal	5/2/2019	170330156
Amplifier Research	15S1G6	Amplifier	CBT	N/A	CBT	433971
Narda	4772-3	Attenuator (3dB)	CBT	N/A	CBT	9405
Keysight	7720	Dual Directional Coupler	CBT	N/A	CBT	MY52180215
Keysight Technologies	B5033E	Standard Mechanical Calibration Kit (DC to 9GHz, 3.5mm)	6/4/2018	Annual	6/4/2019	MY53401181
Agilent	8753ES	S-Parameter Vector Network Analyzer	8/30/2018	Annยอl	8/30/2019	MY40003841
Mini-Circuits	8W-N20W5+	DC to 18 GHz Precision Fixed 20 dB Attenuator	CBT	N/A	CBT	N/A
SPEAG	DAK-3.5	Dielectric Assessment Kit	5/15/2018	Annual	5/15/2019	1070
SPEAG	EX3DV4	SAR Probe	7/20/2018	Annual	7/20/2019	7410
SPEAG	DAE4	Dasy Data Acquisition Electronics	7/11/2018	Annual	7/11/2019	1322
SPEAG	ES3DV3	SAR Probe	3/13/2018	Annual	3/13/2019	3319
SPEAG	DAE4	Dasy Data Acquisition Electronics	3/7/2018	Annual	3/7/2019	1368
Anritsu	MA24118	Pulse Power Sensor	3/2/2018	Annual	3/2/2019	1207364
Anritsu	MA2411B	Pulse Power Sensor	3/2/2018	Annual	3/2/2019	1339018
Anritsu	ML2495A	Power Meter	10/22/2017	Annual	10/22/2018	1328004
Agilent	N5182A	MXG Vector Signal Generator	4/18/2018	Annual	4/18/2019	MY47420800
Seekonk	NC-100	Torque Wrench	7/11/2018	Annual	7/11/2019	N/A
MiniCircuits	V£F-6000+	Low Pass Filter	CBT	N/A	CBT	N/A
Narda	4014C-6	4 - 8 GHz SMA 6 dB Directional Coupler	CBT	N/A	CBT	N/A

Note: CBT (Calibrated Before Testing). Prior to testing, the measurement paths containing a cable, amplifier, attenuator, coupler or filter were connected to a calibrated source (i.e. a signal generator) to determine the losses of the measurement path.

Measurement Uncertainty = ±23% (k=2)

	Name	Function	Signature
Calibrated By:	Brodie Halbfoster	Test Engineer	BRODIE HALBFOSTER
Approved By:	Kaitlin O'Keefe	Senior Technical Manager	30K-

Object:	Date Issued:	Dogo 4 of 4
D2600V2 - SN: 1071	09/11/2018	Page 1 of 4

DIPOLE CALIBRATION EXTENSION

Per KDB 865664 D01, calibration intervals of up to three years may be considered for reference dipoles when it is demonstrated that the SAR target, impedance and return loss of a dipole have remained stable according to the following requirements:

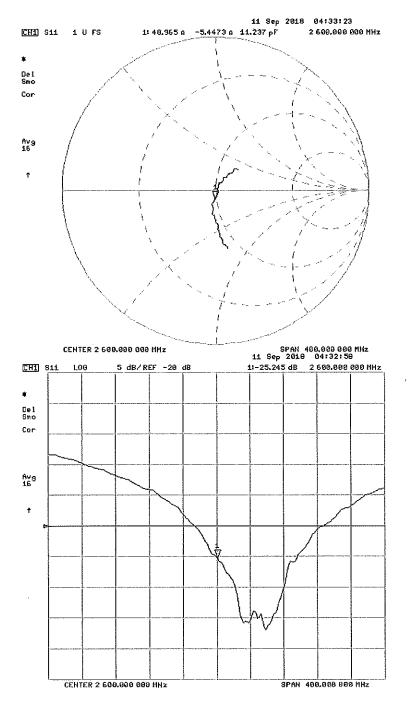
- 1. The measured SAR does not deviate more than 10% from the target on the calibration certificate.
- 2. The return-loss does not deviate more than 20% from the previous measurement and meets the required 20dB minimum return-loss requirement.
- 3. The measurement of real or imaginary parts of impedance does not deviate more than 5Ω from the previous measurement.

The following dipole was checked to pass the above 3 requirements to have 3-year calibration period from the calibration date:

Calibration Date	Extension Date	Certificate Electrical Delay (ns)		Measured Head SAR (1g) W/kg @ 20.0 dBm	(04)	Certificate SAR Target Head (10g) W/kg @ 20.0 dBm	(10a) W/ka @	Deviation 10g (%)	Certificate Impedance Head (Ohm) Real	Measured Impedance Head (Ohm) Real	Difference (Ohm) Real	Certificate Impedance Head (Ohm) Imaginary	Measured Impedance Head (Ohm) Imaginary	Difference (Ohm) Imaginary	Certificate Return Loss Head (dB)	Measured Return Loss Head (dB)	Deviation (%)	PASS/FAIL
9/13/2016	9/11/2018	1.153	5.63	5.52	-1.95%	2.53	2.47	-2.37%	49.9	49	0.9	-6.7	-5.4	1.3	-23.5	-25.2	-7.40%	PASS
Calibration Date	Extension Date	Certificate Electrical Delay (ns)		Measured Body SAR (1g) W/kg @ 20.0 dBm	(0/.)	Certificate SAR Target Body (10g) W/kg @ 20.0 dBm	(10a) M/ka @	Deviation 10g (%)	Certificate Impedance Body (Ohm) Real	Measured Impedance Body (Ohm) Real	Difference (Ohm) Real	Certificate Impedance Body (Ohm) Imaginary	Measured Impedance Body (Ohm) Imaginary	Difference (Ohm) Imaginary	Certificate Return Loss Body (dB)	Measured Return Loss Body (dB)	Deviation (%)	PASS/FAIL
9/13/2016	9/11/2018	1.153	5.42	5.57	2.77%	2.45	2.46	0.41%	46.1	47.7	1.6	-2.1	-4.6	2.5	-26.7	-25.6	4.30%	PASS

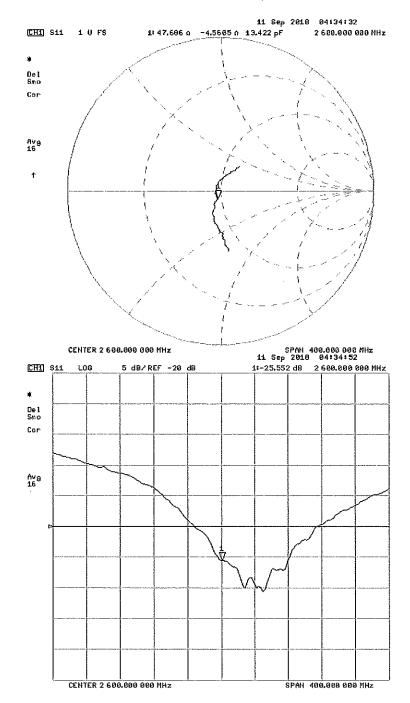
Object:	Date Issued:	Page 2 of 4	
D2600V2 – SN: 1071	09/11/2018	rage 2 01 4	

Impedance & Return-Loss Measurement Plot for Head TSL



Object:	Date Issued:	Page 3 of 4
D2600V2 - SN: 1071	09/11/2018	9

Impedance & Return-Loss Measurement Plot for Body TSL



Object:	Date Issued:	Page 4 of 4
D2600V2 - SN: 1071	09/11/2018	Page 4 of 4

Calibration Laboratory of Schmid & Partner Engineering AG Zeughausstrasse 43, 8004 Zurich, Switzerland





Schweizerischer Kalibrierdienst Service suisse d'étalonnage Servizio svizzero di taratura **Swiss Calibration Service**

Accreditation No.: SCS 0108

Accredited by the Swiss Accreditation Service (SAS) The Swiss Accreditation Service is one of the eignatories to the EA Multilateral Agreement for the recognition of calibration certificates

Client

PC Test

Certificate No: D5GHzV2-1191_Sep16

CALIBRATION CERTIFICATE

Object

D5GHzV2 - SN:1191

Calibration procedure(s)

QA CAL-22.v2

Calibration procedure for dipole validation kits between 3-6 GHz

Calibration date:

September 21, 2016

BNV WOON 3-6 GHz 09-28-2016 Extended PMV 9/20/2018

This calibration certificate documents the traceability to national standards, which realize the physical units of measurements (St). The measurements and the uncertainties with confidence probability are given on the following pages and are part of the certificate.

All calibrations have been conducted in the closed laboratory facility: environment temperature (22 \pm 3)°C and humidity < 70%.

Calibration Equipment used (M&TE critical for calibration)

Primary Standards	ID #	Cal Date (Certificate No.)	Scheduled Calibration
Power meter NRP	SN: 104778	06-Apr-16 (No. 217-02288/02289)	Арт-17
Power sensor NRP-Z91	SN: 103244	08-Apr-16 (No. 217-02288)	Apr-17
Power sensor NRP-Z91	SN: 103245	06-Apr-16 (No. 217-02289)	Apr-17
Reference 20 dB Altenuator	SN: 5058 (20k)	05-Apr-16 (No. 217-02292)	Apr-17
Type-N mismatch combination	SN: 5047.2 / 06327	05-Apr-16 (No. 217-02295)	Apr-17
Reference Probe EX3DV4	SN: 3503	30-Jun-16 (No. EX3-3503_Jun16)	Jun-17
DAE4	SN: 601	30-Dec-15 (No. DAE4-601_Dec15)	Dec-16
	l		
Secondary Standards	ID#	Check Date (in house)	Scheduled Check
Power meter EPM-442A	SN: GB37480704	07-Oct-15 (No. 217-02222)	In house check: Oct-16
Power sensor HP 8481A	SN: US37292783	07-Oct-15 (No. 217-02222)	In house check: Oct-16
Power sensor HP 8481A	SN: MY41092317	07-Oct-15 (No. 217-02223)	In house check: Oct-16
RF generator R&S SMT-06	SN: 100972	15-Jun-15 (in house check Jun-15)	In house check: Oct-16
Network Analyzer HP 8753E	SN: US37390585	18-Oct-01 (in house check Oct-15)	in house check: Oct-16
	Name	Function	Signature
Calibrated by:	Leif Klysner	Laboratory Technician	Sid 4/4
			and large
Approved by:	Katja Pokovic	Technical Manager	Elle-

Issued: September 22, 2016

This calibration certificate shall not be reproduced except in full without written approval of the laboratory.

Certificate No: D5GHzV2-1191_Sep16

Page 1 of 13

Calibration Laboratory of

Schmid & Partner
Engineering AG
Zeughausstrasse 43, 8004 Zurich, Switzerland





S Schweizerischer Kalibrierdienst
Service sulsse d'étalonnage
Servizio svizzero di taratura
Swisa Calibration Service

Accreditation No.: SCS 0108

Accredited by the Swiss Accreditation Service (SAS)

The Swiss Accreditation Service is one of the signatories to the EA

Multilateral Agreement for the recognition of calibration certificates

Glossary:

TSL

tissue simulating liquid

ConvF N/A sensitivity in TSL / NORM x,y,z not applicable or not measured

Calibration is Performed According to the Following Standards:

- a) IEEE Std 1528-2013, "IEEE Recommended Practice for Determining the Peak Spatial-Averaged Specific Absorption Rate (SAR) in the Human Head from Wireless Communications Devices: Measurement Techniques", June 2013
- b) IEC 62209-2, "Procedure to determine the Specific Absorption Rate (SAR) for wireless communication devices used in close proximity to the human body (frequency range of 30 MHz to 6 GHz)", March 2010
- c) KDB 865664, "SAR Measurement Requirements for 100 MHz to 6 GHz"

Additional Documentation:

d) DASY4/5 System Handbook

Methods Applied and Interpretation of Parameters:

- Measurement Conditions: Further details are available from the Validation Report at the end
 of the certificate. All figures stated in the certificate are valid at the frequency indicated.
- Antenna Parameters with TSL: The dipole is mounted with the spacer to position its feed
 point exactly below the center marking of the flat phantom section, with the arms oriented
 parallel to the body axis.
- Feed Point Impedance and Return Loss: These parameters are measured with the dipole positioned under the liquid filled phantom. The impedance stated is transformed from the measurement at the SMA connector to the feed point. The Return Loss ensures low reflected power. No uncertainty required.
- Electrical Delay: One-way delay between the SMA connector and the antenna feed point.
 No uncertainty required.
- SAR measured: SAR measured at the stated antenna input power.
- SAR normalized: SAR as measured, normalized to an input power of 1 W at the antenna connector.
- SAR for nominal TSL parameters: The measured TSL parameters are used to calculate the nominal SAR result.

The reported uncertainty of measurement is stated as the standard uncertainty of measurement multiplied by the coverage factor k=2, which for a normal distribution corresponds to a coverage probability of approximately 95%.

Measurement Conditions

DASY system configuration, as far as not given on page 1.

DASY Version	DASY5	V52.8.8
Extrapolation	Advanced Extrapolation	
Phantom	Modular Flat Phantom V5.0	
Distance Dipole Center - TSL	10 mm	with Spacer
Zoom Scan Resolution	dx, $dy = 4.0 mm$, $dz = 1.4 mm$	Graded Ratio = 1.4 (Z direction)
Frequency	5250 MHz ± 1 MHz 5600 MHz ± 1 MHz 5750 MHz ± 1 MHz	

Head TSL parameters at 5250 MHz
The following parameters and calculations were applied.

	Temperature	Permittivity	Conductivity
Nominal Head TSL parameters	22,0 °C	35.9	4.71 mho/m
Measured Head TSL parameters	(22.0 ± 0.2) °C	34.5 ± 6 %	4.59 mho/m ± 6 %
Head TSL temperature change during test	< 0.5 °C		be of \$6 em

SAR result with Head TSL at 5250 MHz

SAR averaged over 1 cm³ (1 g) of Head TSL	Condition	
SAR measured	100 mW input power	7.96 W/kg
SAR for nominal Head TSL parameters	normalized to 1W	78.9 W/kg ± 19.9 % (k=2)

SAR averaged over 10 cm ³ (10 g) of Head TSL	condition	
SAR measured	100 mW input power	2.29 W/kg
SAR for nominal Head TSL parameters	normalized to 1W	22.6 W/kg ± 19.5 % (k≕2)

Head TSL parameters at 5600 MHz
The following parameters and calculations were applied.

-	Temperature	Permittivity	Conductivity
Nominal Head TSL parameters	22.0 °C	35.5	5,07 mho/m
Measured Head TSL parameters	(22.0 ± 0.2) °C	34.0 ± 6 %	4.93 mho/m ± 6 %
Head TSL temperature change during test	< 0.5 °C		

SAR result with Head TSL at 5600 MHz

SAR averaged over 1 cm ³ (1 g) of Head TSL	Condition	
SAR measured	100 mW input power	8,45 W/kg
SAR for nominal Head TSL parameters	normalized to 1W	83.6 W / kg ± 19.9 % (k=2)

SAR averaged over 10 cm ³ (10 g) of Head TSL	condition	
SAR measured	100 mW input power	2.41 W/kg
SAR for nominal Head TSL parameters	normalized to 1W	23.8 W/kg ± 19.5 % (k=2)

Head TSL parameters at 5750 MHz

The following parameters and calculations were applied.

	Temperature	Permittivity	Conductivity
Nominal Head TSL parameters	22.0 °C	35.4	5.22 mho/m
Measured Head TSL parameters	(22.0 ± 0.2) °C	33.8 ± 6 %	5,08 mho/m ± 6 %
Head TSL temperature change during test	< 0.5 °C	\$4.500 mile mile.	

SAR result with Head TSL at 5750 MHz

SAR averaged over 1 cm ³ (1 g) of Head TSL	Condition	
SAR measured	100 mW input power	7.99 W/kg
SAR for nominal Head TSL parameters	normalized to 1W	79.1 W/kg ± 19.9 % (k=2)

SAR averaged over 10 cm ³ (10 g) of Head TSL	condition	
SAR measured	100 mW input power	2.27 W/kg
SAR for nominal Head TSL parameters	normalized to 1W	22.4 W/kg ± 19.5 % (k=2)

Body TSL parameters at 5250 MHz

The following parameters and calculations were applied.

	Temperature	Permittivity	Conductivity
Nominal Body TSL parameters	22.0 °C	48.9	5,36 mho/m
Measured Body TSL parameters	(22.0 ± 0.2) °C	47.4 ± 6 %	5.52 mho/m ± 6 %
Body TSL temperature change during test	< 0.5 °C	****	Ja Ne de Ar

SAR result with Body TSL at 5250 MHz

SAR averaged over 1 cm³ (1 g) of Body TSL	Condition	
SAR measured	100 mW input power	7.74 W/kg
SAR for nominal Body TSL parameters	normalized to 1W	77.0 W/kg ± 19.9 % (k=2)

SAR averaged over 10 cm ³ (10 g) of Body TSL	condition	
SAR measured	100 mW input power	2.17 W/kg
SAR for nominal Body TSL parameters	normalized to 1W	21.6 W/kg ± 19.5 % (k=2)

Body TSL parameters at 5600 MHz
The following parameters and calculations were applied.

The following persons and the first state of the fi	Temperature	Permittivity	Conductivity
Nominal Body TSL parameters	22.0 °C	48.5	5.77 mho/m
Measured Body TSL parameters	(22.0 ± 0.2) °C	46.8 ± 6 %	6.00 mho/m ± 6 %
Body TSL temperature change during test	< 0.5 °C	10.10.00.10	dat ya yak wal

SAR result with Body TSL at 5600 MHz

SAR averaged over 1 cm ³ (1 g) of Body TSL	Condition	
SAR measured	100 mW input power	7.96 W/kg
SAR for nominal Body TSL parameters	normalized to 1W	79.2 W/kg ± 19.9 % (k=2)

SAR averaged over 10 cm³ (10 g) of Body TSL	condition	
SAR measured	100 mW input power	2.24 W/kg
SAR for nominal Body TSL parameters	normalized to 1W	22.2 W/kg ± 19.5 % (k=2)

Body TSL parameters at 5750 MHz

The following parameters and calculations were applied.

The fellening parents are a fellening parents and a fellening parents are a fe	Temperature	Permittivity	Conductivity
Nominal Body TSL parameters	22.0 °C	49.3	5.94 mho/m
Measured Body TSL parameters	(22.0 ± 0.2) °C	46.5 ± 6 %	6,21 mho/m ± 6 %
Body TSL temperature change during test	< 0.5 °C	мьтя	

SAR result with Body TSL at 5750 MHz

SAR averaged over 1 cm ³ (1 g) of Body TSL	Condition	
SAR measured	100 mW input power	7.65 W/kg
SAR for nominal Body TSL parameters	normalized to 1W	76.1 W/kg ± 19.9 % (k=2)

SAR averaged over 10 cm ³ (10 g) of Body TSL	condition	
SAR measured	100 mW input power	2.14 W/kg
SAR for nominal Body TSL parameters	normalized to 1W	21.2 W/kg ± 19.5 % (k=2)

Appendix (Additional assessments outside the scope of SCS 0108)

Antenna Parameters with Head TSL at 5250 MHz

Impedance, transformed to feed point	55.7 Ω - 4.3 jΩ
Return Loss	- 23.4 dB

Antenna Parameters with Head TSL at 5600 MHz

Impedance, transformed to feed point	58.3 Ω - 3.2 jΩ
Return Loss	- 21.8 dB

Antenna Parameters with Head TSL at 5750 MHz

Impedance, transformed to feed point	58.1 Ω + 4.8 jΩ
Return Loss	- 21.2 dB

Antenna Parameters with Body TSL at 5250 MHz

Impedance, transformed to feed point	56.1 Ω - 3.7]Ω
Return Loss	- 23.4 dB

Antenna Parameters with Body TSL at 5600 MHz

Impedance, transformed to feed point	58.9 Ω - 1.7]Ω
Return Loss	- 21.7 dB

Antenna Parameters with Body TSL at 5750 MHz

Impedance, transformed to feed point	59.5 Ω + 6.9 jΩ
Return Loss	- 19.4 dB

General Antenna Parameters and Design

Electrical Delay (one direction)	1.204 ns
Electrical Delay (one direction)	

After long term use with 100W radiated power, only a slight warming of the dipole near the feedpoint can be measured.

The dipole is made of standard semirigid coaxial cable. The center conductor of the feeding line is directly connected to the second arm of the dipole. The antenna is therefore short-circuited for DC-signals. On some of the dipoles, small end caps are added to the dipole arms in order to improve matching when loaded according to the position as explained in the "Measurement Conditions" paragraph. The SAR data are not affected by this change. The overall dipole length is still according to the Standard.

No excessive force must be applied to the dipole arms, because they might bend or the soldered connections near the feedpoint may be damaged.

Additional EUT Data

Manufactured by	SPEAG
Manufactured on	August 28, 2003

Certificate No: D5GHzV2-1191_Sep16

DASY5 Validation Report for Head TSL

Date: 21,09.2016

Test Laboratory: SPEAG, Zurich, Switzerland

DUT: Dipole D5GHzV2; Type: D5GHzV2; Serial: D5GHzV2 - SN:1191

Communication System: UID 0 - CW; Frequency: 5250 MHz, Frequency: 5600 MHz, Frequency: 5750 MHz Medium parameters used: f = 5250 MHz; $\sigma = 4.59$ S/m; $\varepsilon_r = 34.5$; $\rho = 1000$ kg/m³, Medium parameters used: f = 5600 MHz; $\sigma = 4.93$ S/m; $\varepsilon_r = 34$; $\rho = 1000$ kg/m³, Medium parameters used: f = 5750 MHz; $\sigma = 5.08$ S/m; $\varepsilon_r = 33.8$; $\rho = 1000$ kg/m³

Phantom section: Flat Section

Measurement Standard: DASY5 (IEEE/IEC/ANSI C63.19-2011)

DASY52 Configuration:

- Probe: EX3DV4 ~ SN3503; ConvF(5.42, 5.42, 5.42); Calibrated: 30.06.2016, ConvF(4.89, 4.89, 4.89); Calibrated: 30.06.2016, ConvF(4.85, 4.85); Calibrated: 30.06.2016;
- Sensor-Surface: 1.4mm (Mechanical Surface Detection)
- Electronics: DAE4 Sn601; Calibrated: 30.12.2015
- Phantom: Flat Phantom 5.0 (front); Type: QD000P50AA; Serial: 1001
- DASY52 52.8.8(1258); SEMCAD X 14.6.10(7372)

Dipole Calibration for Head Tissue/Pin=100mW, dist=10mm, f=5250 MHz/Zoom Scan,

dist=1.4mm (8x8x7)/Cube 0: Measurement grid: dx=4mm, dy=4mm, dz=1.4mm

Reference Value = 68.49 V/m; Power Drift = 0.01 dB

Peak SAR (extrapolated) = 28.6 W/kg

SAR(1 g) = 7.96 W/kg; SAR(10 g) = 2.29 W/kg

Maximum value of SAR (measured) = 18.2 W/kg

Dipole Calibration for Head Tissue/Pin=100mW, dist=10mm, f=5600 MHz/Zoom Scan,

dist=1.4mm (8x8x7)/Cube 0: Measurement grid: dx=4mm, dy=4mm, dz=1.4mm

Reference Value = 69.34 V/m; Power Drift = -0.00 dB

Peak SAR (extrapolated) = 32.9 W/kg

SAR(1 g) = 8.45 W/kg; SAR(10 g) = 2.41 W/kg

Maximum value of SAR (measured) = 20.0 W/kg

Dipole Calibration for Head Tissue/Pin=100mW, dist=10mm, f=5750 MHz/Zoom Scan,


dist=1.4mm (8x8x7)/Cube 0: Measurement grid; dx=4mm, dy=4mm, dz=1.4mm

Reference Value = 67.15 V/m; Power Drift = 0.02 dB

Peak SAR (extrapolated) = 32.3 W/kg

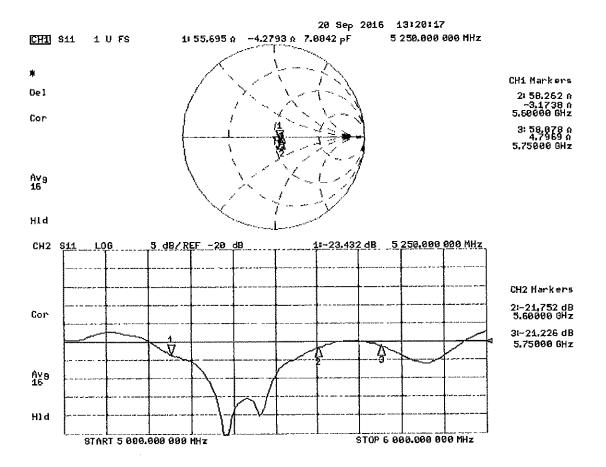
SAR(1 g) = 7.99 W/kg; SAR(10 g) = 2.27 W/kg

Maximum value of SAR (measured) = 19.3 W/kg



0 dB = 18.2 W/kg = 12.60 dBW/kg

Impedance Measurement Plot for Head TSL



DASY5 Validation Report for Body TSL

Date: 20.09.2016

Test Laboratory: SPEAG, Zurich, Switzerland

DUT: Dipole D5GHzV2; Type: D5GHzV2; Serial: D5GHzV2 - SN:1191

Communication System: UID 0 - CW; Frequency: 5250 MHz, Frequency: 5600 MHz, Frequency: 5750 MHz Medium parameters used: f = 5250 MHz; $\sigma = 5.52$ S/m; $\epsilon_r = 47.4$; $\rho = 1000$ kg/m³, Medium parameters used: f = 5600 MHz; $\sigma = 6$ S/m; $\epsilon_r = 46.8$; $\rho = 1000$ kg/m³, Medium parameters used: f = 5750 MHz; $\sigma = 6.21$ S/m; $\epsilon_r = 46.5$; $\rho = 1000$ kg/m³

Phantom section: Flat Section

Measurement Standard: DASY5 (IEEE/IEC/ANSI C63.19-2011)

DASY52 Configuration:

- Probe: EX3DV4 SN3503; ConvF(4.85, 4.85, 4.85); Calibrated: 30.06.2016, ConvF(4.35, 4.35, 4.35); Calibrated: 30.06.2016, ConvF(4.3, 4.3, 4.3); Calibrated: 30.06.2016;
- Sensor-Surface: 1.4mm (Mechanical Surface Detection)
- Electronics: DAE4 Sn601; Calibrated: 30.12.2015
- Phantom: Flat Phantom 5.0 (back); Type: QD000P50AA; Serial: 1002
- DASY52 52.8.8(1258); SEMCAD X 14.6.10(7372)

Dipole Calibration for Body Tissue/Pin=100mW, dist=10mm, f=5250MHz/Zoom Scan, dist=1.4mm (8x8x7)/Cube 0: Measurement grid: dx=4mm, dy=4mm, dz=1.4mm

Reference Value = 66.49 V/m; Power Drift = -0.07 dB

Peak SAR (extrapolated) = 29.1 W/kg

SAR(1 g) = 7.74 W/kg; SAR(10 g) = 2.17 W/kg

Maximum value of SAR (measured) = 17.7 W/kg

Dipole Calibration for Body Tissue/Pin=100mW, dist=10mm, f=5600 MHz/Zoom Scan,

dist=1.4mm (8x8x7)/Cube 0: Measurement grid: dx=4mm, dy=4mm, dz=1.4mm

Reference Value = 65.85 V/m; Power Drift = -0.09 dB

Peak SAR (extrapolated) = 32.5 W/kg

SAR(1 g) = 7.96 W/kg; SAR(10 g) = 2.24 W/kg

Maximum value of SAR (measured) = 18.8 W/kg

Dipole Calibration for Body Tissue/Pin=100mW, dist=10mm, f=5750 MHz/Zoom Scan,


dist=1.4mm (8x8x7)/Cube 0: Measurement grid: dx=4mm, dy=4mm, dz=1.4mm

Reference Value = 64.21 V/m; Power Drift = -0.09 dB

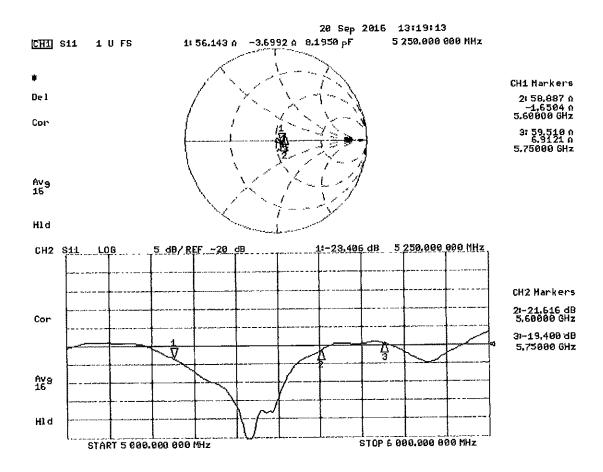
Peak SAR (extrapolated) = 32.7 W/kg

SAR(1 g) = 7.65 W/kg; SAR(10 g) = 2.14 W/kg

Maximum value of SAR (measured) = 18.5 W/kg



Impedance Measurement Plot for Body TSL



PCTEST

PCTEST ENGINEERING LABORATORY, INC. 7185 Oakland Mills Road, Columbia, MD 21046 USA

7185 Oakland Mills Road, Columbia, MD 21046 USA Tel. +1.410.290.6652 / Fax +1.410.290.6654 http://www.pctest.com



Certification of Calibration

Object

D5GHzV2 - SN: 1191

Calibration procedure(s)

Procedure for Calibration Extension for SAR Dipoles.

Extension Calibration date:

9/19/2017

Description:

SAR Validation Dipole at 5250, 5600, and 5750 MHz.

Calibration Equipment used:

Manufacturer	Model	Description	Cal Date	Cal Interval	Cal Due	Serial Number
Control Company	4040	Therm./Clock/Humidity Monitor	3/31/2017	Biennial	3/31/2019	170232394
Control Company	4352	Ultra Long Stem Thermometer	5/2/2017	Bienniai	5/2/2019	170330156
Amplifier Research	15S1G6	Amplifier	CBT	N/A	CBT	433971
Narda	4772-3	Attenuator (3d8)	CBT	N/A	CBT	9406
Keysight	7720	Dual Directional Coupler	CBT	N/A	CBT	MY52180215
Keysight Technologies	85033E	Standard Mechanical Calibration Kit (DC to 9GHz, 3.5mm)	6/1/2017	Annual	6/1/2018	MY53401181
Agilent	8753ES	10/26/2016	Annual	10/26/2017	US39170118	
Mini-Circuits	BW-N20W5+	DC to 18 GHz Precision Fixed 20 dB Attenuator	C8T	N/A	CBT	N/A
SPEAG	DAK-3,S	Dielectric Assessment KIt	5/10/2017	Annual	5/10/2018	1070
SPEAG	EX3DV4	SAR Probe	1/13/2017	Annual	1/13/2018	3589
SPEAG	EX3DV4	SAR Probe	2/13/2017	Annual	2/13/2018	3914
SPEAG	DAE4	Dasy Data Acquisition Electronics	1/16/2017	Annual	1/16/2018	1466
SPEAG	DAE4	Dasy Data Acquisition Electronics	2/9/2017	Annual	2/9/2018	665
Anritsu	MA2411B	Pulse Power Sensor	2/10/2017	Annual	2/10/2018	1207364
Anritsu	MA2411B	Pulse Power Sensor	2/10/2017	Annual	2/10/2018	1339018
Anritsu	ML2495A	Power Meter	10/16/2015	Biennial	10/16/2017	941001
Agilent	Agilent N5182A MXG Vector Signal Generator				2/28/2018	MY47420800
Seekonk	NC-100	Torque Wrench	11/6/2015	Bienniai	11/6/2017	N/A
MiniCircuits	VLF-6000+	Low Pass Filter	CBT	N/A	CBT	N/A
Narda	4014C-6	4 - 8 GHz SMA 6 dB Directional Coupler	CBT	N/A	CBT	N/A

Measurement Uncertainty = $\pm 23\%$ (k=2)

	Name	Function	Signature				
Calibrated By:	Brodie Halbfoster	Test Engineer	BAOPTE HALBFOSTER				
Approved By:	Kaitlin O'Keefe	Senior Technical Manager	90K				

			ı
Object:	Date Issued:	Page 1 of 4	
D5GHzV2 SN: 1191	09/19/2017	Page 1 of 4	ĺ

DIPOLE CALIBRATION EXTENSION

Per KDB 865664 D01, calibration intervals of up to three years may be considered for reference dipoles when it is demonstrated that the SAR target, impedance and return loss of a dipole have remained stable according to the following requirements:

- 1. The measured SAR does not deviate more than 10% from the target on the calibration certificate.
- 2. The return-loss does not deviate more than 20% from the previous measurement and meets the required 20dB minimum return-loss requirement.
- 3. The measurement of real or imaginary parts of impedance does not deviate more than 5Ω from the previous measurement.

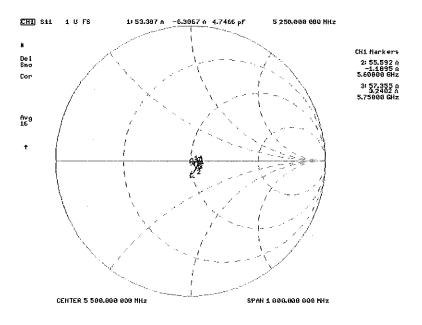
The following dipole was checked to pass the above 3 requirements to have 2-year calibration period from the calibration date:

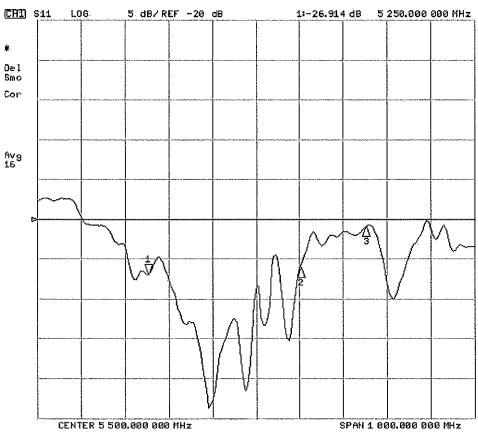
Frequency (MHz)	Calibration Date	Extension Date	Certificate Electrical Delay (ns)	Certificate SAR Target Head (1g) W/kg @ 17.0 dBm	Measured Head SAR (1a) W/kg	Deviation 1g (%)	Certificate SAR Target Head (10g) W/kg @ 17.0 dBm	Measured Head SAR (10g) W/kg @ 17.0 dBm	Deviation 10g (%)	Certificate Impedance Head (Ohm) Real	Measured Impedance Head (Ohm) Real	Difference (Ohm) Real	Certificate Impedance Head (Ohm) Imaginary	Measured Impedance Head (Ohm) Imaginary	Difference (Ohm) Imaginary	Certificate Return Loss Head (dB)	Measured Return Loss Head (dB)	Deviation (%)	PASS/FAIL
5250	9/21/2016	9/19/2017	1.204	3.95	3.70	-6.21%	1.13	1.05	-7.08%	55.7	53.4	2.3	4.3	-6.4	2.1	-23.4	-26.9	-15.00%	PASS
5600	9/21/2016	9/19/2017	1.204	4.18	4.03	-3.59%	1.19	1.13	-5.04%	58.3	55.6	2.7	-3.2	-1.2	2.0	-21.8	-26.1	-19.80%	PASS
5750	9/21/2016	9/19/2017	1.204	3.96	3.94	-0.38%	1.12	1.10	-1.79%	58.1	57.4	0.7	4.8	3.2	1.6	-21.2	-21.0	0.90%	PASS

Frequency (MHz)	Calibration Date	Extension Date	Certificate Electrical Delay (ns)	Certificate SAR Target Body (1g) W/kg @ 17.0 dBm	Measured Body SAR (1g) W/kg @ 17.0 dBm	Desistion to (%)	Certificate SAR Target Body (10g) W/kg @ 17.0 dBm	Measured Body SAR (10g) W/kg @ 17.0 dBm	Deviation 10g (%)	Certificate Impedance Body (Ohm) Real	Measured Impedance Body (Ohm) Real	Difference (Ohm) Real	Certificate Impedance Body (Ohm) Imaginary	Measured Impedance Body (Ohm) Imaginary	Difference (Ohm) Imaginary	Certificate Return Loss Body (dB)	Measured Return Loss Body (dB)	Deviation (%)	
5250	9/21/2016	9/19/2017	1.204	3.85	3.80	-1.30%	1.08	1.06	-1.85%	56.1	54.0	2.1	-3.7	-3.3	0.4	-23.4	-26.0	-11.10%	PASS
5600	9/21/2016	9/19/2017	1.204	3.96	4.06	2.53%	1.11	1.13	1.80%	58.9	56.5	2.4	-1.7	0.5	2.2	-21.7	-24.5	-12.80%	PASS
5750	9/21/2016	9/19/2017	1.204	3.81	3.66	-3.81%	1.06	1.02	-3.77%	59.5	58.0	1.5	6.9	5.2	1.7	-19.4	-21.1	-8.70%	PASS

Object:	Date Issued:	Page 2 of 4
D5GHzV2 – SN: 1191	09/19/2017	rage 2 01 4

Impedance & Return-Loss Measurement Plot for Head TSL

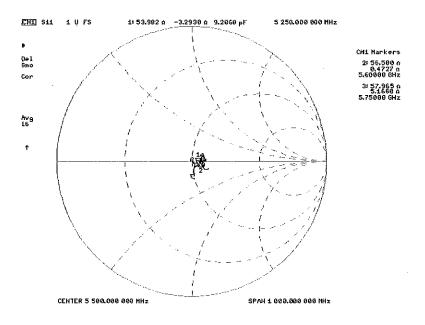


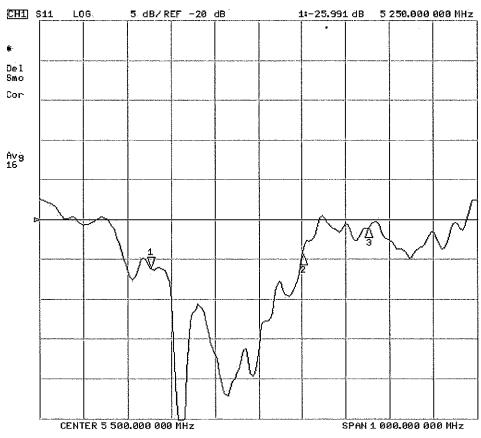


CH1 Markers 2:-26.108 dB 5.60000 GHz 3:-21.016 dB 5.75000 GHz

Object:	Date Issued:	Page 3 of 4
D5GHzV2 SN: 1191	09/19/2017	l ago o o

Impedance & Return-Loss Measurement Plot for Body TSL





CH1 Markers 2:-24.481 dB 5.60000 GHz 3:-21.092 dB 5.75000 GHz

Object:	Date Issued:	D
D5GHzV2 – SN: 1191	09/19/2017	Page 4 of 4

.. PCIL

PCTEST ENGINEERING LABORATORY, INC.

7185 Oakland Mills Road, Columbia, MD 21046 USA Tel, +1.410.290.6652 / Fax +1.410.290.6654 http://www.pctest.com



Certification of Calibration

Object

D5GHzV2 - SN: 1191

Calibration procedure(s)

Procedure for Calibration Extension for SAR Dipoles.

Extension Calibration date:

9/11/2018

Description:

SAR Validation Dipole at 5250, 5600, and 5750 MHz.

Calibration Equipment used:

Manufacturer	Model	Description	Cal Date	Cal interval	Cal Due	Serial Number
Control Company	4040	Therm./Clock/Humidity Monitor	3/31/2017	Blennial	3/31/2019	170232394
Control Company	4352	Ultra Long Stem Thermometer	Ultra Long Stem Thermometer 5/2/2017 Biennial 5/2/2019		170330156	
Amplifier Research	15\$166	Amplifier CBT N/A CB		CBT	433971	
Narda	4772-3	Attenuator (3d8) CBT N/A		N/A	CBT	9406
Keysight	772D	Dual Directional Coupler	CBT	N/A	СВТ	MY52180215
Keysight Technologies	85033E	Standard Mechanical Calibration Kit (DC to 9GHz, 3.5mm)	6/4/2018	Annual	6/4/2019	MY53401181
Agilent	8753ES	S-Parameter Vector Network Analyzer	8/30/2018	Annual	8/30/2019	MY40003841
Mini-Circuits	BW-N20W5+	DC to 18 GHz Precision Fixed 20 dB Attenuator	CBT	N/A	CBT	N/A
SPEAG	DAK-3.5	Dielectric Assessment Kit	5/15/2018	Annual	5/15/2019	1070
SPEAG	EX3DV4	SAR Probe	6/25/2018	Annual	6/25/2019	7409
SPEAG	DAE4	Dasy Data Acquisition Electronics	6/18/2018	Annual	6/18/2019	1334
SPEAG	EX3DV4	SAR Probe	4/18/2018	Annual	4/18/2019	7357
SPEAG	DAE4	Dasy Data Acquisition Electronics	4/11/2018	Annual	4/11/2019	1407
Anritsu	MA2411B	Pulse Power Sensor	3/2/2018	Annua!	3/2/2019	1207364
Anritsu	MA24118	Pulse Power Sensor	3/2/2018	Annual	3/2/2019	1339018
Anritsu	ML2495A	Power Meter	10/22/2017	Annuai	10/22/2018	1328004
Agilent	N5182A	MXG Vector Signal Generator	4/18/2018	Annua!	4/18/2019	MY47420800
Seekonk	NC-100	Torque Wrench	7/11/2018	Annual	7/11/2019	N/A
MiniCircuits	VLF-6000+	Low Pass Filter	CBT	N/A	СВТ	N/A
Narda	4014C-6	4 - 8 GHz SMA 6 dB Directional Coupler	CBT	N/A	СВТ	N/A

Note: CBT (Calibrated Before Testing). Prior to testing, the measurement paths containing a cable, amplifier, attenuator, coupler or filter were connected to a calibrated source (i.e. a signal generator) to determine the losses of the measurement path.

Measurement Uncertainty = $\pm 23\%$ (k=2)

	Name	Function	Signature
Calibrated By:	Brodie Halbfoster	Test Engineer	BAOPTE HALBFOSTER
Approved By:	Kaitlin O'Keefe	Senior Technical Manager	20K-

Object:	Date Issued:	Page 1 of 4
	09/11/2018	Page 1 of 4

DIPOLE CALIBRATION EXTENSION

Per KDB 865664 D01, calibration intervals of up to three years may be considered for reference dipoles when it is demonstrated that the SAR target, impedance and return loss of a dipole have remained stable according to the following requirements:

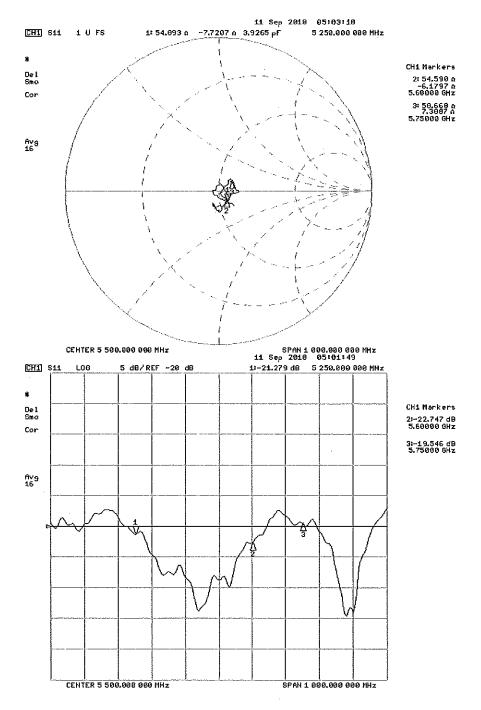
- 1. The measured SAR does not deviate more than 10% from the target on the calibration certificate.
- 2. The return-loss does not deviate more than 20% from the previous measurement and meets the required 20dB minimum return-loss requirement.
- 3. The measurement of real or imaginary parts of impedance does not deviate more than 5Ω from the previous measurement.

The following dipole was checked to pass the above 3 requirements to have 3-year calibration period from the calibration date:

		Delay (ns)	W/kg @ 17.0 dBm	W/kg @ 17.0 dBm	Deviation 1g (%)	Head (10g) W/kg @ 17.0 dBm	(10a) W/ka @	Deviation 10g (%)	Impedance Head (Ohm) Real	Measured Impedance Head (Ohm) Real	Difference (Ohm) Real	Certificate Impedance Head (Ohm) Imaginary	Measured Impedance Head (Ohm) Imaginary	Difference (Ohm) Imaginary	Certificate Return Loss Head (dB)	Measured Return Loss Head (dB)	Deviation (%)	PASS/FAIL
5250 9/	9/21/2016 9/11/2018	1/2018 1.204	3.945	3.9	-1.14%	1.13	1.11	-1.77%	55.7	54.9	0.8	-4.3	-7.7	3.4	-23.4	-21.3	9.10%	PASS
5600 9/	9/21/2016 9/11/2018	1/2018 1.204	4.18	4.19	0.24%	1.19	1.18	-0.84%	58.3	54.6	3.7	-3.2	-6.2	3	-21.8	-22.7	-4.30%	PASS
5750 9/	9/21/2016 9/11/2018	1/2018 1.204	3.955	3.82	-3.41%	1.12	1.08	-3.57%	58.1	58.7	0.6	4.8	7.4	2.6	-21.2	-19.5	7.80%	PASS
	Calibration Extension Date	Certificate		Measured Body SAR (1g)	Deviation 1-	Certificate SAR Target	Measured	D /	Certificate	Measured	Difference	Certificate	Measured	Difference	Certificate	Measured		
(MHz)	Date Extension Date			W/kg @ 17.0 dBm	(%)	Body (10g) W/kg @ 17.0 dBm	Body SAR (10g) W/kg @ 17.0 dBm	Deviation 10g (%)	Impedance Body (Ohm) Real	Impedance Body (Ohm) Real	(Ohm) Real	Impedance Body (Ohm) Imaginary	Impedance Body (Ohm) Imaginary	(Ohm) Imaginary	Return Loss Body (dB)	Return Loss Body (dB)	Deviation (%)	PASS/FAIL
` ′	Date 9/21/2016 9/11/2018	Delay (ns)	Body (1g) W/kg @ 17.0	W/kg @ 17.0	(%)	W/kg @ 17.0	(10g) W/kg @		Body (Ohm)	Body (Ohm)		Body (Ohm)	Body (Ohm)				Deviation (%) -2.40%	PASS/FAIL PASS
5250 9/	Date	Delay (ns) 1/2018 1.204	Body (1g) W/kg @ 17.0 dBm	W/kg @ 17.0 dBm	(%)	W/kg @ 17.0 dBm	(10g) W/kg @ 17.0 dBm	(%)	Body (Ohm) Real	Body (Ohm) Real	(Ohm) Real	Body (Ohm) Imaginary	Body (Ohm) Imaginary	Imaginary	Body (dB)	Body (dB)	, ,	
,	Date	Delay (ns)	Body (1g) W/kg @ 17.0 dBm	W/kg @ 17.0 dBm	(%)	W/kg @ 17.0 dBm	(10g) W/kg @ 17.0 dBm	(%)	Body (Ohm) Real	Body (Ohm) Real	(Ohm) Real	Body (Ohm) Imaginary	Body (Ohm) Imaginary	Imaginary	Body (dB)	Body (dB)		, ,

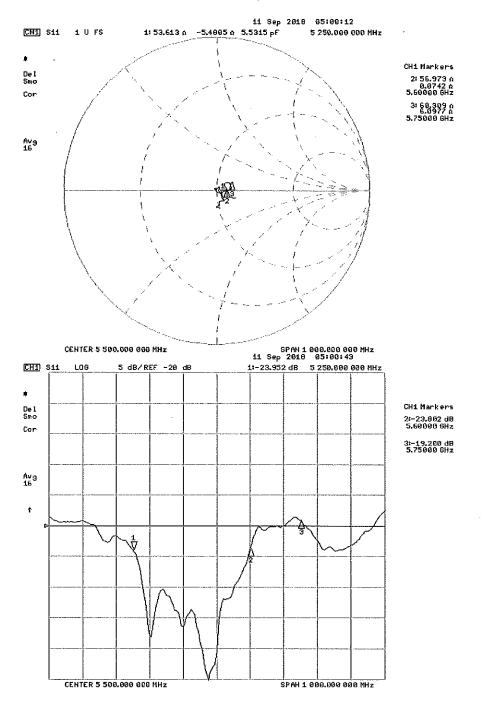
Object:	Date Issued:	Page 2 of 4
D5GHzV2 – SN: 1191	09/11/2018	Fage 2 01 4

Impedance & Return-Loss Measurement Plot for Head TSL



Object:	Date Issued:	Page 3 of 4
D5GHzV2 – SN: 1191	09/11/2018	Page 3 of 4

Impedance & Return-Loss Measurement Plot for Body TSL



Object:	Date Issued:	Page 4 of 4
D5GHzV2 – SN: 1191	09/11/2018	Page 4 of 4

Calibration Laboratory of

Schmid & Partner
Engineering AG
Zeughausstrasse 43, 8004 Zurich, Switzerland





S Schweizerischer Kalibrierdienst
C Service suisse d'étalonnage
Servizio svizzero di taratura
Swiss Calibration Service

Accredited by the Swiss Accreditation Service (SAS)

The Swiss Accreditation Service is one of the signatories to the EA

Multilateral Agreement for the recognition of calibration certificates

Accreditation No.: SCS 0108

Client

PC Test

Certificate No: EX3-7406_May18

CALIBRATION CERTIFICATE

Object

EX3DV4 - SN:7406

Calibration procedure(s)

QA CAL-01.v9, QA CAL-12.v9, QA CAL-23.v5, QA CAL-25.v6

Calibration procedure for dosimetric E-field probes

Calibration date:

May 22, 2018

06-2/2-5018

This calibration certificate documents the traceability to national standards, which realize the physical units of measurements (SI).

The measurements and the uncertainties with confidence probability are given on the following pages and are part of the certificate.

All calibrations have been conducted in the closed laboratory facility: environment temperature (22 ± 3)°C and humidity < 70%.

Calibration Equipment used (M&TE critical for calibration)

Primary Standards	ID	Cal Date (Certificate No.)	Scheduled Calibration
Power meter NRP	SN: 104778	04-Apr-18 (No. 217-02672/02673)	Apr-19
Power sensor NRP-Z91	SN: 103244	04-Apr-18 (No. 217-02672)	Apr-19
Power sensor NRP-Z91	SN: 103245 04-Apr-18 (No. 217-02673) Apr-19		Apr-19
Reference 20 dB Attenuator	SN: S5277 (20x)	04-Apr-18 (No. 217-02682)	Apr-19
Reference Probe ES3DV2	SN: 3013	30-Dec-17 (No. ES3-3013_Dec17)	Dec-18
DAE4	SN: 660	21-Dec-17 (No. DAE4-660_Dec17)	Dec-18
Secondary Standards	ID	Check Date (in house)	Scheduled Check
Power meter E4419B	SN: GB41293874	06-Apr-16 (in house check Jun-16)	In house check: Jun-18
Power sensor E4412A	SN: MY41498087	06-Apr-16 (in house check Jun-16)	In house check: Jun-18
Power sensor E4412A	SN: 000110210	06-Apr-16 (in house check Jun-16)	In house check: Jun-18
RF generator HP 8648C	SN: US3642U01700	04-Aug-99 (in house check Jun-16)	In house check: Jun-18
Network Analyzer HP 8753E	SN: US37390585	18-Oct-01 (in house check Oct-17)	In house check: Oct-18

Name Function Signature

Calibrated by: Jeton Kastrati Laboratory Technician

Approved by: Katja Pokovic Technical Manager

Issued: May 22, 2018

This calibration certificate shall not be reproduced except in full without written approval of the laboratory.

Calibration Laboratory of

Schmid & Partner
Engineering AG
Zeughausstrasse 43, 8004 Zurich, Switzerland





S Schweizerischer Kalibrierdienst
C Service suisse d'étalonnage
Servizio svizzero di taratura
Swiss Calibration Service

Accreditation No.: SCS 0108

Accredited by the Swiss Accreditation Service (SAS)

The Swiss Accreditation Service is one of the signatories to the EA Multilateral Agreement for the recognition of calibration certificates

Glossary:

TSL tissue simulating liquid NORMx,y,z sensitivity in free space

ConvF sensitivity in TSL / NORMx,y,z
DCP diode compression point

CF crest factor (1/duty_cycle) of the RF signal A, B, C, D modulation dependent linearization parameters

Polarization φ φ rotation around probe axis

Polarization 9 9 rotation around an axis that is in the plane normal to probe axis (at measurement center),

i.e., 9 = 0 is normal to probe axis

Connector Angle information used in DASY system to align probe sensor X to the robot coordinate system

Calibration is Performed According to the Following Standards:

- a) IEEE Std 1528-2013, "IEEE Recommended Practice for Determining the Peak Spatial-Averaged Specific Absorption Rate (SAR) in the Human Head from Wireless Communications Devices: Measurement Techniques", June 2013
- b) IEC 62209-1, ", "Measurement procedure for the assessment of Specific Absorption Rate (SAR) from handheld and body-mounted devices used next to the ear (frequency range of 300 MHz to 6 GHz)", July 2016
- c) IEC 62209-2, "Procedure to determine the Specific Absorption Rate (SAR) for wireless communication devices used in close proximity to the human body (frequency range of 30 MHz to 6 GHz)", March 2010
- d) KDB 865664, "SAR Measurement Requirements for 100 MHz to 6 GHz"

Methods Applied and Interpretation of Parameters:

- NORMx,y,z: Assessed for E-field polarization 9 = 0 (f ≤ 900 MHz in TEM-cell; f > 1800 MHz: R22 waveguide).
 NORMx,y,z are only intermediate values, i.e., the uncertainties of NORMx,y,z does not affect the E²-field uncertainty inside TSL (see below ConvF).
- NORM(f)x,y,z = NORMx,y,z * frequency_response (see Frequency Response Chart). This linearization is implemented in DASY4 software versions later than 4.2. The uncertainty of the frequency response is included in the stated uncertainty of ConvF.
- DCPx,y,z: DCP are numerical linearization parameters assessed based on the data of power sweep with CW signal (no uncertainty required). DCP does not depend on frequency nor media.
- PAR: PAR is the Peak to Average Ratio that is not calibrated but determined based on the signal characteristics
- Ax,y,z; Bx,y,z; Cx,y,z; Dx,y,z; VRx,y,z: A, B, C, D are numerical linearization parameters assessed based on the data of power sweep for specific modulation signal. The parameters do not depend on frequency nor media. VR is the maximum calibration range expressed in RMS voltage across the diode.
- ConvF and Boundary Effect Parameters: Assessed in flat phantom using E-field (or Temperature Transfer Standard for f ≤ 800 MHz) and inside waveguide using analytical field distributions based on power measurements for f > 800 MHz. The same setups are used for assessment of the parameters applied for boundary compensation (alpha, depth) of which typical uncertainty values are given. These parameters are used in DASY4 software to improve probe accuracy close to the boundary. The sensitivity in TSL corresponds to NORMx,y,z * ConvF whereby the uncertainty corresponds to that given for ConvF. A frequency dependent ConvF is used in DASY version 4.4 and higher which allows extending the validity from ± 50 MHz to ± 100 MHz.
- Spherical isotropy (3D deviation from isotropy): in a field of low gradients realized using a flat phantom exposed by a patch antenna.
- Sensor Offset: The sensor offset corresponds to the offset of virtual measurement center from the probe tip (on probe axis). No tolerance required.
- Connector Angle: The angle is assessed using the information gained by determining the NORMx (no uncertainty required).

Certificate No: EX3-7406_May18 Page 2 of 39

Probe EX3DV4

SN:7406

Manufactured:

November 24, 2015

Calibrated: May 22, 2018

Calibrated for DASY/EASY Systems

(Note: non-compatible with DASY2 system!)

DASY/EASY - Parameters of Probe: EX3DV4 - SN:7406

Basic Calibration Parameters

	Sensor X	Sensor Y	Sensor Z	Unc (k=2)
Norm $(\mu V/(V/m)^2)^A$	0.47	0.43	0.46	± 10.1 %
DCP (mV) ⁸	98.8	100.2	97.1	

Modulation Calibration Parameters

UID	Communication System Name		A dB	B dB√μV	С	D dB	VR mV	Unc [±] (k=2)
0	CW	Х	0.0	0.0	1.0	0.00	159.0	±3.3 %
		Y	0.0	0.0	1.0		176.8	
		Z	0.0	0.0	1.0		172.1	

Note: For details on UID parameters see Appendix.

Sensor Model Parameters

	C1	C2	α	T1	T2	T3	T4	T5	T6
	fF	fF	V-1	ms.V ⁻²	ms.V⁻¹	ms	V-2	V-1	
X	40.51	308.1	36.65	8.462	0.498	5.057	0.000	0.453	1.008
Y	20.79	155.9	36.07	8.177	0.281	5.026	0.312	0.202	1.000
Z	39.96	308.6	37.72	7.122	0.556	5.056	0.094	0.485	1.007

The reported uncertainty of measurement is stated as the standard uncertainty of measurement multiplied by the coverage factor k=2, which for a normal distribution corresponds to a coverage probability of approximately 95%.

A The uncertainties of Norm X,Y,Z do not affect the E2-field uncertainty inside TSL (see Pages 5 and 6).

Numerical linearization parameter: uncertainty not required.

Uncertainty is determined using the max. deviation from linear response applying rectangular distribution and is expressed for the square of the field value.

DASY/EASY - Parameters of Probe: EX3DV4 - SN:7406

Calibration Parameter Determined in Head Tissue Simulating Media

f (MHz) ^C	Relative Permittivity ^F	Conductivity (S/m) F	ConvF X	ConvF Y	ConvF Z	Alpha ^G	Depth ^G (mm)	Unc (k=2)
30	55.0	0.75	16.52	16.52	16.52	0.00	1.00	± 13.3 %
750	41.9	0.89	10.09	10.09	10.09	0.48	0.90	± 12.0 %
835	41.5	0.90	9.70	9.70	9.70	0.43	0.91	± 12.0 %
1750	40.1	1.37	8.58	8.58	8,58	0.35	0.80	± 12.0 %
1900	40.0	1.40	8.22	8.22	8.22	0.39	0.84	± 12.0 %
2300	39.5	1.67	7.95	7.95	7.95	0.30	0.84	± 12.0 %
2450	39.2	1.80	7.54	7.54	7.54	0.31	0.87	± 12.0 %
2600	39.0	1.96	7.40	7.40	7.40	0.25	0.95	± 12.0 %

^c Frequency validity above 300 MHz of ± 100 MHz only applies for DASY v4.4 and higher (see Page 2), else it is restricted to ± 50 MHz. The uncertainty is the RSS of the ConvF uncertainty at calibration frequency and the uncertainty for the indicated frequency band. Frequency validity below 300 MHz is ± 10, 25, 40, 50 and 70 MHz for ConvF assessments at 30, 64, 128, 150 and 220 MHz respectively. Above 5 GHz frequency validity can be extended to ± 110 MHz.

Page 5 of 39

Certificate No: EX3-7406_May18

validity can be extended to \pm 110 MHz.

At frequencies below 3 GHz, the validity of tissue parameters (ϵ and σ) can be relaxed to \pm 10% if liquid compensation formula is applied to measured SAR values. At frequencies above 3 GHz, the validity of tissue parameters (ϵ and σ) is restricted to \pm 5%. The uncertainty is the RSS of

the ConvF uncertainty for indicated target tissue parameters.

Galpha/Depth are determined during calibration. SPEAG warrants that the remaining deviation due to the boundary effect after compensation is always less than ± 1% for frequencies below 3 GHz and below ± 2% for frequencies between 3-6 GHz at any distance larger than half the probe tip diameter from the boundary.

DASY/EASY - Parameters of Probe: EX3DV4 - SN:7406

Calibration Parameter Determined in Body Tissue Simulating Media

f (MHz) ^C	Relative Permittivity ^F	Conductivity (S/m) F	ConvF X	ConvF Y	ConvF Z	Alpha ^G	Depth ^G (mm)	Unc (k=2)
750	55.5	0.96	9.91	9.91	9.91	0.52	0.80	± 12.0 %
835	55.2	0.97	9.61	9.61	9.61	0.52	0.80	± 12.0 %
1750	53.4	1.49	8.04	8.04	8.04	0.43	0.84	± 12.0 %
1900	53.3	1.52	7.74	7.74	7.74	0.39	0.84	± 12.0 %
2300	52.9	1.81	7.46	7.46	7.46	0.41	0.86	± 12.0 %
2450	52.7	1.95	7.30	7.30	7.30	0.43	0.88	± 12.0 %
2600	52,5	2.16	7.27	7.27	7.27	0.33	0.98	± 12.0 %

^c Frequency validity above 300 MHz of ± 100 MHz only applies for DASY v4.4 and higher (see Page 2), else it is restricted to ± 50 MHz. The uncertainty is the RSS of the ConvF uncertainty at calibration frequency and the uncertainty for the indicated frequency band. Frequency validity below 300 MHz is ± 10, 25, 40, 50 and 70 MHz for ConvF assessments at 30, 64, 128, 150 and 220 MHz respectively. Above 5 GHz frequency validity can be extended to ± 110 MHz.

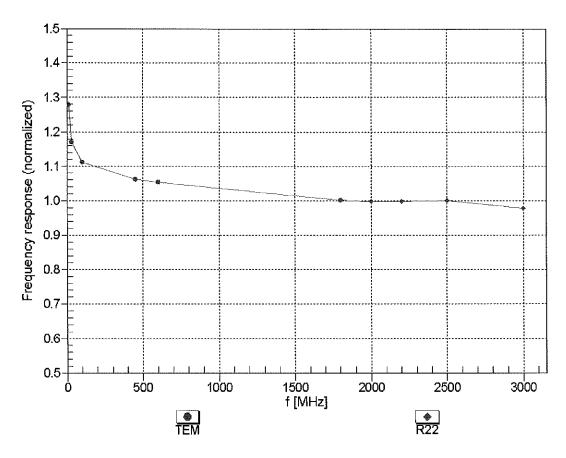
Certificate No: EX3-7406_May18

F At frequencies below 3 GHz, the validity of tissue parameters (ε and σ) can be relaxed to ± 10% if liquid compensation formula is applied to measured SAR values. At frequencies above 3 GHz, the validity of tissue parameters (ε and σ) is restricted to ± 5%. The uncertainty is the RSS of the CopyE uncertainty for indicated target tissue parameters.

the ConvF uncertainty for indicated target tissue parameters.

Galpha/Depth are determined during calibration. SPEAG warrants that the remaining deviation due to the boundary effect after compensation is always less than ± 1% for frequencies below 3 GHz and below ± 2% for frequencies between 3-6 GHz at any distance larger than half the probe tip diameter from the boundary.

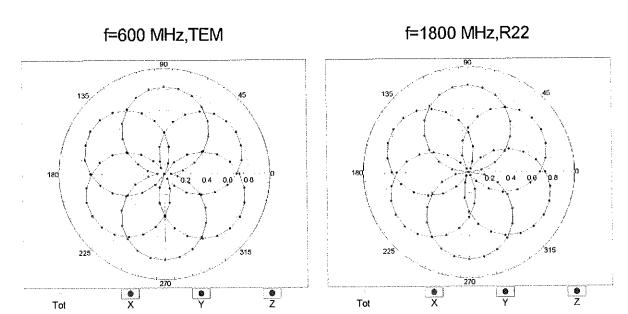
Frequency Response of E-Field (TEM-Cell:ifi110 EXX, Waveguide: R22)

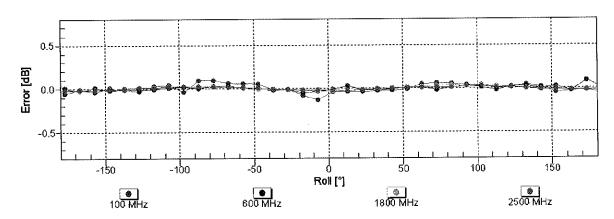


Uncertainty of Frequency Response of E-field: ± 6.3% (k=2)

May 22, 2018

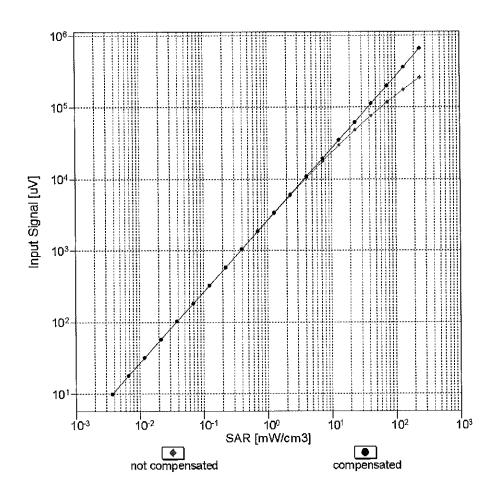
Receiving Pattern (ϕ), $\vartheta = 0^{\circ}$

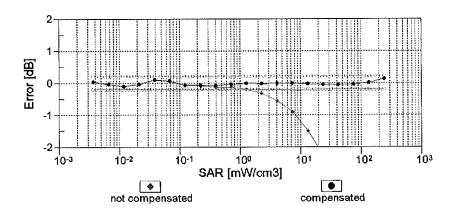




Uncertainty of Axial Isotropy Assessment: ± 0.5% (k=2)

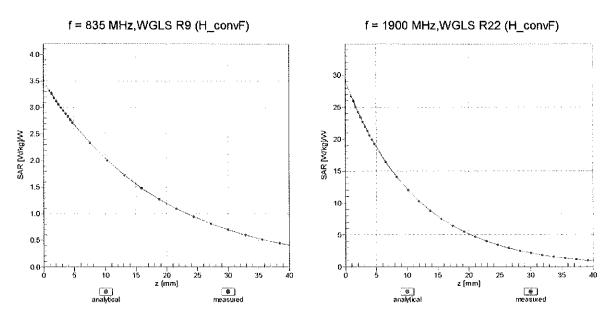
Dynamic Range f(SAR_{head}) (TEM cell , f_{eval}= 1900 MHz)



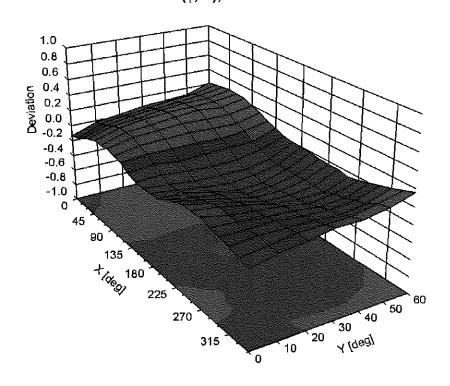


Uncertainty of Linearity Assessment: ± 0.6% (k=2)

Conversion Factor Assessment



Deviation from Isotropy in Liquid Error (ϕ , θ), f = 900 MHz



DASY/EASY - Parameters of Probe: EX3DV4 - SN:7406

Other Probe Parameters

Sensor Arrangement	Triangular
Connector Angle (°)	2.9
Mechanical Surface Detection Mode	enabled
Optical Surface Detection Mode	disabled
Probe Overall Length	337 mm
Probe Body Diameter	10 mm
Tip Length	9 mm
Tip Diameter	2.5 mm
Probe Tip to Sensor X Calibration Point	1 mm
Probe Tip to Sensor Y Calibration Point	1 mm
Probe Tip to Sensor Z Calibration Point	1 mm
Recommended Measurement Distance from Surface	1.4 mm

Appendix: Modulation Calibration Parameters

UID	IX: Modulation Calibration Parar Communication System Name		A dB	B dBõV	С	D dB	VR mV	Max Unc ^E (k≕2)
0	CW	Х	0.00	0.00	1.00	0.00	159.0	± 3.3 %
		Υ	0.00	0.00	1.00		176.8	
		Z	0.00	0.00	1.00		172.1	
10010- CAA	SAR Validation (Square, 100ms, 10ms)	Х	2.08	64.96	9.67	10.00	20.0	± 9.6 %
		Y	1.53	62.37	7.61		20.0	
40044	LUATO FDD (MODIA)	Z	1.91	63.93	9.02		20.0	
10011- CAB	UMTS-FDD (WCDMA)	X	0,84	64.72	13.20	0.00	150.0	± 9.6 %
		Y	2.29	84.03	21.49		150.0	
40040	IEEE 000 441 MCELO 4 OLL 4DOOD 4	Z	0.87	65.77	13.83	0.44	150.0	
10012- CAB	IEEE 802.11b WiFi 2.4 GHz (DSSS, 1 Mbps)	×	1.07	62.64	14.17	0.41	150.0	± 9.6 %
		Υ	1.16	66.58	16.90		150.0	
40040	(FFF 000 44 14(F) 0 4 01) (9 000	Z	1.05	62.95	14.54		150.0	
10013- CAB	IEEE 802.11g WiFi 2.4 GHz (DSSS- OFDM, 6 Mbps)	×	4.71	66.44	16.84	1.46	150.0	± 9.6 %
		Y	4.37	67.68	17.36		150.0	
10001	COLLEGE (TRUE OLICE)	Z	4.70	66.50	16.96		150.0	
10021- DAC	GSM-FDD (TDMA, GMSK)	X	100.00	111.67	26.02	9.39	50.0	± 9.6 %
		Y	100.00	105.88	22.91		50.0	
40000	ODDO EDD (TDMA OMOL THE)	Z	100.00	110.56	25.48		50.0	
10023- DAC	GPRS-FDD (TDMA, GMSK, TN 0)	X	100,00	111.18	25.86	9.57	50.0	± 9.6 %
		Y	100.00	104.93	22.52		50.0	
10024-	CDDC EDD /TDMA CMC// TN 0.4)	Z X	100.00	110.10	25.33	0.50	50.0	100%
DAC	GPRS-FDD (TDMA, GMSK, TN 0-1)		100.00	110.92	24.51	6.56	60.0	± 9.6 %
		<u>Y</u>	100.00	104.17	21.07		60.0	
40005	EDGE EDD (TDM, ODG)(, TMO)	Z	100.00	109.40	23.71	40.57	60.0	
10025- DAC	EDGE-FDD (TDMA, 8PSK, TN 0)	X	3.97	69.08	25.47	12.57	50.0	± 9.6 %
		Y	6.34	86.82	35.22		50.0	
10026-	EDGE-FDD (TDMA, 8PSK, TN 0-1)	Z	3.66	66.66	24.05	0.50	50.0 60.0	± 9.6 %
DAC_	EDGE-FDD (TDIVIA, 6FSK, TN 0-1)		6.82	85.96	30,56	9.56		19.0%
		Y	6.90	89.59	32.84		60.0	ļ
10027-	GPRS-FDD (TDMA, GMSK, TN 0-1-2)	Z X	6.52 100.00	85.14 111.11	30.29 23.76	4.80	60.0 80.0	± 9.6 %
DAC		ļ.,	100.00	405.05	00.74		00.0	
		Y Z	100.00	105.05 108.99	20.71		80.0 80.0	
10028-	GPRS-FDD (TDMA, GMSK, TN 0-1-2-3)	X	100.00	111.34	22.68 23.14	3.55	100.0	± 9.6 %
DAC		Y	100.00	107.81	21.20	 	100.0	
		Z	100.00	107.51	21.58		100.0	
10029-	EDGE-FDD (TDMA, 8PSK, TN 0-1-2)	X	4.51	76.74	25.54	7.80	80.0	± 9.6 %
DAC		Y	4.44	78.91	27.21		80.0	
		Ż	4.34	76.19	25.41		80.0	
10030- CAA	IEEE 802.15.1 Bluetooth (GFSK, DH1)	X	100.00	108.75	23.04	5.30	70.0	± 9.6 %
J/ U 1		Y	100.00	100.28	18.89		70.0	
		Z	100.00	106.90	22.09		70.0	
10031- CAA	IEEE 802.15.1 Bluetooth (GFSK, DH3)	X	100.00	99.67	17.08	1.88	100.0	± 9.6 %
		Y	50.08	84.31	11.26		100.0	
		Z	0.35	62.17	5.86		100.0	

10032-	IEEE 802.15.1 Bluetooth (GFSK, DH5)	X	28.56	85.45	12.04	1.17	100.0	± 9.6 %
CAA		<u> </u>						
		Y	0.15	60.00	3.24		100.0	
10033-	IEEE 802.15.1 Bluetooth (PI/4-DQPSK,	Z	0.16 8.12	60.00 89.17	3.46 23.19	5.30	70.0	± 9.6 %
CAA	DH1)		0.12	03.17	20.19	3.30	70.0	1 3.0 %
		Υ	5.53	78.60	16.12		70.0	
		Z	8.77	90.41	23.45		70.0	
10034- CAA	IEEE 802.15.1 Bluetooth (PI/4-DQPSK, DH3)	X	1.89	71.18	14.91	1.88	100.0	± 9.6 %
OAA .	DIIO)	Y	0.70	61.17	6.54		100.0	
		Ż	1.94	71.91	15.07		100.0	
10035- CAA	IEEE 802.15.1 Bluetooth (PI/4-DQPSK, DH5)	Х	1.33	67.78	13.07	1.17	100.0	± 9.6 %
		Υ	0.50	60.00	5.45		100.0	
40000	VEEE 000 45 4 PL 4 4 40 PRO14 PL 4	Z	1.34	68.27	13.15		100.0	
10036- CAA	IEEE 802.15.1 Bluetooth (8-DPSK, DH1)	X	11.58	94.76	24.99	5.30	70.0	± 9.6 %
		Y	7.92	82.80	17.55	ļ	70.0	
10037-	IEEE 802.15.1 Bluetooth (8-DPSK, DH3)	Z X	13.45 1.76	97.05 70.41	25.53 14.56	1.88	70.0 100.0	± 9.6 %
CAA	oobitott biddtotti (o-bi ott, bi io)	Y				1.00		I 9.0 %
		Z	0.67 1.78	60.87 71.00	6.38 14.68		100.0 100.0	
10038-	IEEE 802.15.1 Bluetooth (8-DPSK, DH5)	X	1.33	68.01	13.29	1.17	100.0	± 9.6 %
CAA		***************************************				,		2 0.0 /0
		Y Z	0.50 1.35	60.00 68.60	5.57 13.42		100.0	
10039-	CDMA2000 (1xRTT, RC1)	X	1.09	65.82	11.60	0.00	100.0 150.0	± 9.6 %
CAB		^	1.00	00.02	17.00	0.00	100.0	2 3.0 %
		Υ	0.33	60.00	4.54		150.0	
40040	10.54.10.400.500.47014.17014.	Z	1.10	66.30	11.64		150.0	
10042- CAB	IS-54 / IS-136 FDD (TDMA/FDM, PI/4- DQPSK, Halfrate)	X	100.00	107.41	23.26	7.78	50.0	±9.6 %
		Y	57.23	96.27	18.96		50.0	
10044- CAA	IS-91/EIA/TIA-553 FDD (FDMA, FM)	Z X	100.00 0.03	105.97 118.97	22.54 9.94	0.00	50.0 150.0	± 9.6 %
0.01		Y	0.05	129.23	11.15		150.0	
		Ż	0.09	122.00	10.41		150.0	
10048- CAA	DECT (TDD, TDMA/FDM, GFSK, Full Slot, 24)	Х	21.95	89.61	21.44	13.80	25.0	± 9.6 %
		Υ	5.10	70.47	13.72		25.0	
10049-	DECT (TDD TDMA/FDM OFOK D 11	Z	12.15	81.59	18.87		25.0	
CAA	DECT (TDD, TDMA/FDM, GFSK, Double Slot, 12)	X	43.64	100.12	23.34	10.79	40.0	± 9.6 %
		Y Z	5.90 17.31	74.58	14.22		40.0	
10056- CAA	UMTS-TDD (TD-SCDMA, 1.28 Mcps)	X	25.07	88.39 100.73	19.94 26.75	9.03	40.0 50.0	±9.6 %
		Υ	12.75	86.31	19.79		50.0	
		Z	22.08	98.32	25.86		50.0	
10058- DAC	EDGE-FDD (TDMA, 8PSK, TN 0-1-2-3)	Х	3.64	72.69	22.94	6.55	100.0	± 9.6 %
		Y	3.58	74.51	24.46		100.0	
10059~	IEEE 802.11b WiFi 2.4 GHz (DSSS, 2	Z X	3.51 1.08	72.30 63.42	22.90 14.64	0.61	100.0 110.0	± 9.6 %
CAB	Mbps)	 	4.04	00.44	4 *** ***		440 -	
		Y Z	1.21 1.06	68.14 63.79	17.70 15.05		110.0 110.0	
10060-	IEEE 802.11b WiFi 2.4 GHz (DSSS, 5.5 Mbps)	X	2.61	84.17	21.25	1.30	110.0	± 9.6 %
CAR						1	•	ı
CAB	(Muha)	Y	100.00	147.02	38.69		110.0	

10061- CAB	IEEE 802.11b WiFi 2.4 GHz (DSSS, 11	Х	1.89	74.28	19.62	2.04	110.0	± 9.6 %
CAD	Mbps)	T	6.72	99.45	28.86		1400	
****		Z	1.98	76.00	20.54		110.0 110.0	
10062- CAC	IEEE 802.11a/h WiFi 5 GHz (OFDM, 6 Mbps)	X	4.50	66,38	16.23	0.49	100.0	± 9.6 %
		Y	4.17	67.64	16.77		100.0	
		Z	4.49	66.45	16.37		100.0	
10063- CAC	IEEE 802.11a/h WiFi 5 GHz (OFDM, 9 Mbps)	Х	4.52	66.46	16.33	0.72	100.0	± 9.6 %
		Υ	4.19	67.78	16.90		100.0	
		Z	4.51	66.54	16.46		100.0	
10064- CAC	IEEE 802.11a/h WiFi 5 GHz (OFDM, 12 Mbps)	Х	4.78	66.72	16.56	0.86	100.0	± 9.6 %
		Υ	4.37	67.91	17.05		100.0	
40005		Z	4.77	66.78	16.69		100.0	
10065- CAC	IEEE 802.11a/h WiFi 5 GHz (OFDM, 18 Mbps)	Х	4.65	66.59	16.65	1.21	100.0	± 9.6 %
·····		Y	4.25	67.66	17.08		100.0	
40000	JEEE 000 44-5 MEE 5 011 10-11	Z	4.64	66.65	16.78		100.0	
10066- CAC	IEEE 802.11a/h WiFi 5 GHz (OFDM, 24 Mbps)	Х	4.67	66.60	16.82	1.46	100.0	± 9.6 %
		Y	4.25	67.56	17.16		100.0	
40007		Z	4.65	66.66	16.94		100.0	
10067- CAC	IEEE 802.11a/h WiFi 5 GHz (OFDM, 36 Mbps)	X	4.96	66.87	17.31	2.04	100.0	± 9.6 %
		Y	4.45	67.61	17.49		100.0	
40000	ICET OOG 44 % IANE A GOOD (A CONTRACTOR)	Z	4.95	66.92	17.43		100.0	
10068- CAC	IEEE 802.11a/h WiFi 5 GHz (OFDM, 48 Mbps)	Х	5.00	66,83	17.50	2.55	100.0	± 9.6 %
		Υ	4.58	67.92	17.91		100.0	
10000		Z	4.98	66.87	17.60		100.0	
10069- CAC	IEEE 802.11a/h WiFi 5 GHz (OFDM, 54 Mbps)	X	5.07	66.86	17.70	2.67	100.0	± 9.6 %
		Y	4.58	67.73	17.95		100.0	
40074	IEEE 000 dd MEE' 0 d OU	Z	5.05	66.90	17.80		100.0	
10071- CAB	IEEE 802.11g WiFi 2.4 GHz (DSSS/OFDM, 9 Mbps)	X	4.80	66.52	17.15	1.99	100.0	± 9.6 %
		Y	4.47	67.76	17.67		100.0	
100=0		Z	4.79	66.57	17.27		100.0	
10072- CAB	IEEE 802.11g WiFi 2.4 GHz (DSSS/OFDM, 12 Mbps)	X	4.77	66.78	17.34	2.30	100.0	± 9.6 %
		Y	4.40	67.85	17.80		100.0	·····
10073- CAB	IEEE 802.11g WiFi 2.4 GHz (DSSS/OFDM, 18 Mbps)	Z X	4.75 4.82	66.83 66.94	17.46 17.68	2.83	100.0	± 9.6 %
0710	(BOCC/OF DIM, TO MIDPS)	Y	4.48	68.17	18.22		100.0	
		Z	4.81	66.99	17.79		100.0	
10074- CAB	IEEE 802.11g WiFi 2.4 GHz (DSSS/OFDM, 24 Mbps)	X	4.82	66.85	17.82	3.30	100.0	± 9.6 %
		Υ	4.56	68.39	18.51		100.0	
****		Z	4.80	66.90	17.93		100.0	
10075- CAB	IEEE 802.11g WiFi 2.4 GHz (DSSS/OFDM, 36 Mbps)	Х	4.84	66.90	18.10	3.82	90.0	± 9.6 %
		Υ	4.62	68.53	18.81		90.0	
		Z	4.82	66.93	18.20		90.0	
10076- CAB	IEEE 802.11g WiFi 2.4 GHz (DSSS/OFDM, 48 Mbps)	Х	4.87	66.75	18.26	4.15	90.0	± 9.6 %
		Υ	4.66	68.36	18.96		90.0	
		Z	4.85	66.78	18.35		90.0	
10077- CAB	IEEE 802.11g WiFi 2.4 GHz (DSSS/OFDM, 54 Mbps)	X	4.90	66.83	18.36	4.30	90.0	± 9.6 %
		Υ	4.70	68.52	19.13		90.0	
		Z	4.88	66.86	18.46		90.0	

10081- CAB	CDMA2000 (1xRTT, RC3)	X	0.57	62.19	9.13	0.00	150.0	± 9.6 %
***************************************		Υ	27.42	131.24	12.30		150.0	
***************************************		Z	0.55	62.22	8.90		150.0	
10082- CAB	IS-54 / IS-136 FDD (TDMA/FDM, PI/4- DQPSK, Fullrate)	Х	5.02	67.53	6.38	4.77	80.0	± 9.6 %
~~~~~~~~~~~~~~~~~~~~~~~~~~~~~~~~~~~~~~~		Y	1.48	62.15	3.83		80.0	
		Z	0.60	60.00	3.69		80.0	
10090- DAC	GPRS-FDD (TDMA, GMSK, TN 0-4)	X	100.00	110.99	24.56	6.56	60.0	± 9.6 %
		Y	100.00	104.24 109.50	21.12		60.0	
10097-	UMTS-FDD (HSDPA)	X	100.00 1.62	66.19	23.78 14.37	0.00	60.0 150.0	± 9.6 %
CAB	UNITS-FDD (FISDFA)	Y	2.77	77.65	18.43	0.00	150.0	1 9.0 76
		Z	1.66	66.92	14.80		150.0	
10098- CAB	UMTS-FDD (HSUPA, Subtest 2)	X	1.59	66.12	14.32	0.00	150.0	± 9.6 %
		Y	2.75	77.82	18.53		150.0	
		Z	1.63	66.85	14.76		150.0	
10099- DAC	EDGE-FDD (TDMA, 8PSK, TN 0-4)	Х	6.86	86.10	30.61	9.56	60.0	± 9.6 %
		Υ	6.96	89.80	32.91		60.0	
		Z	6.57	85.27	30.34		60.0	
10100- CAD	LTE-FDD (SC-FDMA, 100% RB, 20 MHz, QPSK)	X	2.79	68.67	15.73	0.00	150.0	±9.6%
		Υ	3.01	72.73	18.31		150.0	
		Z	2.85	69.21	16.10		150.0	
10101- CAD	LTE-FDD (SC-FDMA, 100% RB, 20 MHz, 16-QAM)	Х	3.03	66.63	15.32	0.00	150.0	± 9.6 %
		Y	2.95	68.63	16.67		150.0	
		Z	3.05	66.87	15.55		150.0	
10102- CAD	LTE-FDD (SC-FDMA, 100% RB, 20 MHz, 64-QAM)	×	3.14	66.68	15.45	0.00	150.0	± 9.6 %
		Y	3.05	68.65	16.75		150.0	
10103- CAD	LTE-TDD (SC-FDMA, 100% RB, 20 MHz, QPSK)	Z X	3.16 5.48	66.90 74.24	15.67 19.94	3.98	150.0 65.0	± 9.6 %
O, (D	inite, with	Y	5.83	78.05	21.80		65.0	
		Ż	5.16	73.46	19.72		65.0	
10104- CAD	LTE-TDD (SC-FDMA, 100% RB, 20 MHz, 16-QAM)	X	5,43	71.87	19.65	3.98	65.0	±9.6%
		Y	5.15	73.23	20.29		65.0	ļ
		Z	5.30	71.66	19.65		65.0	
10105- CAD	LTE-TDD (SC-FDMA, 100% RB, 20 MHz, 64-QAM)	X	5.28	71.13	19.61	3,98	65.0	±9.6%
		Y	5.09	72.76	20.36		65.0	
10108-	LTE-FDD (SC-FDMA, 100% RB, 10	Z	5.27 2.42	71.32 67.95	19.81 15.52	0.00	65.0 150.0	± 9.6 %
CAE	MHz, QPSK)							
		Y	2.65	73.21	18.48	ļ	150.0	
40400	LTE EDD (OO ED) (A 4000 ED 40	Z	2.47	68.55	15.91	~ ~ ~	150.0	1000
10109- CAE	LTE-FDD (SC-FDMA, 100% RB, 10 MHz, 16-QAM)	X	2.67	66.43	15.11	0.00	150.0	± 9.6 %
		Y	2.65	69.54	16.65	1	150.0	<b>_</b>
10110- CAE	LTE-FDD (SC-FDMA, 100% RB, 5 MHz, QPSK)	X	2.69 1.92	66.74 66.97	15.37 14.92	0.00	150.0	± 9.6 %
	- Sity	Y	2.27	74.05	18.03		150.0	
		Z	1.96	67.64	15.34	1	150.0	
10111- CAE	LTE-FDD (SC-FDMA, 100% RB, 5 MHz, 16-QAM)	X	2.36	67.07	15.14	0.00	150.0	± 9.6 %
		Y	2.72	73.04	17.01	·	150.0	-
	***************************************	Z	2.39	67.59	15.47	1	150.0	<u> </u>

10112-	LTE-FDD (SC-FDMA, 100% RB, 10	X	2.80	66.52	15.22	0.00	150.0	± 9.6 %
CAE	MHz, 64-QAM)							_ 510 /0
····		Y	2.78	69.65	16.71		150.0	
40440	LTE EDD (OO EDMA 4000) ED - LUI	Z	2.82	66.81	15.47		150.0	
10113- CAE	LTE-FDD (SC-FDMA, 100% RB, 5 MHz, 64-QAM)	×	2.51	67.31	15.33	0.00	150.0	± 9.6 %
		Y	2.80	72.79	16.92		150.0	·····
10114-	LEEE 000 44 - OFF CO. C. L. 40 C.	Z	2.54	67.82	15.65		150.0	
CAC	IEEE 802.11n (HT Greenfield, 13.5 Mbps, BPSK)	X	4.96	66.85	16.19	0.00	150.0	± 9.6 %
		Y	4.63	67.53	16.79		150.0	
10115- CAC	IEEE 802.11n (HT Greenfield, 81 Mbps, 16-QAM)	Z X	4.96 5.22	66.92 66.93	16.33 16.24	0.00	150.0 150.0	± 9.6 %
	10 32 111)	Υ	4.88	67.74	16.83		150.0	
	A A A A A A A A A A A A A A A A A A A	Ż	5.22	67.01	16.38		150.0	
10116- CAC	IEEE 802.11n (HT Greenfield, 135 Mbps, 64-QAM)	X	5.05	67.03	16.21	0.00	150.0	± 9.6 %
		Υ	4.70	67.78	16.83		150.0	
		Z	5.05	67.12	16.36		150.0	
10117- CAC	IEEE 802.11n (HT Mixed, 13.5 Mbps, BPSK)	Х	4.94	66.75	16.16	0.00	150.0	± 9.6 %
		Υ	4.61	67.43	16.76		150.0	
40465		Z	4.95	66.84	16.31		150.0	*****
10118- CAC	IEEE 802.11n (HT Mixed, 81 Mbps, 16-QAM)	X	5.30	67.13	16.35	0.00	150.0	± 9.6 %
		Υ	4.86	67.63	16.79		150.0	
40440	IFFE COD 44 - (UT M) - 1 405 M) - O4	Z	5.31	67.24	16.51		150.0	
10119- CAC	IEEE 802.11n (HT Mixed, 135 Mbps, 64-QAM)	X	5.04	67.00	16.20	0.00	150.0	± 9.6 %
		Y	4.69	67.70	16.79		150.0	
40440	LTC CDD (OC CDMA 4000) DD 45	Z	5.05	67.10	16.36	0.00	150.0	. 0.00
10140- CAD	LTE-FDD (SC-FDMA, 100% RB, 15 MHz, 16-QAM)	X	3.17	66.68	15.36	0.00	150.0	± 9.6 %
		Y Z	3.04	68.72	16.64		150.0	
10141- CAD	LTE-FDD (SC-FDMA, 100% RB, 15 MHz, 64-QAM)	X	3.18 3.30	66.91 66.85	15.58 15.57	0.00	150.0 150.0	± 9.6 %
		Y	3.18	69.04	16.88		150.0	
		Z	3.31	67.07	15.79		150.0	
10142- CAD	LTE-FDD (SC-FDMA, 100% RB, 3 MHz, QPSK)	X	1.67	66.60	14.19	0.00	150.0	± 9.6 %
		Υ	1.87	72.33	15.40		150.0	
		Z	1.70	67.34	14.60		150.0	
10143- CAD	LTE-FDD (SC-FDMA, 100% RB, 3 MHz, 16-QAM)	X	2.12	67.16	14.28	0.00	150.0	± 9.6 %
		Y	1.56	66.54	11.72		150.0	
40321		Z	2.16	67.74	14.58		150.0	
10144- CAD	LTE-FDD (SC-FDMA, 100% RB, 3 MHz, 64-QAM)	X	1.92	65.03	12.70	0.00	150.0	± 9.6 %
		Y	1.13	62.33	8.88		150.0	
10145-	LITE EDD (SC EDMA 4000/ DD 4.4	Z X	1.92	65.29	12.82	0.00	150.0	1060/
CAE	LTE-FDD (SC-FDMA, 100% RB, 1.4 MHz, QPSK)		0.84	61.53	8.53	0.00	150.0	± 9.6 %
		Y Z	0.42 0.80	60.00 61.27	3.23 8.17		150.0 150.0	
10146- CAE	LTE-FDD (SC-FDMA, 100% RB, 1.4 MHz, 16-QAM)	X	1.25	62.09	8.49	0.00	150.0	± 9.6 %
<b>∪</b> / 11	WHILE, TO WORK WITH	Y	15.63	136.67	2.52		150.0	
		Z	1.18	61.53	7.92		150.0	
10147- CAE	LTE-FDD (SC-FDMA, 100% RB, 1.4 MHz, 64-QAM)	X	1.33	62.76	8.97	0.00	150.0	± 9.6 %
		Y	175.53	59.57	0.91		150.0	
		ż	1.25	62.05	8.31		150.0	

10149- CAD	LTE-FDD (SC-FDMA, 50% RB, 20 MHz, 16-QAM)	Х	2.68	66.49	15.16	0.00	150.0	± 9.6 %
טאט	TO-G/AIVI)	Y	2.67	69.66	16.73		150.0	-
•		Z	2.70	66.80				
10150- CAD	LTE-FDD (SC-FDMA, 50% RB, 20 MHz, 64-QAM)	X	2.81	66.57	15.42 15.26	0.00	150.0 150.0	± 9.6 %
		TY	2.79	69.76	16.78		150.0	
		Ż	2.82	66.87	15.51		150.0	
10151-	LTE-TDD (SC-FDMA, 50% RB, 20 MHz,	$\frac{1}{x}$	5.57	76.26	20.83	3.98	65.0	± 9.6 %
CAD	QPSK)	Y	6.54	82.28	23.19	0.50	65.0	2 9.0 %
		Ż	5.47	76.32	20.97		65.0	
10152- CAD	LTE-TDD (SC-FDMA, 50% RB, 20 MHz, 16-QAM)	X	4.95	71.73	19,22	3.98	65.0	± 9.6 %
		TY	4.69	73.27	19.41		65.0	
		Ż	4.83	71.56	19.23		65.0	
10153- CAD	LTE-TDD (SC-FDMA, 50% RB, 20 MHz, 64-QAM)	X	5.31	72.79	20.07	3.98	65.0	± 9.6 %
		Y	5.16	74.91	20.53		65.0	
w		Ż	5.19	72.65	20.11		65.0	
10154- CAE	LTE-FDD (SC-FDMA, 50% RB, 10 MHz, QPSK)	X	1.96	67.30	15.14	0.00	150.0	± 9.6 %
		Υ	2.37	74.79	18.39		150.0	
		Z	2.00	68.02	15.59		150.0	
10155- CAE	LTE-FDD (SC-FDMA, 50% RB, 10 MHz, 16-QAM)	Х	2.36	67.10	15.16	0.00	150.0	± 9.6 %
		Y	2.75	73.23	17.11		150.0	
		Ζ	2.39	67.62	15.50		150.0	
10156- CAE	LTE-FDD (SC-FDMA, 50% RB, 5 MHz, QPSK)	X	1,48	66.22	13.61	0.00	150.0	± 9.6 %
		Y	1.17	67.13	11.92		150.0	
•		Ζ	1.51	66.95	13.98		150.0	
10157- CAE	LTE-FDD (SC-FDMA, 50% RB, 5 MHz, 16-QAM)	Х	1.71	65.06	12.34	0.00	150.0	±9.6 %
		Υ	0.82	60.69	7.08		150.0	
		Z	1.71	65.33	12.43		150.0	
10158- CAE	LTE-FDD (SC-FDMA, 50% RB, 10 MHz, 64-QAM)	X	2.51	67.38	15.38	0.00	150.0	± 9.6 %
		Υ	2.84	73.04	17.05		150.0	
		Z	2.55	67.90	15.71		150.0	
10159- CAE	LTE-FDD (SC-FDMA, 50% RB, 5 MHz, 64-QAM)	Х	1.79	65,38	12.55	0.00	150.0	± 9.6 %
		Υ	0.84	60.64	7.05		150.0	
40400		Z	1.79	65.65	12.65		150.0	
10160- CAD	LTE-FDD (SC-FDMA, 50% RB, 15 MHz, QPSK)	X	2,49	67.50	15.47	0.00	150.0	± 9.6 %
		Υ	2.56	71.83	17.66		150.0	
10404	175 500 (00 70)	Z	2.54	68.10	15.86		150.0	
10161- CAD	LTE-FDD (SC-FDMA, 50% RB, 15 MHz, 16-QAM)	Х	2.70	66.49	15.13	0.00	150.0	± 9.6 %
•		Y	2.68	69.90	16.49		150.0	Ì
40400	LTE EDD (OO TOLL)	Z	2.71	66.81	15.39		150.0	
10162- CAD	LTE-FDD (SC-FDMA, 50% RB, 15 MHz, 64-QAM)	X	2.81	66.70	15.28	0.00	150.0	± 9.6 %
		Y	2.80	70.26	16.67		150.0	ļ
10166- CAE	LTE-FDD (SC-FDMA, 50% RB, 1.4 MHz, QPSK)	Z	2.82 3.24	67.03 68.52	15.53 18.59	3.01	150.0 150.0	± 9.6 %
~ / 11-		Y	2.46	67.16	18.36		150.0	
		Z	3.27	68.87	18.81		150.0	
10167-	LTE-FDD (SC-FDMA, 50% RB, 1.4 MHz,	X	3.78	70.80	18.80	3.01	150.0	1000/
CAE	16-QAM)					3.01	150.0	± 9.6 %
		Y 7	2.65	69.44	18.59		150.0	
		Z	3.87	71.35	19.05		150.0	

10168- CAE	LTE-FDD (SC-FDMA, 50% RB, 1.4 MHz, 64-QAM)	Х	4.22	73.24	20.28	3.01	150.0	± 9.6 %
		Υ	2.98	72.19	20.36		150.0	
		Z	4.38	74.05	20.65		150.0	
10169- CAD	LTE-FDD (SC-FDMA, 1 RB, 20 MHz, QPSK)	Х	2.60	66.96	17.88	3.01	150.0	± 9.6 %
		Υ	2.17	66.08	17.74		150.0	
		Z	2.64	67.39	18.13		150.0	
10170- CAD	LTE-FDD (SC-FDMA, 1 RB, 20 MHz, 16-QAM)	Х	3.25	71.58	19.84	3.01	150.0	± 9.6 %
		Υ	2.55	70.69	19.84		150.0	
		Z	3.42	72.54	20.26		150.0	
10171- AAD	LTE-FDD (SC-FDMA, 1 RB, 20 MHz, 64-QAM)	X	2.73	68.00	17.17	3.01	150.0	± 9.6 %
		Υ	2.14	67.11	17.01		150.0	
		Ζ	2.83	68.55	17.41		150.0	
10172- CAD	LTE-TDD (SC-FDMA, 1 RB, 20 MHz, QPSK)	X	4.83	82.25	25.65	6.02	65.0	± 9.6 %
***		Υ	3.25	78.99	24.66		65.0	
		Z	4.17	79.62	24.62		65.0	
10173- CAD	LTE-TDD (SC-FDMA, 1 RB, 20 MHz, 16-QAM)	Х	7.80	88.67	26.11	6.02	65.0	± 9.6 %
		Υ	4.97	85.33	24.86		65.0	
		Z	8.07	89.25	26.21		65.0	
10174- CAD	LTE-TDD (SC-FDMA, 1 RB, 20 MHz, 64-QAM)	Х	6.67	84,99	24.27	6.02	65.0	± 9.6 %
		Υ	3.85	80.27	22.34		65.0	
		Z	5.89	82.90	23.46		65.0	
10175- CAE	LTE-FDD (SC-FDMA, 1 RB, 10 MHz, QPSK)	Х	2.57	66.69	17.64	3.01	150.0	± 9.6 %
		Υ	2.15	65.85	17.52		150.0	
		Z	2.61	67.10	17.88		150.0	
10176- CAE	LTE-FDD (SC-FDMA, 1 RB, 10 MHz, 16-QAM)	X	3.26	71.60	19.85	3.01	150.0	± 9.6 %
		Υ	2.56	70.71	19.85		150.0	
		Z	3.43	72.56	20.27		150.0	
10177- CAG	LTE-FDD (SC-FDMA, 1 RB, 5 MHz, QPSK)	Х	2.59	66.81	17.73	3.01	150.0	± 9.6 %
		Y	2.16	65.91	17.56		150.0	
		Z	2.63	67.23	17.97		150.0	
10178- CAE	LTE-FDD (SC-FDMA, 1 RB, 5 MHz, 16-QAM)	Х	3.23	71.44	19.75	3.01	150.0	± 9.6 %
		Υ	2.55	70.64	19.81	ļ	150.0	
		Z	3.40	72.38	20.17		150.0	
10179- CAE	LTE-FDD (SC-FDMA, 1 RB, 10 MHz, 64-QAM)	X	2.96	69.67	18.37	3.01	150.0	± 9.6 %
		Υ	2.32	68.83	18.31		150.0	
		Z	3.09	70.38	18.68		150.0	
10180- CAE	LTE-FDD (SC-FDMA, 1 RB, 5 MHz, 64-QAM)	Х	2.73	67.95	17.14	3.01	150.0	± 9.6 %
		Υ	2.14	67.11	17.00		150.0	
		Z	2.82	68.50	17.37		150.0	
10181- CAD	LTE-FDD (SC-FDMA, 1 RB, 15 MHz, QPSK)	X	2.59	66.80	17.72	3.01	150.0	± 9.6 %
		Y	2.15	65.90	17.56		150.0	
		Z	2.63	67.21	17.96		150.0	ļ
10182- CAD	LTE-FDD (SC-FDMA, 1 RB, 15 MHz, 16-QAM)	X	3.23	71.42	19.74	3.01	150.0	± 9.6 %
		Υ	2.55	70.62	19.79		150.0	
		Z	3.40	72.36	20.16		150.0	
10183- AAC	LTE-FDD (SC-FDMA, 1 RB, 15 MHz, 64-QAM)	Х	2.73	67.93	17.12	3.01	150.0	± 9.6 %
	•	Υ	2.14	67.09	16.99		150.0	
		Z	2.82	68.48	17.36	1	150.0	T

10184- CAD	LTE-FDD (SC-FDMA, 1 RB, 3 MHz, QPSK)	X	2.60	66.84	17.74	3.01	150.0	± 9.6 %
		Υ	2.16	65.93	17.57		150.0	
,		Ż	2.64	67.25	17.98		150.0	
10185- CAD	LTE-FDD (SC-FDMA, 1 RB, 3 MHz, 16-QAM)	X	3.24	71.49	19.78	3.01	150.0	±9.6 %
		Y	2.56	70.68	19.83		150.0	
		Z	3.41	72.43	20.20		150.0	
10186- AAD	LTE-FDD (SC-FDMA, 1 RB, 3 MHz, 64-QAM)	Х	2.74	67.99	17.16	3.01	150.0	± 9.6 %
		Υ	2.14	67.14	17.02		150.0	
		Z	2.83	68.54	17.39	7 17 18 18 18 18 18 18 18 18 18 18 18 18 18	150.0	
10187- CAE	LTE-FDD (SC-FDMA, 1 RB, 1.4 MHz, QPSK)	×	2.60	66.90	17.81	3.01	150.0	± 9.6 %
		Υ	2.17	66.04	17.68	····	150.0	
		Z	2.65	67.32	18.06		150.0	
10188- CAE	LTE-FDD (SC-FDMA, 1 RB, 1.4 MHz, 16-QAM)	Х	3.33	72.04	20.13	3.01	150.0	± 9.6 %
		Υ	2.61	71.14	20.14		150.0	
		Z	3.51	73.05	20.58		150.0	
10189- AAE	LTE-FDD (SC-FDMA, 1 RB, 1.4 MHz, 64-QAM)	X	2.79	68.33	17.41	3.01	150.0	± 9.6 %
·		Υ	2.18	67.45	17.26		150.0	
		Z	2.89	68.91	17.66		150.0	
10193- CAC	IEEE 802.11n (HT Greenfield, 6.5 Mbps, BPSK)	Х	4.35	66.32	15.83	0.00	150.0	± 9.6 %
		Υ	4.08	67.94	16.57		150.0	
		Z	4.35	66.41	15.97		150.0	
10194- CAC	IEEE 802.11n (HT Greenfield, 39 Mbps, 16-QAM)	X	4.50	66.59	15.97	0.00	150.0	± 9.6 %
		Υ	4.17	67.97	16.67		150.0	
		Z	4.50	66.68	16.11		150.0	
10195- CAC	IEEE 802.11n (HT Greenfield, 65 Mbps, 64-QAM)	Х	4.54	66.63	15.99	0.00	150.0	± 9.6 %
		Υ	4.18	67.89	16.64		150.0	
		Z	4.54	66.71	16.13		150.0	
10196- CAC	IEEE 802.11n (HT Mixed, 6.5 Mbps, BPSK)	X	4.34	66.34	15.84	0.00	150.0	± 9.6 %
		Y	4.05	67.87	16.52		150.0	
		Z	4.34	66.43	15.98		150.0	
10197- CAC	IEEE 802.11n (HT Mixed, 39 Mbps, 16-QAM)	Х	4.52	66.61	15.98	0.00	150.0	± 9.6 %
		Υ	4.17	67.97	16.68		150.0	
		Z	4.51	66.70	16.12		150.0	
10198- CAC	IEEE 802.11n (HT Mixed, 65 Mbps, 64-QAM)	X	4.54	66.63	16.00	0.00	150.0	± 9.6 %
		Y	4.17	67.88	16.63		150.0	
40040	IEEE 000 44 - (UTA)	Z	4.53	66.72	16.14		150.0	
10219- CAC	IEEE 802.11n (HT Mixed, 7.2 Mbps, BPSK)	X	4.29	66.36	15.79	0.00	150.0	± 9.6 %
		Υ	4.02	68.01	16.56		150.0	
40000	1555 000 44° (1554)	Z	4.29	66.45	15.94		150.0	
10220- CAC	IEEE 802.11n (HT Mixed, 43.3 Mbps, 16-QAM)	X	4.51	66.57	15.97	0.00	150.0	± 9.6 %
		Υ	4.17	67.92	16.66		150.0	
10221-	IEEE 802.11n (HT Mixed, 72.2 Mbps, 64-	Z X	4.50 4.55	66.66 66.57	16.11 15.99	0.00	150.0 150.0	± 9.6 %
CAC	QAM)		4.40	07.07	40.04			
		Y	4.19	67.87	16.64		150.0	
10222-	IEEE 802.11n (HT Mixed, 15 Mbps,	Z	4.55	66.66	16.13		150.0	
CAC	BPSK)		4.91	66.74	16.14	0.00	150.0	± 9.6 %
		Y	4.61	67.46	16.76		150.0	
		Z	4.92	66.81	16.28		150.0	

10223-	IEEE 802.11n (HT Mixed, 90 Mbps, 16-	X	5,20	66.98	16.29	0.00	150.0	± 9.6 %
CAC	QAM)	^	0,20	00,50	10.23	0.00	100.0	2 9.0 %
		Υ	4.78	67.52	16.75		150.0	
		Z	5.21	67.07	16.44		150.0	
10224- CAC	IEEE 802.11n (HT Mixed, 150 Mbps, 64-QAM)	Х	4.95	66.84	16.12	0.00	150.0	± 9.6 %
		Υ	4.64	67.65	16.77		150.0	
		Z	4.95	66.92	16.26		150.0	
10225- CAB	UMTS-FDD (HSPA+)	X	2.60	65.43	14.52	0.00	150.0	±9.6 %
****		Υ	2.31	67.01	13.92		150.0	
40000	LITE TOD (OO FOLM 4 DD 4 4 4 4	Z	2.60	65.66	14.70		150.0	2.2.0/
10226- CAA	LTE-TDD (SC-FDMA, 1 RB, 1.4 MHz, 16-QAM)	Х	8.30	89.91	26.63	6.02	65.0	± 9.6 %
		Y	5.39	86.92	25.51		65.0	
10227-	LTE-TDD (SC-FDMA, 1 RB, 1.4 MHz,	Z X	8.64 8.42	90.59 88.94	26.77 25.65	6.02	65.0 65.0	± 9.6 %
CAA	64-QAM)	Y	4.82	84.03	23.72	0.02		£ 9.0 76
		Z	8.66	89.39	25.69		65.0 65.0	
10228- CAA	LTE-TDD (SC-FDMA, 1 RB, 1.4 MHz, QPSK)	X	5.33	84.56	26.61	6.02	65.0	± 9.6 %
J/4/1		Υ	3.51	80.74	25.42		65.0	
		Z	5.37	85.04	26.79		65.0	
10229- CAB	LTE-TDD (SC-FDMA, 1 RB, 3 MHz, 16-QAM)	Х	7.86	88.78	26.15	6.02	65.0	± 9.6 %
		Υ	5,00	85.42	24.89		65.0	
		Z	8.13	89.36	26.26		65.0	
10230- CAB	LTE-TDD (SC-FDMA, 1 RB, 3 MHz, 64-QAM)	Х	7.90	87.76	25.18	6.02	65.0	± 9.6 %
		Υ	4.45	82.60	23.15		65.0	
		Z	8.08	88.11	25.19		65.0	
10231- CAB	LTE-TDD (SC-FDMA, 1 RB, 3 MHz, QPSK)	×	5.13	83.76	26.22	6.02	65.0	± 9.6 %
		Υ	3.36	79.77	24.94		65.0	
10000	LITE TOO CO COMMANDO CAMA	Z	5.16	84.16	26.37		65.0	
10232- CAD	LTE-TDD (SC-FDMA, 1 RB, 5 MHz, 16-QAM)	X	7.85	88.76	26.15	6.02	65.0	± 9.6 %
		Y	4.99	85.41	24.89	<u> </u>	65.0	
10233- CAD	LTE-TDD (SC-FDMA, 1 RB, 5 MHz, 64-QAM)	X	8.11 7.87	89.34 87.73	26.25 25.17	6.02	65.0 65.0	± 9.6 %
		Υ	4,44	82.56	23.14		65.0	
		Ζ	8.06	88.08	25.18		65.0	
10234- CAD	LTE-TDD (SC-FDMA, 1 RB, 5 MHz, QPSK)	X	4.98	83.08	25.85	6.02	65.0	± 9.6 %
		Υ	3.27	79.15	24.57		65.0	
10005	LITE TOP (OO FELL)	Z	5.00	83.43	25.98		65.0	
10235- CAD	LTE-TDD (SC-FDMA, 1 RB, 10 MHz, 16-QAM)	X	7.85	88.79	26.16	6.02	65.0	± 9.6 %
		Y	5.00	85.44	24.91		65.0	
10000	LTE TOD (SC EDMA 4 DB 40 MU-	Z	8.12	89.37	26.27	6.00	65.0	1060/
10236- CAD	LTE-TDD (SC-FDMA, 1 RB, 10 MHz, 64-QAM)	X	7.96	87.89	25.21	6.02	65.0	± 9.6 %
		Y	4.49 8.15	82.70 88.24	23.18 25.23		65.0 65.0	
10237- CAD	LTE-TDD (SC-FDMA, 1 RB, 10 MHz, QPSK)	X	5.13	83.78	26.24	6.02	65.0	± 9.6 %
3,12	- Cory	Y	3.35	79.76	24.95		65.0	
		Z	5.16	84.20	26.39	<b></b>	65.0	
10238- CAD	LTE-TDD (SC-FDMA, 1 RB, 15 MHz, 16-QAM)	X	7.83	88.73	26.14	6.02	65.0	± 9.6 %
		Υ	4.99	85.40	24.89		65.0	
		Z	8.09	89.31	26.24		65.0	

10239- CAD	LTE-TDD (SC-FDMA, 1 RB, 15 MHz, 64-QAM)	X	7.84	87.68	25.15	6.02	65.0	± 9.6 %
***************************************		Y	4.43	82.52	23.13		65.0	
	······································	Ż	8.03	88.04	25.17		65.0	
10240- CAD	LTE-TDD (SC-FDMA, 1 RB, 15 MHz, QPSK)	X	5.12	83.75	26.22	6.02	65.0	± 9.6 %
***************************************		Y	3.35	79.78	24.95		65.0	·
		Z	5.14	84.16	26.38		65.0	
10241- CAA	LTE-TDD (SC-FDMA, 50% RB, 1.4 MHz, 16-QAM)	X	6.74	78.78	24.52	6,98	65.0	± 9.6 %
		Y	5.69	81.27	25.87		65.0	
***************************************		Z	6.76	79.00	24.59		65.0	
10242- CAA	LTE-TDD (SC-FDMA, 50% RB, 1.4 MHz, 64-QAM)	X	6.37	77.64	23.95	6.98	65.0	± 9.6 %
		Y	5.22	79.69	25,18		65.0	
		Z	6.58	78.48	24.29		65.0	1
10243- CAA	LTE-TDD (SC-FDMA, 50% RB, 1.4 MHz, QPSK)	X	5.29	74.44	23.43	6.98	65.0	± 9.6 %
		Y	4.45	76.12	24.64		65.0	
		Z	4.96	73.24	22.88		65.0	
10244- CAB	LTE-TDD (SC-FDMA, 50% RB, 3 MHz, 16-QAM)	Х	4.30	71.80	16.21	3.98	65.0	± 9.6 %
		Y	1.55	60.92	7.03		65.0	
		Z	4.03	70.91	15.66		65.0	
10245- CAB	LTE-TDD (SC-FDMA, 50% RB, 3 MHz, 64-QAM)	X	4.18	71.11	15.84	3.98	65.0	± 9.6 %
		Y	1.55	60.79	6.91		65.0	
		Ζ	3.92	70.24	15.30		65.0	
10246- CAB	LTE-TDD (SC-FDMA, 50% RB, 3 MHz, QPSK)	Х	3.86	73.77	17.33	3.98	65.0	± 9.6 %
		Y	1.55	63.11	9.15		65.0	
		Z	3.72	73.55	17.17		65.0	
10247- CAD	LTE-TDD (SC-FDMA, 50% RB, 5 MHz, 16-QAM)	Х	3.97	70.99	16.82	3.98	65,0	± 9.6 %
		Υ	2.28	64.64	10.82	****	65.0	
		Z	3.84	70.75	16.69		65.0	
10248- CAD	LTE-TDD (SC-FDMA, 50% RB, 5 MHz, 64-QAM)	Х	3.96	70.43	16.55	3.98	65.0	± 9.6 %
		Υ	2.25	64.13	10.55		65.0	
		Z	3.83	70.16	16.40		65,0	Y
10249- CAD	LTE-TDD (SC-FDMA, 50% RB, 5 MHz, QPSK)	X	5.06	78.16	20.28	3.98	65.0	± 9.6 %
		Υ	3.58	73.72	16.05		65.0	
		Z	5.04	78.50	20.42		65.0	<u> </u>
10250- CAD	LTE-TDD (SC-FDMA, 50% RB, 10 MHz, 16-QAM)	Х	4.92	73.99	20.11	3.98	65.0	± 9.6 %
		Υ	4.91	76.06	19.61		65.0	
		Ζ	4.82	73.98	20.18		65.0	
10251- CAD	LTE-TDD (SC-FDMA, 50% RB, 10 MHz, 64-QAM)	Х	4.70	71.93	18.79	3.98	65.0	± 9.6 %
		Υ	4.06	71.69	17.17		65.0	
- <u> </u>		Ζ	4.58	71.78	18.78		65.0	
10252- CAD	LTE-TDD (SC-FDMA, 50% RB, 10 MHz, QPSK)	Х	5.51	78.57	21.66	3.98	65.0	± 9.6 %
		Υ	7.63	86.68	23.81		65.0	
10253-	LTE-TDD (SC-FDMA, 50% RB, 15 MHz,	X	5.47 4.88	78.89 71.33	21.88 18.98	3.98	65.0 65,0	± 9.6 %
CAD	16-QAM)							<u></u>
		Υ	4.55	72.63	18.75		65.0	
		Ζ	4.76	71.16	18.98		65.0	
10254- CAD	LTE-TDD (SC-FDMA, 50% RB, 15 MHz, 64-QAM)	Х	5.20	72.27	19.72	3.98	65.0	± 9.6 %
CAD	01 30 (11)							
CAD	01 00 1111	Υ	4.94	73.95	19.64	· · · · · · · · · · · · · · · · · · ·	65.0	***************************************

10255- CAD	LTE-TDD (SC-FDMA, 50% RB, 15 MHz, QPSK)	X	5.31	75,57	20.73	3.98	65.0	± 9.6 %
		Y	6.09	81.09	22.63		65.0	
		Z	5.22	75.61	20.85		65.0	
10256- CAA	LTE-TDD (SC-FDMA, 100% RB, 1.4 MHz, 16-QAM)	X	3.08	67.09	12.82	3.98	65.0	± 9.6 %
		Y	1.10	59.01	4.61		65.0	
		Z	2,85	66.14	12.16		65.0	
10257- CAA	LTE-TDD (SC-FDMA, 100% RB, 1.4 MHz, 64-QAM)	Х	3.00	66.43	12.39	3.98	65.0	± 9.6 %
		Υ	1.10	58,89	4.44		65.0	
		Z	2.79	65.56	11.75		65.0	
10258- CAA	LTE-TDD (SC-FDMA, 100% RB, 1.4 MHz, QPSK)	Х	2.70	68.34	13.85	3.98	65.0	± 9.6 %
	1444	Y	1.08	60.00	5.96		65.0	
10050	LTE TOO (OO EDIM 1000) OR ON	Z	2.52	67.66	13.41		65.0	
10259- CAB	LTE-TDD (SC-FDMA, 100% RB, 3 MHz, 16-QAM)	X	4.36	72.23	18.07	3.98	65.0	± 9.6 %
		Υ	3.05	68.29	13.76		65.0	
10000		Z	4.25	72.11	18.03		65.0	
10260- CAB	LTE-TDD (SC-FDMA, 100% RB, 3 MHz, 64-QAM)	X	4.39	71.97	17.95	3.98	65.0	± 9.6 %
		Y	3.03	67.89	13.54		65.0	
10001	LEE TOP (OR EDIA)	Z	4.27	71.82	17.89		65.0	
10261- CAB	LTE-TDD (SC-FDMA, 100% RB, 3 MHz, QPSK)	X	5.00	77.54	20.53	3.98	65.0	± 9.6 %
		Y	4.86	78.27	18.84		65.0	
10000	LTE TDD (00 PD) (4 100)	Z	4.96	77.83	20.69		65.0	
10262- CAD	LTE-TDD (SC-FDMA, 100% RB, 5 MHz, 16-QAM)	X	4.91	73.93	20.06	3.98	65.0	± 9.6 %
		Υ	4.87	75.90	19.51		65.0	
		Z	4.80	73.90	20.13		65.0	
10263- CAD	LTE-TDD (SC-FDMA, 100% RB, 5 MHz, 64-QAM)	Х	4.69	71.90	18.78	3.98	65.0	± 9.6 %
		Υ	4.05	71.68	17.17		65.0	
		Z	4.57	71.76	18.77		65.0	
10264- CAD	LTE-TDD (SC-FDMA, 100% RB, 5 MHz, QPSK)	Х	5.45	78.36	21.55	3.98	65.0	± 9.6 %
		Y	7.43	86.19	23.60		65.0	
		Z	5.41	78.66	21.76		65.0	
10265- CAD	LTE-TDD (SC-FDMA, 100% RB, 10 MHz, 16-QAM)	X	4.95	71.73	19.22	3.98	65.0	± 9.6 %
		Y	4.69	73.28	19.42		65.0	
		Z	4.83	71.56	19.24		65.0	
10266- CAD	LTE-TDD (SC-FDMA, 100% RB, 10 MHz, 64-QAM)	×	5.30	72.77	20.06	3.98	65.0	± 9.6 %
		Y	5,16	74.89	20.52		65.0	
4000=	1	Z	5.18	72.63	20.09		65.0	1000
10267- CAD	LTE-TDD (SC-FDMA, 100% RB, 10 MHz, QPSK)	X	5.56	76.21	20.81	3.98	65.0	± 9.6 %
		Y	6.50	82.16	23.14		65.0	
		Z	5.46	76.27	20.95		65.0	
10268- CAD	LTE-TDD (SC-FDMA, 100% RB, 15 MHz, 16-QAM)	X	5.60	71.84	19.73	3.98	65.0	± 9.6 %
		Y	5.34	73.47	20.38		65.0	
		Z	5.47	71.64	19.74		65.0	
10269- CAD	LTE-TDD (SC-FDMA, 100% RB, 15 MHz, 64-QAM)	Х	5.61	71.49	19.61	3.98	65.0	± 9.6 %
		Υ	5.38	73.21	20.25		65.0	
		Z	5.48	71.28	19.61		65.0	
10270- CAD	LTE-TDD (SC-FDMA, 100% RB, 15 MHz, QPSK)	X	5.61	73.88	19.99	3.98	65.0	± 9.6 %
		Υ	5.96	77.92	21.88		65.0	
		Ζ	5.49	73.78	20.05		65.0	

10274- CAB	UMTS-FDD (HSUPA, Subtest 5, 3GPP Rel8.10)	Х	2.40	65.75	14.40	0.00	150.0	± 9.6 %
		Y	2.28	68.52	14.52		150.0	
		Z	2.41	66.07	14.63		150.0	
10275- CAB	UMTS-FDD (HSUPA, Subtest 5, 3GPP Rel8.4)	X	1.37	65.89	14.00	0.00	150.0	± 9.6 %
		Υ	2.24	77.18	18.60	l	150.0	
		Z	1.41	66.69	14.48		150.0	
10277- CAA	PHS (QPSK)	Х	1.83	60.56	6.14	9.03	50.0	± 9.6 %
		Y	1.18	58.25	3.31		50.0	
		Z	1.78	60.31	5.89		50.0	
10278- CAA	PHS (QPSK, BW 884MHz, Rolloff 0.5)	X	3.52	68.49	13.06	9.03	50.0	± 9.6 %
		Y	1,90	61.19	6.81		50.0	
40070	DIIO (ODDIK BIM OCAMIL D. II (CO.OO)	Z	3.28	67.42	12.39		50.0	
10279- CAA	PHS (QPSK, BW 884MHz, Rolloff 0.38)	X	3.63	68.79	13.26	9.03	50.0	±9.6%
		Y	1.93	61.26	6.89		50.0	
10200	CDMA2000 DOL COSS 5 H.D.	Z	3.38	67.71	12.59		50.0	
10290- AAB	CDMA2000, RC1, SO55, Full Rate	X	0.93	64.00	10.40	0.00	150.0	± 9.6 %
		Y	0.33	60.00	4.23		150.0	
10291-	ODMAROOD DOD OOSS S. II D. I	Z	0.92	64.13	10.27		150.0	
AAB	CDMA2000, RC3, SO55, Full Rate	X	0.56	62.08	9.05	0.00	150.0	± 9.6 %
		Y	0.25	60.00	3.73		150.0	
10000	CDMA2000 DOS COSO E-41 D 1	Z	0.54	62.09	8.81		150.0	
10292- AAB	CDMA2000, RC3, SO32, Full Rate	×	0.64	64.04	10.45	0.00	150.0	± 9.6 %
		Υ	0.23	60.00	3.99		150.0	
10000		Z	0.63	64.48	10.42		150.0	
10293- AAB	CDMA2000, RC3, SO3, Full Rate	Х	0.84	67.30	12.52	0.00	150.0	± 9.6 %
		Y	0.24	60.00	4.44		150.0	
1000=		Z	0.95	69.16	13.11		150.0	
10295- AAB	CDMA2000, RC1, SO3, 1/8th Rate 25 fr.	×	11.34	87.79	23.91	9.03	50.0	±9.6 %
		Υ	100.00	106.64	24.70		50.0	
		Z	13.04	89.56	24.26		50.0	
10297- AAC	LTE-FDD (SC-FDMA, 50% RB, 20 MHz, QPSK)	X	2.43	68.04	15.58	0.00	150.0	± 9.6 %
		Y	2.68	73.41	18.60		150.0	
40000	LTE EDD (OC ED) LA SON CO.	<u>Z</u>	2.48	68.65	15.99		150.0	
10298- AAC	LTE-FDD (SC-FDMA, 50% RB, 3 MHz, QPSK)	X	1.13	64.13	11.23	0.00	150.0	± 9.6 %
		Y	0.47	60.00	5.40		150.0	
10299-	LITE EDD (SO EDMA EOS) DD CAN	Z	1.12	64.36	11.24		150.0	
AAC	LTE-FDD (SC-FDMA, 50% RB, 3 MHz, 16-QAM)	Х	1.79	65.44	11.45	0.00	150.0	± 9.6 %
		Y	0.62	60.00	4.41		150.0	
10200	LTE EDD (SO EDMA FOR DD OAR)	Z	1.72	64.98	11.00		150.0	
10300- AAC	LTE-FDD (SC-FDMA, 50% RB, 3 MHz, 64-QAM)	X	1.44	62.46	9.17	0.00	150.0	±9.6%
		Y	0.61	60.00	3.80		150.0	
10301- AAA	IEEE 802.16e WiMAX (29:18, 5ms, 10MHz, QPSK, PUSC)	Z X	1.39 4.49	62.14 65.00	8.79 16.96	4.17	150.0 50.0	± 9.6 %
, , , ,	TOWITZ, QLOIC, FUGO,	Y	4.09	86.60	17.40			
		Z	4.52	66,69 65,33	17.12		50.0	
10302-	IEEE 802.16e WIMAX (29:18, 5ms,	X	4.99		17.21	4.00	50.0	1000
AAA	10MHz, QPSK, PUSC, 3 CTRL symbols)			65.68	17.71	4.96	50.0	± 9.6 %
		Y	4.49	66.84	17.65		50.0	
		Z	4.97	65.74	17.79		50.0	

10303- AAA	IEEE 802.16e WIMAX (31:15, 5ms,	Х	4.74	65.30	17.51	4.96	50.0	± 9.6 %
/VV1	10MHz, 64QAM, PUSC)	Υ	4.42	67.46	17.88		EOO	
		Z	4.72	65.36	17.59		50.0 50.0	
10304- AAA	IEEE 802.16e WiMAX (29:18, 5ms, 10MHz, 64QAM, PUSC)	X	4.55	65.18	17.01	4.17	50.0	± 9.6 %
		Υ	4.17	66.84	17.11		50.0	
		Z	4.53	65.26	17.11		50.0	
10305- AAA	IEEE 802.16e WiMAX (31:15, 10ms, 10MHz, 64QAM, PUSC, 15 symbols)	Х	4.22	67.24	18.89	6.02	35.0	± 9.6 %
		Υ	3.80	67.97	17.01		35.0	
		Z	4.24	67.52	19.03		35.0	
10306- AAA	IEEE 802.16e WiMAX (29:18, 10ms, 10MHz, 64QAM, PUSC, 18 symbols)	X	4.53	66.32	18.64	6.02	35.0	± 9.6 %
<del></del>		Y	4.12	67.69	17.81		35.0	
40007	15-55 000 40 NOTHEN (00 40 40	Z	4.53	66.50	18.76		35.0	
10307- AAA	IEEE 802.16e WIMAX (29:18, 10ms, 10MHz, QPSK, PUSC, 18 symbols)	X	4.42	66.39	18.56	6.02	35.0	± 9.6 %
		Y	4.01	67.62	17.64		35.0	
10308-	IEEE 902 160 MIMAY (20:40, 40	Z	4.42	66.59	18.68	600	35.0	1000
AAA	IEEE 802.16e WiMAX (29:18, 10ms, 10MHz, 16QAM, PUSC)	X	4.40	66.60 68.08	18.70	6.02	35.0	± 9.6 %
<del></del> -			4.05		17.93		35.0	
10309-	IEEE 802.16e WIMAX (29:18, 10ms,	Z	4.40	66.81	18.83	0.00	35.0	
AAA	10MHz, 16QAM, AMC 2x3, 18 symbols)		4.57	66.46	18.76	6.02	35.0	± 9.6 %
		Y	4.15	67.86	18.00		35.0	
10310- AAA	IEEE 802.16e WIMAX (29:18, 10ms, 10MHz, QPSK, AMC 2x3, 18 symbols)	Z X	4.57 4.48	66.64 66.38	18.88 18.62	6.02	35.0 35.0	± 9.6 %
/7/7/1	TOWITZ, QESK, AWO 2X3, To symbols)	Υ	4.11	67.92	17.93		35.0	
		Z	4.48	66.57	18.74		35.0	
10311- AAC	LTE-FDD (SC-FDMA, 100% RB, 15 MHz, QPSK)	X	2.77	67,40	15.33	0.00	150.0	± 9.6 %
	7717-121	Y	2.94	71.44	17.85		150.0	
		Z	2.83	67.92	15.69		150.0	
10313- AAA	iDEN 1:3	X	2.63	70.72	15.17	6.99	70.0	± 9.6 %
		Y	4.78	79.70	18.53		70.0	
		Z	2.45	70.15	14.87		70.0	
10314- AAA	iDEN 1:6	Х	4.23	78.95	21.28	10.00	30.0	± 9.6 %
		Y	21.13	105.84	29.54		30.0	
		Z	4.50	79.98	21.54		30.0	
10315- AAB	IEEE 802.11b WiFi 2.4 GHz (DSSS, 1 Mbps, 96pc duty cycle)	Х	0.98	62.52	14.02	0.17	150.0	± 9.6 %
		Y	1.09	67.04	17.16		150.0	
		Z	0.97	62.89	14.44		150.0	
10316- AAB	IEEE 802.11g WiFi 2.4 GHz (ERP- OFDM, 6 Mbps, 96pc duty cycle)	X	4.40	66.34	15.98	0.17	150.0	± 9.6 %
		Y	4.07	67.64	16.55		150.0	
40047	LEEF 000 44- WELF OLL (CERTS)	Z	4.39	66.42	16.11	0.17	150.0	
10317- AAC	IEEE 802.11a WiFi 5 GHz (OFDM, 6 Mbps, 96pc duty cycle)	X	4.40	66.34	15.98	0.17	150.0	± 9.6 %
		Y	4.07	67.64	16.55		150.0	
10400- AAD	IEEE 802.11ac WiFi (20MHz, 64-QAM,	Z X	4.39 4.48	66.42 66.62	16.11 15.95	0.00	150.0 150.0	± 9.6 %
MU	99pc duty cycle)	Y	4.04	67.65	16.49		150.0	
		Z	4.04	66.71	16.49	<del>                                     </del>	150.0	
10401-	IEEE 802.11ac WiFi (40MHz, 64-QAM,	X	5.21	66.82	16.17	0.00	150.0	± 9.6 %
				1	1			
AAD	99pc duty cycle)	Υ	4.85	67.54	16.72		150.0	

10402- AAD	IEEE 802.11ac WiFi (80MHz, 64-QAM,	Х	5.47	67.11	16.20	0.00	150.0	± 9.6 %
AAD	99pc duty cycle)	Υ	5.17	67.70	40.77		450.0	
		Z		67.73	16.77		150.0	
10403- AAB	CDMA2000 (1xEV-DO, Rev. 0)	X	5.47 0.93	67.15 64.00	16.32 10.40	0.00	150.0 115.0	± 9.6 %
		Υ	0.33	60.00	4.23		115.0	······································
		Z	0.92	64.13	10.27		115.0	
10404- AAB	CDMA2000 (1xEV-DO, Rev. A)	X	0.93	64.00	10,40	0.00	115.0	± 9.6 %
		Α	0.33	60.00	4.23		115.0	
		Z	0.92	64.13	10.27		115.0	
10406- AAB	CDMA2000, RC3, SO32, SCH0, Full Rate	X	16.67	98.68	24.47	0.00	100.0	± 9.6 %
		Y	7.21	81.11	14.31		100.0	
		Z	37.53	107.95	26.47		100.0	
10410- AAD	LTE-TDD (SC-FDMA, 1 RB, 10 MHz, QPSK, UL Subframe=2,3,4,7,8,9, Subframe Conf=4)	X	24.48	107.00	27.24	3,23	80.0	± 9.6 %
		Υ	15.52	100.17	23.54		80.0	
		Z	35.49	111.31	27.96		80.0	
10415- AAA	IEEE 802.11b WiFi 2.4 GHz (DSSS, 1 Mbps, 99pc duty cycle)	Х	0.93	61.94	13.54	0.00	150.0	± 9.6 %
		Υ	1.01	66.17	16.61		150.0	
		Z	0.92	62.29	13,95		150.0	
10416- AAA	IEEE 802.11g WiFi 2.4 GHz (ERP- OFDM, 6 Mbps, 99pc duty cycle)	X	4.35	66.34	15.91	0.00	150.0	± 9.6 %
		Υ	4.05	67.74	16.57		150.0	
		Z	4.35	66.43	16.05		150.0	
10417- AAB	IEEE 802.11a/h WiFi 5 GHz (OFDM, 6 Mbps, 99pc duty cycle)	X	4.35	66.34	15.91	0.00	150.0	± 9.6 %
		Υ	4.05	67.74	16.57	···	150.0	
10110		Z	4.35	66.43	16.05		150.0	
10418- AAA	IEEE 802.11g WiFi 2.4 GHz (DSSS- OFDM, 6 Mbps, 99pc duty cycle, Long preambule)	X	4.34	66.51	15.94	0.00	150.0	± 9.6 %
		Υ	4.03	68.00	16.69		150.0	
		Z	4.34	66.61	16.09		150.0	
10419- AAA	IEEE 802.11g WiFi 2.4 GHz (DSSS- OFDM, 6 Mbps, 99pc duty cycle, Short preambule)	X	4.36	66,46	15.94	0.00	150.0	± 9.6 %
		Υ	4.05	67.90	16.64		150.0	
		Z	4.36	66.55	16.08		150.0	
10422- AAB	IEEE 802.11n (HT Greenfield, 7.2 Mbps, BPSK)	Х	4,47	66.46	15.96	0.00	150.0	± 9.6 %
		Y	4.14	67.79	16.63		150.0	
40400		Z	4,47	66.54	16.10		150.0	
10423- AAB	IEEE 802.11n (HT Greenfield, 43.3 Mbps, 16-QAM)	X	4.61	66.73	16.06	0.00	150.0	± 9.6 %
***		Y	4.22	68.01	16.69		150.0	
40404	IEEE 000 14 /UEC	Z	4.61	66.82	16.20		150.0	
10424- AAB	IEEE 802.11n (HT Greenfield, 72.2 Mbps, 64-QAM)	X	4.54	66.68	16.03	0.00	150.0	± 9.6 %
		Y	4.16	67.92	16.66		150.0	
10425- AAB	IEEE 802.11n (HT Greenfield, 15 Mbps, BPSK)	Z X	4.53 5.17	66.77 66.99	16.18 16.27	0.00	150.0 150.0	± 9.6 %
	2. 0.0	Y	4.80	67.69	16.83		4500	
		Z	5.17	67.08	16.83		150.0	
10426-	IEEE 802.11n (HT Greenfield, 90 Mbps,	X	5.17	67.08	16.41	0.00	150.0	1000
AAB	16-QAM)					0,00	150.0	± 9.6 %
		Y	4.84	67.85	16.90		150.0	
		Z	5.20	67.19	16.47	L	150.0	

10427- AAB	IEEE 802.11n (HT Greenfield, 150 Mbps, 64-QAM)	Х	5.17	66.95	16.24	0.00	150.0	± 9.6 %
····		Y	4.81	67.67	16.81		150.0	
		Ż	5.17	67.02	16.38		150.0	
10430- AAB	LTE-FDD (OFDMA, 5 MHz, E-TM 3.1)	X	4.04	70.70	17.69	0.00	150.0	± 9.6 %
		Υ	5.18	78.06	19.24		150.0	
		Z	4,12	71.34	18.06		150.0	
10431- AAB	LTE-FDD (OFDMA, 10 MHz, E-TM 3.1)	X	3.97	66.79	15.75	0.00	150.0	± 9.6 %
		Υ	3.59	68.58	16.14		150.0	
		Z	3.97	66,94	15.91		150.0	
10432- AAB	LTE-FDD (OFDMA, 15 MHz, E-TM 3.1)	X	4.30	66.71	15.93	0.00	150.0	± 9.6 %
		Υ	3.93	68.25	16.56		150.0	
		Z	4.29	66.83	16.08		150.0	
10433- AAB	LTE-FDD (OFDMA, 20 MHz, E-TM 3.1)	X	4.56	66.71	16.05	0.00	150.0	± 9.6 %
		Υ	4.18	67.98	16.70		150.0	
40/0/		Z	4.55	66.80	16.19		150.0	
10434- AAA	W-CDMA (BS Test Model 1, 64 DPCH)	X	4.08	71.35	17.45	0.00	150.0	± 9.6 %
		Υ	4.19	74.65	16.76		150.0	
40.45-		Z	4.19	72.07	17.82		150.0	***************************************
10435- AAC	LTE-TDD (SC-FDMA, 1 RB, 20 MHz, QPSK, UL Subframe=2,3,4,7,8,9)	X	22.01	105.36	26.76	3.23	80.0	± 9.6 %
·		Υ	12.26	97.11	22.67		80.0	
		Z	30.46	109.05	27.35		80.0	
10447- AAB	LTE-FDD (OFDMA, 5 MHz, E-TM 3.1, Clipping 44%)	X	3.20	66.45	14.65	0.00	150.0	± 9.6 %
		Υ	2.49	66.31	12.90		150.0	
		Ζ	3.20	66.65	14.79		150.0	
10448- AAB	LTE-FDD (OFDMA, 10 MHz, E-TM 3.1, Clippin 44%)	Х	3.83	66.57	15.61	0.00	150.0	± 9.6 %
		Υ	3.50	68.44	16.07		150.0	
		Ζ	3.83	66.72	15.77		150.0	
10449- AAB	LTE-FDD (OFDMA, 15 MHz, E-TM 3.1, Cliping 44%)	Х	4.13	66.53	15.82	0.00	150.0	± 9.6 %
		Υ	3.82	68.12	16.50		150.0	
		Z	4.12	66.65	15.98		150.0	
10450- AAB	LTE-FDD (OFDMA, 20 MHz, E-TM 3.1, Clipping 44%)	X	4.34	66.47	15.89	0.00	150.0	± 9.6 %
		Υ	4.03	67.78	16.58		150.0	
		Z	4.33	66.57	16.04		150.0	
10451- AAA	W-CDMA (BS Test Model 1, 64 DPCH, Clipping 44%)	X	3.02	66.30	14.00	0.00	150.0	± 9.6 %
		Υ	1.96	63.95	10.66		150.0	
		Z	3.02	66.48	14.10		150.0	
10456- AAB	IEEE 802.11ac WiFi (160MHz, 64-QAM, 99pc duty cycle)	X	6.11	67.70	16.53	0.00	150.0	± 9.6 %
	· · · · · · · · · · · · · · · · · · ·	Y	6.19	69.21	17.55		150.0	
		Z	6.14	67.81	16.68		150.0	
10457- AAA	UMTS-FDD (DC-HSDPA)	X	3,68	65,04	15.61	0.00	150.0	± 9.6 %
	-	Y	3.54	66.84	16.42		150.0	
40.1=1		Z	3.67	65.12	15.76		150.0	
10458- AAA	CDMA2000 (1xEV-DO, Rev. B, 2 carriers)	X	3.62	70.05	16.39	0.00	150.0	± 9.6 %
		Y	1.73	62.72	9.51		150.0	
45.4		Z	3.68	70.56	16.64		150.0	
10459- AAA	CDMA2000 (1xEV-DO, Rev. B, 3 carriers)	X	4.87	68.53	17.80	0.00	150.0	± 9.6 %
		Y	3.66	66.63	14.39		150.0	
		Z	4.93	68.95	18.05		150.0	I

10460-	UMTS-FDD (WCDMA, AMR)	Х	0.72	64.98	13.65	0.00	150.0	± 9.6 %
AAA		\ \ \ \ \ \ \ \ \ \ \ \ \ \ \ \ \ \ \	0.00	400 57	00.00		4500	1
		Z	8.89 0.75	109.57	29.93		150.0	
10461- AAA	LTE-TDD (SC-FDMA, 1 RB, 1.4 MHz, QPSK, UL Subframe=2,3,4,7,8,9)	X	13.94	66.41 101.67	14.51 26.79	3.29	150.0 80.0	± 9.6 %
		Y	100.00	127.12	30.86		80.0	
		Z	40.31	115.94	29.98		80.0	
10462- AAA	LTE-TDD (SC-FDMA, 1 RB, 1.4 MHz, 16-QAM, UL Subframe=2,3,4,7,8,9)	Х	1.11	63.17	10.06	3.23	80.0	± 9.6 %
		Υ	0.26	55.58	3.51		80.0	
		Z	0.94	61.56	9.02		80.0	
10463- AAA	LTE-TDD (SC-FDMA, 1 RB, 1.4 MHz, 64-QAM, UL Subframe=2,3,4,7,8,9)	X	0.81	60,00	7.90	3.23	80.0	± 9.6 %
		Y	1.89	63.59	6.01		80.0	
40404	LITE TOD (OO EDMA A DD O MIL)	Z	0.81	60.00	7.64		80.0	
10464- AAA	LTE-TDD (SC-FDMA, 1 RB, 3 MHz, QPSK, UL Subframe=2,3,4,7,8,9)	X	10.27	95.95	24.48	3.23	80.0	± 9.6 %
		Y	10.37	95.51	22,29		80.0	
10465-	LITE TOD (CO COMA 4 DD OME 40	Z	21.85	105.27	26.52	0.00	80.0	
AAA	LTE-TDD (SC-FDMA, 1 RB, 3 MHz, 16- QAM, UL Subframe=2,3,4,7,8,9)	X	1.01	62.26	9.56	3.23	80.0	± 9.6 %
		Y	0.26	55.51	3.41		80.0	
10466-	LTE-TDD (SC-FDMA, 1 RB, 3 MHz, 64-	Z	0.88	60.92	8.64		80.0	
AAA	QAM, UL Subframe=2,3,4,7,8,9)	X	0.81	60.00	7.85	3.23	80.0	± 9.6 %
		Y	2.94	64.67	6.15		80.0	
10467- AAC	LTE-TDD (SC-FDMA, 1 RB, 5 MHz, QPSK, UL Subframe=2,3,4,7,8,9)	Z X	0.81 12.26	60.00 98.51	7.59 25.22	3.23	80.0 80.0	± 9.6 %
7010	Gr Srt, OE Oubhanie-2,3,4,7,0,9)	Y	17.71	102.01	24.01	<b></b>	80.0	
		Z	30.02	102.65	27.64		80.0	
10468- AAC	LTE-TDD (SC-FDMA, 1 RB, 5 MHz, 16- QAM, UL Subframe=2,3,4,7,8,9)	X	1.04	62.52	9.70	3.23	80.0	± 9.6 %
		Y	0.26	55.56	3.48		80.0	
		Z	0.90	61.11	8.75		80.0	
10469- AAC	LTE-TDD (SC-FDMA, 1 RB, 5 MHz, 64- QAM, UL Subframe=2,3,4,7,8,9)	Х	0.81	60.00	7.85	3.23	80.0	± 9.6 %
		Υ	0.90	60.91	5.15		80.0	
		Z	0.81	60.00	7.59		80.0	
10470- AAC	LTE-TDD (SC-FDMA, 1 RB, 10 MHz, QPSK, UL Subframe=2,3,4,7,8,9)	Х	12.39	98.68	25.27	3.23	80.0	± 9.6 %
		Υ	18.66	102.62	24.14		80.0	
		Z	30.74	109.98	27.71		80.0	
10471- AAC	LTE-TDD (SC-FDMA, 1 RB, 10 MHz, 16-QAM, UL Subframe=2,3,4,7,8,9)	X	1.03	62.46	9.66	3.23	0.08	± 9.6 %
		Y	0.26	55.54	3.46		80.0	
10470	LITE TOD (CO FOMA 4 FOR 10 MILE)	Z	0.89	61.06	8.72		80.0	
10472- AAC	LTE-TDD (SC-FDMA, 1 RB, 10 MHz, 64- QAM, UL Subframe=2,3,4,7,8,9)	Х	0.81	60.00	7.83	3.23	80.0	± 9.6 %
		Y	1.83	63.55	6.01		80.0	
10473-	LITE TOD (SO COMA 4 DD 45 M)	Z	0.81	60.00	7.57		80.0	
AAC	LTE-TDD (SC-FDMA, 1 RB, 15 MHz, QPSK, UL Subframe=2,3,4,7,8,9)	X	12.30	98.56	25.23	3.23	80.0	±9.6%
		Y	17.97	102.17	24.03		80.0	
10474	LITE TOD (CC CDMA 4 DD 45 ML 45	Z	30.28	109.75	27.65		80.0	
10474- AAC	LTE-TDD (SC-FDMA, 1 RB, 15 MHz, 16-QAM, UL Subframe=2,3,4,7,8,9)	X	1.02	62.43	9.65	3.23	80.0	± 9.6 %
···		Y	0.26	55.54	3.45		80.0	
10475-	LTE TOD (SC EDMA 4 DD 45 ML) O4	Z	0.89	61.04	8.70		80.0	
AAC	LTE-TDD (SC-FDMA, 1 RB, 15 MHz, 64- QAM, UL Subframe=2,3,4,7,8,9)	X	0.81	60.00	7.83	3.23	80.0	± 9.6 %
		Y	3.14	65.15	6.35		80.0	
·		Z	0.81	60.00	7.57		80.0	

10477- AAC	LTE-TDD (SC-FDMA, 1 RB, 20 MHz, 16-	Х	1.00	62.22	9.52	3.23	80.0	± 9.6 %
7770	QAM, UL Subframe=2,3,4,7,8,9)	Y	0.26	55.50	3.40		90.0	
···		Z	0.26	60.88	8.60		80.0	
10478- AAC	LTE-TDD (SC-FDMA, 1 RB, 20 MHz, 64- QAM, UL Subframe=2,3,4,7,8,9)	X	0.81	60.00	7.82	3.23	80.0 80.0	± 9.6 %
		Υ	3.81	65.69	6.44		80.0	
		Z	0.81	60.00	7.56		80.0	
10479- AAA	LTE-TDD (SC-FDMA, 50% RB, 1.4 MHz, QPSK, UL Subframe=2,3,4,7,8,9)	X	6.59	85.50	22.56	3.23	80,0	± 9.6 %
		Υ	100.00	124.45	30.64		80.0	
		Z	8.59	89.42	23.62		80.0	
10480- AAA	LTE-TDD (SC-FDMA, 50% RB, 1.4 MHz, 16-QAM, UL Subframe=2,3,4,7,8,9)	Х	4,79	76.18	17.27	3.23	80.0	± 9.6 %
		Y	0.79	60.53	7.96		80.0	
10481-	LTE-TDD (SC-FDMA, 50% RB, 1.4 MHz,	Z	4.72	75.80	16.90	0.00	80.0	
AAA	64-QAM, UL Subframe=2,3,4,7,8,9)	X	3.50	71.72	15.20	3.23	80.0	± 9.6 %
		Y 7	0.75	60.00	7.10	1	80.0	
10482-	LTE-TDD (SC-FDMA, 50% RB, 3 MHz,	Z X	3.26 1.78	70.74 66.01	14.59 13.40	2.23	80.0 80.0	± 9.6 %
10482- AAA	QPSK, UL Subframe=2,3,4,7,8,9)	^ Y	0.80	60.00	6.87	۷،۷۵	80.0	19.0 %
		Z	1.80	66.49	13.54		80.0	
10483- AAA	LTE-TDD (SC-FDMA, 50% RB, 3 MHz, 16-QAM, UL Subframe=2,3,4,7,8,9)	X	2.59	67.30	13.51	2.23	80.0	± 9.6 %
.,,,,,	33,77,7-7-7	Y	1.09	60.00	5.52		80.0	
		Z	2.37	66.27	12.85		80.0	
10484- AAA	LTE-TDD (SC-FDMA, 50% RB, 3 MHz, 64-QAM, UL Subframe=2,3,4,7,8,9)	Х	2.46	66.44	13.12	2.23	0.08	± 9.6 %
		Υ	1.12	60,00	5.52		80.0	
		Z	2.26	65.46	12.48		80.0	
10485- AAC	LTE-TDD (SC-FDMA, 50% RB, 5 MHz, QPSK, UL Subframe=2,3,4,7,8,9)	Х	2,31	69.06	16.01	2.23	80.0	± 9.6 %
***************************************		Y	2.52	71.75	14.63		80.0	
40400	LIE TOD (OO FDMA CON DD CAM)	Z	2.43	70.26	16.55	0.00	80.0	
10486- AAC	LTE-TDD (SC-FDMA, 50% RB, 5 MHz, 16-QAM, UL Subframe=2,3,4,7,8,9)	Х	2.35	65.93	13.92	2.23	80.0	± 9.6 %
		Y	1.10	60.00	7.99		80.0	
10487- AAC	LTE-TDD (SC-FDMA, 50% RB, 5 MHz, 64-QAM, UL Subframe=2,3,4,7,8,9)	X	2.35 2.36	66.25 65.64	14.03 13.75	2.23	80.0 80.0	± 9.6 %
***************************************		Y	1.13	60.00	7.94		80.0	
		Z	2.36	65.89	13.84	ĺ.	80.0	
10488- AAC	LTE-TDD (SC-FDMA, 50% RB, 10 MHz, QPSK, UL Subframe=2,3,4,7,8,9)	X	2.76	69.44	17.18	2.23	80.0	± 9.6 %
		Υ	4.34	80.02	20.91		80.0	
		Z	2.84	70.33	17.68		80.0	
10489- AAC	LTE-TDD (SC-FDMA, 50% RB, 10 MHz, 16-QAM, UL Subframe=2,3,4,7,8,9)	×	2.91	67.08	16.06	2.23	0.08	± 9.6 %
		Y	3.28	71.79	16.98		80.0	
10400	LITE TOD (SO FDMA FOR TO ACK!!!	Z	2.93	67.51	16.34	0.00	80.0	1000
10490- AAC	LTE-TDD (SC-FDMA, 50% RB, 10 MHz, 64-QAM, UL Subframe=2,3,4,7,8,9)	X	3.00	67.01	16.04	2.23	80.0	± 9.6 %
		Z	3.19 3.01	70.91 67.40	16.56 16.29	1	80.0 80.0	
10491- AAC	LTE-TDD (SC-FDMA, 50% RB, 15 MHz, QPSK, UL Subframe=2,3,4,7,8,9)	X	3.11	68.64	17.05	2.23	80.0	± 9.6 %
	and and an annual minimum mini	Υ	3.62	74.69	19.64		80.0	
		Z	3.15	69.19	17.41		80.0	
10492- AAC	LTE-TDD (SC-FDMA, 50% RB, 15 MHz, 16-QAM, UL Subframe=2,3,4,7,8,9)	X	3.31	66.73	16.33	2.23	80.0	± 9.6 %
	-,-,-,-,-,-,-,-,-,-,-,-,-,-,-,-,-,-,-,-,	Υ	3.42	70.36	17.49	<b> </b>	80.0	
		Z	3.30	66.98	16.55		80.0	

10493-	LTE-TDD (SC-FDMA, 50% RB, 15 MHz,	Х	3.37	66.65	16.30	2.23	80.0	± 9.6 %
AAC	64-QAM, UL Subframe=2,3,4,7,8,9)							
***		Υ	3.42	69.99	17.28		80.0	
		Z	3.37	66.89	16.51		80.0	
10494- AAC	LTE-TDD (SC-FDMA, 50% RB, 20 MHz, QPSK, UL Subframe=2,3,4,7,8,9)	Х	3.29	69.76	17.41	2.23	80.0	±9.6 %
		Υ	3.96	76.26	20.40		80.0	
		Z	3.36	70.43	17.82		80.0	
10495- AAC	LTE-TDD (SC-FDMA, 50% RB, 20 MHz, 16-QAM, UL Subframe=2,3,4,7,8,9)	X	3.32	66.99	16.51	2.23	80.0	± 9.6 %
		Υ	3.45	70.58	17.96		80.0	
		Z	3.32	67.26	16.75		80.0	
10496- AAC	LTE-TDD (SC-FDMA, 50% RB, 20 MHz, 64-QAM, UL Subframe=2,3,4,7,8,9)	X	3.41	66.83	16.48	2.23	80.0	± 9.6 %
		Y	3.49	70.20	17.79		80.0	
		Z	3.41	67.07	16.70		80.0	
10497- AAA	LTE-TDD (SC-FDMA, 100% RB, 1.4 MHz, QPSK, UL Subframe=2,3,4,7,8,9)	X	1.18	61.39	9.87	2.23	80.0	± 9.6 %
		Υ	0.42	53.98	1.19		80.0	
		Z	1.11	61.01	9.51		80.0	
10498- AAA	LTE-TDD (SC-FDMA, 100% RB, 1.4 MHz, 16-QAM, UL Subframe=2,3,4,7,8,9)	Х	1.22	60.00	7.98	2.23	80.0	± 9.6 %
		Y	99.99	258.49	1.69		80.0	
		Z	1.20	60.00	7.80		80.0	
10499- AAA	LTE-TDD (SC-FDMA, 100% RB, 1.4 MHz, 64-QAM, UL Subframe=2,3,4,7,8,9)	Х	1.24	60.00	7.83	2.23	80.0	±9.6%
		Υ	99.95	273.67	5.17		80.0	
		Z	1.21	60.00	7.64		80.0	
10500- AAA	LTE-TDD (SC-FDMA, 100% RB, 3 MHz, QPSK, UL Subframe=2,3,4,7,8,9)	Х	2.48	69.15	16.47	2.23	80.0	± 9.6 %
		Y	4.15	78.35	18.23		80.0	
		Z	2.59	70.22	16.99		80.0	
10501- AAA	LTE-TDD (SC-FDMA, 100% RB, 3 MHz, 16-QAM, UL Subframe=2,3,4,7,8,9)	X	2.62	66.65	14.86	2,23	80.0	±9.6%
		Υ	1.65	63.40	10.90		80.0	
		Z	2.64	67.08	15.07		80.0	
10502- AAA	LTE-TDD (SC-FDMA, 100% RB, 3 MHz, 64-QAM, UL Subframe=2,3,4,7,8,9)	X	2.66	66.53	14.74	2.23	80.0	± 9.6 %
		Υ	1.59	62.74	10.46		80.0	
		Z	2.68	66.92	14.92		80.0	Ì
10503- AAC	LTE-TDD (SC-FDMA, 100% RB, 5 MHz, QPSK, UL Subframe=2,3,4,7,8,9)	X	2.73	69.26	17.09	2.23	80.0	±9.6%
		Υ	4.21	79.52	20.70		80.0	
		Z	2.81	70.13	17.57		80.0	
10504- AAC	LTE-TDD (SC-FDMA, 100% RB, 5 MHz, 16-QAM, UL Subframe=2,3,4,7,8,9)	X	2.89	66.99	16.00	2,23	80.0	± 9.6 %
		Y	3.22	71.53	16.84		80.0	
		Z	2.91	67.41	16.27		80.0	
10505- AAC	LTE-TDD (SC-FDMA, 100% RB, 5 MHz, 64-QAM, UL Subframe=2,3,4,7,8,9)	Х	2.98	66.92	15.98	2.23	80.0	± 9.6 %
		Υ	3.15	70.69	16.45		80.0	l
		Ζ	3.00	67.30	16.23		80.0	
10506- AAC	LTE-TDD (SC-FDMA, 100% RB, 10 MHz, QPSK, UL Subframe=2,3,4,7,8,9)	X	3.27	69.63	17.34	2.23	80.0	± 9.6 %
		Υ	3.91	76.02	20.28		80.0	
		Ζ	3.33	70.28	17.74		80.0	
10507- AAC	LTE-TDD (SC-FDMA, 100% RB, 10 MHz, 16-QAM, UL	Х	3.31	66.93	16.47	2.23	80.0	± 9.6 %
7,70								
	Subframe=2,3,4,7,8,9)	Y	3.43	70.48	17.90		80.0	

10508- AAC	LTE-TDD (SC-FDMA, 100% RB, 10 MHz, 64-QAM, UL Subframe=2,3,4,7,8,9)	X	3.40	66.77	16.43	2.23	80.0	± 9.6 %
		Υ	3.47	70.07	17.72		80.0	
		Z	3.40	67.00	16.65		80.0	
10509- AAC	LTE-TDD (SC-FDMA, 100% RB, 15 MHz, QPSK, UL Subframe=2,3,4,7,8,9)	Х	3.71	68.99	17.10	2.23	80.0	± 9.6 %
······································		Υ	3.93	72.91	19.23		80.0	
40540		Z	3.74	69.39	17.40		80.0	
10510- AAC	LTE-TDD (SC-FDMA, 100% RB, 15 MHz, 16-QAM, UL Subframe=2,3,4,7,8,9)	X	3.81	66.87	16.61	2.23	80.0	± 9.6 %
		Y	3.70	69.03	17.73		80.0	
40544	LITE TOO YOU FRAME AREA	Z	3.80	67.02	16.79		80.0	
10511- AAC	LTE-TDD (SC-FDMA, 100% RB, 15 MHz, 64-QAM, UL Subframe=2,3,4,7,8,9)	X	3.88	66.72	16.58	2.23	80.0	±9.6 %
		Y	3.77	68.83	17.64		80.0	
100		Z	3.87	66.85	16.75		80.0	
10512- AAC	LTE-TDD (SC-FDMA, 100% RB, 20 MHz, QPSK, UL Subframe=2,3,4,7,8,9)	X	3.76	70.05	17.41	2.23	80.0	± 9.6 %
		Y	4.13	74.35	19.72		80.0	
40540		Z	3.82	70.57	17.75		80.0	
10513- AAC	LTE-TDD (SC-FDMA, 100% RB, 20 MHz, 16-QAM, UL Subframe=2,3,4,7,8,9)	×	3.69	66.99	16.66	2.23	80.0	± 9.6 %
****		Υ	3.62	69.07	17.83		80.0	
40544	1.75 700 /00 501	Z	3.68	67.16	16.86		80.0	
10514- AAC	LTE-TDD (SC-FDMA, 100% RB, 20 MHz, 64-QAM, UL Subframe=2,3,4,7,8,9)	X	3.74	66.70	16.58	2.23	80.0	± 9.6 %
,,,,		Υ	3.66	68.68	17.67		80.0	
		Ζ	3.72	66.84	16.77		80.0	
10515- AAA	IEEE 802.11b WiFi 2.4 GHz (DSSS, 2 Mbps, 99pc duty cycle)	×	0.89	62.04	13.53	0.00	150.0	± 9.6 %
		Y	0.99	66.72	16.88		150.0	
10516- AAA	IEEE 802.11b WiFi 2.4 GHz (DSSS, 5.5 Mbps, 99pc duty cycle)	Z X	0.88 0.42	62.43 65.22	13.97 13.44	0.00	150.0 150.0	± 9.6 %
^^^	Midps, 99pc duty cycle)	Y	100.00	470.44	46.50		450.0	
		Z	0.47	170.44 67.93	14.90		150.0 150.0	
10517-	IEEE 802.11b WiFi 2.4 GHz (DSSS, 11	X	0.71	63.10	13.56	0.00	150.0	± 9.6 %
AAA	Mbps, 99pc duty cycle)	Y	0.99	72.70	19.61		150.0	
		Z	0.71	63.90	14.21		150.0	
10518- AAB	IEEE 802.11a/h WiFi 5 GHz (OFDM, 9 Mbps, 99pc duty cycle)	X	4.34	66.42	15.89	0.00	150.0	± 9.6 %
		Υ	4.04	67.95	16.62		150.0	
		Z	4.34	66.52	16.03		150.0	
10519- AAB	IEEE 802.11a/h WiFi 5 GHz (OFDM, 12 Mbps, 99pc duty cycle)	Х	4.50	66.62	16.00	0.00	150.0	± 9.6 %
		Y	4.14	68.05	16.67		150.0	
10800	Immer occ 44 # 1445	Z	4.49	66.71	16.14		150.0	
10520- AAB	IEEE 802.11a/h WiFi 5 GHz (OFDM, 18 Mbps, 99pc duty cycle)	X	4.35	66.54	15.90	0.00	150.0	± 9.6 %
		Z	4.01	67.95	16.60		150.0	
10521- AAB	IEEE 802.11a/h WiFi 5 GHz (OFDM, 24 Mbps, 99pc duty cycle)	X	4.35 4.29	66.64 66.51	16.05 15.88	0.00	150.0 150.0	± 9.6 %
		Y	3.94	67.81	16.52		150.0	
		Z	4.28	66.61	16.02		150.0	
10522- AAB	IEEE 802.11a/h WiFl 5 GHz (OFDM, 36 Mbps, 99pc duty cycle)	Х	4.34	66.65	15,98	0.00	150.0	± 9.6 %
		Υ	3,95	67.80	16.52		150.0	
		Z	4.34	66.75	16.13		150.0	

	***************************************							
10523- AAB	IEEE 802.11a/h WiFi 5 GHz (OFDM, 48 Mbps, 99pc duty cycle)	X	4.25	66.56	15.85	0.00	150.0	± 9.6 %
		Y	3.96	68.17	16.68		150.0	
		Z	4.25	66.67	16.01		150.0	
10524- AAB	IEEE 802.11a/h WiFi 5 GHz (OFDM, 54 Mbps, 99pc duty cycle)	X	4.29	66.57	15.95	0.00	150.0	± 9.6 %
		Y	3.92	67.94	16.65		150.0	
		Z	4.28	66.68	16.11		150.0	
10525- AAB	IEEE 802.11ac WiFi (20MHz, MCS0, 99pc duty cycle)	X	4.30	65.65	15.56	0.00	150.0	± 9.6 %
		Υ	4.04	67.23	16.37		150.0	
		Z	4.30	65.76	15.72		150.0	
10526- AAB	IEEE 802.11ac WiFi (20MHz, MCS1, 99pc duty cycle)	Х	4.44	65.96	15.69	0.00	150.0	± 9.6 %
		Y	4.10	67.36	16.43		150.0	
		Z	4.44	66.06	15.84		150.0	
10527- AAB	IEEE 802.11ac WiFi (20MHz, MCS2, 99pc duty cycle)	Х	4.36	65.91	15.62	0,00	150.0	± 9.6 %
		Υ	4.06	67.43	16.42		150.0	
		Z	4.36	66.02	15.78		150.0	
10528- AAB	IEEE 802.11ac WiFi (20MHz, MCS3, 99pc duty cycle)	Х	4.38	65.93	15.65	0.00	150.0	± 9.6 %
		Υ	4.05	67.35	16.40		150.0	
		Z	4.38	66.04	15.81		150.0	
10529- AAB	IEEE 802.11ac WiFi (20MHz, MCS4, 99pc duty cycle)	Х	4.38	65.93	15.65	0.00	150.0	± 9.6 %
		Υ	4.05	67.35	16.40		150.0	
		Z	4.38	66.04	15.81		150.0	
10531- AAB	IEEE 802.11ac WiFi (20MHz, MCS6, 99pc duty cycle)	Х	4.35	65.97	15.64	0.00	150.0	± 9.6 %
		Υ	4.01	67.35	16.37		150.0	
		Z	4.35	66.08	15.79		150.0	
10532- AAB	IEEE 802.11ac WiFi (20MHz, MCS7, 99pc duty cycle)	Х	4.23	65.82	15.56	0.00	150.0	± 9.6 %
		Υ	3.93	67.27	16.33		150.0	
		Z	4.23	65.93	15.72		150.0	
10533- AAB	IEEE 802.11ac WiFi (20MHz, MCS8, 99pc duty cycle)	X	4.39	65.99	15.65	0.00	150.0	± 9.6 %
		Υ	4.07	67.57	16.46		150.0	
		Z	4.39	66.11	15.81		150.0	
10534- AAB	IEEE 802.11ac WiFi (40MHz, MCS0, 99pc duty cycle)	Х	4.94	66.05	15.78	0.00	150.0	± 9.6 %
		Υ	4.64	66.91	16.43		150.0	
		Z	4.95	66.13	15.92		150.0	
10535- AAB	IEEE 802.11ac WiFi (40MHz, MCS1, 99pc duty cycle)	Х	5.00	66.21	15.85	0.00	150.0	± 9.6 %
		Y	4.65	66.98	16.47		150.0	
		Z	5.00	66.29	16.00		150.0	
10536- AAB	IEEE 802.11ac WiFi (40MHz, MCS2, 99pc duty cycle)	Х	4.88	66.17	15.81	0.00	150.0	± 9.6 %
		Υ	4.56	66.99	16.45		150.0	
		Z	4.88	66.26	15.96		150.0	
10537- AAB	IEEE 802.11ac WiFi (40MHz, MCS3, 99pc duty cycle)	Х	4.93	66.14	15.80	0.00	150.0	± 9.6 %
		Υ	4.65	67.13	16.53		150.0	
		Z	4.94	66.23	15.95		150.0	
10538- AAB	IEEE 802.11ac WiFi (40MHz, MCS4, 99pc duty cycle)	X	5.01	66.14	15.84	0.00	150.0	± 9.6 %
		Υ	4.66	66.91	16.44		150.0	
		Z	5.02	66.22	15.99		150.0	
10540- AAB	IEEE 802.11ac WiFi (40MHz, MCS6, 99pc duty cycle)	Х	4.94	66.12	15.84	0.00	150.0	± 9.6 %
		Υ	4.60	66.83	16.43		150.0	
		Z	4,95	66.20	15.99	Ī .	150.0	

10541-	IEEE 802.11ac WiFi (40MHz, MCS7,	Х	4.92	66.01	15.78	0.00	150.0	± 9.6 %
AAB	99pc duty cycle)	$\bot$						
		Y	4.61	66.86	16.41		150.0	
10542-	IEEE 900 44 co MIE: /40MI I - MOOR	Z	4.92	66.07	15.91		150.0	
AAB	IEEE 802.11ac WiFi (40MHz, MCS8, 99pc duty cycle)	X	5.08	66.12	15.85	0.00	150.0	± 9.6 %
		Y	4.74	66.92	16.46		150.0	
40540	1555.000 (4)	Z	5.08	66.19	15.99		150.0	
10543- AAB	IEEE 802.11ac WiFi (40MHz, MCS9, 99pc duty cycle)	Х	5.14	66.15	15.90	0.00	150.0	± 9.6 %
		Y	4.79	66.97	16.52		150.0	
10544-	IEEE 900 44 to MSE: (00MI I - MOOO	Z	5.15	66.24	16.04		150.0	
AAB	IEEE 802.11ac WiFi (80MHz, MCS0, 99pc duty cycle)	X	5.28	66.17	15.79	0.00	150.0	± 9.6 %
		Y	5.02	66.72	16.34		150.0	
10545-	IEEE 802.11ac WiFi (80MHz, MCS1,	Z	5.29	66.22	15.92		150.0	
AAB	99pc duty cycle)	X	5.46	66.60	15.97	0.00	150.0	± 9.6 %
		Y	5.15	67.11	16.50		150.0	,,,,
10546-	IEEE 902 4400 MIE: (20MIE: MOCO	Z	5.48	66.70	16.12		150.0	
AAB	IEEE 802.11ac WiFi (80MHz, MCS2, 99pc duty cycle)	Х	5.32	66.30	15.83	0.00	150.0	± 9.6 %
		Y	5.04	66.80	16.35		150.0	
10547-	IEEE 902 44ee WIE! (90MI - MOCC	Z	5.32	66.36	15.96	0.55	150.0	
AAB	IEEE 802.11ac WiFi (80MHz, MCS3, 99pc duty cycle)	X	5.39	66.39	15.87	0.00	150.0	± 9.6 %
		Y	5.17	67.18	16.54		150.0	
10510	IFFE 000 dd - 18/Ff (0014) - 1400 d	Z	5.41	66.46	16.01	L	150.0	
10548- AAB	IEEE 802.11ac WiFi (80MHz, MCS4, 99pc duty cycle)	X	5.58	67.13	16.21	0.00	150.0	± 9.6 %
		Υ	5.08	67.06	16.46		150.0	
		Z	5.61	67.28	16.39		150.0	
10550- AAB	IEEE 802.11ac WiFi (80MHz, MCS6, 99pc duty cycle)	X	5.37	66.44	15.91	0.00	150.0	± 9.6 %
		Y	5.20	67.46	16.69		150.0	
***		Z	5.39	66.55	16.06		150.0	
10551- AAB	IEEE 802.11ac WiFi (80MHz, MCS7, 99pc duty cycle)	X	5.33	66.33	15.82	0.00	150.0	± 9.6 %
		Υ	5.00	66.73	16.30		150.0	
		Z	5.34	66.38	15.94		150.0	
10552- AAB	IEEE 802.11ac WiFi (80MHz, MCS8, 99pc duty cycle)	X	5.29	66.25	15.78	0.00	150.0	± 9.6 %
		Υ	5.03	66.95	16.40		150.0	
		Z	5.29	66.30	15.90		150.0	
10553- AAB	IEEE 802.11ac WiFi (80MHz, MCS9, 99pc duty cycle)	X	5.35	66.24	15.81	0.00	150.0	± 9.6 %
		Y	5.04	66.77	16.32		150.0	
1000	I NO DE LA COLLEGA DE LA COLLE	Z	5.35	66.28	15.93		150.0	
10554- AAC	IEEE 802.11ac WiFi (160MHz, MCS0, 99pc duty cycle)	×	5.70	66.53	15.89	0.00	150.0	± 9.6 %
		Y	5.48	66.93	16.36		150.0	
		Z	5.71	66.58	16.01	_	150.0	
10555- AAC	IEEE 802.11ac WiFi (160MHz, MCS1, 99pc duty cycle)	Х	5.81	66.79	16.00	0.00	150.0	± 9.6 %
		Υ	5.55	67.14	16.45		150.0	
		Z	5.82	66.86	16.13		150.0	
10556- AAC	IEEE 802.11ac WiFi (160MHz, MCS2, 99pc duty cycle)	X	5.84	66.87	16.04	0.00	150.0	± 9.6 %
		Υ	5.59	67.27	16.51		150.0	
		Z	5.85	66.94	16.17		150.0	
10557- AAC	IEEE 802.11ac WiFi (160MHz, MCS3, 99pc duty cycle)	×	5.79	66.74	15.99	0.00	150.0	± 9.6 %
		Y	5.53	67.10	16.44		150.0	
·····		Z	5.80	66.79	16.11		150.0	

10558- AAC	IEEE 802.11ac WiFi (160MHz, MCS4, 99pc duty cycle)	Х	5.83	66.87	16.07	0.00	150.0	± 9.6 %
	1 2 2 2 2 2 2 2 2 2 2 2 2 2 2 2 2 2 2 2	Y	5.48	66.99	16.40		150.0	
		Ż	5.83	66.91	16.19		150.0	
10560- AAC	IEEE 802.11ac WiFi (160MHz, MCS6, 99pc duty cycle)	X	5.83	66.75	16.05	0.00	150.0	± 9.6 %
		Υ	5.52	66.99	16.43		150.0	
		Z	5.84	66.79	16.17		150.0	
10561- AAC	IEEE 802.11ac WiFi (160MHz, MCS7, 99pc duty cycle)	X	5.76	66.74	16.07	0.00	150.0	± 9.6 %
		Υ	5.46	66.95	16.44		150.0	
		Z	5.77	66.80	16.20		150.0	
10562- AAC	IEEE 802.11ac WiFi (160MHz, MCS8, 99pc duty cycle)	Х	5.83	66.96	16.19	0.00	150.0	± 9.6 %
		Υ	5.52	67.16	16.55		150.0	
		Z	5.84	67.00	16.31		150.0	
10563- AAC	IEEE 802.11ac WiFi (160MHz, MCS9, 99pc duty cycle)	X	5.92	66.88	16.11	0.00	150.0	± 9.6 %
		Υ	5.81	67.79	16.83		150.0	
40504	IEEE 000 44 - WEE 0 4 OLL (DOOG	Z	5.94	66.97	16.26	0.10	150.0	
10564- AAA	IEEE 802.11g WiFi 2.4 GHz (DSSS- OFDM, 9 Mbps, 99pc duty cycle)	X	4.67	66,49	16.06	0.46	150.0	± 9.6 %
		Y	4.32	67.73	16.66		150.0	
40505	IEEE OOD 44 - WEEL O 4 OUT 10000	Z	4.66	66.56	16.18	0.40	150.0	1000
10565- AAA	IEEE 802.11g WiFi 2.4 GHz (DSSS- OFDM, 12 Mbps, 99pc duty cycle)	X	4.87	66.92	16.38	0.46	150.0	± 9.6 %
		Y	4.49	68.17	17.00		150.0	
10566- AAA	IEEE 802.11g WiFi 2.4 GHz (DSSS- OFDM, 18 Mbps, 99pc duty cycle)	X	4.86 4.71	67.00 66.74	16.52 16.18	0.46	150.0 150.0	± 9.6 %
<i>////</i>	OFDINI, 16 Mibps, 99pc duty cycle)	Y	4.33	67.89	16.77		150.0	
		Z	4.70	66.81	16.31		150.0	
10567- AAA	IEEE 802.11g WiFi 2.4 GHz (DSSS- OFDM, 24 Mbps, 99pc duty cycle)	X	4.74	67.14	16.55	0.46	150.0	± 9.6 %
, , , ,		Y	4.39	68.40	17.22		150.0	
		Ż	4.73	67.23	16.70		150.0	
10568- AAA	IEEE 802.11g WiFi 2.4 GHz (DSSS- OFDM, 36 Mbps, 99pc duty cycle)	X	4.61	66.49	15.93	0.46	150.0	± 9.6 %
		Υ	4.16	67.29	16.29		150.0	
		Z	4.60	66.56	16.05		150.0	
10569- AAA	IEEE 802.11g WiFi 2.4 GHz (DSSS- OFDM, 48 Mbps, 99pc duty cycle)	X	4.71	67.30	16.65	0.46	150.0	± 9.6 %
		Υ	4.41	68.83	17.49		150.0	
		Z	4.71	67.41	16.81		150.0	
10570- AAA	IEEE 802.11g WiFi 2.4 GHz (DSSS- OFDM, 54 Mbps, 99pc duty cycle)	Х	4.73	67.11	16.56	0.46	150.0	± 9.6 %
		Y	4.35	68.37	17.24		150.0	
40574		Z	4.72	67.21	16.71		150.0	
10571- AAA	IEEE 802.11b WiFi 2.4 GHz (DSSS, 1 Mbps, 90pc duty cycle)	X	1.04	62.89	14.28	0.46	130.0	± 9.6 %
		Y	1.15	67.27	17.22		130.0	ļ
40570	IEEE 000 441 WEE 0 4 OU / POOC 5	Z	1.02	63.22	14.67		130.0	L
10572- AAA	IEEE 802.11b WiFi 2.4 GHz (DSSS, 2 Mbps, 90pc duty cycle)	X	1.04	63.32	14.57	0.46	130.0	± 9.6 %
		Y	1.18	68.30	17.83		130.0	
10573-	IEEE 802.11b WiFi 2.4 GHz (DSSS, 5.5	Z X	1.03 0.83	63.72 71.63	15.00 16.92	0.46	130.0 130.0	± 9.6 %
AAA	Mbps, 90pc duty cycle)	1	400.00	400 ==	44.05	<del>                                     </del>	4000	
		Y Z	100.00	162.55	44.35		130.0	
10574-	IEEE 802.11b WiFi 2.4 GHz (DSSS, 11	X	1.07 1.02	76.86 67.14	19.24	0.46	130.0	1060/
AAA	Mbps, 90pc duty cycle)				16.57	0,46	130.0	± 9.6 %
		Y	1.91	82.76	24.56		130.0	
		Z	1.05	68.53	17.52	L	130.0	İ

10575-	IEEE 802.11g WiFi 2.4 GHz (DSSS-	Х	4.45	66.27	16.00	0.40	1 400 0	
AAA	OFDM, 6 Mbps, 90pc duty cycle)	^	4.40	00.27	16.09	0.46	130.0	± 9.6 %
		Y	4.10	67.49	16.61		130.0	
		Z	4.44	66.34	16.22		130.0	
10576- AAA	IEEE 802.11g WiFi 2.4 GHz (DSSS- OFDM, 9 Mbps, 90pc duty cycle)	X	4.47	66.45	16.16	0.46	130.0	± 9.6 %
		Υ	4.15	67.84	16.79		130.0	
10		Z	4.47	66.53	16.30		130.0	
10577- AAA	IEEE 802.11g WiFi 2.4 GHz (DSSS- OFDM, 12 Mbps, 90pc duty cycle)	Х	4.65	66.71	16.33	0.46	130.0	±9.6 %
		Y	4.27	68.02	16.91		130.0	
10578-	IEEE 802.11g WiFi 2.4 GHz (DSSS-	Z	4.64	66.79	16.46		130.0	
AAA	OFDM, 18 Mbps, 90pc duty cycle)	X	4.55	66.84	16.42	0.46	130.0	± 9.6 %
		Z	4.20	68.23	17.08		130.0	
10579-	IEEE 802.11g WiFi 2.4 GHz (DSSS-	X	4.54 4.31	66.94 66.05	16.56 15.67	0.46	130.0	1000
AAA	OFDM, 24 Mbps, 90pc duty cycle)	Y	3.90			0.46	130.0	± 9.6 %
		Z	4.30	66.98	16.06		130.0	
10580-	IEEE 802.11g WiFi 2.4 GHz (DSSS-	X	4.35	66.11 66.12	15.79 15.70	0.46	130.0 130.0	± 9.6 %
AAA	OFDM, 36 Mbps, 90pc duty cycle)	Y	3.88	66.84	15.70	0.46		± 9.6 %
		Z	4.34	66.18	15.83		130.0 130.0	
10581-	IEEE 802.11g WiFi 2.4 GHz (DSSS-	X	4.45	66.88	16.36	0.46	130.0	± 9.6 %
AAA	OFDM, 48 Mbps, 90pc duty cycle)	Y	4.14	68.42	17.13	0.40		± 9.0 %
		Z	4.44	66.99	16.52		130.0 130.0	
10582- AAA	IEEE 802.11g WiFi 2.4 GHz (DSSS- OFDM, 54 Mbps, 90pc duty cycle)	X	4.24	65.81	15.45	0.46	130.0	± 9.6 %
		Y	3.79	66.65	15.78		130.0	
		Z	4.23	65.87	15.57		130.0	
10583- AAB	IEEE 802.11a/h WiFi 5 GHz (OFDM, 6 Mbps, 90pc duty cycle)	Х	4.45	66.27	16.09	0.46	130.0	± 9.6 %
		Y	4.10	67.49	16.61		130.0	
		Z	4.44	66.34	16.22		130.0	
10584- AAB	IEEE 802.11a/h WiFi 5 GHz (OFDM, 9 Mbps, 90pc duty cycle)	Х	4.47	66.45	16.16	0.46	130.0	± 9.6 %
		Υ	4.15	67.84	16.79		130.0	
		Z	4.47	66.53	16.30		130.0	
10585- AAB	IEEE 802.11a/h WiFi 5 GHz (OFDM, 12 Mbps, 90pc duty cycle)	X	4.65	66.71	16.33	0.46	130.0	± 9.6 %
		Y	4.27	68.02	16.91		130.0	
10586-	JEEE 200 44 of h WEE: 5 OUT OF DAY 40	Z	4.64	66.79	16.46	0.40	130.0	
AAB	IEEE 802.11a/h WiFi 5 GHz (OFDM, 18 Mbps, 90pc duty cycle)	X	4.55	66.84	16,42	0.46	130.0	± 9.6 %
		Y	4.20 4.54	68.23 66.94	17.08		130.0	
10587- AAB	IEEE 802.11a/h WiFi 5 GHz (OFDM, 24 Mbps, 90pc duty cycle)	X	4.31	66.05	16.56 15.67	0.46	130.0 130.0	± 9.6 %
		TY	3.90	66.98	16.06		130.0	
		Ż	4.30	66.11	15.79		130.0	
10588- AAB	IEEE 802.11a/h WiFi 5 GHz (OFDM, 36 Mbps, 90pc duty cycle)	Х	4.35	66.12	15.70	0.46	130.0	± 9.6 %
		Υ	3.88	66.84	15.95		130.0	
10505		Z	4.34	66.18	15.83		130.0	
10589- AAB	IEEE 802.11a/h WiFi 5 GHz (OFDM, 48 Mbps, 90pc duty cycle)	X	4.45	66.88	16.36	0.46	130.0	± 9.6 %
		Y	4.14	68.42	17.13	*··	130.0	
10590-	IEEE 000 44 o/b WEELE OLL (OFFICE	Z	4.44	66.99	16.52	~ 4~	130.0	
10590- AAB	IEEE 802.11a/h WiFi 5 GHz (OFDM, 54 Mbps, 90pc duty cycle)	X	4.24	65.81	15.45	0.46	130.0	± 9.6 %
		Y	3.79	66.65	15.78		130.0	
		Ζ	4.23	65.87	15.57		130.0	

10591-	IEEE 802.11n (HT Mixed, 20MHz,	T X T	4.61	66.36	16.22	0.46	130.0	±9.6%
AAB	MCS0, 90pc duty cycle)		1.01	30.00	,0.22	01.0	7.007.0	, -
		Y	4.27	67.61	16.79		130.0	
		Z	4.60	66.43	16.35		130.0	
10592- AAB	IEEE 802.11n (HT Mixed, 20MHz, MCS1, 90pc duty cycle)	X	4.73	66.67	16.34	0.46	130.0	± 9.6 %
		Υ	4.33	67.81	16.89		130.0	
		Z	4.72	66.74	16.48		130.0	
10593- AAB	IEEE 802.11n (HT Mixed, 20MHz, MCS2, 90pc duty cycle)	Х	4.65	66.54	16.20	0.46	130.0	± 9.6 %
		Y	4.27	67.73	16.75		130.0	
		Z	4.64	66,61	16.33		130.0	
10594- AAB	IEEE 802.11n (HT Mixed, 20MHz, MCS3, 90pc duty cycle)	Х	4.71	66.72	16,37	0.46	130.0	± 9.6 %
		Υ	4.31	67.86	16.91		130.0	
		Z	4.70	66.80	16.50		130.0	
10595- AAB	IEEE 802.11n (HT Mixed, 20MHz, MCS4, 90pc duty cycle)	X	4.67	66.68	16.26	0.46	130.0	± 9.6 %
		Y	4.27	67.85	16.83		130.0	
		Z	4.66	66.76	16.40		130.0	
10596- AAB	IEEE 802.11n (HT Mixed, 20MHz, MCS5, 90pc duty cycle)	X	4.60	66,65	16.25	0.46	130.0	± 9.6 %
		Υ	4.18	67.67	16.75		130.0	
		Z	4.59	66.73	16.39		130.0	
10597- AAB	IEEE 802.11n (HT Mixed, 20MHz, MCS6, 90pc duty cycle)	X	4.55	66.52	16.11	0.46	130.0	± 9.6 %
		Y	4.16	67.60	16.61		130.0	
		Z	4.54	66.60	16.24		130.0	
10598- AAB	IEEE 802.11n (HT Mixed, 20MHz, MCS7, 90pc duty cycle)	X	4.54	66.75	16.38	0.46	130.0	± 9.6 %
		Y	4.21	68.06	17.02		130.0	
		Z	4.53	66.84	16.52		130.0	
10599- AAB	IEEE 802.11n (HT Mixed, 40MHz, MCS0, 90pc duty cycle)	Х	5.29	66.89	16.48	0.46	130.0	± 9.6 %
		Y	5.11	68.25	17.34		130.0	
		Z	5.30	66.99	16.63		130.0	
10600- AAB	IEEE 802.11n (HT Mixed, 40MHz, MCS1, 90pc duty cycle)	Х	5.40	67.29	16.65	0.46	130.0	± 9.6 %
		Υ	5.01	67.95	17.16		130.0	
		Z	5.43	67.45	16.83		130.0	
10601- AAB	IEEE 802.11n (HT Mixed, 40MHz, MCS2, 90pc duty cycle)	Х	5.30	67.04	16.55	0.46	130.0	± 9.6 %
		Υ	4.95	67.81	17.11		130.0	
		Z	5.31	67.16	16.70		130.0	
10602- AAB	IEEE 802.11n (HT Mixed, 40MHz, MCS3, 90pc duty cycle)	X	5.43	67.22	16.56	0.46	130.0	± 9.6 %
		Υ	4.98	67.69	16.96		130.0	
		Z	5.44	67.31	16.70		130.0	<u> </u>
10603- AAB	IEEE 802.11n (HT Mixed, 40MHz, MCS4, 90pc duty cycle)	X	5.50	67.52	16.84	0.46	130.0	± 9.6 %
		Y	5.00	67.82	17.18		130.0	
		Z	5.52	67.67	17.02		130.0	
10604- AAB	IEEE 802.11n (HT Mixed, 40MHz, MCS5, 90pc duty cycle)	Х	5.38	67.17	16.65	0.46	130.0	±9.6 %
		Y	4.97	67.66	17.06		130.0	
		Z	5.40	67.31	16.82	<u> </u>	130.0	
10605- AAB	IEEE 802.11n (HT Mixed, 40MHz, MCS6, 90pc duty cycle)	X	5.40	67.20	16.66	0.46	130.0	± 9.6 %
		Y	4.93	67.56	17.02		130.0	
		Z	5.42	67.33	16.82		130.0	
10606- AAB	IEEE 802.11n (HT Mixed, 40MHz, MCS7, 90pc duty cycle)	X	5.15	66.52	16.17	0.46	130.0	± 9.6 %
<u> </u>		Y	4.95	67.77	16.96	1	130.0	
<b></b>		Z	5.16	66.62	16.32		130.0	

10607- AAB	IEEE 802.11ac WiFi (20MHz, MCS0, 90pc duty cycle)	Х	4.44	65.66	15.83	0.46	130.0	± 9.6 %
		Y	4.14	67.09	16.52		130.0	
-		Ż	4.44	65.75	15.97		130.0	
10608- AAB	IEEE 802.11ac WiFi (20MHz, MCS1, 90pc duty cycle)	X	4.60	66.02	15.98	0.46	130.0	± 9.6 %
		Y	4.22	67.28	16.62	- mt	130.0	
		Z	4.59	66.11	16,13		130.0	
10609- AAB	IEEE 802.11ac WiFi (20MHz, MCS2, 90pc duty cycle)	Х	4.49	65.84	15.80	0.46	130.0	± 9.6 %
		Y	4.13	67.14	16.44		130.0	
		Z	4.48	65.93	15.94		130.0	
10610- AAB	IEEE 802.11ac WiFi (20MHz, MCS3, 90pc duty cycle)	X	4.54	66.01	15.97	0.46	130.0	± 9.6 %
		Y	4.18	67.30	16.61		130.0	
		Z	4.53	66.10	16.12		130.0	
10611- AAB	IEEE 802.11ac WiFi (20MHz, MCS4, 90pc duty cycle)	Х	4.45	65.81	15.81	0.46	130.0	± 9.6 %
		Υ	4.09	67.07	16.44		130.0	
		Z	4.45	65.90	15.96		130.0	
10612- AAB	IEEE 802.11ac WiFi (20MHz, MCS5, 90pc duty cycle)	X	4.45	65.93	15.85	0.46	130.0	± 9.6 %
		Y	4.03	67.00	16.38		130.0	
		Z	4.44	66.03	15.99		130.0	
10613- AAB	IEEE 802.11ac WiFi (20MHz, MCS6, 90pc duty cycle)	X	4.44	65.77	15.70	0.46	130.0	± 9.6 %
		Y	4.05	66.88	16.24		130.0	
		Z	4.44	65.85	15.84		130.0	
10614- AAB	IEEE 802.11ac WiFi (20MHz, MCS7, 90pc duty cycle)	X	4.41	65.98	15.95	0.46	130.0	± 9.6 %
		Υ	4.08	67.31	16.62		130.0	
		Z	4.40	66.08	16.10		130.0	
10615- AAB	IEEE 802.11ac WiFi (20MHz, MCS8, 90pc duty cycle)	Х	4.45	65.64	15.58	0.46	130.0	± 9.6 %
		Υ	4.06	66.87	16.16		130.0	
		Z	4.44	65.72	15.71		130.0	
10616- AAB	IEEE 802.11ac WiFi (40MHz, MCS0, 90pc duty cycle)	X	5.09	66.09	16.06	0.46	130.0	± 9.6 %
		Υ	4.76	66.84	16.63		130.0	
		Z	5.10	66.16	16.20		130.0	
10617- AAB	IEEE 802.11ac WiFi (40MHz, MCS1, 90pc duty cycle)	X	5.16	66.28	16.13	0.46	130.0	± 9.6 %
		Y	4.76	66.87	16.63		130.0	
		Z	5.16	66.37	16.28		130.0	
10618- AAB	IEEE 802.11ac WiFi (40MHz, MCS2, 90pc duty cycle)	×	5.05	66.30	16.16	0.46	130.0	± 9.6 %
		Υ	4.69	66.97	16.69		130.0	
		Z	5.06	66.39	16.30		130.0	
10619- AAB	IEEE 802.11ac WiFi (40MHz, MCS3, 90pc duty cycle)	X	5.06	66.08	15.98	0.46	130.0	± 9.6 %
		Y	4.75	66.94	16.61		130.0	
		Z	5.07	66.17	16.13		130.0	
10620- AAB	IEEE 802.11ac WiFi (40MHz, MCS4, 90pc duty cycle)	Х	5.14	66.12	16.05	0.46	130.0	± 9.6 %
		Y	4.76	66.75	16.54		130.0	
		Z	5.15	66.20	16.19		130.0	
10621- AAB	IEEE 802.11ac WiFi (40MHz, MCS5, 90pc duty cycle)	X	5.15	66.26	16.24	0.46	130.0	± 9.6 %
		Υ	4.80	66.94	16.78		130.0	
		Z	5.16	66.33	16.38		130.0	
10622- AAB	IEEE 802.11ac WiFi (40MHz, MCS6, 90pc duty cycle)	X	5.15	66.36	16.29	0.46	130.0	± 9.6 %
		Υ	4.77	66.96	16.79		130.0	
		Z	5,15	66.43	16.42		130.0	

10623- AAB	IEEE 802.11ac WiFi (40MHz, MCS7, 90pc duty cycle)	X	5.03	65.89	15.92	0.46	130.0	± 9.6 %
		Y	4.69	66.61	16.45		130.0	
		Z	5.03	65.94	16.04		130.0	
10624- AAB	IEEE 802.11ac WiFi (40MHz, MCS8, 90pc duty cycle)	Х	5.23	66.15	16.11	0.46	130.0	± 9.6 %
		Y	4.85	66.81	16.62		130.0	
		Z	5.23	66.22	16.25		130.0	
10625- AAB	IEEE 802.11ac WiFi (40MHz, MCS9, 90pc duty cycle)	X	5.41	66.58	16.39	0.46	130.0	± 9.6 %
		Y	4.98	67.17	16.88		130.0	
	4 Here Man	Z	5.39	66.59	16.50		130.0	
10626- AAB	IEEE 802.11ac WiFi (80MHz, MCS0, 90pc duty cycle)	X	5.42	66.17	16.04	0.46	130.0	± 9.6 %
		Y	5.14	66.64	16.52		130.0	
4000=		Z	5.42	66.21	16.16		130.0	
10627- AAB	IEEE 802.11ac WiFi (80MHz, MCS1, 90pc duty cycle)	X	5.65	66.77	16.32	0.46	130.0	± 9.6 %
		Y	5.31	67.18	16.77		130.0	
40000	1555 000 44 - 11751 (001 %) - 1175	Z	5.68	66.90	16.48		130.0	
10628- AAB	IEEE 802.11ac WiFi (80MHz, MCS2, 90pc duty cycle)	X	5.42	66.16	15.94	0.46	130.0	± 9.6 %
		Y	5.11	66.54	16.37		130.0	
		Z	5.42	66.21	16.06		130.0	
10629- AAB	IEEE 802.11ac WiFi (80MHz, MCS3, 90pc duty cycle)	X	5.51	66.29	16.00	0.46	130.0	± 9.6 %
		Y	5.29	67.09	16.65		130.0	
		Z	5.53	66.38	16.14		130.0	
10630- AAB	IEEE 802.11ac WiFi (80MHz, MCS4, 90pc duty cycle)	Х	5.82	67.43	16.57	0.46	130.0	± 9.6 %
		Y	5.21	66.99	16.61		130.0	
		Z	5.87	67.63	16.77		130.0	-
10631- AAB	IEEE 802.11ac WiFi (80MHz, MCS5, 90pc duty cycle)	X	5.76	67.37	16.74	0.46	130.0	±9.6%
		Y	5.33	67.57	17.10		130.0	
		Z	5.78	67.47	16.89		130.0	
10632- AAB	IEEE 802.11ac WiFi (80MHz, MCS6, 90pc duty cycle)	Х	5.64	66.89	16.52	0.46	130.0	± 9.6 %
		Y	5.50	68.05	17.35		130.0	
		Z	5.67	67.03	16.69		130.0	
10633- AAB	IEEE 802.11ac WiFi (80MHz, MCS7, 90pc duty cycle)	X	5.49	66.38	16.08	0.46	130.0	± 9.6 %
		Y	5.12	66.68	16.49		130.0	
		Z	5.49	66.42	16.20		130.0	
10634- AAB	IEEE 802.11ac WiFi (80MHz, MCS8, 90pc duty cycle)	X	5.47	66.40	16.15	0.46	130.0	± 9.6 %
		Υ	5.20	67.06	16.73		130.0	
		Z	5.47	66.45	16.27		130.0	
10635- AAB	IEEE 802.11ac WiFi (80MHz, MCS9, 90pc duty cycle)	×	5.34	65,69	15.52	0.46	130.0	± 9.6 %
		Y	4.98	66.00	15.88		130.0	
		Z	5.34	65.71	15.62		130.0	
10636- AAC	IEEE 802.11ac WiFi (160MHz, MCS0, 90pc duty cycle)	Х	5.85	66.55	16.15	0.46	130.0	± 9.6 %
		Y	5.60	66.87	16.55		130.0	
		Z	5.86	66.59	16.27		130.0	
10637- AAC	IEEE 802.11ac WiFi (160MHz, MCS1, 90pc duty cycle)	X	5.99	66.90	16.31	0.46	130.0	±9.6%
		Y	5.71	67.22	16.72		130.0	
		Z	6.00	66.97	16.44		130.0	
10638- AAC	IEEE 802.11ac WiFi (160MHz, MCS2, 90pc duty cycle)	X	5,99	66.89	16.28	0.46	130.0	± 9.6 %
		Y	5.74	67.30	16.74		130.0	1
		Z	6.01	66.96	16.42	1	130.0	

10639- AAC	IEEE 802.11ac WiFi (160MHz, MCS3, 90pc duty cycle)	Х	5.96	66.80	16.28	0.46	130.0	± 9.6 %
780	90pc daty cycle)	<del>-   , , -</del>	5.07					
	1	Y	5.67	67.08	16.67		130.0	
10640-	IEEE 802.11ac WiFi (160MHz, MCS4,	Z	5.97	66.85	16.40		130.0	
AAC	90pc duty cycle)	X	5.95	66.77	16.21	0.46	130.0	± 9.6 %
		Y	5.56	66.76	16.45		130.0	
10641-	IFEE 000 44 - 14851 (4001 H)	Z	5.95	66.81	16.32		130.0	
AAC	IEEE 802.11ac WiFi (160MHz, MCS5, 90pc duty cycle)	X	6.02	66.79	16.24	0.46	130.0	± 9.6 %
		Y	5.69	66.96	16.57		130.0	
10642-		Z	6.04	66.86	16.37		130.0	
AAC	IEEE 802.11ac WiFi (160MHz, MCS6, 90pc duty cycle)	X	6.05	66.99	16.51	0.46	130.0	± 9.6 %
		Y	5.71	67.14	16.83		130.0	
40040		Z	6.06	67.04	16.63		130.0	
10643- AAC	IEEE 802.11ac WiFi (160MHz, MCS7, 90pc duty cycle)	Х	5.89	66.69	16.25	0.46	130.0	± 9.6 %
		Υ	5.55	66.75	16.51		130.0	
40041		Z	5.91	66.75	16.38		130.0	
10644- IEEE 80. AAC 90pc dut	IEEE 802.11ac WiFi (160MHz, MCS8, 90pc duty cycle)	Х	5.98	66.95	16.40	0.46	130.0	± 9.6 %
		Υ	5.64	67.07	16.70		130.0	
		Z	5.98	66.98	16.51		130.0	·
10645- AAC	IEEE 802.11ac WiFi (160MHz, MCS9, 90pc duty cycle)	Х	6.12	67.04	16.41	0.46	130.0	± 9.6 %
····		Y	6.04	68.05	17.16		130.0	
		Z	6.18	67.23	16.60		130.0	
10646- LTE- AAD QPSI	LTE-TDD (SC-FDMA, 1 RB, 5 MHz, QPSK, UL Subframe=2,7)	X	9.30	96.04	33.28	9.30	60.0	± 9.6 %
		Υ	4.72	85.46	29.98		60.0	
		Z	9.03	95.55	33.06	·	60.0	
10647- AAC	LTE-TDD (SC-FDMA, 1 RB, 20 MHz, QPSK, UL Subframe=2,7)	Х	8.21	93.71	32.60	9.30	60.0	± 9.6 %
		Υ	4.16	82.96	29.11		60.0	
		Z	7.96	93.24	32.39		60.0	
10648- AAA	CDMA2000 (1x Advanced)	X	0.48	60.73	7.74	0.00	150.0	± 9.6 %
		Υ	0.28	60.00	2.97	<u> </u>	150.0	
		Z	0.45	60.55	7.36	<b></b>	150.0	
10652- AAB	LTE-TDD (OFDMA, 5 MHz, E-TM 3.1, Clipping 44%)	X	3.22	65.68	15.68	2.23	80.0	± 9.6 %
		Y	3.30	69.14	16.34		80.0	
		Z	3.22	65.91	15.87		80.0	
10653- AAB	LTE-TDD (OFDMA, 10 MHz, E-TM 3.1, Clipping 44%)	Х	3.80	65.29	16.06	2.23	80.0	± 9.6 %
		Υ	3.72	67.55	16.85		80.0	
		Z	3.78	65.38	16.21		80.0	
10654- AAB	LTE-TDD (OFDMA, 15 MHz, E-TM 3.1, Clipping 44%)	Х	3.81	64.97	16.11	2.23	80.0	± 9.6 %
		Υ	3.74	66.80	16.91	******	80.0	
		Z	3.80	65.03	16.25		80.0	
10655- AAB	LTE-TDD (OFDMA, 20 MHz, E-TM 3.1, Clipping 44%)	Х	3.89	64.93	16.16	2.23	80.0	± 9.6 %
		Υ	3.83	66.43	16.92		80.0	
		Z	3.87	64.98	16.29		80.0	
10658- AAA	Pulse Waveform (200Hz, 10%)	X	14.05	86.04	19.08	10.00	50.0	± 9.6 %
		Υ	3.58	69.28	11.90		50.0	
		Z	8.33	79.49	16.82		50.0	
10659- AAA	Pulse Waveform (200Hz, 20%)	Х	100.00	106.74	22.89	6.99	60.0	± 9.6 %
		Υ	3.69	71.79	11.78		60.0	

10660- AAA	Pulse Waveform (200Hz, 40%)	X	100.00	104.23	20.43	3.98	80.0	± 9.6 %
		Y	100.00	95.42	16.30		80.0	
		Z	100.00	101.41	19.06		80.0	
10661- AAA	Pulse Waveform (200Hz, 60%)	Х	100.00	99.34	17.30	2.22	100.0	± 9.6 %
		Y	100.00	88.65	12.65		100.0	
······································		Z	15.45	82.53	12.34		100.0	
10662- AAA	Pulse Waveform (200Hz, 80%)	X	0.16	60.00	3.79	0.97	120.0	± 9.6 %
		Y	0.01	60.00	22597. 33		120.0	
		Z	27.38	213.45	12.35		120.0	

 $^{^{\}rm E}$  Uncertainty is determined using the max, deviation from linear response applying rectangular distribution and is expressed for the square of the field value.

#### **Calibration Laboratory of**

Schmid & Partner Engineering AG Zeughausstrasse 43, 8004 Zurich, Switzerland





S Schweizerischer Kalibrierdienst
C Service suisse d'étalonnage
Servizio svizzero di taratura
Swiss Calibration Service

Accredited by the Swiss Accreditation Service (SAS)

The Swiss Accreditation Service is one of the signatories to the EA Multilateral Agreement for the recognition of calibration certificates

Accreditation No.: SCS 0108

Client

	2/2	
-		

Certificate No: EX3-7308_Aug18

CALIBRATION	CERTIFICATE	
Object	EX3DV4 - SN:7308	
Calibration procedure(s)	QA CAL-01.v9, QA CAL-14.v4; QA CAL-23.v5, QA CAL-25.v6 Calibration procedure for dosimetric E-field probes	
Calibration date:	August 23, 2018 09-06	 -201
This calibration certificate docu The measurements and the un	ments the traceability to national standards, which realize the physical units of measurements (SI). certainties with confidence probability are given on the following pages and are part of the certificate.	
All calibrations have been cond	ducted in the closed laboratory facility: environment temperature $(22 \pm 3)^{\circ}$ C and humidity < 70%.	
Calibration Equipment used (M	&TE critical for calibration)	

Primary Standards	ID	Cal Date (Certificate No.)	Schooluled Callbridge
Power meter NRP	SN: 104778	04-Apr-18 (No. 217-02672/02673)	Scheduled Calibration
Power sensor NRP-Z91	SN: 103244	04-Apr-18 (No. 217-02672)	Apr-19
Power sensor NRP-Z91	SN: 103245	04-Apr-18 (No. 217-02673)	Apr-19
Reference 20 dB Attenuator	SN: S5277 (20x)	04-Apr-18 (No. 217-02682)	Apr-19
Reference Probe ES3DV2	SN: 3013	30-Dec-17 (No. ES3-3013_Dec17)	Apr-19 Dec-18
DAE4	SN: 660	21-Dec-17 (No. DAE4-660_Dec17)	Dec-18
Secondary Standards	ID	Check Date (in house)	Scheduled Check
Power meter E4419B	SN: GB41293874	06-Apr-16 (in house check Jun-18)	In house check: Jun-20
Power sensor E4412A	SN: MY41498087	06-Apr-16 (in house check Jun-18)	In house check: Jun-20
Power sensor E4412A	SN: 000110210	06-Apr-16 (in house check Jun-18)	In house check; Jun-20
RF generator HP 8648C	SN: US3642U01700	04-Aug-99 (in house check Jun-18)	In house check: Jun-20
Network Analyzer E8358A	SN: US41080477	31-Mar-14 (in house check Oct-17)	In house check: Jun-20

0.5	Name	Function	Signature
Calibrated by:	Jeton Kastrati	Laboratory Technician	Jelle
Approved by:	Katja Pokovic	Tiechnical Manager	Mens

Issued: August 24, 2018

This calibration certificate shall not be reproduced except in full without written approval of the laboratory.

Certificate No: EX3-7308_Aug18

#### Calibration Laboratory of

Schmid & Partner
Engineering AG
Zeughausstrasse 43, 8004 Zurich, Switzerland





S Schweizerischer Kalibrierdienst
C Service suisse d'étalonnage
Servizio svizzero di taratura
Swiss Calibration Service

Accreditation No.: SCS 0108

Accredited by the Swiss Accreditation Service (SAS)

The Swiss Accreditation Service is one of the signatories to the EA Multilateral Agreement for the recognition of calibration certificates

Glossary:

TSL NORMx,y,z tissue simulating liquid sensitivity in free space

ConvF DCP sensitivity in TSL / NORMx,y,z diode compression point

CF A, B, C, D crest factor (1/duty_cycle) of the RF signal modulation dependent linearization parameters

Polarization φ

φ rotation around probe axis

Polarization 9

9 rotation around an axis that is in the plane normal to probe axis (at measurement center),

i.e., 9 = 0 is normal to probe axis

Connector Angle

information used in DASY system to align probe sensor X to the robot coordinate system

#### Calibration is Performed According to the Following Standards:

- a) IEEE Std 1528-2013, "IEEE Recommended Practice for Determining the Peak Spatial-Averaged Specific Absorption Rate (SAR) in the Human Head from Wireless Communications Devices: Measurement Techniques", June 2013
- b) IEC 62209-1, ", "Measurement procedure for the assessment of Specific Absorption Rate (SAR) from hand-held and body-mounted devices used next to the ear (frequency range of 300 MHz to 6 GHz)", July 2016
- c) IEC 62209-2, "Procedure to determine the Specific Absorption Rate (SAR) for wireless communication devices used in close proximity to the human body (frequency range of 30 MHz to 6 GHz)", March 2010
- d) KDB 865664, "SAR Measurement Requirements for 100 MHz to 6 GHz"

#### Methods Applied and Interpretation of Parameters:

- NORMx,y,z: Assessed for E-field polarization 9 = 0 (f ≤ 900 MHz in TEM-cell; f > 1800 MHz: R22 waveguide).
   NORMx,y,z are only intermediate values, i.e., the uncertainties of NORMx,y,z does not affect the E²-field uncertainty inside TSL (see below ConvF).
- NORM(f)x,y,z = NORMx,y,z * frequency_response (see Frequency Response Chart). This linearization is
  implemented in DASY4 software versions later than 4.2. The uncertainty of the frequency response is included
  in the stated uncertainty of ConvF.
- DCPx,y,z: DCP are numerical linearization parameters assessed based on the data of power sweep with CW signal (no uncertainty required). DCP does not depend on frequency nor media.
- PAR: PAR is the Peak to Average Ratio that is not calibrated but determined based on the signal characteristics
- Ax,y,z; Bx,y,z; Cx,y,z; Dx,y,z; VRx,y,z: A, B, C, D are numerical linearization parameters assessed based on the data of power sweep for specific modulation signal. The parameters do not depend on frequency nor media. VR is the maximum calibration range expressed in RMS voltage across the diode.
- ConvF and Boundary Effect Parameters: Assessed in flat phantom using E-field (or Temperature Transfer Standard for f ≤ 800 MHz) and inside waveguide using analytical field distributions based on power measurements for f > 800 MHz. The same setups are used for assessment of the parameters applied for boundary compensation (alpha, depth) of which typical uncertainty values are given. These parameters are used in DASY4 software to improve probe accuracy close to the boundary. The sensitivity in TSL corresponds to NORMx,y,z * ConvF whereby the uncertainty corresponds to that given for ConvF. A frequency dependent ConvF is used in DASY version 4.4 and higher which allows extending the validity from ± 50 MHz to ± 100 MHz.
- Spherical isotropy (3D deviation from isotropy): in a field of low gradients realized using a flat phantom exposed by a patch antenna.
- Sensor Offset: The sensor offset corresponds to the offset of virtual measurement center from the probe tip (on probe axis). No tolerance required.
- Connector Angle: The angle is assessed using the information gained by determining the NORMx (no uncertainty required).

Certificate No: EX3-7308_Aug18 Page 2 of 39

# Probe EX3DV4

SN:7308

Manufactured:

March 11, 2014 August 23, 2018

Calibrated:

Calibrated for DASY/EASY Systems

(Note: non-compatible with DASY2 system!)

### DASY/EASY - Parameters of Probe: EX3DV4 - SN:7308

**Basic Calibration Parameters** 

	Sensor X	Sensor Y	Sensor Z	Unc (k=2)
Norm (μV/(V/m) ² ) ^A	0.49	0.60	0.44	± 10.1 %
DCP (mV) ^B	99.6	97.1	102.5	

**Modulation Calibration Parameters** 

UID	Communication System Name		A dB	B dB√μV	С	D dB	VR mV	Unc ^E (k=2)
0	CW	X	0.0	0.0	1.0	0.00	177.2	±3.5 %
		Y	0.0	0.0	1.0		165.4	_
		Z	0.0	0.0	1.0		159.6	

Note: For details on UID parameters see Appendix.

**Sensor Model Parameters** 

	C1 fF	C2 fF	α V ⁻¹	T1 ms.V ⁻²	T2 ms.V ⁻¹	T3 ms	T4 V ⁻²	T5 V ⁻¹	T6
X	53.71	401.2	35.76	12.80	0.351	5.077	0.717	0.413	1.005
Y	56.67	439.8	38.08	13.44	0.524	5.100	0.000	0.597	1.012
<u>Z</u>	40.98	304.1	35.29	8.573	0.334	5.045	1.531	0.174	1.005

The reported uncertainty of measurement is stated as the standard uncertainty of measurement multiplied by the coverage factor k=2, which for a normal distribution corresponds to a coverage probability of approximately 95%.

⁸ Numerical linearization parameter: uncertainty not required.

 $^{^{\}rm A}$  The uncertainties of Norm X,Y,Z do not affect the E $^{\rm 2}$ -field uncertainty inside TSL (see Pages 5 and 6).

E Uncertainty is determined using the max. deviation from linear response applying rectangular distribution and is expressed for the square of the field value.

## DASY/EASY - Parameters of Probe: EX3DV4 - SN:7308

Calibration Parameter Determined in Head Tissue Simulating Media

f (MHz) ^C	Relative Permittivity ^F	Conductivity (S/m) ^F	ConvF X	ConvF Y	ConvF Z	Alpha ^G	Depth ^G (mm)	Unc (k=2)
750	41.9	0.89	10.23	10.23	10.23	0.57	0.81	± 12.0 %
835	41.5	0.90	9.96	9.96	9.96	0.58	0.81	± 12.0 %
1750	40.1	1.37	8.66	8.66	8.66	0.36	0.80	± 12.0 %
1900	40.0	1.40	8.26	8.26	8.26	0.29	0.85	± 12.0 %
2300	39.5	1.67	7.81	7.81	7.81	0.29	0.85	± 12.0 %
2450	39.2	1.80	7.45	7.45	7.45	0.35	0.91	± 12.0 %
2600	39.0	1.96	7.30	7.30	7.30	0.35	0.87	± 12.0 %
5250	35.9	4.71	5.10	5.10	5.10	0.40	1.80	± 13.1 %
5600	35.5	5.07	4.85	4.85	4.85	0.40	1.80	± 13.1 %
5750	35.4	5.22	5.04	5.04	5.04	0.40	1.80	± 13.1 %

 $^{^{\}rm C}$  Frequency validity above 300 MHz of  $\pm$  100 MHz only applies for DASY v4.4 and higher (see Page 2), else it is restricted to  $\pm$  50 MHz. The uncertainty is the RSS of the ConvF uncertainty at calibration frequency and the uncertainty for the indicated frequency band. Frequency validity validity can be extended to  $\pm$  100 MHz for ConvF assessments at 30, 64, 128, 150 and 220 MHz respectively. Above 5 GHz frequency

F At frequencies below 3 GHz, the validity of tissue parameters ( $\varepsilon$  and  $\sigma$ ) can be relaxed to  $\pm$  10% if liquid compensation formula is applied to measured SAR values. At frequencies above 3 GHz, the validity of tissue parameters ( $\varepsilon$  and  $\sigma$ ) is restricted to  $\pm$  5%. The uncertainty is the RSS of Alpha/Depth are determined during as the same applied to the convergence of the convergence o

Alpha/Depth are determined during calibration. SPEAG warrants that the remaining deviation due to the boundary effect after compensation is always less than ± 1% for frequencies below 3 GHz and below ± 2% for frequencies between 3-6 GHz at any distance larger than half the probe tip diameter from the boundary.

## DASY/EASY - Parameters of Probe: EX3DV4 - SN:7308

Calibration Parameter Determined in Body Tissue Simulating Media

f (MHz) ^C	Relative Permittivity ^F	Conductivity (S/m) F	ConvF X	ConvF Y	ConvF Z	Alpha ^G	Depth ^G (mm)	Unc (k=2)
<u>75</u> 0	55.5	0.96	10.38	10.38	10.38	0.36	0.99	± 12.0 %
835	55.2	0.97	10.19	10.19	10.19	0.50	0.82	± 12.0 %
1750_	53.4	1.49	8.13	8.13	8.13	0.27	1.04	± 12.0 %
1900	53.3	1.52	7.79	7.79	7.79	0.38	0.85	± 12.0 %
2300	52.9	1.81	7.73	7.73	7.73	0.37	0.80	± 12.0 %
2450	52,7	1.95	7.57	7. <u>5</u> 7	7.57	0.34	0.88	± 12.0 %
2600	52.5	2.16	7.40	7.40	7.40	0.29	0.95	± 12.0 %
5250	48.9	5.36	4.48	4.48	4.48	0.50	1.90	± 13.1 %
5600	48.5	5.77	4.00	4.00	4.00	0.50	1.90	± 13.1 %
5750	48.3	5.94	4.18	4.18	4.18	0.50	1.90	± 13.1 %

 $^{^{\}rm C}$  Frequency validity above 300 MHz of  $\pm$  100 MHz only applies for DASY v4.4 and higher (see Page 2), else it is restricted to  $\pm$  50 MHz. The uncertainty is the RSS of the ConvF uncertainty at calibration frequency and the uncertainty for the indicated frequency band. Frequency validity below 300 MHz is  $\pm$  10, 25, 40, 50 and 70 MHz for ConvF assessments at 30, 64, 128, 150 and 220 MHz respectively. Above 5 GHz frequency validity can be extended to  $\pm$  110 MHz.

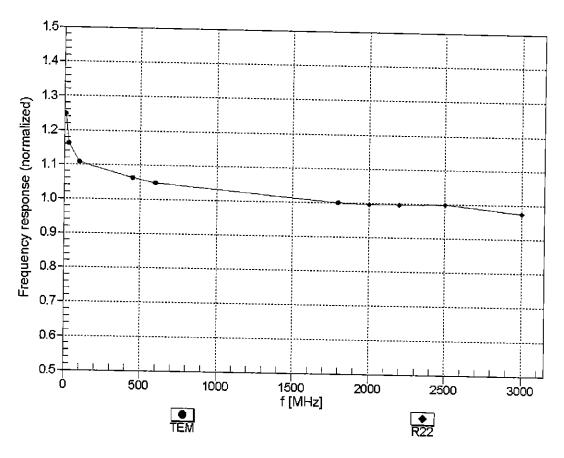
validity can be extended to ± 110 MHz.

At frequencies below 3 GHz, the validity of tissue parameters (ε and σ) can be relaxed to ± 10% if liquid compensation formula is applied to measured SAR values. At frequencies above 3 GHz, the validity of tissue parameters (ε and σ) is restricted to ± 5%. The uncertainty is the RSS of the ConvF uncertainty for indicated target tissue parameters.

the ConvF uncertainty for indicated target tissue parameters.

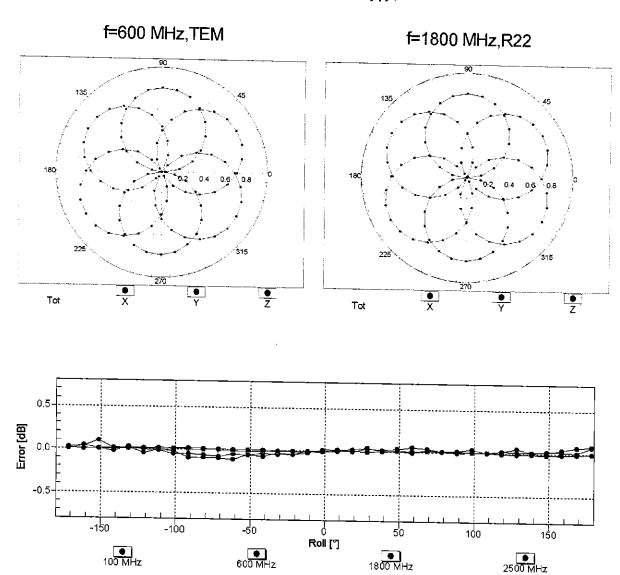
Alpha/Depth are determined during calibration. SPEAG warrants that the remaining deviation due to the boundary effect after compensation is always less than ± 1% for frequencies below 3 GHz and below ± 2% for frequencies between 3-6 GHz at any distance larger than half the probe tip diameter from the boundary.

# Frequency Response of E-Field (TEM-Cell:ifi110 EXX, Waveguide: R22)



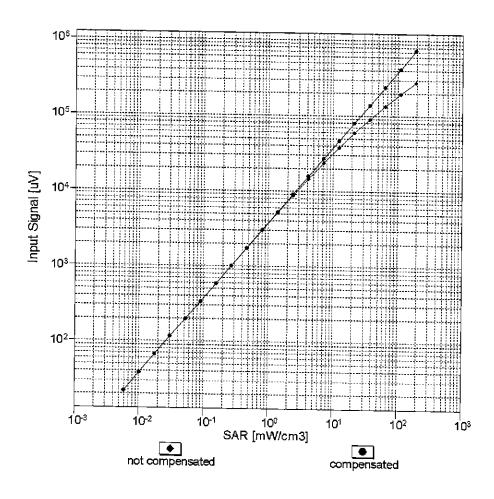
Uncertainty of Frequency Response of E-field: ± 6.3% (k=2)

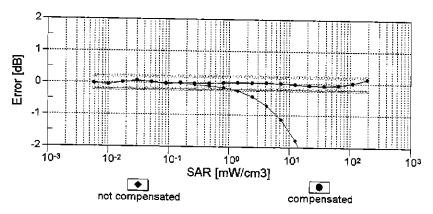
# Receiving Pattern ( $\phi$ ), $\vartheta = 0^{\circ}$



Uncertainty of Axial Isotropy Assessment: ± 0.5% (k=2)

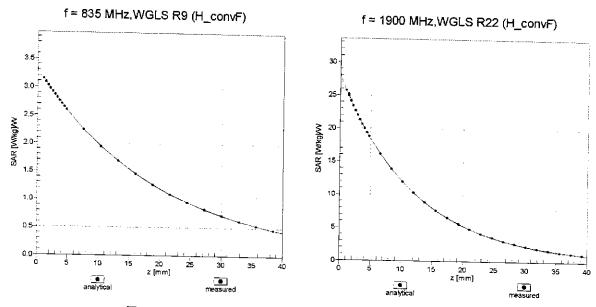
### Dynamic Range f(SAR_{head}) (TEM cell , f_{eval}= 1900 MHz)



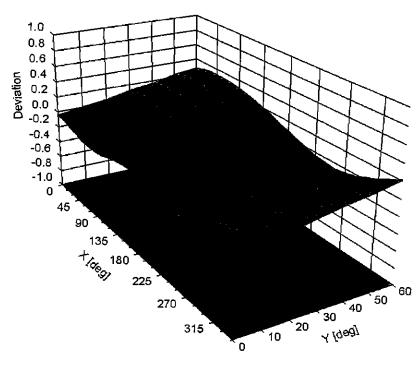


Uncertainty of Linearity Assessment:  $\pm$  0.6% (k=2)

## **Conversion Factor Assessment**



Deviation from Isotropy in Liquid Error (φ, θ), f = 900 MHz



## DASY/EASY - Parameters of Probe: EX3DV4 - SN:7308

## **Other Probe Parameters**

Sensor Arrangement	Triangular
Connector Angle (°)	<del></del>
Mechanical Surface Detection Mode	108.5
	enabled
Optical Surface Detection Mode	disabled
Probe Overall Length	337 mm
Probe Body Diameter	10 mm
Tip Length	
Tip Diameter	9 mm
	2.5 mm
Probe Tip to Sensor X Calibration Point	1 mm
Probe Tip to Sensor Y Calibration Point	1 mm
Probe Tip to Sensor Z Calibration Point	<del></del>
Recommended Measurement Distance from Surface	1 mm
2.5tanoo nom ounace	1.4 mm

Appendix: Modulation Calibration Parameters

UID	ix: Modulation Calibration Para Communication System Name		A dB	B dBõV	С	D dB	VR mV	Max Unc ^E
0	CW	X	0.00	0.00	1.00	0.00	177.2	(k=2) ± 3.5 %
		Y	0.00	0.00	1.00	0.00	165.4	<u> </u>
		Z	0.00	0.00	1.00	<del>-</del>	159.6	<del> </del>
10010- CAA	SAR Validation (Square, 100ms, 10ms)	X	2.71	68.17	11.26	10.00	20.0	± 9.6 %
		Υ	2.39	66.64	10.67		20.0	<del></del>
		Z	1.90	64.26	9.03		20.0	
10011- CAB	UMTS-FDD (WCDMA)	X	1.19	70.37	17.06	0.00	150.0	±9.6 %
		Y	0.96	66.50	14.51		150.0	
40040	IEEE 000 441 1485 0 4 14 14 14 15 15 15 15 15 15 15 15 15 15 15 15 15	Z	1.05	68.92	16.00		150.0	
10012- CAB	IEEE 802.11b WiFi 2.4 GHz (DSSS, 1 Mbps)	X	1.18	64.67	16.08	0.41	150.0	± 9.6 %
	<del> </del>	Υ	1.11	63.43	15.04		150.0	
10013-	IEEE 000 44 - NATE O 4 DO 4	Z	<u>1.</u> 13	64.11	15.48		150.0	
CAB	IEEE 802.11g WiFi 2.4 GHz (DSSS- OFDM, 6 Mbps)	X	4.93	66.75	17.26	1.46	150.0	± 9.6 %
	<del>                                     </del>	Y	4.92	66.47	17.15		150.0	
10021-	GSM-FDD (TDMA, GMSK)	Z	4.74	66.75	17.08	<u></u>	150.0	
DAC	GSW-FDD (TDWA, GMSK)	X	100.00	114.38	27.28	9.39	50.0	± 9.6 %
		Y	100.00	114.83	27.64		50.0	
10023-	GPRS-FDD (TDMA, GMSK, TN 0)	Z	100.00	109.69	24.90		50.0	
DAC	GFRS-FDD (TDIVIA, GIVISK, TN U)	X	100.00	113.94	27.13	9.57	50.0	± 9.6 %
	<del> </del>	Y	100.00	114.49	27.54		50.0	
10024- DAC	GPRS-FDD (TDMA, GMSK, TN 0-1)	X	100.00 100.00	109.21 115.48	24.74 26.77	6.56	50.0 60.0	± 9.6 %
57.10	<del></del>	Y	100.00	114.18	20.00			
		Z	100.00	109.85	26.29		60.0	
10025- DAC	EDGE-FDD (TDMA, 8PSK, TN 0)	X	6.22	84.66	23.86 34.29	12.57	60.0 50.0	± 9.6 %
		Y	4.94	76.24	29.94		50.0	
		Z	5.36	79.88	31.57		50.0	
10026- DAC	EDGE-FDD (TDMA, 8PSK, TN 0-1)	Х	11.81	100.22	36.35	9.56	60.0	± 9.6 %
		Υ	11.10	97.75	35.30		60.0	
		Z	7.89	90.81	32.78		60.0	
10027- DAC	GPRS-FDD (TDMA, GMSK, TN 0-1-2)	X	100.00	118.27	27.22	4.80	80.0	± 9.6 %
	<del>                                     </del>	Υ	100.00	114.44	25.61		80.0	
40000	OPPO FROM	Z	_100.00	111.67	23.86		80.0	
10028- DAC	GPRS-FDD (TDMA, GMSK, TN 0-1-2-3)	Х	100.00	122.72	28.40	3.55	100.0	± 9.6 %
<del></del>	<del> </del>	Y	100.00	114.80	25.04		100.0	
10029-	EDGE EDD (TDMA ODG)( THIS 4 C)	Z	100.00	114.83	24.49	<u> </u>	100.0	
DAC	EDGE-FDD (TDMA, 8PSK, TN 0-1-2)	X	6.56	85.50	29.56	7.80	80.0	± 9.6 %
		Y	6.53	84.80	29.16		80.0	
10030- CAA	IEEE 802.15.1 Bluetooth (GFSK, DH1)	X	4.80 100.00	79.03 114.96	26.78 26.10	5.30	70.0	± 9.6 %
<u></u>	<del></del>	Y	100.00	112.69	25.18		70.0	
		Z	100.00	108.37	22.73		70.0 70.0	
10031- CAA	IEEE 802.15.1 Bluetooth (GFSK, DH3)	X	100.00	126.84	28.53	1.88	100.0	± 9.6 %
CAA	<del></del>	Ÿ	100.00	105.21	19.68	<del> </del> -	100.0	
		1 1	[UU.U.U	1 1115 / 1	M D C			

10032-	IEEE 802.15.1 Bluetooth (GFSK, DH5)	T V	400.00	140.50	0=00	T 4 4=	<del></del>	T
CAA	TELE 802.13.1 Bidetootif (GFSK, DRS)	X	100.00	146.53	35.02	1.17	100.0	± 9.6 %
		Ý	100.00	95.65	15.05	┼	100.0	<del> </del>
		Z	100.00	112.23	21.08	<del> </del>	100.0	<del></del>
10033-	IEEE 802.15.1 Bluetooth (PI/4-DQPSK,	X	100.00	133.98	36.90	5.30	70.0	± 9.6 %
CAA	DH1)	``	100.00	100.50	30.30	3.30	70.0	19.6%
		Y	94.91	132.14	36.35	<del></del>	70.0	<del>-</del> -
		Z	24.70	106.96	28.52	ļ <u>-</u>	70.0	<del> </del>
10034-	IEEE 802.15.1 Bluetooth (PI/4-DQPSK,	X	8.70	95.28	25.33	1.88	100.0	± 9.6 %
CAA	DH3)					1.00	100.0	2 3.0 %
		Υ	4.18	83.23	21.11		100.0	
		Z	3.97	82.01	19.44		100.0	
10035-	IEEE 802.15.1 Bluetooth (PI/4-DQPSK,	X	3.83	83.82	21.38	1.17	100.0	± 9.6 %
CAA	DH5)	ļ	<u></u>		<u> </u>			
	<del></del>	Y	2.23	74.99	17.69		100.0	
40000		Z	2.33	75.94	16.98		100.0	
10036-	IEEE 802.15.1 Bluetooth (8-DPSK, DH1)	Х	100.00	134.50	37.14	5.30	70.0	± 9.6 %
CAA	<del> </del>	<u> </u>	<del></del>					
	<del>                                     </del>	Y	100.00	133.48	36.76		70.0	
10037-	IEEE BOOKE A DIVINION OF BROKE THE	Z	56.60	119.91	31.85		70.0	
CAA	IEEE 802.15.1 Bluetooth (8-DPSK, DH3)	X	7.69	93.53	24.78	1.88	100.0	± 9.6 %
	<del></del>	<del> </del>		<u> </u>		<u> </u>	<u> </u>	
	<del>                                       </del>	Y	3.89	82.31	20.76		100.0	
10038-	IEEE 900 45 4 Division to 40 DDOK DIVE	Z	3.40	80.12	18.77		100.0	
CAA	IEEE 802.15.1 Bluetooth (8-DPSK, DH5)	X	3.93	84.59	21.78	1.17	100.0	± 9.6 %
		<del> </del>	0.00					
		Y Z	2.28	75.57	18.03		100.0	<u> </u>
10039-	CDMA2000 (1xRTT, RC1)	X	2.38	76.51	17.34	<u> </u>	100.0	
CAB	ODMAZOOO (TXKTT, KCT)	^	2.78	78.14	18.71	0.00	150.0	± 9.6 %
		Y	1.67	70.40	4404		<del> </del>	
	<del></del>	Z-		70.12	14.94		150.0	
10042-	IS-54 / IS-136 FDD (TDMA/FDM, PI/4-	X	2.00 100.00	74.01	15.76		150.0	
CAB	DQPSK, Halfrate)	^	100.00	110.92	24.96	7.78	50.0	± 9.6 %
		Υ	100.00	110.22	24.75		F0.0	
		Z	100.00	106.01		<del></del>	50.0	<del> </del>
10044-	IS-91/EIA/TIA-553 FDD (FDMA, FM)	X	0.00	112.58	22. <u>46</u> 4.43	0.00	50.0	
CAA		^	0.00	112.56	4.43	0.00	150.0	± 9.6 %
		Y	0.07	121.95	9.84	<del> </del>	150.0	
		Ż	0.01	118.94	9.83	<del></del>	150.0	
10048-	DECT (TDD, TDMA/FDM, GFSK, Full	$\frac{\overline{x}}{x}$	100.00	111.48	27.44	13.80	150.0 25.0	10000
CAA	Slot, 24)	\ \`	100.00	111,40	27.44	13.60	25.0	± 9.6 %
		Υ	100.00	112.85	28.28	<del></del>	25.0	
		Z	18.65	86.54	19.90		25.0	
10049-	DECT (TDD, TDMA/FDM, GFSK, Double	X	100.00	112.40	26.75	10.79	40.0	+060/
CAA	Slot, 12)				0.70	10.79	40.0	± 9.6 %
		Y	100.00	113.42	27.38	<del>                                     </del>	40.0	<del>-</del> -
		Z	46.23	99.19	22.45	<del>-</del> -	40.0	<del></del> _
10056-	UMTS-TDD (TD-SCDMA, 1.28 Mcps)	X	100.00	126.85	34.82	9.03	50.0	± 9.6 %
CAA_						5.00	55.5	2.0 %
		Υ	100.00	126.84	34.96		50.0	
40055		Z	73.14	116.99	30.84		50.0	<del></del>
10058-	EDGE-FDD (TDMA, 8PSK, TN 0-1-2-3)	X	4.87	79.06	26.07	6.55	100.0	± 9.6 %
DAC	<u> </u>							_ 5.5 /6
		Υ	4.89	78.72	25.82		100.0	<del></del>
40050		Z	3.78	74.24	23.87		100.0	
10059-	IEEE 802.11b WiFi 2.4 GHz (DSSS, 2	X	1.24	66.08	16.89	0.61	110.0	± 9.6 %
CAB	Mbps)					<u> </u>		_ 5.5 %
	<u> </u>	Y	1.15	64.70	15.80		110.0	
10060	IEEE OOO (4) WIELE	_ Z	1.15	65.12	16.08		110.0	
10060-	IEEE 802.11b WiFi 2.4 GHz (DSSS, 5.5	Х	100.00	145.11	38.67	1.30	110.0	± 9.6 %
CAB	Mbps)							_ = - , •
		Υ,	100.00	138.14	35.54		110.0	
	<u> </u>	Z	100.00	143.13	37.45	_	110.0	
								<u> </u>

D064-   REEE 802.11a WiFi 2.4 GHz (DSSS, 11				
TO062-	4 2.04	2.04 11	0.0 ±9.6	3 %
10062-		11	0.0	
CAC   Mbps   Y   4.72   66.44   16.52	2	11	0.0	
Toolegan	0.49		0.0 ±9.6	%
IEEE 802.11a/h WiFi 5 GHz (OFDM, 9   X   4.76   66.90   16.81	2	10	0.0	
CAC   Mbps   Y   4.74   66.55   16.64	3		0.0	
10064-	0.72		0.0 ± 9.6	%
Toda	1	10	0.0	
CAC   Mbps   Y   5.06   66.88   16.91	2		0.0	
10065-   IEEE 802.11a/h WiFi 5 GHz (OFDM, 18   X   4.93   67.08   17.15		0.86 10	0.0 ± 9.6	%
Tools		10	0.0	
CAC Mbps)  Y 4.92 66.80 17.03  10066- CAC Mbps)  Y 4.94 66.84 17.22  Mpps)  Y 4.94 66.84 17.22  Z 4.70 66.94 17.07  10067- CAC Mbps)  Y 5.23 66.94 17.07  CAC Mbps)  Y 5.23 66.94 17.65  Z 4.99 67.15 17.52  10068- CAC Mbps)  Y 5.23 66.94 17.65  Z 4.99 67.15 17.52  10068- CAC Mbps)  Y 5.30 67.12 17.99  AND FOR THE BOOL 11a/h WiFi 5 GHz (OFDM, 48 X 5.28 67.31 17.99  AND FOR THE BOOL 11a/h WiFi 5 GHz (OFDM, 54 X 5.36 67.24 18.15  CAC Mbps)  Y 5.38 67.05 18.11  10071- CAB (DSSS/OFDM, 9 Mbps)  Y 5.01 66.58 17.48  10072- CAB (DSSS/OFDM, 12 Mbps)  Y 5.05 67.07 17.56  DSSS/OFDM, 18 Mbps)  Y 5.06 67.11 18.07  Z 4.84 67.21 17.87  AND FOR THE BOOL 11g WiFi 2.4 GHz X 5.05 67.07 17.56  CAB (DSSS/OFDM, 18 Mbps)  Y 5.03 66.80 17.36  Y 5.06 67.11 18.07  Z 4.84 67.21 17.87  10074- CAB (DSSS/OFDM, 18 Mbps)  Y 5.03 66.88 18.23  10075- CAB (DSSS/OFDM, 24 Mbps)  Y 5.03 66.88 18.23  Y 5.03 66.88 18.23  Y 5.03 66.88 18.23  Y 5.03 66.88 18.26  Y 5.04 67.01 18.67  CAB (DSSS/OFDM, 36 Mbps)  Y 5.08 67.13 18.01  10076- CAB (DSSS/OFDM, 48 Mbps)  Y 5.08 67.18 18.60  Y 5.08 66.85 18.66  CAB (DSSS/OFDM, 48 Mbps)  Y 5.08 66.85 18.66  A 4.86 66.95 18.41  10077- IEEE 802.11g WiFi 2.4 GHz X 5.05 67.08 18.01		10	0.0	
Tooleg-cac   IEEE 802.11a/h WiFi 5 GHz (OFDM, 24   X   4.95   67.11   17.33   17.72   17.72   17.72   17.72   17.72   17.72   17.72   17.72   17.72   17.72   17.72   17.72   17.72   17.72   17.72   17.72   17.72   17.72   17.72   17.72   17.72   17.72   17.72   17.72   17.72   17.72   17.72   17.72   17.72   17.72   17.72   17.72   17.72   17.72   17.72   17.72   17.72   17.72   17.72   17.72   17.72   17.72   17.72   17.72   17.72   17.72   17.72   17.72   17.72   17.72   17.72   17.72   17.72   17.72   17.72   17.72   17.72   17.72   17.72   17.72   17.72   17.72   17.72   17.72   17.72   17.72   17.72   17.72   17.72   17.72   17.72   17.72   17.72   17.72   17.72   17.72   17.72   17.72   17.72   17.72   17.72   17.72   17.72   17.72   17.72   17.72   17.72   17.72   17.72   17.72   17.72   17.72   17.72   17.72   17.72   17.72   17.72   17.72   17.72   17.72   17.72   17.72   17.72   17.72   17.72   17.72   17.72   17.72   17.72   17.72   17.72   17.72   17.72   17.72   17.72   17.72   17.72   17.72   17.72   17.72   17.72   17.72   17.72   17.72   17.72   17.72   17.72   17.72   17.72   17.72   17.72   17.72   17.72   17.72   17.72   17.72   17.72   17.72   17.72   17.72   17.72   17.72   17.72   17.72   17.72   17.72   17.72   17.72   17.72   17.72   17.72   17.72   17.72   17.72   17.72   17.72   17.72   17.72   17.72   17.72   17.72   17.72   17.72   17.72   17.72   17.72   17.72   17.72   17.72   17.72   17.72   17.72   17.72   17.72   17.72   17.72   17.72   17.72   17.72   17.72   17.72   17.72   17.72   17.72   17.72   17.72   17.72   17.72   17.72   17.72   17.72   17.72   17.72   17.72   17.72   17.72   17.72   17.72   17.72   17.72   17.72   17.72   17.72   17.72   17.72   17.72   17.72   17.72   17.72   17.72   17.72   17.72   17.72   17.72   17.72   17.72   17.72   17.72   17.72   17.72   17.72   17.72   17.72   17.72   17.72   17.72   17.72   17.72   17.72   17.72   17.72   17.72   17.72   17.72   17.72   17.72   17.72   17.72   17.72   17.72   17.72   17.72   17.72   17.72   17.72   17.72		1.21 10	0.0 ± 9.6	%
10066-   IEEE 802.11a/h WiFi 5 GHz (OFDM, 24   X   4.95   67.11   17.33		10	0.0	
CAC   Mbps   Y   4.94   66.84   17.22		100	0.0	
Too    Ш.		0.0 ± 9.6	%	
Toops		10	0.0	
CAC   Mbps   Y   5.23   66.94   17.65			0.0	
Toole	2.04	2.04 100	0.0 ± 9.6	%
Toole	,	100	0.0	
CAC   Mbps   Y   5.30   67.12   17.95	?		0.0	
Toolog-	2.55	2.55 100	0.0 ± 9.6	%
Teel	;   -	10	0.0	
CAC         Mbps)         Y         5.38         67.05         18.11           10071- CAB         IEEE 802.11g WiFi 2.4 GHz (DSSS/OFDM, 9 Mbps)         X         5.01         66.83         17.56           Y         5.01         66.58         17.48           Z         4.83         66.80         17.36           10072- CAB         IEEE 802.11g WiFi 2.4 GHz (DSSS/OFDM, 12 Mbps)         X         5.00         67.20         17.81           10073- CAB         IEEE 802.11g WiFi 2.4 GHz (DSSS/OFDM, 18 Mbps)         X         5.05         67.32         18.13           10074- CAB         IEEE 802.11g WiFi 2.4 GHz (DSSS/OFDM, 24 Mbps)         X         5.01         66.96         17.73           10075- CAB         IEEE 802.11g WiFi 2.4 GHz (DSSS/OFDM, 36 Mbps)         X         5.01         67.11         18.07           10076- CAB         IEEE 802.11g WiFi 2.4 GHz (DSSS/OFDM, 36 Mbps)         X         5.05         67.33         18.61           10076- CAB         IEEE 802.11g WiFi 2.4 GHz (DSSS/OFDM, 48 Mbps)         X         5.04         67.11         18.60           Y         5.06         66.85         18.61           10076- CAB         IEEE 802.11g WiFi 2.4 GHz (DSSS/OFDM, 48 Mbps)         X         5.06         66.85         18.61			0.0	
Too			%	
10071- CAB    IEEE 802.11g WiFi 2.4 GHz (DSSS/OFDM, 9 Mbps)		100	3.0	
Too71-			0.0	-
10072-				%
Table   Tabl	3	100	3.0	-
Too	100		$\dashv$	
Z   4.79   67.07   17.56				%
Table   Tabl	;	100	2.0	
Teel Roy		100		
Table   Tabl				%
Table   Tabl		100	0.0	
10074-			0.0	$\dashv$
Table   Tabl			0.0 ± 9.6	%
Table   Tabl	<del></del>	100	5.0	$\neg \neg$
10075- IEEE 802.11g WiFi 2.4 GHz (DSSS/OFDM, 36 Mbps)  Y 5.08 67.18 18.60  Z 4.84 67.13 18.28  10076- IEEE 802.11g WiFi 2.4 GHz (DSSS/OFDM, 48 Mbps)  Y 5.06 66.85 18.66  Z 4.86 66.95 18.41  10077- IEEE 802.11g WiFi 2.4 GHz X 5.05 67.06 18.76			0.0	-
Z   4.84   67.13   18.28   10076-   IEEE 802.11g WiFi 2.4 GHz   X   5.04   67.01   18.67     18.67				%
Z   4.84   67.13   18.28   10076-   IEEE 802.11g WiFi 2.4 GHz   X   5.04   67.01   18.67		90	.0	$\dashv$
10076- IEEE 802.11g WiFi 2.4 GHz		90		$\dashv$
Z 4.86 66.95 18.41 10077- IEEE 802.11g WiFi 2.4 GHz X 5.05 67.06 18.76				%
Z   4.86   66.95   18.41   10077-   IEEE 802.11g WiFi 2.4 GHz   X   5.05   67.06   18.76	;	90	.0	
10077- IEEE 802.11g WiFi 2.4 GHz X 5.05 67.06 18.76		90		$\dashv$
<u> </u>				%
Y 5.07 66.89 18.74		90	0	
Z 4.89 67.03 18.52		90		

10081- CAB	CDMA2000 (1xRTT, RC3)	X	1.10	69.87	14.99	0.00	150.0	± 9.6 %
<u> </u>		Y	0.78	64.74	11.83	<del></del>	450.0	_
		<del>  'z</del>	0.78	66.34	11.97	<del>                                      </del>	150.0 150.0	
10082- CAB	IS-54 / IS-136 FDD (TDMA/FDM, PI/4- DQPSK, Fullrate)	X	0.69	60.00	4.39	4.77	80.0	± 9.6 %
		Y	0.71	60.00	4.39		80.0	
		Z	7.97	68.50	6.36		80.0	<del> -</del>
10090- DAC	GPRS-FDD (TDMA, GMSK, TN 0-4)	X	100.00	115.53	26.81	6.56	60.0	± 9.6 %
		Y	100.00	114.29	26.36		60.0	
10007	THATO EDD (LIOPE)	<u> </u>	100.00	109.90	23.90		60.0	
10097- CAB	UMTS-FDD (HSDPA)	X	1.95	68.97	16.62	0.00	150.0	± 9.6 %
<del></del>	<del></del>	Y	1.75	66.81	15.24		150.0	
10098-	LIMTO EDD (HOUDA O LL LO)	Z	1.87	68.90	_16.13		150.0	
CAB	UMTS-FDD (HSUPA, Subtest 2)	X	1.91	68.95	16.60	0.00	150.0	± 9.6 %
<u> </u>	<del></del>	Y	1.71	66.77	15.20		150.0	
10099-	EDOE EDD (TDMA ADOK THE A	Z	1.83	68.86	<u>16.11</u>		150.0	
DAC	EDGE-FDD (TDMA, 8PSK, TN 0-4)	×	11.93	100.45	36.42	9.56	60.0	± 9.6 %
	<del></del>	Y	11.20	97.95	35.37		60.0	
10100-	LITE FDD (OO FDM)	Z	7.96	90.99	32.84		60.0	
CAE	LTE-FDD (SC-FDMA, 100% RB, 20 MHz, QPSK)	Х	3.40	71.76	17.45	0.00	150.0	± 9.6 %
<del></del>	<del></del>	Υ	3.10	69.82	16.33		150.0	
10101-	LITE EDD (SC EDMA 4000) PD 00	Z	3.12	70.91	17.03	L	150.0	
CAE	LTE-FDD (SC-FDMA, 100% RB, 20 MHz, 16-QAM)	X	3.36	68.15	16.35	0.00	150.0	± 9.6 %
<del></del>		_Y_	3.24	67.23	15.77		150.0	
10102-	LITE EDD (DO ED) (A 4000) ED -00	Z	3.17	67.74	16.07		150.0	
CAE	LTE-FDD (SC-FDMA, 100% RB, 20 MHz, 64-QAM)	Х	3.45	68.05	16.42	0.00	150.0	± 9.6 %
<del></del>	<u> </u>	Y	3.34	67.19	15.87		150.0	
10103-	LITE TOP (OO ED)	Z	3.28	67.71	16.16		150.0	
CAF	LTE-TDD (SC-FDMA, 100% RB, 20 MHz, QPSK)	X	6.86 	77.75	21.56	3.98	65.0	± 9.6 %
<del></del>	<del></del>	Ŷ	6.56	76.62	21.10		65.0	
10104-	LITE TOP (OO EDITE 1999)	Z	5.69	75.27	20.45		65.0	
CAF	LTE-TDD (SC-FDMA, 100% RB, 20 MHz, 16-QAM)	X	6.41 ————	74.58	21.07	3.98	65.0	± 9.6 %
		Υ	6.33	74.04	20.86		65.0	
10105-	LITE TOD /CC FDMA 4000/ DD CO	Z	5.58	72.74	20.11		65.0	
CAF	LTE-TDD (SC-FDMA, 100% RB, 20 MHz, 64-QAM)	X	6.09	73.43	20.88	3.98	65.0	± 9.6 %
	<del> </del>	Y	6.03	72.95	20.69		65.0	
10108-	LTE-FDD (SC-FDMA, 100% RB, 10	Z	5.24	71.29	19.75		65.0	
CAF	MHz, QPSK)	Х	2.97	70.94 ————	17.29	0.00	150.0	± 9.6 %
	<del> </del>	Y	2.72	69.08	16.17		150.0	
10109-	LTE-FDD (SC-FDMA, 100% RB, 10	Ž	2.70	70.20	16.88		150.0	
CAF	MHz, 16-QAM)	X	3.02	68.05 ————	16.32	0.00	150.0	± 9.6 %
<del></del>		L.Y	2.90	67.02	15. <b>6</b> 6		150.0	
10110-	LTE-FDD (SC-FDMA, 100% RB, 5 MHz,	Z	2.83	67.71	15.99		150.0	
CAF	QPSK)	X	2.42	70.09	17.00	0.00	150.0	± 9.6 %
<del></del>	<del></del>	Y	2.21	68.14	15.78		150.0	
10111-	LTE-FDD (SC-FDMA, 100% RB, 5 MHz,	Z	2.18	69.46	16.49		150.0	
CAF	16-QAM) RB, 5 MHz,	X	2.76	69.06	16.78	0.00	150.0	± 9.6 %
	<del></del>	Υ	2.59	67.59	15.88		150.0	
	<u> </u>	Z	2.59	68.99	16.39		150.0	

10112-	LTE EDD (OC FONA 1000)						•	just 23, 201
CAF	LTE-FDD (SC-FDMA, 100% RB, 10 MHz, 64-QAM)	X	3.14	67.97	16.35	0.00	150.0	± 9.6 %
		Y	3.03	67.00	15.72		150.0	<del> </del>
10113-	THE EDD (SC EDMA 4000) DD EAST	Z	2.95	67.72	16.05		150.0	
CAF	LTE-FDD (SC-FDMA, 100% RB, 5 MHz, 64-QAM)	X	2.92	69.11	16.87	0.00	150.0	± 9.6 %
		Υ	2.75	67.72	16.02		150.0	
10114-	IEEE DOO 44 (UE O	Z	2.74	69.14	16.51		150.0	
CAC_	IEEE 802.11n (HT Greenfield, 13.5 Mbps, BPSK)	X	5.18	67.31	16.57	0.00	150.0	± 9.6 %
		X	5.14	66.93	16.36		150.0	
10115-	IEEE 000 44 /4/E	Z	5.02	67.26	16.48		150.0	
CAC	IEEE 802.11n (HT Greenfield, 81 Mbps, 16-QAM)	X	5.52	67.57	16.70	0.00	150.0	± 9.6 %
		Y	5.51	67.29	16.56		150.0	
10110		Z	5.27	67.30	16.50		150.0	
10116- CAC	IEEE 802.11n (HT Greenfield, 135 Mbps, 64-QAM)	X	5.29	67.56	16.61	0.00	150.0	± 9.6 %
		Y	5.27	67.21	16.43		150.0	
40447	UEEE 000 44 # # ***	Z	5.10	67.44	16.50		150.0	
10117- CAC	IEEE 802.11n (HT Mixed, 13.5 Mbps, BPSK)	X	5.16	67.25	16.55	0.00	150.0	± 9.6 %
		Υ	5.13	66.89	16.36		150.0	
		Z	4.99	67.15	16.44		150.0	
10118- CAC	IEEE 802.11n (HT Mixed, 81 Mbps, 16-QAM)	X	5.59	67.74	16.79	0.00	150.0	± 9.6 %
		Υ	5.60	67.49	16.67		150.0	
		Ζ	5.34	67.49	16.60		150.0	
10119- CAC	IEEE 802.11n (HT Mixed, 135 Mbps, 64-QAM)	Х	5.26	67.49	16.59	0.00	150.0	± 9.6 %
		Υ	5.24	67.15	16.41		150.0	-
		Z	5.09	67.40	16.49		150.0	
10140- CAE	LTE-FDD (SC-FDMA, 100% RB, 15 MHz, 16-QAM)	Х	3.50	68.05	16.33	0.00	150.0	± 9.6 %
		Y	3.39	67.19	15.79		150.0	
		Z	3.30	67.72	16.07		150.0	
10141- CAE	LTE-FDD (SC-FDMA, 100% RB, 15 MHz, 64-QAM)	Х	3.62	68.10	16.48	0.00	150.0	± 9.6 %
		Υ	3.51	67.27	15.96		150.0	
		Z	3.43	67.85	16.25		150.0	
10142- CAE	LTE-FDD (SC-FDMA, 100% RB, 3 MHz, QPSK)	x	2.22	70.35	16.88	0.00	150.0	± 9.6 %
		Y	1.98	67.98	15.45		150.0	
		Z	1.97	69.67	16.10		150.0	
10143- CAE	LTE-FDD (SC-FDMA, 100% RB, 3 MHz, 16-QAM)	Х	2.70	70.21	16.79	0.00	150.0	± 9.6 %
		Y	2.44	68.12	15.58	<del></del>	150.0	
		Z	2.48	69.97	16.00		150.0	
10144- CAE	LTE-FDD (SC-FDMA, 100% RB, 3 MHz, 64-QAM)	X	2.42	67.64	15.07	0.00	150.0	± 9.6 %
		Y	2.26	66.15	14.15	_	150.0	
		Z	2.13	66.86	13.96		150.0	
10145- CAF	LTE-FDD (SC-FDMA, 100% RB, 1.4 MHz, QPSK)	X	1.54	68.23	14.00	0.00	150.0	± 9.6 %
		Y	1.25	64.93	12.03		150.0	
10146-	LTE EDD (SC EDMA 4000) ED 4 4	Z	1.00	63.72	10.21		150.0	
CAF	LTE-FDD (SC-FDMA, 100% RB, 1.4 MHz, 16-QAM)	X	2.38	68.67	13.30	0.00	150.0	± 9.6 %
	<del> </del>	Y	2.63	70.03	14.41		150.0	
10147	LTE EDD (CO EDMA 4000) CD 1	_ Z	1.37	62.94	8.80		150.0	
10147- CAF	LTE-FDD (SC-FDMA, 100% RB, 1.4 MHz, 64-QAM)	Х	3.01	71.74	14.81	0.00	150.0	± 9.6 %
		Υ	3,44	73.73	16.16		150.0	
		Z	1.50	63.86	9.38		150.0	

10149- CAE	LTE-FDD (SC-FDMA, 50% RB, 20 MHz, 16-QAM)	Х	3.03	68.12	16.37	0.00	150.0	± 9.6 %
		Υ	2.91	67.08	15.71	<del></del>	150.0	
		Ż	2.84	67.78	16.04		150.0	<del>-</del>
10150- CAE	LTE-FDD (SC-FDMA, 50% RB, 20 MHz, 64-QAM)	X	3.15	68.03	16.39	0.00	150.0	± 9.6 %
		Y	3.03	67.05	15.76		150.0	
101-1		Z	2.96	67.78	16.09		150.0	
10151- CAF	LTE-TDD (SC-FDMA, 50% RB, 20 MHz, QPSK)	Х	7.33	80.62	22.85	3.98	65.0	± 9.6 %
		Y	6.93	79.21	22.28		65.0	
10152-	LTE TOD (CO FDMA 500) FB CO MIL	Z	6.07	78.22	21.74		65.0	
CAF	LTE-TDD (SC-FDMA, 50% RB, 20 MHz, 16-QAM)	X	5.98	74.73	20.92	3.98	65.0	± 9.6 %
<del></del>	<del>-</del>	Y	5.89	74.12	20.68		<b>6</b> 5.0	
10153-	LTE-TDD (SC-FDMA, 50% RB, 20 MHz,	Z	5.12	72.74	19.78		65.0	
CAF	64-QAM)	X	6.33	75.57	21.65	3.98	65.0	± 9.6 %
		Y	6.23	74.94	21.41	<u> </u>	65.0	
10154-	LTE-FDD (SC-FDMA, 50% RB, 10 MHz,	Z	5.49	73.78	20.61		65.0	
CAF	QPSK) QPSK)	X	2.49	70.63	17.32	0.00	150.0	± 9.6 %
	<del> </del>	Y	2.26	68.57	16.06		150.0	
10155-	LTE EDD (CC EDMA 500) DD 40 MU	Z	2.24	69.92	16.77		150.0	
CAF	LTE-FDD (SC-FDMA, 50% RB, 10 MHz, 16-QAM)	X	2.77	69.07	16.79	0.00	150.0	± 9.6 %
<del></del>	<del></del>	Υ_	2.59	67.59	15.89		150.0	
10156-	LITE EDD (SO EDMA 500) DD 51111	Z	2.59	69.02	16.41		150.0	
CAF	LTE-FDD (SC-FDMA, 50% RB, 5 MHz, QPSK)	X	2.11	70.85	16.93	0.00	150.0	± 9.6 %
·		Υ	1.83	68.04	15.26		150.0	
40457	LTC CDD (0.0 DD)	Z	1.82	69.80	15.80		150.0	
10157- CAF	LTE-FDD (SC-FDMA, 50% RB, 5 MHz, 16-QAM)	Х	2.31	68.61	15.35	0.00	150.0	± 9.6 %
-		Ϋ́	2.08	66.62	14.16		150.0	
40450	175 500 100 500	Z	1.98	67.47	13.92		150.0	
10158- CAF	LTE-FDD (SC-FDMA, 50% RB, 10 MHz, 64-QAM)	X	2.92	69.17	16.92	0.00	150.0	± 9.6 %
		Y	2.75	67.77	16.06		150.0	<del></del>
40450	LTP FRE (A4 FEE)	Z	2.75	69.22	16.57		150.0	
10159- CAF	LTE-FDD (SC-FDMA, 50% RB, 5 MHz, 64-QAM)	X	2.44	69.17	15.69	0.00	150.0	± 9.6 %
<u> </u>		Y	2.19	67.06	14.45		150.0	
10160-	LITE FOR (CO FEB.)	Z	2.09	67.96	14.21		150.0	
CAE	LTE-FDD (SC-FDMA, 50% RB, 15 MHz, QPSK)	X	2. <del>9</del> 0	69.57	16.90	0.00	150.0	± 9.6 %
	<del></del>	Υ	2.74	68.24	16.05		150.0	
10161-	LTE EDD (SC EDMA FOX DD 45 17)	Z	2.70	69.25	16.60		150.0	
CAE	LTE-FDD (SC-FDMA, 50% RB, 15 MHz, 16-QAM)	X	3.05	67.98	16.35	0.00	150.0	± 9.6 %
	<del></del>	Y	2.93	66.95	15.69		150.0	
10162-	LITE EDD (SC EDMA 500) DE 45 TE	Z	2.86	67.77	16.01		150.0	
CAE	LTE-FDD (SC-FDMA, 50% RB, 15 MHz, 64-QAM)	X	3.15 	68.06	16.42	0.00	150.0	± 9.6 %
	<del></del>	Y	3.03	67.06	15.79		150.0	
10166-	LTE EDD (CC EDMA FOR DE LA FOR	Z	2.97	67.96	16.14		150.0	
CAF_	LTE-FDD (SC-FDMA, 50% RB, 1.4 MHz, QPSK)	X	3.67	69.77	19.22	3.01	150.0	± 9.6 %
	<del></del>	Υ	3.71	69.61	19.37		150.0	·-
10167	LTE EDD (OO ED) (CO	Z	3.45	70.11	19.35		150.0	
10167- CAF	LTE-FDD (SC-FDMA, 50% RB, 1.4 MHz, 16-QAM)	X	4.61	72.92	19.78	3.01	150.0	± 9.6 %
		Y	4.57	72.37	19.78		150.0	-
		Z						

10168- CAF	LTE-FDD (SC-FDMA, 50% RB, 1.4 MHz,	X	5.13	75.25	21.12	3.01	150.0	± 9.6 %
OA!	64-QAM)	Y	5.05	74.54	04.07		<u> </u>	
	<u> </u>	Z	5.13	74.54 77.22	21.07	<u> </u>	150.0	
10169- CAE	LTE-FDD (SC-FDMA, 1 RB, 20 MHz, QPSK)	X	3.12	70.03	21.87 19.37	3.01	150.0 150.0	± 9.6 %
		Υ	3.15	69.73	19.46		150.0	<del></del>
<del></del>		Z	2.86	69.57	19.15	<del>                                     </del>	150.0	
10170- CAE	LTE-FDD (SC-FDMA, 1 RB, 20 MHz, 16-QAM)	X	4.58	77.10	22.08	3.01	150.0	± 9.6 %
	<u> </u>	Υ	4.39	75.79	21.81		150.0	
10171-	LTE EDD (00 ED)	Ζ	4.44	78.23	22.53		150.0	
AAE	LTE-FDD (SC-FDMA, 1 RB, 20 MHz, 64-QAM)	Х	3.64 —	72.24	19.05	3.01	150.0	± 9.6 %
	<del> </del>	Y	3.59	71.47	18.98		150.0	
10172-	LTE-TDD (SC-FDMA, 1 RB, 20 MHz,	Z	3.36	72.39	19.02		150.0	
CAF	QPSK)	Х	12.64	100.34	31.84	6.02	65.0	± 9.6 %
	<del> </del>	Y	12.97	100.68	32.37		65.0	
10173-	LTE-TDD (SC-FDMA, 1 RB, 20 MHz,	Z	5.77	87.24	27.51	ļ <u> </u>	65.0	
CAF	16-QAM)	Х	36.96	114.71	33.67	6.02	65.0	± 9.6 %
	<del> </del>	<u>Y</u> .	30.92	112.16	33.64		65.0	
10174-	LTE-TDD (SC-FDMA, 1 RB, 20 MHz,	Z	22.36	108.00	31.61		65.0	
CAF	64-QAM)	X	22.92	104.35	30.17	6.02	65.0	± 9.6 %
	<del></del>	Y	21.96	104.04	30.70		65.0	_
10175-	LTE EDD (SC EDMA 4 DD 40 MU)	Z	11.65	95.24	27.25		65.0	
CAF	LTE-FDD (SC-FDMA, 1 RB, 10 MHz, QPSK)	X	3.08	69.68	19.10	3.01	150.0	± 9.6 %
	<del></del>	Y	3.11	69.39	19.20		150.0	
10176-	LTE EDD (CC EDMA 4 DD 40 MIL	Z	2.82	69.22	18.88		150.0	
CAF	LTE-FDD (SC-FDMA, 1 RB, 10 MHz, 16-QAM)	Х	4.59	77.13	22.09	3.01	150.0	± 9.6 %
	<del> </del>	Y	4.40	75.82	21.82		150.0	
10177-	LTE-FDD (SC-FDMA, 1 RB, 5 MHz,	<u>Z</u>	4.45	78.26	22.55		150.0	
CAH	QPSK)	X	3.11	69.85	19.21	3.01	150.0	± 9.6 %
	<del> </del>	Y	3.14	69.56	19.30		150.0	
10178-	LTE-FDD (SC-FDMA, 1 RB, 5 MHz, 16-	Z_	2.84	69.38	18.97		150.0	
CAF	QAM)	X	4.53	76.83	21.94	3.01	150.0	± 9.6 %
	<del></del>	Y	4.34	75.53	21.68		150.0	
10179- CAF	LTE-FDD (SC-FDMA, 1 RB, 10 MHz, 64-QAM)	X	4.39 4.06	77.99 74.50	22.42	3.01	150.0 150.0	± 9.6 %
		Y	3.95	73.49	20.26		150.0	
		Z	3.83	75.09	20.61		150.0	_
10180- CAF	LTE-FDD (SC-FDMA, 1 RB, 5 MHz, 64-QAM)	X	3.62	72.15	18.99	3.01	150.0	± 9.6 %
		Υ	3.58	71.38	18.93	_	150.0	
		Z	3.35	72.32	18.97		150.0	
10181- CAE	LTE-FDD (SC-FDMA, 1 RB, 15 MHz, QPSK)	X	3.10	69.83	19.20	3.01	150.0	± 9.6 %
		Ϋ́	3.13	69.54	19.29		150.0	
40400	LITE EDD VOC EDIAS	Z	2.84	69.36	18.97		150.0	
10182- CAE	LTE-FDD (SC-FDMA, 1 RB, 15 MHz, 16-QAM)	×	4.52	76.80	21.93	3.01	150.0	± 9.6 %
_		Υ	4.33	75.51	21.66		150.0	
40460	LITE EDD (OO ED)	Z	4.38	77.96	22.40		150.0	
10183- AAD	LTE-FDD (SC-FDMA, 1 RB, 15 MHz, 64-QAM)	X	3.62	72.12	18.97	3.01	150.0	± 9.6 %
		Υ	3.57	71.35	18.91		150.0	
		Z	<u>3.</u> 34	72.29	18.96		150.0	L

10184- CAE	LTE-FDD (SC-FDMA, 1 RB, 3 MHz, QPSK)	Х	3.11	69.88	19.22	3.01	150.0	± 9.6 %
		Y	3.14	69.58	19.32		150.0	
		ż	2.85	69.41	18.99	<del> </del>	150.0	
10185- CAE	LTE-FDD (SC-FDMA, 1 RB, 3 MHz, 16-QAM)	Х	4.54	76.88	21.97	3.01	150.0	± 9.6 %
		Υ	4.35	75.59	21.70		150.0	
		Z	4.41	78.06	22.45		150.0	
10186- AAE	LTE-FDD (SC-FDMA, 1 RB, 3 MHz, 64-QAM)	Х	3.64	72.20	19.01	3.01	150.0	± 9.6 %
	<u> </u>	Υ	3.59	71.42	18.95		150.0	
40407		Z	3.36	72.37	19.00		150.0	
10187- CAF	LTE-FDD (SC-FDMA, 1 RB, 1.4 MHz, QPSK)	X	3.12	69.93	19.28	3.01	150.0	± 9.6 %
		Υ	3.15	69.63	19.37		150.0	
10188-	LTE EDD (OO EDIA) A DD A ( )	Z	2.86	69.48	19.07		150.0	
CAF	LTE-FDD (SC-FDMA, 1 RB, 1.4 MHz, 16-QAM)	Х	4.72	77.70	22.40	3.01	150.0	± 9.6 %
<u> </u>		Υ	4.51	76.33	22.11		150.0	
10189-	LTE EDD (OC EDM) + DD + + + +	Z	4.61	78.98	22.92		150.0	
10189- AAF	LTE-FDD (SC-FDMA, 1 RB, 1.4 MHz, 64-QAM)	Х	3.73	72.70	19.32	3.01	150.0	± 9.6 %
	<del> </del>	Y	3.67	71.88	19.24		150.0	
10193-	JEEE 900 445 /UT Out - State O 5 M	Z	3.46	72.92	19.33		150.0	
CAC	IEEE 802.11n (HT Greenfield, 6.5 Mbps, BPSK)	Х	4.59	66.76	16.33	0.00	150.0	± 9.6 %
ļ	<del></del>	Υ	4.55	66.31	16.09		150.0	
10194-	1555 900 445 (UT On 15 14 90 14)	Z	4.42	66.80	16.19		150.0	
CAC_	IEEE 802.11n (HT Greenfield, 39 Mbps, 16-QAM)	X	4.77	67.10	16.45	0.00	150.0	± 9.6 %
		Y_	4.74	66.66	16.21		150.0	
10105	VEEL 000 44 /VE O	Z	4.58	67.08	16.32		150.0	
10195- CAC	IEEE 802.11n (HT Greenfield, 65 Mbps, 64-QAM)	Х	4.82	67.12	16.46	0.00	150.0	± 9.6 %
		Υ	4.78	66.69	16.22		150.0	
10100	IEEE 000 44 (IEEE	Z	4.62	67.10	16.34		150.0	
10196- CAC	IEEE 802.11n (HT Mixed, 6.5 Mbps, BPSK)	X	4.60	66.84	16.36	0.00	150.0	±9.6 %
		Υ	4.56	66.40	16.12		150.0	
40407		Z	4.41	66.83	16.20		150.0	
10197- CAC	IEEE 802.11n (HT Mixed, 39 Mbps, 16-QAM)	X	4.79	67.12	16.46	0.00	150.0	± 9.6 %
		Υ	4.75	66.69	16.22		150.0	
10198-	JEEE 900 145 / JEAN OF AU	Z	4.59	67.09	16.33		150.0	
CAC	IEEE 802.11n (HT Mixed, 65 Mbps, 64- QAM)	X	4.82	67.14	16.47	0.00	150.0	± 9.6 %
		\ \ \	4.78	66.71	16.24		150.0	
10219-	IEEE 802.11n (HT Mixed, 7.2 Mbps,	Z	4.61	67.11	16.35		150.0	
CAC	BPSK)	X	4.55	66.86	16.33	0.00	150.0	± 9.6 %
	<del> </del>	Y	4.51	66.41	16.08		150.0	
10220-	IEEE 802.11n (HT Mixed, 43.3 Mbps, 16-	Z	4.37	66.86	16.17	<u> </u>	150.0	
CAC	QAM)	X	4.79	67.10	16.45	0.00	150.0	±9.6 %
		Y	4.75	66.67	16.22	ļ	150.0	_
10221- CAC	IEEE 802.11n (HT Mixed, 72.2 Mbps, 64-QAM)	X	4.58 4.83	67.05 67.06	16.32 16.45	0.00	150.0 150.0	± 9.6 %
		Υ	4.79	66.64	10.00		450.0	
	<del></del>	Z	4.62	67.04	16.23		150.0	
10222-	IEEE 802.11n (HT Mixed, 15 Mbps,	X	5.14		16.33	0.00	150.0	<del></del>
CAC	BPSK)			67.26	16.55	0.00	150.0	± 9.6 %
	<del></del>	Ŷ	5.11	66.90	16.36		150.0	
		<u>Z</u>	4.97	67.15	16.43		150.0	

10223-	IEEE 802.11n (HT Mixed, 90 Mbps, 16-	T 52			<del>,</del>			_
CAC	QAM)	X	5.45	67.43	16.65	0.00	150.0	± 9.6 %
<u> </u>	<del></del>	Y	5.45	67.18	16.52		150.0	
10224-	IEEE 802.11n (HT Mixed, 150 Mbps, 64-	Z	5.25	67.35	16.55		150.0	
CAC	QAM)	X	5.19	67.37	16.53	0.00	150.0	± 9.6 %
	<del> </del>	Y	5.15	66.99	16.33		150.0	
10225-	LIMITE COD (LICENA)	Z	5.01	67.26	16.42		150.0	<u> </u>
CAB	UMTS-FDD (HSPA+)	X	2.89	66.55	15.78	0.00	150.0	± 9.6 %
	<u> </u>	Y	2.80	6 <u>5.7</u> 1	15.24		150.0	
10226-	LTE TOO (OO ED) (A 1 ED)	Z	2.72	66.49	15.32		150.0	
CAA	LTE-TDD (SC-FDMA, 1 RB, 1.4 MHz, 16-QAM)	X	42.12	117.30	34.47	6.02	65.0	± 9.6 %
		Y	34.39	114.35	34.35		65.0	
10227-	LITE TOP (00 FDIA 4 PP	Z	25.78	110.75	32.49		65.0	
CAA	LTE-TDD (SC-FDMA, 1 RB, 1.4 MHz, 64-QAM)	X	33.34	110.83	32.01	6.02	65.0	± 9.6 %
		Υ	29.14	109.23	32.25		65.0	
10000	LITE TOP (OO FD)	Z	23.91	107.08	30.63		65.0	
10228- CAA	LTE-TDD (SC-FDMA, 1 RB, 1.4 MHz, QPSK)	X	15.66	105.06	33.38	6.02	65.0	± 9.6 %
	<del></del>	Υ	15.84	105.37	33.95		65.0	
40000	LITE TOD (DO DO	Z	7.75	93.33	29.68	<u> </u>	65.0	
10229- CAC	LTE-TDD (SC-FDMA, 1 RB, 3 MHz, 16-QAM)	Х	37.28	114.84	33.72	6.02	65.0	± 9.6 %
		Υ	31.13	112.26	33.67		65.0	<del></del>
40000		Z	22.62	108.17	31.67		65.0	-
10230- CAC	LTE-TDD (SC-FDMA, 1 RB, 3 MHz, 64-QAM)	X	29.88	108.76	31.36	6.02	65.0	± 9.6 %
		Y	26.58	107.43	31.66		65.0	
		Z	20.85	104.61	29.86		65.0	<del></del>
10231- CAC	LTE-TDD (SC-FDMA, 1 RB, 3 MHz, QPSK)	X	14.65	103.59	32.85	6.02	65.0	± 9.6 %
		Y	14.88	103.95	33.43		65.0	
_		Z	7.34	92.15	29.19		65.0	
10232- CAE	LTE-TDD (SC-FDMA, 1 RB, 5 MHz, 16-QAM)	X	37.25	114.84	33.71	6.02	65.0	± 9.6 %
		Ý	31.10	112.26	33.67		65.0	<del></del>
		Z	22.58	108.16	31.67		65.0	
10233- CAE	LTE-TDD (SC-FDMA, 1 RB, 5 MHz, 64-QAM)	Х	29.82	108.74	31.35	6.02	65.0	± 9.6 %
		Υ	26.53	107.41	31.66		65.0	
		Ž	20.76	104.56	29.85	<u>-</u>	65.0	
10234- CAE	LTE-TDD (SC-FDMA, 1 RB, 5 MHz, QPSK)	×	13.83	102.21	32.30	6.02	65.0	± 9.6 %
		Y	14.10	102.64	32.91		65.0	
		Z	7.03	91.14	28.71	<del></del>	65.0	
10235- CAE	LTE-TDD (SC-FDMA, 1 RB, 10 MHz, 16-QAM)	Х	37.39	114.93	33.74	6.02	65.0	± 9.6 %
		_Y	31.21	112.34	33.70		65.0	
		Z	22.65	108.24	31.69		65.0	
10236- CAE	LTE-TDD (SC-FDMA, 1 RB, 10 MHz, 64-QAM)	X	30.43	109.05	31.43	6.02	65.0	± 9.6 %
		Υ	27.03	107.71	31.73		65.0	
		Z	21.22	104.87	29.93		65.0	
10237- CAE	LTE-TDD (SC-FDMA, 1 RB, 10 MHz, QPSK)	Х	14.73	103.74	32.90	6.02	65.0	± 9.6 %
		Υ	14.96	104.11	33.48		65.0	
		Z	7.35	92.21	29.22		65.0	
10238- CAE	LTE-TDD (SC-FDMA, 1 RB, 15 MHz, 16-QAM)	X	37.20	114.83	33.71	6.02	65.0	± 9.6 %
		Y	31.07	112.26	33.67	-	65.0	
			01.01	1 2 20	JJ.07		יו כסן	

10239- CAE	LTE-TDD (SC-FDMA, 1 RB, 15 MHz, 64-QAM)	Х	29.73	108.72	31.35	6.02	65.0	± 9.6 %
		Υ	26.48	107.40	31.66		65.0	<del>                                     </del>
		Z	20.66	104.50	29.83		65.0	
10240- CAE	LTE-TDD (SC-FDMA, 1 RB, 15 MHz, QPSK)	X	14.67	103.66	32.88	6.02	65.0	± 9.6 %
		Υ	14.89	104.03	33.46		65.0	
		Z	7.33	92.17	29.20		65.0	
10241- CAA	LTE-TDD (SC-FDMA, 50% RB, 1.4 MHz, 16-QAM)	X	8.22	81.62	25.84	6.98	65.0	± 9.6 %
		Υ	8.21	81.11	25.93	_	65.0	- <u>-</u>
		Z	7.55	81.89	25.74		65.0	
10242- C <u>AA</u>	LTE-TDD (SC-FDMA, 50% RB, 1.4 MHz, 64-QAM)	X	7.60	79.92	25.06	6.98	65.0	± 9.6 %
		Υ	7.70	79.68	25.24		65.0	
		Z	6.63	79.21	24.57		65.0	
10243- CAA	LTE-TDD (SC-FDMA, 50% RB, 1.4 MHz, QPSK)	Х	6.06	76.28	24.43	6.98	65.0	± 9.6 %
		Y	6.20	76.29	24.69		65.0	
		Ζ	5.27	75.02	23.70		65.0	
10244- CAC	LTE-TDD (SC-FDMA, 50% RB, 3 MHz, 16-QAM)	Х	6.94	79.13	20.40	3.98	65.0	± 9.6 %
		Y	7.61	80.93	21.65		65.0	
10015		Z	4.63	73.01	16.54		65.0	
10245- CAC	LTE-TDD (SC-FDMA, 50% RB, 3 MHz, 64-QAM)	Х	6.74	78.35	20.03	3.98	65.0	± 9.6 %
		Υ	7.38	80.11	21.28		65.0	
<del></del>		Z	4.46	72.20	16.14		65.0	-
10246- CAC	LTE-TDD (SC-FDMA, 50% RB, 3 MHz, QPSK)	X	8.26	86.16	23.38	3.98	65.0	± 9.6 %
	<u> </u>	Υ	7.07	83.23	22.34		65.0	
		Z	4.76	77.46	19.00		65.0	<del>-</del>
10247- CAE	LTE-TDD (SC-FDMA, 50% RB, 5 MHz, 16-QAM)	X	5.60	76.50	20.35	3.98	65.0	± 9.6 %
		Υ	5.37	75.45	19.96		65.0	_
		Z	4.29	72.64	17.71		65.0	
10248- CAE	LTE-TDD (SC-FDMA, 50% RB, 5 MHz, 64-QAM)	X	5.54	75.70	19.98	3.98	65.0	± 9.6 %
		Υ	5.35	74.79	19.65		65.0	
		Z	4.24	71.91	17.36		65.0	
10249- CAE	LTE-TDD (SC-FDMA, 50% RB, 5 MHz, QPSK)	X	9.19	88.24	24.95	3.98	65.0	± 9.6 %
	<u> </u>	Υ	7.96	85.32	23.90		65.0	
40000		Ζ	6.28	82.28	22.02		65.0	
10250- CAE	LTE-TDD (SC-FDMA, 50% RB, 10 MHz, 16-QAM)	X	6.20	77.76	22.32	3.98	65.0	± 9.6 %
	<del></del>	Υ	6.01	76.85	21.97		65.0	
10057	LT5 700 (00 == 1)	Z	5.20	75.42	20.86		65.0	
10251- _CAE	LTE-TDD (SC-FDMA, 50% RB, 10 MHz, 64-QAM)	Х	5.85 	75.32	20.92	3.98	65.0	± 9.6 %
	<del></del>	Υ	5.73	74.58	20.63		65.0	
40050	LTS TOD (00 FD)	Z	4.92	73.12	19.45		65.0	
10252- CAE	LTE-TDD (SC-FDMA, 50% RB, 10 MHz, QPSK)	X	8.09	84.95	24.58	3.98	65.0	± 9.6 %
	<u> </u>	Y	7.42	82.94	23.81		65.0	
10050	LITE TOP (00 FPM)	Z	6.31	81.52	22.96		65.0	
10253- CAE	LTE-TDD (SC-FDMA, 50% RB, 15 MHz, 16-QAM)	Х	5.80	74.00	20.63	3.98	65.0	± 9.6 %
		Y	5.72	73.40	20.39		65.0	
10051	LITE TOP (00 Providence)	Z	5.04	72.28	19.52		65.0	
10254- CAE	LTE-TDD (SC-FDMA, 50% RB, 15 MHz, 64-QAM)	Х	6.14	74.84	21.30	3.98	65.0	± 9.6 %
		1						<del></del>
	<del>-</del>	Υ	6.05	74.22	21.07		65.0	

10255- CAE	LTE-TDD (SC-FDMA, 50% RB, 15 MHz, QPSK)	Х	6.81	79.50	22.67	3.98	65.0	± 9.6 %
		Y	6.50	78.25	22.16	<del> </del>	65.0	<del> </del> -
		Z	5.72	77.37	21.59		65.0	+
10256- CAA	LTE-TDD (SC-FDMA, 100% RB, 1.4 MHz, 16-QAM)	X	5.54	75.38	17.88	3.98	65.0	± 9.6 %
		Y	6.45	78.02	19.55		65.0	<del> </del>
<del></del>		Z	3.15	67.52	12.83		65.0	<del> </del>
10257- CAA	LTE-TDD (SC-FDMA, 100% RB, 1.4 MHz, 64-QAM)	X	5.31	74.31	17.34	3.98	65.0	± 9.6 %
		Y	6.14	76.80	18.96		65.0	<del>                                     </del>
		Z	3.05	66.79	12.37		65.0	<del></del>
10258- CAA	LTE-TDD (SC-FDMA, 100% RB, 1.4 MHz, QPSK)	X	6.24	81.13	20.76	3.98	65.0	± 9.6 %
	<u> </u>	Υ	5.52	78.91	19.97		65.0	<del> </del>
10050		Z	3.09	70.62	15.05		65.0	-
10259- CAC	LTE-TDD (SC-FDMA, 100% RB, 3 MHz, 16-QAM)	X	5.84	76.93	21.04	3.98	65.0	± 9.6 %
<del></del>		Y	5.63	75.94	20.66	-	65.0	
10000	LTE TOP (OR TOUR	Z	4.68	73.82	18.92		65.0	
10260- CAC	LTE-TDD (SC-FDMA, 100% RB, 3 MHz, 64-QAM)	X	5.84	76.54	20.88	3.98	65.0	± 9.6 %
	<del> </del>	Y	5.65	75.62	20.54		65.0	
10004	LTE TOP (00 ET)	Z	4.68	73.47	18.76		65.0	
10261- CAC	LTE-TDD (SC-FDMA, 100% RB, 3 MHz, QPSK)	X	7.94	85.32	24.30	3.98	65.0	± 9.6 %
	<u> </u>	Υ	7.17	83.07	23.45		65.0	<del> </del>
		Z_	5.90	80.89	22.01		65.0	
10262- CAE	LTE-TDD (SC-FDMA, 100% RB, 5 MHz, 16-QAM)	X	6.19	77.72	22.28	3.98	65.0	± 9.6 %
		Υ	6.00	76.81	21.93		65.0	
		Z	5.19	75.36	20.81		65.0	
10263- CAE	LTE-TDD (SC-FDMA, 100% RB, 5 MHz, 64-QAM)	X	5.84	75.30	20.91	3.98	65.0	± 9.6 %
		Y	5.72	74.57	20.63		65.0	
		Z	4.91	73.09	19.44		65.0	
10264- CAE	LTE-TDD (SC-FDMA, 100% RB, 5 MHz, QPSK)	X	8.00	84.72	24.48	3.98	65.0	± 9.6 %
		Y	7.34	82.73	23.71		65.0	
		Z	6.24	81.28	22.84		65.0	
10265- CAE	LTE-TDD (SC-FDMA, 100% RB, 10 MHz, 16-QAM)	Х	5.98	74.73	20.93	3.98	65.0	± 9.6 %
		Y	5.89	74.12	20.69		65.0	
		Z	5.12	72.74	19.78		65.0	
10266- _CAE	LTE-TDD (SC-FDMA, 100% RB, 10 MHz, 64-QAM)	Х	6.33	75.56	21.64	3.98	65.0	± 9.6 %
		Υ	6.22	74.93	21.40		65.0	
1005		Z	5.49	73.76	20.60		65.0	
10267- CAE	LTE-TDD (SC-FDMA, 100% RB, 10 MHz, QPSK)	X	7.32	80.56	22.82	3.98	65.0	± 9.6 %
		Y	6.92	79.16	22.26		65.0	
40000		Z	6.05	78.17	21.72		65.0	
10268- CAE	LTE-TDD (SC-FDMA, 100% RB, 15 MHz, 16-QAM)	X	6.52	74.24	21.04	3.98	65.0	± 9.6 %
<u>-</u>	<u> </u>	Y	6.45	73.73	20.85		65.0	
40000	LITE TOP (OO FELL)	Z	<u>5.</u> 74	72.63	20.16		65.0	
10269- CAE	LTE-TDD (SC-FDMA, 100% RB, 15 MHz, 64-QAM)	Х	6.46	73.71	20.87	3.98	65.0	± 9.6 %
	<del> </del>	Υ	6.39	73.22	20.69		65.0	
40070	LITE TOP (0.0 Service)	Z	5.73	72.22	20.02		65.0	
10270- CAE	LTE-TDD (SC-FDMA, 100% RB, 15 MHz, QPSK)	Х	6.79	76.82	21.42	3.98	65.0	± 9.6 %
		Υ	6.57	75.90	21.04		65.0	<u> </u>
		Z	5.88	75.11	20.59		65.0	

10274-	UMTS-FDD (HSUPA, Subtest 5, 3GPP	Х	2.66	66.98	15.73	0.00	150.0	± 9.6 %
CAB	Rel8.10)	ļ. <u>.</u> .			<u> </u>			
	<del> </del>	Y	2.54	65.90	15.04		150.0	
10275-	LIMTO EDD (HOUDA O L. A. CODD	Z	2.55	67.07	15.35	<u> </u>	150.0	
CAB	UMTS-FDD (HSUPA, Subtest 5, 3GPP Rel8.4)	X	1.78	69.77	16.72	0.00	150.0	± 9.6 %
		Y	1.55	67.13	15.03		150.0	
400==		Z	1.62	69.04	16.02		150.0	
10277- CAA	PHS (QPSK)	Х	2.12	61.97	7.55	9.03	50.0	± 9.6 %
		Y	2.25	62.30	7.96		50.0	1
40070	PILO (O DOLG PILO O DOLG PILO PILO DOLG PILO DOLG PILO DOLG PILO PILO PILO PILO PILO PILO PILO PILO	Z	1.72	60.31	5.78		50.0	
10278- CAA	PHS (QPSK, BW 884MHz, Rolloff 0.5)	X	10.93	86.19	21.29	9.03	50.0	± 9.6 %
	<del></del>	Y	9.64	84.41	20.95		50.0	
10279-	PLIC (OPOIS BUY 00 AND 1 TO 10 AND 10	Z	3.57	69.00	13.15		50.0	
10279- CAA	PHS (QPSK, BW 884MHz, Rolloff 0.38)	X	11.22	86.49	21.46	9.03	50.0	± 9.6 %
		Y	9.91	84.71	21.11		50.0	
40000		Z	3.69	69.35	13.38		50.0	
10290- AAB	CDMA2000, RC1, SO55, Full Rate	Х	1.95	72.86	16.32	0.00	150.0	± 9.6 %
		Υ	1.38	67.46	13.46		150.0	
40004	00000	Z	1.34	68.81	13.27		150.0	
10291- AAB	CDMA2000, RC3, SO55, Full Rate	Х	1.06	69.47	14.79	0.00	150.0	± 9.6 %
	_ <del></del>	Y	0.76	64.53	11.71		150.0	
40000		Z	0.76	66.05	11.81		150.0	
10292- AAB	CDMA2000, RC3, SO32, Full Rate	X	1.83	78.35	18.94	0.00	150.0	± 9.6 %
		Y	0.91	67.73	13.68		150.0	<del></del>
<del></del>		Z	1.34	73.93	15.68		150.0	
10293- AAB	CDMA2000, RC3, SO3, Full Rate	X	4.73	93.04	24.47	0.00	150.0	± 9.6 %
	<u> </u>	Υ	1.31	72.72	16.40		150.0	
40005		Z .	6.43	94.81	23.11		150.0	
10295- AAB	CDMA2000, RC1, SO3, 1/8th Rate 25 fr.	Х	10.60	89.87	26.40	9.03	50.0	± 9.6 %
		Υ	10.25	88.78	26.08		50.0	<del>-</del> -
1000		Z	12.25	89.80	24.68		50.0	
10297- AAD	LTE-FDD (SC-FDMA, 50% RB, 20 MHz, QPSK)	Х	2.99	71.06	17.36	0.00	150.0	± 9.6 %
·		Υ	2.73	69.18	16.24		150.0	
10000		Z	2.72	70.32	16.96		150.0	
10298- AAD	LTE-FDD (SC-FDMA, 50% RB, 3 MHz, QPSK)	Х	1.90	70.47	15.90	0.00	150.0	± 9.6 %
		Υ	1.56	67.01	13.91		150.0	
10299-	LTE EDD (OO TELL)	Z_	1.44	67.67	13.50		150.0	-
10299- AAD	LTE-FDD (SC-FDMA, 50% RB, 3 MHz, 16-QAM)	X	3.07	71.64	15.53	0.00	150.0	± 9.6 %
		Υ	3.23	72.42	16.33		150.0	
10200	LITE EDD (OO ED)	Z	2.17	67.61	12.32		150.0	
10300- _AAD	LTE-FDD (SC-FDMA, 50% RB, 3 MHz, 64-QAM)	X	2.19	66.26	12.34	0.00	150.0	± 9.6 %
	·	Ϋ́	2.31	66.80	13.02		150.0	
10201	IEEE 000 40 1171 1271	Z	1.57	63.33	9.50		150.0	
10301- AAA	IEEE 802.16e WiMAX (29:18, 5ms, 10MHz, QPSK, PUSC)	Х	4.82	65.43	17.57	4.17	50.0	± 9.6 %
		Υ	4.87	65.32	17.50		50.0	
40000	U-55 000 10	Z	4.60	65.72	17.49		50.0	
10302- AAA	IEEE 802.16e WIMAX (29:18, 5ms, 10MHz, QPSK, PUSC, 3 CTRL symbols)	X	5.31	66.17	18.35	4.96	50.0	± 9.6 %
	<u> </u>	Ÿ	5.36	66.00	18.25		50.0	<del></del>
	_ · _ <del>_ ·</del>	Ż	5.00	66.00	18.02		30.0	<u></u>

10303-	IEEE 902 46- WENANY (04 45 5							
AAA	IEEE 802.16e WIMAX (31:15, 5ms, 10MHz, 64QAM, PUSC)	X	5.06	65.83	18.21	4.96	50.0	± 9.6 %
		Y	5.11	65.70	18.12		50.0	
10304-	IEEE 000 40. WILLIAM 100	Z	4.75	65.61	17.82		50.0	<del>                                     </del>
AAA	IEEE 802.16e WiMAX (29:18, 5ms, 10MHz, 64QAM, PUSC)	X	4.87	65.69	17.69	4.17	50.0	± 9.6 %
	<del>-  </del>	ΙÝ	4.90	65.47	17.55		50.0	<del></del>
40005	IEEE CO. 40 AMERICAN	Z	4.58	65.56	17.35		50.0	
10305- AAA	IEEE 802.16e WiMAX (31:15, 10ms, 10MHz, 64QAM, PUSC, 15 symbols)	X	4.43	67.35	19.83	6.02	35.0	± 9.6 %
		Υ	4.56	67.70	19.98		35.0	<del></del>
10306-	IEEE 000 40 James 40	Z	4.15	67.17	19.10		35.0	<u> </u>
AAA	IEEE 802.16e WiMAX (29:18, 10ms, 10MHz, 64QAM, PUSC, 18 symbols)	X	4.77	66.43	19.36	6.02	35.0	± 9.6 %
	<u> </u>	Y	4.86	66.61	19.45		35.0	
10007	IEEE 000 40 NWW	Z	4.49	66.31	18.82		35.0	<del>                                     </del>
10307- AAA	IEEE 802.16e WiMAX (29:18, 10ms, 10MHz, QPSK, PUSC, 18 symbols)	Х	4.67	66.65	19.36	6.02	35.0	± 9.6 %
<del></del>		Υ	4.78	66.88	19.46		35.0	
10308-	IEEE 900 40 AND	Z	4.37	66.39	18.75		35.0	
AAA 	IEEE 802.16e WIMAX (29:18, 10ms, 10MHz, 16QAM, PUSC)	Х	4.64	66.81	19.48	6.02	35.0	± 9.6 %
		Y	4.74	67.03	19.58		35.0	
10309-	1555 000 40- 147544 V 105 10 15	Z	4.35	66.60	18.90		35.0	
AAA	IEEE 802.16e WIMAX (29:18, 10ms, 10MHz, 16QAM, AMC 2x3, 18 symbols)	X	4.84 	66.72	19.54	6.02	35.0	± 9.6 %
		Υ	4.94	66.92	19.63		35.0	
40040	IEEE 000 40 ANII MAAAA	Z	4.52	66.47	18.95		35.0	
10310- AAA	IEEE 802.16e WIMAX (29:18, 10ms, 10MHz, QPSK, AMC 2x3, 18 symbols)	Х	4.71	66.49	19.33	6.02	35.0	± 9.6 %
	·	L Y	4.81	66.68	19.42		35.0	
10011		Z	4.43	66.37	18.80		35.0	_
10311- AAD	LTE-FDD (SC-FDMA, 100% RB, 15 MHz, QPSK)	X	3.36	70.26	16.95	0.00	150.0	± 9.6 %
		Y	3.08	68.46	15.91		150.0	
		Z	3.08	69.51	16.57		150.0	
10313- AAA	IDEN 1:3	X	5.95	81.40	19.48	6.99	70.0	± 9.6 %
		Y	4.30	76.35	17.48		70.0	
		Z	3.21	73.80	16.43		70.0	
10314- AAA	iDEN 1:6	X	12.17	97.07	27.72	10.00	30.0	± 9.6 %
		Y	7.44	87.94	24.60		30.0	<del></del>
		Z	6.18	85.76	23.72		30.0	
10315- AAB	IEEE 802.11b WiFi 2.4 GHz (DSSS, 1 Mbps, 96pc duty cycle)	X	1.10	64.61	16.02	0.17	150.0	± 9.6 %
		Y	1.01	63.21	14.85		150.0	-
		Z	1.05	64.14	15.48		150.0	
10316- AAB	IEEE 802.11g WiFi 2.4 GHz (ERP- OFDM, 6 Mbps, 96pc duty cycle)	Х	4.65	66.81	16.47	0.17	150.0	± 9.6 %
		Υ	4.62	66.42	16.27		150.0	
	<u> </u>	Z	4.46	66.78	16.31		150.0	
10317- AAC	IEEE 802.11a WiFi 5 GHz (OFDM, 6 Mbps, 96pc duty cycle)	X.	4.65	66.81	16.47	0.17	150.0	± 9.6 %
	<del></del>	Y	4.62	66.42	16.27		150.0	
40400	LEEF COD 44	Z	4.46	66.78	16.31		150.0	
10400- AAD	IEEE 802.11ac WiFi (20MHz, 64-QAM, 99pc duty cycle)	X	4.78	67.16	16.44	0.00	150.0	± 9.6 %
	<u> </u>	Υ	4.74	66.73	16.21		150.0	
40/04	UEEE 000 44	Z	4.55	67.11	16.31		150.0	
10401- AAD	IEEE 802.11ac WiFi (40MHz, 64-QAM, 99pc duty cycle)	X	5.43	67.23	16.53	0.00	150.0	± 9.6 %
		Υ	5.42	66.92	16.38		150.0	
		Z	5.24	67.11	16.40		150.0	

10402- AAD	IEEE 802.11ac WiFi (80MHz, 64-QAM, 99pc duty cycle)	Х	5.71	67.66	16.59	0.00	150.0	± 9.6 %
		Y	5.70	67.34	16.43	<del>-</del>	150.0	<del></del>
		Z	5.52	67.48	16.45		150.0	
10403- AAB	CDMA2000 (1xEV-DO, Rev. 0)	X	1.95	72.86	16.32	0.00	115.0	± 9.6 %
		Y	1.38	67.46	13.46		115.0	
		Z	1.34	68.81	13.27		115.0	
10404- AAB	CDMA2000 (1xEV-DO, Rev. A)	Х	1.95	72.86	16.32	0.00	115.0	± 9.6 %
	<u> </u>	Y	1.38	67.46	13.46		115.0	
40.00		Z	1.34	68.81	13.27		115.0	
10406- AAB	CDMA2000, RC3, SO32, SCH0, Full Rate	X	100.00	122.38	30.73	0.00	100.0	± 9.6 %
		Y	81.48	123.67	32.28		100.0	
10110		Z	100.00	114.83	26.66		100.0	
10410- AAE	LTE-TDD (SC-FDMA, 1 RB, 10 MHz, QPSK, UL Subframe=2,3,4,7,8,9, Subframe Conf=4)	X	100.00	123.65	31.04	3.23	80.0	± 9.6 %
<del></del>	<u> </u>	Υ	100.00	127.30	33.02		80.0	1 —
101:=	<u> </u>	Z	100.00	122.18	29.60		80.0	<u> </u>
10415- AAA	IEEE 802.11b WiFi 2.4 GHz (DSSS, 1 Mbps, 99pc duty cycle)	X	1.02	63.74	15.40	0.00	150.0	± 9.6 %
		Υ	0.94	62.36	14.20		150.0	
40.440		Z	0.99	63.49	14.99		150.0	
10416- AAA	IEEE 802.11g WiFi 2.4 GHz (ERP- OFDM, 6 Mbps, 99pc duty cycle)	X	4.59	66.79	16.39	0.00	150.0	± 9.6 %
		Y	4.55	66.36	16.15		150.0	
40/45		Z	4.42	66.82	16.27		150.0	
10417- _AAB	IEEE 802.11a/h WiFi 5 GHz (OFDM, 6 Mbps, 99pc duty cycle)	X	4.59	66.79	16.39	0.00	150.0	± 9.6 %
	<u> </u>	Y	4.55	66.36	16.15		150.0	
	· <del> </del>	Z	4.42	66.82	16.27		150.0	
10418- AAA	IEEE 802.11g WiFi 2.4 GHz (DSSS- OFDM, 6 Mbps, 99pc duty cycle, Long preambule)	Х	4.58	66.96	16.41	0.00	150.0	± 9.6 %
	·	Υ	4.54	66.49	16.15		150.0	
40440		Z	4.42	67.01	16.31	-	150.0	
10419- AAA	IEEE 802.11g WiFi 2.4 GHz (DSSS- OFDM, 6 Mbps, 99pc duty cycle, Short preambule)	X	4.61	66.90	16.41	0.00	150.0	± 9.6 %
		Υ	4.56	66.45	16.16		150.0	
40.000		Z	4.43	66.95	16.30	<u> </u>	150.0	
10422- AAB	IEEE 802.11n (HT Greenfield, 7.2 Mbps, BPSK)	X	4.73	66.90	16.41	0.00	150.0	± 9.6 %
<del></del>	<del> </del>	Y	4.69	66.47	16.18		150.0	
10400	IEEE OOD 44 WIT 6	Z	4.54	66.92	16.31		150.0	
10423- AAB	IEEE 802.11n (HT Greenfield, 43.3 Mbps, 16-QAM)	X	4.91	67.24	16.54	0.00	150.0	± 9.6 %
		Υ	4.87	66.82	16.31		150.0	
10424	IEEE 000 44- 01T 0	Z	4.68	67.21	16.40		150.0	
10424- AAB	IEEE 802.11n (HT Greenfield, 72.2 Mbps, 64-QAM)	Х	4.82	67.19	16.51	0.00	150.0	± 9.6 %
	<del> </del>	Y	4.79	66.76	16.28		150.0	
10425-	IEEE 902 11n /UT Consession 45 by	Z	4.61	67.16	16.38		150.0	
AAB	IEEE 802.11n (HT Greenfield, 15 Mbps, BPSK)	X	5.41	67.47	16.65	0.00	150.0	± 9.6 %
	<del></del>	<u>Y</u>	5.40	67.17	16.50		150.0	
10426-	IEEE 900 44	Z	5.21	67.35	16.53		150.0	
AAB	IEEE 802.11n (HT Greenfield, 90 Mbps, 16-QAM)	X	5.41	67.47	16.65	0.00	150.0	± 9.6 %
		Y	5.40	67.19	16.50		150.0	
	1	Z	5.23	67.42	16.56		150.0	

10427- AAB	IEEE 802.11n (HT Greenfield, 150 Mbps, 64-QAM)	X	5.42	67.47	16.64	0.00	150.0	± 9.6 %
		Y	5.41	67.16	16.48	<del> </del>	450.0	<del>  -</del>
		Ż	5.22	67.32	16.51	<del> </del>	150.0	<del> </del> -
10430- AAC	LTE-FDD (OFDMA, 5 MHz, E-TM 3.1)	Х	4.40	71.17	18.58	0.00	150.0 150.0	± 9.6 %
	<del>-</del>	Y	4.23	70.08	17.99		150.0	<del> </del>
10101		L Z ¯	4.30	72.10	18.56	<del>                                     </del>	150.0	<del> </del>
10431- AAC	LTE-FDD (OFDMA, 10 MHz, E-TM 3.1)	X	4.31	67.42	16.46	0.00	150.0	± 9.6 %
		Υ	4.26	66.88	16.15		150.0	<u></u>
10432-	LTE EDD (OFBLIA)	Z	4.07	67.45	16.24		150.0	
AAC	LTE-FDD (OFDMA, 15 MHz, E-TM 3.1)	X	4.60	67.26	16.49	0.00	150.0	± 9.6 %
	<del>                                     </del>	Y	4.56	66.79	16.22		150.0	
10433-	LTE EDD (CEDMA COARS)	Z	4.38	67.26	16.33		150.0	
AAC	LTE-FDD (OFDMA, 20 MHz, E-TM 3.1)	X	4.84	67.23	16.53	0.00	150.0	± 9.6 %
		Υ	4.80	66.80	16.30		150.0	
10434-	MAY ODNAM (DO Tarrista de la casa	Z	4.63	67.20	16.40		150.0	
10434- AAA	W-CDMA (BS Test Model 1, 64 DPCH)	X	4.54	72.17	18.64	0.00	150.0	± 9.6 %
	<del></del>	Υ	4.31	70.81	17.94		150.0	
10435-	LITE TOD (CO EDIMA 4 ET CO STILL	Z	4.47	73.20	18.53		150.0	
10435- AAE	LTE-TDD (SC-FDMA, 1 RB, 20 MHz, QPSK, UL Subframe=2,3,4,7,8,9)	X	100.00	123.43	30.93	3.23	80.0	± 9.6 %
	<del></del>	Y	100.00	127.09	32.93		80.0	
10447-	LITE EDD (OFDIA) E MIL E TOLO	Z	100.00	121.88	29.46		80.0	
AAC AAC	LTE-FDD (OFDMA, 5 MHz, E-TM 3.1, Clipping 44%)	X	3.63 	67.60	15.97	0.00	150.0	± 9.6 %
	<del> </del>	Υ _	3.55	66.82	15.51		150.0	
40440	1 TE ED 2 (O ED 2)	<u>Z</u>	3.36	67.49	15.39		150.0	_
10448- AAC	LTE-FDD (OFDMA, 10 MHz, E-TM 3.1, Clippin 44%)	X	4.14 	67.21	16.33	0.00	150.0	± 9.6 %
<del></del>	<del></del>	Υ	4.08	66.64	16.00		150.0	
10449-	LTE EDD (OFDIA) 45 MILES	Ζ	3.93	67.24	16.11		150.0	
AAC AAC	LTE-FDD (OFDMA, 15 MHz, E-TM 3.1, Cliping 44%)	Х	4.40	67.10	16.39	0.00	150.0	± 9.6 %
		Υ	4.35	66.60	16.11		150.0	
40450	LTC FDD (OFD)	_Z	4.21	67.10	16.24		150.0	
10450- AAC	LTE-FDD (OFDMA, 20 MHz, E-TM 3.1, Clipping 44%)	X	4.59	67.00	16.40	0.00	150.0	± 9.6 %
		Υ	4.54	66.54	16.14		150.0	
40454	W ODIA (DO T	<u>Z</u>	4.41	66.98	16.27		150.0	
10451- AAA	W-CDMA (BS Test Model 1, 64 DPCH, Clipping 44%)	Х	3.56	67.91	15.68	0.00	150.0	± 9.6 %
<del></del>	<del></del>	Y	3.45	67.01	<u>15</u> .16		150.0	
10456-	IEEE 000 44 14/15/ /4001411 04 0444	Z	3.21	<u>67.</u> 51	14.85		150.0	
AAB	IEEE 802.11ac WiFi (160MHz, 64-QAM, 99pc duty cycle)	Х	6.26	68.01	16.78	0.00	150.0	± 9.6 %
	<del></del>	Y	6.26	67.75	16.66	<u></u>	150.0	
104E7	LIMTS FDD (DO HODBA)	Z	6.13	67.97	16.72		150.0	
10457- AAA	UMTS-FDD (DC-HSDPA)	X	3.81	65.42	16.11	0.00	150.0	± 9.6 %
	<del> </del>	Y	3.77	64.98	15.86		150.0	
104E9	CDMA2000 (4×EV/DO B: D.S	Z	3.73	65.50	15.98	<u></u>	150.0	
10458- AAA	CDMA2000 (1xEV-DO, Rev. B, 2 carriers)	X	4.16	71.37	18.08	0.00	150.0	± 9.6 %
	<del> </del>	Y	3.92	69.91	17.32		150.0	
10459-	CDMA2000 (4:-E) / BO B B B	Z	4.02	72.11	17.63		150.0	
AAA 	CDMA2000 (1xEV-DO, Rev. B, 3 carriers)	X	5.19	68.40	18.36	0.00	150.0	± 9.6 %
		Y	5.10	67.75	18.06		150.0	
		Z	5.01	69.18	18.25		150.0	

10460-	UMTS-FDD (WCDMA, AMR)	Х	1.07	72.05	18.39	0.00	150.0	± 9.6 %
AAA								
	<del> </del>	Y	0.81	67.05	15.17		150.0	
10461-	LTE-TDD (SC-FDMA, 1 RB, 1.4 MHz,	Z	0.95	70.49	17.24		150.0	
AAA	QPSK, UL Subframe=2,3,4,7,8,9)	X	100.00	129.11	33.59	3.29	80.0	± 9.6 %
	<del> </del>	Y	100.00	132.68	35.56	<u> </u>	80.0	
10462-	LTE-TDD (SC-FDMA, 1 RB, 1.4 MHz,	Z	100.00	128.17	32.38	<u></u>	80.0	
AAA	16-QAM, UL Subframe=2,3,4,7,8,9)	X	29.76	94.39	20.32	3.23	80.0	± 9.6 %
	<del></del>	Y	100.00	112.07	25.94		80.0	
10463-	LTE-TDD (SC-FDMA, 1 RB, 1.4 MHz,	Z	0.79	60.49	7.76		80.0	<u> </u>
AAA	64-QAM, UL Subframe=2,3,4,7,8,9)		2.50	68.97	12.20	3.23	80.0	± 9.6 %
	<del> </del>	Y Z	100.00	107.58	23.85		80.0	<u> </u>
10464-	LTE-TDD (SC-FDMA, 1 RB, 3 MHz,	X	0.77 100.00	60.00 126.29	6.89	0.00	80.0	
AAB	QPSK, UL Subframe=2,3,4,7,8,9)				32.12	3.23	80.0	± 9.6 %
		Y_	100.00	130.29	34.26		80.0	
10465-	LTE-TDD (SC-FDMA, 1 RB, 3 MHz, 16-	Z	100.00	124.25	30.42		80.0	
AAB	QAM, UL Subframe=2,3,4,7,8,9)		9.13	82.53	17.12	3.23	80.0	± 9.6 %
<del></del>	<del></del>	Y 7	100.00	111.30	25.58	<u> </u>	80.0	
10466-	LTE-TDD (SC-FDMA, 1 RB, 3 MHz, 64-	Z	0.75	60.00	7.44		80.0	
AAB	QAM, UL Subframe=2,3,4,7,8,9)		1.98	66.71	11.27	3.23	80.0	± 9.6 %
-	<del></del>	Y	99.88	106.88	23.53		80.0	
10467-	LTE-TDD (SC-FDMA, 1 RB, 5 MHz,	Z	0.78	60.00	6.83		80.0	
AAD	QPSK, UL Subframe=2,3,4,7,8,9)	X	100.00	126.60	32.25	3.23	80.0	± 9.6 %
	+ <u>-</u>	Y	100.00	130.59	34.40		80.0	
10468-	LTE TOP /00 FOLIA	Z	100.00	124.67	30.60		80.0	
AAD	LTE-TDD (SC-FDMA, 1 RB, 5 MHz, 16- QAM, UL Subframe=2,3,4,7,8,9)	Х	11.66	85.00	17.83	3.23	80.0	± 9.6 %
		Y	100.00	111.53	25.68		80.0	
10469-	LTE TOP (OC ED)	Z	0.75	60.09	7.51		80.0	
AAD	LTE-TDD (SC-FDMA, 1 RB, 5 MHz, 64- QAM, UL Subframe=2,3,4,7,8,9)	X	1.98	66.75	11.28	3.23	80.0	± 9.6 %
		Υ	100.00	106.90	23.54		80.0	
40470	LTE TOD (04 TO )	Z_	0.77	60.00	6.83		80.0	
10470- AAD	LTE-TDD (SC-FDMA, 1 RB, 10 MHz, QPSK, UL Subframe=2,3,4,7,8,9)	Х	100.00	126.64	32.26	3.23	80.0	± 9.6 %
<u> </u>		Y	100.00	130.65	34.41		80.0	
10471-	LEE EDD (CO ED)	Z	100.00	124.69	30.60		80.0	
AAD	LTE-TDD (SC-FDMA, 1 RB, 10 MHz, 16-QAM, UL Subframe=2,3,4,7,8,9)	Х	11.32	84.67	17.72	3.23	80.0	±9.6 %
	<del></del>	Y	100.00	111.46	25.64		80.0	
10472-	LTE TOD (CC FDM) 4 DD 10111	Z	0.75	60.04	7.47		80.0	
AAD	LTE-TDD (SC-FDMA, 1 RB, 10 MHz, 64- QAM, UL Subframe=2,3,4,7,8,9)	Х	1.96	66.63	11.22	3.23	80.0	± 9.6 %
	<del></del>	Υ	100.00	106.82	23.49		80.0	
10473-	LTE-TOD (SC EDMA 4 DD 45 M	Z	0.77	60.00	6.81		80.0	
AAD	LTE-TDD (SC-FDMA, 1 RB, 15 MHz, QPSK, UL Subframe=2,3,4,7,8,9)	X	100.00	126.60	32.24	3.23	80.0	± 9.6 %
	<del> </del>	_<	100.00	130.61	34.39		80.0	
10474-	LTE TOD (SC EDMA 4 DD 45 MILL)	Z	100.00	124.64	30.58		80.0	
AAD_	LTE-TDD (SC-FDMA, 1 RB, 15 MHz, 16- QAM, UL Subframe=2,3,4,7,8,9)	Х	11.06	84.45	17.66	3.23	80.0	± 9.6 %
	<del></del>	Υ	100.00	111.47	25.64		80.0	·· <u> </u>
10/75		Z	0.74	60.02	7.45		80.0	
10475- AAD			4.0=	00 50	14.00	2.22		. 0.0 0/
AAD	LTE-TDD (SC-FDMA, 1 RB, 15 MHz, 64- QAM, UL Subframe=2,3,4,7,8,9)	×	1.95	66.59	11.20	3.23	80.0	± 9.6 %
	LTE-TDD (SC-FDMA, 1 RB, 15 MHz, 64- QAM, UL Subframe=2,3,4,7,8,9)	X	99.99	106.84	23.50	3.23	80.0	± 9.6 %

10477-	LTE-TDD (SC-FDMA, 1 RB, 20 MHz, 16-							
AAE	QAM, UL Subframe=2,3,4,7,8,9)	X_	9.10	82.47	17.07	3.23	80.0	± 9.6 %
	<del>                                     </del>	Y	100.00	111.24	25.54		80.0	
10478-	LTE-TDD (SC-FDMA, 1 RB, 20 MHz, 64-		0.74	60.00	7.42		80.0	
AAE	QAM, UL Subframe=2,3,4,7,8,9)	X	1.93	66.47	11.14	3.23	80.0	± 9.6 %
	<del></del>	Υ	96.81	106.44	23.40		80.0	
10479-	1 TE TOD (CO EDIM 500) DE LA LICE	Z	0.77	60.00	6.80		80.0	
AAA	LTE-TDD (SC-FDMA, 50% RB, 1.4 MHz, QPSK, UL Subframe=2,3,4,7,8,9)	X	9.68	90.97	25.10	3.23	80.0	± 9.6 %
		Y	13.83	97.37	27.65		80.0	
10480-	LTC TDD (0.0 TD)	Z	12.23	94.71	25.17		80.0	
AAA AAA	LTE-TDD (SC-FDMA, 50% RB, 1.4 MHz, 16-QAM, UL Subframe=2,3,4,7,8,9)	X	11.91	88.02	22.17	3.23	80.0	± 9.6 %
		Y	19.25	95.65	25.10		80.0	
10404	1 TE TOO (00 FELL)	Z	7.50	81.30	18.54		80.0	
10481- AAA	LTE-TDD (SC-FDMA, 50% RB, 1.4 MHz, 64-QAM, UL Subframe=2,3,4,7,8,9)	X	9.15	83.59	20.38	3.23	80.0	± 9.6 %
<del></del>	<u> </u>	Υ	15.12	91.18	23.39		80.0	
40400	LTC TDD (00 TD)		4.40	74.24	15.71		80.0	
10482- AAB	LTE-TDD (SC-FDMA, 50% RB, 3 MHz, QPSK, UL Subframe=2,3,4,7,8,9)	X	4.76	79.70	20.44	2.23	80.0	± 9.6 %
		Y	3.53	74.74	18.45		80.0	
10400	LITE TOP (OO TO)	Z	2.62	71.60	16.13		80.0	
10483- AAB	LTE-TDD (SC-FDMA, 50% RB, 3 MHz, 16-QAM, UL Subframe=2,3,4,7,8,9)	X	5.87	78.17	19.16	2.23	80.0	± 9.6 %
		_ Y	8.24	83.44	21.55		80.0	
40.40.4	<del>                                      </del>	Z	2.93	69.04	14.15		80.0	
10484- AAB	LTE-TDD (SC-FDMA, 50% RB, 3 MHz, 64-QAM, UL Subframe=2,3,4,7,8,9)	X	5.35	76.61	18.60	2.23	80.0	± 9.6 %
		Υ	7.24	81.28	20.83		80.0	
		Ζ	2.73	67.94	13.69		80.0	
10485- AAD	LTE-TDD (SC-FDMA, 50% RB, 5 MHz, QPSK, UL Subframe=2,3,4,7,8,9)	X	4.47	78.87	21.04	2.23	80.0	± 9.6 %
		Ϋ́	3.68	75.23	19.49		80.0	
40400		Z	3.15	74.27	18.50		80.0	
10486- AAD	LTE-TDD (SC-FDMA, 50% RB, 5 MHz, 16-QAM, UL Subframe=2,3,4,7,8,9)	X	3.79	72.50	18.04	2.23	80.0	± 9.6 %
_		Y	3.38	70.29	17.05		80.0	
40.40=		Z	2.84	69.02	15.57		80.0	
10487- <u>AAD</u>	LTE-TDD (SC-FDMA, 50% RB, 5 MHz, 64-QAM, UL Subframe=2,3,4,7,8,9)	X	3.74	71.89	17.77	2.23	80.0	± 9.6 %
		Υ	3.37	69.86	16.85		80.0	
10400	LITE TOP (OR TOWN	Z	2.81	68.50	15.32		80.0	
10488- AAD	LTE-TDD (SC-FDMA, 50% RB, 10 MHz, QPSK, UL Subframe=2,3,4,7,8,9)	Х	4.24	75.86	20.43	2.23	80.0	± 9.6 %
		Ŷ	3.83	73.65	19.40		80.0	
10100	LITE TOP (OO ED) (CO	Z	3.28	72.72	18.85		80.0	
10489- AAD	LTE-TDD (SC-FDMA, 50% RB, 10 MHz, 16-QAM, UL Subframe=2,3,4,7,8,9)	X	3.72	70.49	18.27	2.23	80.0	± 9.6 %
		Y	3.53	69.26	17.66		80.0	
10100	LTE TOP (OO ET)	Z	3.19	68.97	17.14		80.0	
10490- AAD	LTE-TDD (SC-FDMA, 50% RB, 10 MHz, 64-QAM, UL Subframe=2,3,4,7,8,9)	X	3.79	70.18	18.14	2.23	80.0	± 9.6 %
		Y	3.62	69.04	17.58		80.0	
10/01	LITE TOD (OC EDMA 50% DD 45 : "	Z	3.27	68.77	17.05		80.0	
10491- _AAD	LTE-TDD (SC-FDMA, 50% RB, 15 MHz, QPSK, UL Subframe=2,3,4,7,8,9)	Х	4.23	73.19	19.42	2.23	80.0	± 9.6 %
		Y	3.95	71.65	18.67		80.0	
10400	LIE TOD (OO EDMA 500) DD 45 : "	_Z	3.47	70.90	18.25	_	80.0	
10492- AAD	LTE-TDD (SC-FDMA, 50% RB, 15 MHz, 16-QAM, UL Subframe=2,3,4,7,8,9)	X	3.97	69.24	17.95	2.23	80.0	± 9.6 %
		Y	3.85	68.36	17.51		80.0	
		Z	3.50	68.04	17.11		80.0	

10493-	LTE-TDD (SC-FDMA, 50% RB, 15 MHz,	X	4.03	69.04	17.87	2.23	80.0	± 9.6 %
AAD	64-QAM, UL Subframe=2,3,4,7,8,9)	_		ļ	L			
	<del></del>	Y	3.92	68.21	17.46		80.0	
10494-	LTE TOD (CC CDMA FOX DD CO MILE	Z	3.56	67.90	17.04		80.0	
AAE	LTE-TDD (SC-FDMA, 50% RB, 20 MHz, QPSK, UL Subframe=2,3,4,7,8,9)	X	4.79 ———	75.46	20.14	2.23	80.0	± 9.6 %
		Υ	4.38	73.53	19.24		80.0	
	- <del></del>	Z	3.78	72.48	18.78		80.0	
10495- AAE	LTE-TDD (SC-FDMA, 50% RB, 20 MHz, 16-QAM, UL Subframe=2,3,4,7,8,9)	X	4.03	69.76	18.19	2.23	80.0	± 9.6 %
	<del> </del>	Y	3.90	68.85	17.73		80.0	_
		Z	3.53	68.35	17.31		80.0	
10496- AAE	LTE-TDD (SC-FDMA, 50% RB, 20 MHz, 64-QAM, UL Subframe=2,3,4,7,8,9)	Х	4.08	69.35	18.04	2.23	80.0	± 9.6 %
		Y ]	3.97	68.51	17.62		80.0	
		Z	3.60	68.09	17.22		80.0	
10497- AAA	LTE-TDD (SC-FDMA, 100% RB, 1.4 MHz, QPSK, UL Subframe=2,3,4,7,8,9)	Х	3.72	75.87	18.08	2.23	80.0	± 9.6 %
		Y	2.64	70.76	15.98		80.0	
		Z	1.51	64.60	11.77		80.0	<del> </del>
10498- AAA	LTE-TDD (SC-FDMA, 100% RB, 1.4 MHz, 16-QAM, UL Subframe=2,3,4,7,8,9)	×	2.30	66.27	12.99	2.23	80.0	± 9.6 %
		Y	2.02	64.31	12.06	<del></del>	80.0	†
		Z	1.20	60.00	8.21		80.0	
10499- AAA	LTE-TDD (SC-FDMA, 100% RB, 1.4 MHz, 64-QAM, UL Subframe=2,3,4,7,8,9)	X	2.18	65.35	12.41	2.23	80.0	± 9.6 %
		Y	1.97	63.70	11.62		80.0	
		Z	1.22	60.00	8.05		80.0	
10500- AAB	LTE-TDD (SC-FDMA, 100% RB, 3 MHz, QPSK, UL Subframe=2,3,4,7,8,9)	X	4.19	76.87	20.53	2.23	80.0	± 9.6 %
		Y	3.63	74.04	19.27		80.0	<del>-</del>
		Z	3.15	73.35	18.54		80.0	
10501- AAB	LTE-TDD (SC-FDMA, 100% RB, 3 MHz, 16-QAM, UL Subframe=2,3,4,7,8,9)	Х	3.74	71.57	18.07	2.23	80.0	± 9.6 %
		Y	3.44	69.83	17.26		80.0	
<del></del>		Z	3.03	69.25	16.29		80.0	
10502- AAB	LTE-TDD (SC-FDMA, 100% RB, 3 MHz, 64-QAM, UL Subframe=2,3,4,7,8,9)	Х	3.79	71.34	17.92	2.23	80.0	± 9.6 %
		LY	3.50	69.66	17.14		80.0	
		Ζ	3.07	69.05	16.12		80.0	<del> </del>
10503- AAD	LTE-TDD (SC-FDMA, 100% RB, 5 MHz, QPSK, UL Subframe=2,3,4,7,8,9)	X	4.18	75.62	20.32	2.23	80.0	± 9.6 %
		Y	3.77	73.43	19.30		80.0	
10=0		Z	3.23	72.50	18.74	_	80.0	
10504- AAD	LTE-TDD (SC-FDMA, 100% RB, 5 MHz, 16-QAM, UL Subframe=2,3,4,7,8,9)	X	3.70	70.40	18.21	2.23	80.0	± 9.6 %
		Υ	3.52	69.18	17.61		80.0	
40505	LTC TDD (00 TO	Z	3.17	68.86	17.07		80.0	
10505- AAD	LTE-TDD (SC-FDMA, 100% RB, 5 MHz, 64-QAM, UL Subframe=2,3,4,7,8,9)	Х	3.77	70.08	18.09	2.23	80.0	± 9.6 %
<del>-</del> -	<del></del>	Υ	3.60	68.95	17.53		80.0	
10500	LTE TOP (00 = 200)	Z	3.25	68.67	16.99		80.0	
10506- AAD	LTE-TDD (SC-FDMA, 100% RB, 10 MHz, QPSK, UL Subframe=2,3,4,7,8,9)	X	4.74	75.29	20.06	2.23	80.0	±9.6%
	<del></del>	Ý	4.34	73.37	19.17		80.0	
10507	LTE TOD (OO ED)	Z	3.74	72.32	18.70		80.0	
10507- AAD	LTE-TDD (SC-FDMA, 100% RB, 10 MHz, 16-QAM, UL Subframe=2,3,4,7,8,9)	X	4.01	69.69	18.15	2.23	80.0	± 9.6 %
	7-1-6-7-1-6							
		Y	3.88	68.79	17.69		80.0	

10508- AAD	LTE-TDD (SC-FDMA, 100% RB, 10 MHz, 64-QAM, UL Subframe=2,3,4,7,8,9)	X	4.07	69.28	18.00	2.23	80.0	± 9.6 %
<del></del>	55516116-2,0,4,7,0,9)	+ _Y -	200	1	<del> </del>	<u> </u>		
		T Z	3.96	68.45	17.58	<u> </u>	80.0	
10509-	LTE-TDD (SC-FDMA, 100% RB, 15	<del>Z</del>	3.59 4.87	68.02	17.17		80.0	ļ <u>.</u>
AAD	MHz, QPSK, UL Subframe=2,3,4,7,8,9)			73.12	19.15	2.23	80.0	± 9.6 %
		Y	4.57	71.69	18.46		80.0	
10510-	LTE-TDD (SC-FDMA, 100% RB, 15	X	4.08	70.95	18.12		80.0	
AAD	MHz, 16-QAM, UL Subframe=2,3,4,7,8,9)	^	4.46	69.19	17.97	2.23	80.0	± 9.6 %
		Υ	4.36	68.46	17.61		80.0	
10511-	THE TOP (OO FPMA 4000) PD 45	Z	3.98	67.93	17.23		80.0	
AAD	LTE-TDD (SC-FDMA, 100% RB, 15 MHz, 64-QAM, UL Subframe=2,3,4,7,8,9)	X	4.49	68.83	17.85	2.23	80.0	± 9.6 %
		Y	4.40	68.15	17.52		80.0	<del>-</del>
10E10	LITE TOP (00 STANK)	Z	4.03	67.70	17.16		80.0	<del> </del>
10512- AAE	LTE-TDD (SC-FDMA, 100% RB, 20 MHz, QPSK, UL Subframe=2,3,4,7,8,9)	X	5.35	75.53	19.95	2.23	80.0	± 9.6 %
		Y	4.89	73.64	19.09		80.0	<del></del>
10513-	LTE TOD (SC FOMA 4000) TO	Z	4.27	72.56	18.64		80.0	
AAE	LTE-TDD (SC-FDMA, 100% RB, 20 MHz, 16-QAM, UL Subframe=2,3,4,7,8,9)	X	4.37	69.62	18.15	2.23	80.0	± 9.6 %
		Y	4.26	68.83	17.75		80.0	
40544	LITE TOD (OC STANCE)	Z	3.86	68.15	17.33		80.0	
10514- AAE	LTE-TDD (SC-FDMA, 100% RB, 20 MHz, 64-QAM, UL Subframe=2,3,4,7,8,9)	X	4.36	69.04	17.95	2.23	80.0	± 9.6 %
		Υ	4.26	68.32	17.60		80.0	<del></del>
		Z	3.89	67.75	17.20		80.0	
10515- AAA	IEEE 802.11b WiFi 2.4 GHz (DSSS, 2 Mbps, 99pc duty cycle)	Х	0.98	64.01	15.52	0.00	150.0	± 9.6 %
<del>-</del>		Y	0.90	62.52	14.23		150.0	
10516-	1555 000 445 M65 0 4 015 (5 000 5 5	Z	0.95	63.71	15.08		150.0	
AAA	IEEE 802.11b WiFi 2.4 GHz (DSSS, 5.5 Mbps, 99pc duty cycle)	X	0.96	80.43	22.24	0.00	150.0	± 9.6 %
	<del> </del>	Y	0.52	69.16	15.73	<u> </u>	150.0	
10517-	IEEE 802.11b WiFi 2.4 GHz (DSSS, 11	Z	0.74	75.71	19.80		<u>15</u> 0.0	
AAA	Mbps, 99pc duty cycle)	X	0.87	66.95	16.73	0.00	150.0	± 9.6 %
		Y	0.75	64.30	14.64		150.0	
10518- AAB	IEEE 802.11a/h WiFi 5 GHz (OFDM, 9 Mbps, 99pc duty cycle)	X	<u>0.81</u> 4.59	66.10 66.88	15.98 16.37	0.00	150.0 150.0	± 9.6 %
		Y	4.55	66.43	16.12		150.0	<del>-</del> -
		Z	4.41	66.91	16.25	<del></del>	150.0	
10519- AAB	IEEE 802.11a/h WiFi 5 GHz (OFDM, 12 Mbps, 99pc duty cycle)	X	4.79	67.13	16.49	0.00	150.0	± 9.6 %
		Y	4.75	66.71	16.26		150.0	-
10555		Z	4.57	67.10	16.35		150.0	-
10520- AAB	IEEE 802.11a/h WiFi 5 GHz (OFDM, 18 Mbps, 99pc duty cycle)	X	4.64	67.11	16.43	0.00	150.0	± 9.6 %
<del></del>		Y	4.60	66.67	16.18		150.0	
10521- AAB	IEEE 802.11a/h WIFi 5 GHz (OFDM, 24 Mbps, 99pc duty cycle)	X	4.43 4.57	67.05 67.12	16.27 16.42	0.00	150.0 150.0	± 9.6 %
		Y	4.53	66.66	16.16		150.0	<del>-</del>
		Ż	4.36	67.04	16.26		150.0	
10522- AAB	IEEE 802.11a/h WiFi 5 GHz (OFDM, 36 Mbps, 99pc duty cycle)	X	4.63	67.16	16.48	0.00	150.0	± 9.6 %
		Υ	4.59	66.70	16.22		150.0	
		Z	4.42	67.17	16.36	_	150.0	

10523-	IEEE 802.11a/h WiFi 5 GHz (OFDM, 48	Х	4.51	67.05	16.34	0.00	150.0	± 9.6 %
AAB	Mbps, 99pc duty cycle)							
	<del></del>	Y_	4.46	66.56	16.06		150.0	
10524-	IEEE 903 110/b WIE E OUE (OFD) 4 54	Z	4.33	67.10	16.24		150.0	
AAB	IEEE 802.11a/h WiFi 5 GHz (OFDM, 54 Mbps, 99pc duty cycle)	X	4.58	67.09	16.46	0.00	150.0	±9.6 %
		Y	4.53	66.64	16.20		150.0	
40.50		Z	4.37	67.10	16.33		150.0	
10525- AAB	IEEE 802.11ac WiFi (20MHz, MCS0, 99pc duty cycle)	Х	4.55	66.14	16.05	0.00	150.0	± 9.6 %
		Υ	4.50	65.66	15.78		150.0	
40.500		Ζ	4.38	66.18	15.95		150.0	
10526- AAB	IEEE 802.11ac WiFi (20MHz, MCS1, 99pc duty cycle)	Х	4.74	66.53	16.19	0.00	150.0	± 9.6 %
	<u> </u>	Y	4.69	66.05	15.93		150.0	
40505		Z	4.52	66.50	16.07		150.0	
10527- AAB	IEEE 802.11ac WiFi (20MHz, MCS2, 99pc duty cycle)	X	4.66	66.50	16.15	0.00	150.0	± 9.6 %
		Υ	4.61	66.01	15.87		150.0	
1052		Ζ	4.45	66.47	16.02		150.0	
10528- AAB	IEEE 802.11ac WiFi (20MHz, MCS3, 99pc duty cycle)	Х	4.67	66.52	16.18	0.00	150.0	± 9.6 %
		Y	4.62	66.03	15.91		150.0	
		Z	4.47	66.48	16.05		150.0	
10529- AAB_	IEEE 802.11ac WiFi (20MHz, MCS4, 99pc duty cycle)	Х	4.67	66.52	16.18	0.00	150.0	± 9.6 %
		Y	4.62	66.03	15.91		150.0	
		Z	4.47	66.48	16.05		150.0	
10531- AAB	IEEE 802.11ac WiFi (20MHz, MCS6, 99pc duty cycle)	X	4.67	66.65	16.20	0.00	150.0	± 9.6 %
		Y	4.63	66.16	15.93		150.0	
		Z	4.44	66.54	16.04	<u> </u>	150.0	
10532- AAB_	IEEE 802.11ac WiFi (20MHz, MCS7, 99pc duty cycle)	Х	4.53	66.51	16.14	0.00	150.0	± 9.6 %
		Y	4.48	66.01	15.86		150.0	
		Z	4.32	66.41	15.98		150.0	
10533- AAB	IEEE 802.11ac WiFi (20MHz, MCS8, 99pc duty cycle)	X	4.68	66.56	16.16	0.00	150.0	±9.6 %
		Y	4.63	66.06	15.89		150.0	
		Z	4.48	66.56	16.05		150.0	<del></del>
10534- AAB	IEEE 802.11ac WiFi (40MHz, MCS0, 99pc duty cycle)	X	5.19	66.60	16.20	0.00	150.0	± 9.6 %
		Y	5.16	66.20	15.99		150.0	<del></del>
		Z	5.01	66.50	16.09		150.0	-
10535- AAB	IEEE 802.11ac WiFi (40MHz, MCS1, 99pc duty cycle)	X	5.26	66.75	16.27	0.00	150.0	± 9.6 %
		Υ	5.22	66.35	16.06		150.0	
40-44-		Z	5.06	66.65	16.16		150.0	<del>-</del>
10536- AAB	IEEE 802.11ac WiFi (40MHz, MCS2, 99pc duty cycle)	Х	5.13	66.73	16.24	0.00	150.0	± 9.6 %
· · · · · · · · · · · · · · · · · · ·		Υ	5.09	66.32	16.02		150.0	
1000		Z	4.95	66.64	16.13		150.0	
10537- AAB	IEEE 802.11ac WiFi (40MHz, MCS3, 99pc duty cycle)	Х	5.19	66.69	16.22	0.00	150.0	± 9.6 %
		Y	5.15	66.30	16.01		150.0	
10520	IEEE 000 44 MIEE	Z	5.00	66.59	16.11		150.0	
10538- AAB	IEEE 802.11ac WiFi (40MHz, MCS4, 99pc duty cycle)	Х	5.28	66.73	16.28	0.00	150.0	± 9.6 %
		Υ	5.26	66.36	16.08		150.0	
40540		Z	5.08	66.58	16.14		150.0	
10540- AAB	IEEE 802.11ac WiFi (40MHz, MCS6, 99pc duty cycle)	X	5.21	66.72	16.29	0.00	150.0	± 9.6 %
		Υ	5.17	66.33	16.08		150.0	
		Z	5.01	66.56	16.15		150.0	

10541-	IEEE 802.11ac WiFi (40MHz, MCS7,			, <u> </u>				
AAB	99pc duty cycle)	X	5.18	66.60	16.22	0.00	150.0	± 9.6 %
		Y	5.14	66.20	16.01		150.0	
10542-	IEEE 802.11ac WiFi (40MHz, MCS8,		4.99	66.47	16.09		150.0	
AAB	99pc duty cycle)	X	5.33	66.65	16.26	0.00	150.0	± 9.6 %
	<del> </del>	Y	5.31	66.28	16.07		150.0	
10542	IEEE 000 44 NOTE 1400	Z	5.14	66.55	16.15		150.0	
10543- AAB	IEEE 802.11ac WiFi (40MHz, MCS9, 99pc duty cycle)	X	5.41	66.68	16.29	0.00	150.0	± 9.6 %
	<del></del>	Y	5.39	66.31	16.11		150.0	
10544-	IEEE 000 44	Z	5.20	66.56	16.18		150.0	
AAB	IEEE 802.11ac WiFi (80MHz, MCS0, 99pc duty cycle)	X	5.49 	66.70	16.18	0.00	150.0	± 9.6 %
	<del></del>	. Y	5.45	66.31	15.98		150.0	
10515	IEEE OOD ALL DESCRIPTION OF THE PROPERTY OF TH	Z	5.34	66.58	16.07		150.0	
10545- AAB	IEEE 802.11ac WiFi (80MHz, MCS1, 99pc duty cycle)	X	5.68	67.09	16.32	0.00	150.0	± 9.6 %
	<u> </u>	Y	5.66	66.76	16.15		150.0	
40540	UEEE OOO 44	Z	5.51	66.98	16.23		150.0	
10546- AAB	IEEE 802.11ac WiFi (80MHz, MCS2, 99pc duty cycle)	X	5.57	66.94	16.26	0.00	150.0	± 9.6 %
		Y	5.54	66.57	16.08		150.0	
105:-		Z	5.38	66.73	16.11		150.0	
10547- AAB	IEEE 802.11ac WiFi (80MHz, MCS3, 99pc duty cycle)	X	5.64	66.98	16.27	0.00	150.0	± 9.6 %
		Y	5.63	66.66	16.11		150.0	
		Z	5.45	66.79	16.14		150.0	
10548- AAB	IEEE 802.11ac WiFi (80MHz, MCS4, 99pc duty cycle)	X	5.90	67.92	16.71	0.00	150.0	± 9.6 %
		Y	5.97	67.87	16.68		150.0	
		T Z	5.63	67.50	16.47		150.0	
10550- AAB	IEEE 802.11ac WiFi (80MHz, MCS6, 99pc duty cycle)	X	5.59	66.92	16.26	0.00	150.0	± 9.6 %
		Y	5.55	66.54	16.07		150.0	
		<del>  ż</del>	5.42	66.82	16.17		150.0	<del></del>
10551- AAB	IEEE 802.11ac WiFi (80MHz, MCS7, 99pc duty cycle)	X	5.60	66.98	16.25	0.00	150.0	± 9.6 %
		Y	5.56	66.60	16.06		150.0	
		Ż	5.40	66.75	16.10		150.0	
10552- AAB	IEEE 802.11ac WiFi (80MHz, MCS8, 99pc duty cycle)	X	5.51	66.77	16.16	0.00	150.0	± 9.6 %
		Y	5.47	66.37	15.96		150.0	
		ż	5.35	66.67	16.06	<del></del>	150.0	
10553- AAB	IEEE 802.11ac WiFi (80MHz, MCS9, 99pc duty cycle)	X	5.60	66.81	16.21	0.00	150.0	± 9.6 %
		TY	5.56	66.43	16.01		150.0	
		Z	5.41	66.65	16.08		150.0	
10554- AAC	IEEE 802.11ac WiFi (160MHz, MCS0, 99pc duty cycle)	X	5.89	67.05	16.26	0.00	150.0	± 9.6 %
		Y	5.86	66.69	16.08		150.0	
		Z	5.75	66.91	16.14		150.0	
10555- AAC	IEEE 802.11ac WiFi (160MHz, MCS1, 99pc duty cycle)	X	6.02	67.35	16.38	0.00	150.0	± 9.6 %
		Y	6.00	67.02	16.22		150.0	
		Z	5.86	67.17	16.25		150.0	
10556- AAC	IEEE 802.11ac WiFi (160MHz, MCS2, 99pc duty cycle)	Х	6.04	67.39	16.40	0.00	150.0	± 9.6 %
		Y	6.02	67.06	16.23	_	150.0	
		Z	5.88	67.24	16.28		150.0	
10557- AAC	IEEE 802.11ac WiFi (160MHz, MCS3, 99pc duty cycle)	X	6.01	67.32	16.38	0.00	150.0	± 9.6 %
		1 57	E 00	20.00	40.00		450.0	
	<u> </u>	Y	5.99	66.98	16.22		150.0	

10558- AAC	IEEE 802.11ac WiFi (160MHz, MCS4, 99pc duty cycle)	X	6.07	67.49	16.48	0.00	150.0	± 9.6 %
		Y	6.05	67.17	16.33		150.0	
	-	Z	5.88	67.26	16.33		150.0	
10560- AAC	IEEE 802.11ac WiFi (160MHz, MCS6, 99pc duty cycle)	Х	6.06	67.34	16.44	0.00	150.0	± 9.6 %
		Y	6.04	66.99	16.28		150.0	
		Z	5.88	67.13	16.30		150.0	
10561- _AAC	IEEE 802.11ac WiFi (160MHz, MCS7, 99pc duty cycle)	X	5.98	67.30	16.46	0.00	150.0	± 9.6 %
		Υ	5.96	66.96	16.30		150.0	
		Ž	5.81	67.11	16.32		150.0	
10562- AAC	IEEE 802.11ac WiFi (160MHz, MCS8, 99pc duty cycle)	X	6.11	67.72	16.67	0.00	150.0	± 9.6 %
		Y	6.12	67.46	16.55		150.0	
<del></del>	<u> </u>	Z	5.89	67.37	16.45		150.0	
10563- AAC	IEEE 802.11ac WiFi (160MHz, MCS9, 99pc duty cycle)	Х	6.43	68.23	16.87	0.00	150.0	± 9.6 %
	<del> </del>	Y	<u>6.5</u> 0	68.16	16.85		150.0	
40.00	<u></u>	Z	5.96	67.23	16.35		150.0	_
10564- AAA	IEEE 802.11g WiFi 2.4 GHz (DSSS- OFDM, 9 Mbps, 99pc duty cycle)	X	4.91	66.93	16.51	0.46	150.0	± 9.6 %
		Y	4.88	66.54	16.31		150.0	
		Z	4.73	66.93	16.37		150.0	
10565- AAA	IEEE 802.11g WiFi 2.4 GHz (DSSS- OFDM, 12 Mbps, 99pc duty cycle)	Х	5.16	67.40	16.83	0.46	150.0	± 9.6 %
		_ Y _	5.13	67.02	16.64		150.0	
		Z	4.93	67.35	16.69		150.0	
10566- _AAA	IEEE 802.11g WiFi 2.4 GHz (DSSS- OFDM, 18 Mbps, 99pc duty cycle)	X	4.99	67.26	16.66	0.46	150.0	± 9.6 %
		Y	4.96	66.87	16.45		150.0	
		Z	4.77	67.18	16.50		150.0	
10567- AAA	IEEE 802.11g WiFi 2.4 GHz (DSSS- OFDM, 24 Mbps, 99pc duty cycle)	Х	5.02	67.67	17.02	0.46	150.0	± 9.6 %
		Y	4.98	67.25	16.79		150.0	
		Z	4.81	67.60	16.88		150.0	
10568- AAA	IEEE 802.11g WiFi 2.4 GHz (DSSS- OFDM, 36 Mbps, 99pc duty cycle)	Х	4.90	67.00	16.42	0.46	150.0	± 9.6 %
		Y_	4.87	66.62	16.22		150.0	-
		Z	4.67	66.94	16.26		150.0	
10569- AAA	JEEE 802.11g WiFi 2.4 GHz (DSSS- OFDM, 48 Mbps, 99pc duty cycle)	Х	4.97	67.73	17.07	0.46	150.0	± 9.6 %
		Υ	4.93	67.29	16.83		150.0	
		Z	4.78	67.78	16.99		150.0	
10570- AAA	IEEE 802.11g WiFi 2.4 GHz (DSSS- OFDM, 54 Mbps, 99pc duty cycle)	X	5.01	67.57	17.00	0.46	150.0	± 9.6 %
		Y	4.97	67.15	16.77		150.0	
10574		Z	4.80	67.57	16.89		150.0	
10571- AAA	IEEE 802.11b WiFi 2.4 GHz (DSSS, 1 Mbps, 90pc duty cycle)	X	1.17	65.22	16.39	0.46	130.0	± 9.6 %
	<u> </u>	Υ	1.09	63.89	15.30		130.0	
10E70	IEEE 000 445 MEET 0 4 000 FEET	Z	1.10	64.48	15.68		130.0	
10572- AAA	IEEE 802.11b WiFi 2.4 GHz (DSSS, 2 Mbps, 90pc duty cycle)	X	1.19	65.91	16.81	0.46	130.0	± 9.6 %
	<del> </del>	Y	1.10	64.45	15.65		130.0	
10E72	JEEE 000 446 1997 6 4 500	Z	1.12	65.08	16.07		130.0	
10573- AAA	IEEE 802.11b WiFi 2.4 GHz (DSSS, 5.5 Mbps, 90pc duty cycle)	X	11.95	118.97	33.95	0.46	130.0	± 9.6 %
<del></del>		Υ	2.10	86.50	22.92		130.0	
10574	IEEE 000 to the second	Z	2.78	93.83	26.37		130.0	
10574- AAA	IEEE 802.11b WiFi 2.4 GHz (DSSS, 11 Mbps, 90pc duty cycle)	X	1.42	73.69	20.72	0.46	130.0	± 9.6 %
		Y	1.20	70.19	18.52		130.0	<del></del>
		Z						

10575-	IEEE 802.11g WiFi 2.4 GHz (DSSS-	$\overline{}$	1.00	00.74	T			
AAA	OFDM, 6 Mbps, 90pc duty cycle)	X	4.69	66.71	16.57	0.46	130.0	± 9.6 %
<del></del>		+ <u>Y</u>	4.67	66.34	16.38		130.0	
10576-	IEEE 802.11g WiFi 2.4 GHz (DSSS-	Z	4.50	66.68	16.40		130.0	
AAA	OFDM, 9 Mbps, 90pc duty cycle)		4.72	66.88	16.64	0.46	130.0	± 9.6 %
		Y	4.69	66.50	16.44		130.0	
10577-	IEEE 802.11g WiFi 2.4 GHz (DSSS-	Z	4.53	66.88	16.48		130.0	
AAA	OFDM, 12 Mbps, 90pc duty cycle)	X	4.94 ————	67.20	16.81	0.46	130.0	± 9.6 %
		Y	<u>4.</u> 91	66.83	16.62		130.0	
10578-	JEEE 200 44 - WEE: 0.4 OU - 12 000	Z	4.71	67.13	16.63		130.0	
AAA	IEEE 802.11g WiFi 2.4 GHz (DSSS- OFDM, 18 Mbps, 90pc duty cycle)	Х	4.83 ———	67.37	16.92	0.46	130.0	± 9.6 %
	<del></del>	Y	4.81	66.98	16.72		130.0	
10579-	IEEE 802.11g WiFi 2.4 GHz (DSSS-	Z	4.61	67.29	16.74		130.0	
AAA	OFDM, 24 Mbps, 90pc duty cycle)	X	4.60	66.66	16.24	0.46	130.0	± 9.6 %
		Y	4.57	66.30	16.05		130.0	
10580-	IEEE 900 44 - WEE: 0 + OU (DOOS	Z	4.37	66.49	16.00		130.0	
AAA	IEEE 802.11g WiFi 2.4 GHz (DSSS- OFDM, 36 Mbps, 90pc duty cycle)	Х	4.64	66.67	16.25	0.46	130.0	± 9.6 %
		Y	4.62	66.31	16.06		130.0	
10581-	1555 000 44 WIST 0 4 OV	<u>  Z  </u>	4.41	66.55	16.03		130.0	
_AAA	IEEE 802.11g WiFi 2.4 GHz (DSSS- OFDM, 48 Mbps, 90pc duty cycle)	Х	4.73	67.42	16.87	0.46	130.0	± 9.6 %
		Y	4.70	67.02	16.65		130.0	
10582-	IEEE 000 44 - WEEL 0 4 OLL 19000	Z	4.52	67.36	16.71		130.0	
AAA	IEEE 802.11g WiFi 2.4 GHz (DSSS- OFDM, 54 Mbps, 90pc duty cycle)	Х	4.54 ———	66.41	16.03	0.46	130.0	± 9.6 %
		Y	4.53	66.07	15.85		130.0	_
40500		LZ	4.30	66.25	15.78		130.0	
10583- AAB	IEEE 802.11a/h WiFi 5 GHz (OFDM, 6 Mbps, 90pc duty cycle)	X	4.69	66.71	16.57	0.46	130.0	± 9.6 %
		Υ	4.67	66.34	16.38		130.0	
40504	1555.000 44 11 11 11 11 11 11 11 11 11 11 11 11	Z	4.50	66.68	16.40		130.0	
10584- AAB	IEEE 802.11a/h WiFi 5 GHz (OFDM, 9 Mbps, 90pc duty cycle)	X	4.72	66.88	16.64	0.46	130.0	± 9.6 %
<del>_</del>		Y	4.69	66.50	16.44		130.0	
40505		Z	4.53	66.88	16.48		130.0	
10585- AAB	IEEE 802.11a/h WiFi 5 GHz (OFDM, 12 Mbps, 90pc duty cycle)	X	4.94	67.20	16.81	0.46	130.0	± 9.6 %
	<u> </u>	Y	4.91	66.83	16.62		130.0	
40500	1577.000 44 1 1 1 1 1 1 1 1 1 1 1 1 1 1 1 1 1		4.71	67.13	16.63		130.0	
10586- AAB_	IEEE 802.11a/h WiFi 5 GHz (OFDM, 18 Mbps, 90pc duty cycle)	X	4.83	67.37	16.92	0.46	130.0	± 9.6 %
		Υ	4.81	66.98	16.72		130.0	
40507		Z	4.61	67.29	16.74		130.0	
10587- AAB	IEEE 802.11a/h WiFi 5 GHz (OFDM, 24 Mbps, 90pc duty cycle)	X	4.60	66.66	16.24	0.46	130.0	± 9.6 %
		Y	4.57	66.30	16.05		130.0	
10500		Z	4.37	66.49	16.00		130.0	
10588- AAB	IEEE 802.11a/h WiFi 5 GHz (OFDM, 36 Mbps, 90pc duty cycle)	Х	<b>4</b> .64	66.67	16.25	0.46	130.0	±9.6 %
	<del></del>	Y	4.62	66.31	16.06		130.0	
10500	IEEE 000 44 att latter & Oct. Commission	Z	4.41	66.55	16.03		130.0	
10589- AAB	IEEE 802.11a/h WiFi 5 GHz (OFDM, 48 Mbps, 90pc duty cycle)	X	4.73	67.42	16.87	0.46	130.0	± 9.6 %
		<u> Y</u>	4.70	67.02	16.65		130.0	
10500	IEEE 900 44- /h M/E' E OLL (OED): -	Z	4.52	67.36	16.71		130.0	
10590- AAB	IEEE 802.11a/h WiFi 5 GHz (OFDM, 54 Mbps, 90pc duty cycle)	X	4.54	66.41	16.03	0.46	130.0	± 9.6 %
<u> </u>		Υ	4.53	66.07	15.85		130.0	
		Z	4.30	66.25	15.78		130.0	

10591- AAB	IEEE 802.11n (HT Mixed, 20MHz, MCS0, 90pc duty cycle)	X	4.84	66.77	16.66	0.46	130.0	± 9.6 %
		Y	4.82	66.41	16.48	_	130.0	
		Z	4.66	66.76	16.51		130.0	<del>-</del> -
10592- AAB	IEEE 802.11n (HT Mixed, 20MHz, MCS1, 90pc duty cycle)	Х	5.01	67.12	16.79	0.46	130.0	± 9.6 %
		Υ	4.99	66.76	16.61		130.0	
		Z	4.79	67.07	16.64		130.0	
10593- AAB	IEEE 802.11n (HT Mixed, 20MHz, MCS2, 90pc duty cycle)	X	4.93	67.04	16.68	0.46	130.0	± 9.6 %
		Y 🚶	4.91	66.69	16.51		130.0	
		Z	4.71	66.95	16.50		130.0	
10594- AAB	IEEE 802.11n (HT Mixed, 20MHz, MCS3, 90pc duty cycle)	X	4.98	67.20	16.83	0.46	130.0	± 9.6 %
		Y	4.96	66.84	16.65		130.0	
		Z	4.76	67.13	16.67		130.0	
10595- AAB	IEEE 802.11n (HT Mixed, 20MHz, MCS4, 90pc duty cycle)	Х	4.95	67.16	16.73	0.46	130.0	± 9.6 %
	<del></del>	_ Y	4.93	66.80	16.55		130.0	
		Z	4.73	67.10	16.57	<u> </u>	130.0	·
10596- AAB	IEEE 802.11n (HT Mixed, 20MHz, MCS5, 90pc duty cycle)	X	4.89	67.16	16.74	0.46	130.0	± 9.6 %
		Υ	4.87	66.79	16.55		130.0	<del>                                     </del>
		Z	4.66	67.08	16.56		130.0	<del> </del> :_
10597- AAB	IEEE 802.11n (HT Mixed, 20MHz, MCS6, 90pc duty cycle)	_ X	4.84	67.08	16.63	0.46	130.0	± 9.6 %
		Y	4.82	66.71	16.44		130.0	
		Z	4.61	66.96	16.43		130.0	<del>-</del>
10598- AAB	IEEE 802.11n (HT Mixed, 20MHz, MCS7, 90pc duty cycle)	X	4.82	67.33	16.90	0.46	130.0	± 9.6 %
		Y	4.80	66.95	16.70		130.0	<del>-</del>
		Z	4.60	67.20	16.70		130.0	<del> </del>
10599- AAB	IEEE 802.11n (HT Mixed, 40MHz, MCS0, 90pc duty cycle)	Х	5.51	67.30	16.83	0.46	130.0	± 9.6 %
		Υ	5.50	67.04	16.72		130.0	
		Z	5.31	67.18	16.69		130.0	<del></del> -
10600- AAB	IEEE 802.11n (HT Mixed, 40MHz, MCS1, 90pc duty cycle)	X	5.66	67.75	17.03	0.46	130.0	± 9.6 %
		Y	5.70	67.66	17.00		130.0	
		Z	5.42	67.55	16.85		130.0	<del></del>
10601- AAB	IEEE 802.11n (HT Mixed, 40MHz, MCS2, 90pc duty cycle)	X	5.54	67.49	16.91	0.46	130.0	± 9.6 %
		Y	5.55	67.29	16.83		130.0	
10000		Z	5.33	67.34	16.76		130.0	
10602- AAB	IEEE 802.11n (HT Mixed, 40MHz, MCS3, 90pc duty cycle)	Х	5.62	67.47	16.82	0.46	130.0	± 9.6 %
	<del> </del>	Υ	5.64	67.27	16.74		130.0	
40000		Z	5.46	67.51	16.77		130.0	_
10603- AAB	IEEE 802.11n (HT Mixed, 40MHz, MCS4, 90pc duty cycle)	Х	5.72	67.83	17.13	0.46	130.0	±9.6 %
<del></del>		Y	5.72	67.56	17.01		130.0	
10004		Z	5.53	67.80	17.05		130.0	
10604- AAB	IEEE 802.11n (HT Mixed, 40MHz, MCS5, 90pc duty cycle)	X	5.51	67.26	16.84	0.46	130.0	± 9.6 %
	<del> </del>	Y	5,51	67.00	16.72		130.0	
10605	IFFE 900 44. G ITAG	Z	5.40	67.44	16.85		130.0	
10605- AAB	IEEE 802.11n (HT Mixed, 40MHz, MCS6, 90pc duty cycle)	X	5.62	67.58	16.99	0.46	130.0	± 9.6 %
		Y	5.63	67.37	16.91		130.0	
40000	UEEE DOO 44 WINNESS	Z	5.43	67.48	16.86		130.0	
10606- AAB	IEEE 802.11n (HT Mixed, 40MHz, MCS7, 90pc duty cycle)	Х	5.39	67.04	16.59	0.46	130.0	± 9.6 %
		Y	5.38	66.75	16.46		130.0	<del></del>

10607-	IEEE 802.11ac WiFi (20MHz, MCS0,	TX	4.69	66.11	16.30	0.46	100.0	Т
AAB	90pc duty cycle)		<u>-</u>	00.11	10.30	0.46	130.0	± 9.6 %
		Y	4.65	65.70	16.09		130.0	<del>                                     </del>
10608-	IEEE 802.11ac WiFi (20MHz, MCS1,	Ž	4.51	66.12	16.16		130.0	
AAB	90pc duty cycle)	X	4.89	66.54	16.47	0.46	130.0	± 9.6 %
	<del></del>	Y	4.86	66.13	16.26		130.0	
10609-	IEEE 802.11ac WiFi (20MHz, MCS2,	Z	4.67	66.48	16.32		130.0	
AAB	90pc duty cycle)	X	4.78 	66.40	16.32	0.46	130.0	± 9.6 %
	<del></del>	Y	4.74	65.99	16.10		130.0	
10610-	IEEE 802.11ac WiFi (20MHz, MCS3,	Z	4.56	66.32	<u>1</u> 6.14		130.0	
AAB	90pc duty cycle)	X	4.83	66.56	16.48	0.46	130.0	± 9.6 %
	<del>-</del>	Y	4.80	66.15	16.27		130.0	
10611-	IEEE 802.11ac WiFi (20MHz, MCS4,	Z	4.61	66.49	16.31		130.0	
AAB	90pc duty cycle)	X	4.74	66.37	16.33	0.46	130.0	± 9.6 %
		<u> </u>	4.71	65.96	16.12		130.0	
10612-	IEEE 802.11ac WiFi (20MHz, MCS5,	Z	4.52	66.28	16.15		130.0	
AAB	90pc duty cycle)	Х	4.76	66.53	16.38	0.46	130.0	±9.6 %
		<u> </u>	4.73	66.12	16.16		130.0	
10613-	IEEE 900 44e-18/5 (0034) - \$4000	Z	4.52	66.43	16.20		130.0	
AAB	IEEE 802.11ac WiFi (20MHz, MCS6, 90pc duty cycle)	X	4.76	66.43	16.27	0.46	130.0	± 9.6 %
		Y	4.74	66.03	16.06		130.0	
10614-	IEEE 902 1100 W/E: (00MH - 14007	Z	4.52	66.26	16.05		130.0	
AAB_	IEEE 802.11ac WiFi (20MHz, MCS7, 90pc duty cycle)	X	4.70 	66.62	16.50	0.46	130.0	± 9.6 %
		Υ	4.67	66.19	16.28		130.0	
10015	1555 000 44 1455 000 44	Z	4.48	66.49	16.31		130.0	
10615- AAB	IEEE 802.11ac WiFi (20MHz, MCS8, 90pc duty cycle)	X	4.74	66.19	16.10	0.46	130.0	± 9.6 %
		Y	4.72	65.79	15.90		130.0	
10616-	IEEE 000 44 100E: /401 III - 1400	Z	4.52	<u>66</u> .11	15.92		130.0	
AAB	IEEE 802.11ac WiFi (40MHz, MCS0, 90pc duty cycle)	X	5.34	66.61	16.47	0.46	130.0	± 9.6 %
	<del></del>	Y	5.32	66.28	16.32		130.0	
10617-	IEEE 000 44 - INSEL (401)	Z	5.14	66.47	16.32		130.0	
AAB_	IEEE 802.11ac WiFi (40MHz, MCS1, 90pc duty cycle)	X	5.40	66.74	16.51	0.46	130.0	± 9.6 %
		Y	5.38	66.41	16.35		130.0	
10610	IEEE 000 44 - 1405 440 44	Z	5.21	66.65	16.39		130.0	
10618- AAB	IEEE 802.11ac WIFI (40MHz, MCS2, 90pc duty cycle)	×	5.29	66.79	16.56	0.46	130.0	± 9.6 %
	<del> </del>	Y	5.27	66.46	16.39		130.0	
10619-	IFFE 900 44 - 140Ft (401 to 1 to 1 to 1	Z	5.11	66.70	16.43		130.0	
AAB	IEEE 802.11ac WiFi (40MHz, MCS3, 90pc duty cycle)	X	5.31	66.61	16.40	0.46	130.0	± 9.6 %
	<del> </del>	Y	5.30	66.30	16.25		130.0	
10620	IEEE 900 44 MEET (40) #1	_   Z	5.11	66.46	16.24		130.0	
10620- AAB	IEEE 802.11ac WiFi (40MHz, MCS4, 90pc duty cycle)	X	5.41	66.67	16.47	0.46	130.0	± 9.6 %
	<del> </del>	Y	5.41	66.38	16.34		130.0	
10624	JEEE 200 445-1475 (4017)	Z	5.19	66.48	16.30		130.0	
10621- AAB	IEEE 802.11ac WiFi (40MHz, MCS5, 90pc duty cycle)	X	5.40	66.76	16.64	0.46	130.0	± 9.6 %
	<del> </del>	Ý	5.38	66.43	16.48		130.0	
10622	JEEE 000 44 - 14/51 (40) 11 - 14/5 5	Z	5.21	66.64	16.50		130.0	
10622- AAB	IEEE 802.11ac WiFi (40MHz, MCS6, 90pc duty cycle)	X	5.41	66.91	16.70	0.46	130.0	± 9.6 %
		Y	5.39	66.60	16.55		130.0	
		Z	5.20	66.74	16.55	-	130.0	

10623-	IEEE 802.11ac WiFi (40MHz, MCS7,	X	5.29	66.45	16.36	0.46	130.0	± 9.6 %
AAB	90pc duty cycle)					00	100.0	20.070
		Υ	5.27	66.12	16.20		130.0	
		Z	5.08	66.28	16.19		_130.0	Ī
10624- AAB	IEEE 802.11ac WiFi (40MHz, MCS8, 90pc duty cycle)	X	5.48	66.64	16.51	0.46	130.0	± 9.6 %
	<del> </del>	Y	5.47	66.35	16.38		130.0	
		Z	5.28	66.51	16.36		130.0	
10625- AAB	IEEE 802.11ac WiFi (40MHz, MCS9, 90pc duty cycle)	X	5.87	67.67	17.07	0.46	130.0	± 9.6 %
	<del> </del>	Y	5.92	67.56	17.03		130.0	_
10000	IEEE 000 44 1455; (001411; 14000	Z	5.48	66.99	16.66		130.0	
10626- AAB	IEEE 802.11ac WiFi (80MHz, MCS0, 90pc duty cycle)	X	5.62	66.65	16.41	0.46	130.0	± 9.6 %
	<del> </del>	Y	5.59	66.32	16.26		130.0	
10627-	IEEE 802.11ac WiFi (80MHz, MCS1,	Z	5.46	66.52	16.28		130.0	
AAB	90pc duty cycle)	X	5.86	67.19	16.64	0.46	130.0	± 9.6 %
	<del> </del>	Y	5.87	66.96	16.54		130.0	
10628-	IEEE 802 1100 WIE: (90M) - MOOC	Z	5.68	67.07	16.52		130.0	_
AAB	IEEE 802.11ac WiFi (80MHz, MCS2, 90pc duty cycle)	X	5.67	66.78	16.37	0.46	130.0	± 9.6 %
	<del> </del>	Y	5.65	66.49	16.24		130.0	
10629-	IEEE 902 44 co \A/EE (00\A/E = \A/OOO	Z	5.47	66.52	16.18		130.0	
AAB	IEEE 802.11ac WiFi (80MHz, MCS3, 90pc duty cycle)	X	5.76	66.87	16.41	0.46	130.0	± 9.6 %
	<del> </del>	Y	5.74	66.55	16.26		130.0	
10630-	!EEE 802.11ac WiFi (80MHz, MCS4,	Z	5.55	66.62	16.22		130.0	
AAB	90pc duty cycle)	X	6.21	68.41	17.17	0.46	130.0	± 9.6 %
	<del> </del>	Y	6.36	68.57	17.26		130.0	
10631-	IEEE 902 1100 M/SE (000 MILE \$400 E	Z	5.84	67.72	16.78		130.0	
AAB_	IEEE 802.11ac WiFi (80MHz, MCS5, 90pc duty cycle)	X	6.11	68.22	17.27	0.46	130.0	± 9.6 %
	<del> </del>	<u> </u>	6.15	68.07	17.21		130.0	
10632-	IEEE 902 1100 MGE: (90MH = MOOO	Z	5.81	67.73	16.97		130.0	
AAB	IEEE 802.11ac WiFi (80MHz, MCS6, 90pc duty cycle)	X	5.83	67.26	16.81	0.46	130.0	± 9.6 %
	<del> </del>	<u> </u>	5.82	66.98	16.68		130.0	
10633-		Z	5.67	67.19	16.73		130.0	
AAB	IEEE 802.11ac WiFi (80MHz, MCS7, 90pc duty cycle)	Х	5.73	66.95	16.48	0.46	130.0	± 9.6 %
	<del> </del>	Y	5.72	66.66	16.35		130.0	
10634-	IEEE 802.11ac WiFi (80MHz, MCS8,	Z	5.54	66.74	16.32		130.0	
AAB	90pc duty cycle)	X	5.72	66.98	16.56	0.46	130.0	± 9.6 %
<del>-</del>	<del>                                     </del>	Y	5.70	66.65	16.41		130.0	
10635-	IEEE 802.11ac WiFi (80MHz, MCS9,	Z	5.52	66.78	16.40		130.0	
AAB	90pc duty cycle)	Х	5.60	66.32	15.97	0.46	130.0	± 9.6 %
	<del> </del>	Y	5.59	66.03	15.84		130.0	
10636-	IEEE 802.11ac WiFi (160MHz, MCS0,	Z	5.39	66.04	15.76	<u> </u>	130.0	<u> </u>
AAC	90pc duty cycle)	X	6.03	67.02	16.50	0.46	130.0	± 9.6 %
	<del></del>	Y 7	6.02	66.74	16.37		130.0	
10637- AAC	IEEE 802.11ac WiFi (160MHz, MCS1, 90pc duty cycle)	Z	5.89 6.19	66.87 67.40	16.36 16.66	0.46	130.0	± 9.6 %
		Y	6.19	67.15	16 56		120.0	<del>-</del>
		Ż	6.02	67.15	16.56 16.51	<del></del> -	130.0	
10638-	IEEE 802.11ac WiFi (160MHz, MCS2,	$\frac{1}{X}$	6.19	67.38	16.63	0.46	130.0	1000
AAC	90pc duty cycle)	Y				0.40	130.0	± 9.6 %
	<del></del>		6.19	67.12	16.52		130.0	
	<del></del>	Z	6.03	67.21	16.49	L	130.0	

10639-	IEEE 000 44 - William						,	gust 23, 201
AAC	IEEE 802.11ac WiFi (160MHz, MCS3, 90pc duty cycle)	X	6.18	67.36	16.66	0.46	130.0	± 9.6 %
		Y	6.17	67.09	16.55	†	130.0	<del> </del>
10640-	IEEE 900 44 - 2 MUE: (400) HILL AND HE	Z	6.00	67.13	16.50		130.0	
AAC	IEEE 802.11ac WiFi (160MHz, MCS4, 90pc duty cycle)	X	6.19	67.39	16.62	0.46	130.0	± 9.6 %
		Y	6.20	67.16	16.53	<del>                                     </del>	130.0	<del></del>
10641-	LEEE COO ALL THE C	Z	5.99	67.11	16.43	<del></del>	130.0	<del> </del>
AAC AAC	IEEE 802.11ac WiFi (160MHz, MCS5, 90pc duty cycle)	X	6.21	67.22	16.56	0.46	130.0	± 9.6 %
	<u> </u>	Υ	6.20	66.94	16.44		130.0	
10010	1555 000 44	Z	6.05	67.08	16.43		130.0	
10642- AAC	IEEE 802.11ac WiFi (160MHz, MCS6, 90pc duty cycle)	X	6.27	67.52	16.87	0.46	130.0	± 9.6 %
	<u> </u>	Υ	6.26	67.23	16.75		130.0	
40040		Z	6.09	67.31	16.72		130.0	
10643- AAC	IEEE 802.11ac WiFi (160MHz, MCS7, 90pc duty cycle)	X	6.10	67.19	16.61	0.46	130.0	± 9.6 %
		Υ	6.09	66.93	16.50		130.0	
10011	IEEE OOO 44	Z	5.93	67.00	16.46	T	130.0	<del></del> -
10644- AAC	IEEE 802.11ac WiFi (160MHz, MCS8, 90pc duty cycle)	X	6.29	67.77	16.92	0.46	130.0	± 9.6 %
		Y	6.32	67.61	16.86		130.0	_
10015		Z	6.02	67.30	16.63		130.0	
10645- AAC	IEEE 802.11ac WiFi (160MHz, MCS9, 90pc duty cycle)	X	6.72	68.61	17.29	0.46	130.0	± 9.6 %
		Y	6.81	68.60	17.31		130.0	
		Z	6.13	67.29	16.58		130.0	
10646- AAE	LTE-TDD (SC-FDMA, 1 RB, 5 MHz, QPSK, UL Subframe=2,7)	Х	26.22	119.06	40.53	9.30	60.0	± 9.6 %
		Y	23.98	116.77	40.23	<del></del>	60.0	<del>_</del>
		Z	13.39	105.96	36.68		60.0	
10647- AAE	LTE-TDD (SC-FDMA, 1 RB, 20 MHz, QPSK, UL Subframe=2,7)	X	21.91	115.56	39.67	9.30	60.0	± 9.6 %
		Y	20.79	114.08	39.59		60.0	
_		Ž	11.12	102.25	35.63		60.0	<del>-</del>
10648- AAA	CDMA2000 (1x Advanced)	Х	0.80	65.60	12.34	0.00	150.0	± 9.6 %
		Υ	0.65	62.69	10.17		150.0	
		Z	0.58	62.96	9.61		150.0	
10652- AAC	LTE-TDD (OFDMA, 5 MHz, E-TM 3.1, Clipping 44%)	X	3.70	67.38	17.08	2.23	80.0	± 9.6 %
		Y	3.59	66.56	16.66		80.0	
		Z	3.39	66.83	16.41		80.0	
10653- AAC	LTE-TDD (OFDMA, 10 MHz, E-TM 3.1, Clipping 44%)	X	4.17	66.50	17.03	2.23	80.0	± 9.6 %
		Y	4.11	65.95	16.76		80.0	
		Z	3.90	66.02	16.55	_	80.0	_
10654- AAC	LTE-TDD (OFDMA, 15 MHz, E-TM 3.1, Clipping 44%)	X	4.13	66.12	17.00	2.23	80.0	± 9.6 %
		Υ	4.07	65.60	16.75	_	80.0	
		Z	3.90	65.62	16.55		80.0	
10655- AAD	LTE-TDD (OFDMA, 20 MHz, E-TM 3.1, Clipping 44%)	Х	4.19	66.12	17.04	2.23	80.0	± 9.6 %
		Y	4.13	65.62	16.79		80.0	
10658-	Pulse Waveform (200Hz, 10%)	Z	3.96	65.57	16.58	40.00	80.0	
AAA	- dise vvaveioiiii (200nz, 10%)	X	100.00	111.27	26.15	10.00	50.0	± 9.6 %
	<del></del>	Y_	100.00	112.15	26.71		50.0	
10659-	Pulso Mayoform (2001)- 200()	Z	14.35	85.50	18.40		50.0	
AAA	Pulse Waveform (200Hz, 20%)	X	100.00	110.66	24.83	6.99	60.0	± 9.6 %
	<del>-</del>	Y	100.00	110.25	24.76		60.0	
	<u> </u>	Z	100.00	105.29	22.07		60.0	

10660- AAA	Pulse Waveform (200Hz, 40%)	X	100.00	112.93	24.53	3.98	80.0	± 9.6 %
		Y	100.00	108.47	22.64		80.0	
		Z	100.00	104.83	20.58		80.0	
10661- AAA	Pulse Waveform (200Hz, 60%)	X	100.00	118.71	25.68	2.22	100.0	± 9.6 %
		Y	100.00	104.33	19.70		100.0	
		Z	100.00	104.48	19.32		100.0	
10662- AAA	Pulse Waveform (200Hz, 80%)	X	100.00	138.66	31.49	0.97	120.0	± 9.6 %
		Υ	0.19	60.00	4.09		120.0	
		Z	100.00	91.23	12.90		120.0	

^E Uncertainty is determined using the max, deviation from linear response applying rectangular distribution and is expressed for the square of the field value.

#### Calibration Laboratory of Schmid & Partner Engineering AG Zeughausstrasse 43, 8004 Zurich, Switzerland





S Schweizerischer Kalibrierdienst
C Service suisse d'étalonnage
Servizio svizzero di taratura
Swiss Calibration Service

Accreditation No.: SCS 0108

Accredited by the Swiss Accreditation Service (SAS)

The Swiss Accreditation Service is one of the signatories to the EA Multilateral Agreement for the recognition of calibration certificates

Client

**PC Test** 

Certificate No: ES3-3287_Oct18

## **CALIBRATION CERTIFICATE**

Object

ES3DV3 - SN:3287

Calibration procedure(s)

QA CAL-01.v9, QA CAL-23.v5, QA CAL-25.v6 Calibration procedure for dosimetric E-field probes BNV 10-30-201

Calibration date:

October 22, 2018

This calibration certificate documents the traceability to national standards, which realize the physical units of measurements (SI).

The measurements and the uncertainties with confidence probability are given on the following pages and are part of the certificate.

All calibrations have been conducted in the closed laboratory facility: environment temperature (22 ± 3)°C and humidity < 70%.

Calibration Equipment used (M&TE critical for calibration)

Primary Standards	ID	Cal Date (Certificate No.)	Scheduled Calibration
Power meter NRP	SN: 104778	04-Apr-18 (No. 217-02672/02673)	Apr-19
Power sensor NRP-Z91	SN: 103244	04-Apr-18 (No. 217-02672)	Apr-19
Power sensor NRP-Z91	SN: 103245	04-Apr-18 (No. 217-02673)	Apr-19
Reference 20 dB Attenuator	SN: S5277 (20x)	04-Apr-18 (No. 217-02682)	Apr-19
Reference Probe ES3DV2	SN: 3013	30-Dec-17 (No. ES3-3013_Dec17)	Dec-18
DAE4	SN: 660	21-Dec-17 (No. DAE4-660_Dec17)	Dec-18
Secondary Standards	ID	Check Date (in house)	Scheduled Check
Power meter E4419B	SN: GB41293874	06-Apr-16 (in house check Jun-18)	In house check: Jun-20
Power sensor E4412A	SN: MY41498087	06-Apr-16 (in house check Jun-18)	In house check: Jun-20
Power sensor E4412A	SN: 000110210	06-Apr-16 (in house check Jun-18)	In house check: Jun-20
RF generator HP 8648C	SN: US3642U01700	04-Aug-99 (in house check Jun-18)	In house check: Jun-20
Network Analyzer E8358A	SN: US41080477	31-Mar-14 (in house check Oct-18)	In house check: Oct-19

Calibrated by:

Claudio Leubler

Laboratory Technician

Approved by:

Katja Pokovic

Technical Manager

Issued: October 23, 2018

This calibration certificate shall not be reproduced except in full without written approval of the laboratory.

#### **Calibration Laboratory of**

Schmid & Partner
Engineering AG
Zeughausstrasse 43, 8004 Zurich, Switzerland





S Schweizerischer Kalibrierdienst
C Service suisse d'étalonnage
Servizio svizzero di taratura
Swiss Calibration Service

Accreditation No.: SCS 0108

Accredited by the Swiss Accreditation Service (SAS)

The Swiss Accreditation Service is one of the signatories to the EA Multilateral Agreement for the recognition of calibration certificates

Glossary:

TSL NORMx,y,z tissue simulating liquid sensitivity in free space

ConvF DCP sensitivity in TSL / NORMx,y,z diode compression point

CF

crest factor (1/duty_cycle) of the RF signal modulation dependent linearization parameters

A, B, C, D Polarization φ

φ rotation around probe axis

Polarization 9

3 rotation around an axis that is in the plane normal to probe axis (at measurement center),

i.e., 9 = 0 is normal to probe axis

Connector Angle

information used in DASY system to align probe sensor X to the robot coordinate system

#### Calibration is Performed According to the Following Standards:

- a) IEEE Std 1528-2013, "IEEE Recommended Practice for Determining the Peak Spatial-Averaged Specific Absorption Rate (SAR) in the Human Head from Wireless Communications Devices: Measurement Techniques", June 2013
- b) IEC 62209-1, ", "Measurement procedure for the assessment of Specific Absorption Rate (SAR) from handheld and body-mounted devices used next to the ear (frequency range of 300 MHz to 6 GHz)", July 2016
- c) IEC 62209-2, "Procedure to determine the Specific Absorption Rate (SAR) for wireless communication devices used in close proximity to the human body (frequency range of 30 MHz to 6 GHz)", March 2010
- d) KDB 865664, "SAR Measurement Requirements for 100 MHz to 6 GHz"

#### Methods Applied and Interpretation of Parameters:

- NORMx,y,z: Assessed for E-field polarization θ = 0 (f ≤ 900 MHz in TEM-cell; f > 1800 MHz: R22 waveguide). NORMx,y,z are only intermediate values, i.e., the uncertainties of NORMx,y,z does not affect the E²-field uncertainty inside TSL (see below ConvF).
- NORM(f)x,y,z = NORMx,y,z * frequency_response (see Frequency Response Chart). This linearization is implemented in DASY4 software versions later than 4.2. The uncertainty of the frequency response is included in the stated uncertainty of ConvF.
- DCPx,y,z: DCP are numerical linearization parameters assessed based on the data of power sweep with CW signal (no uncertainty required). DCP does not depend on frequency nor media.
- PAR: PAR is the Peak to Average Ratio that is not calibrated but determined based on the signal characteristics
- Ax,y,z; Bx,y,z; Cx,y,z; Dx,y,z; VRx,y,z: A, B, C, D are numerical linearization parameters assessed based on the data of power sweep for specific modulation signal. The parameters do not depend on frequency nor media. VR is the maximum calibration range expressed in RMS voltage across the diode.
- ConvF and Boundary Effect Parameters: Assessed in flat phantom using E-field (or Temperature Transfer Standard for f ≤ 800 MHz) and inside waveguide using analytical field distributions based on power measurements for f > 800 MHz. The same setups are used for assessment of the parameters applied for boundary compensation (alpha, depth) of which typical uncertainty values are given. These parameters are used in DASY4 software to improve probe accuracy close to the boundary. The sensitivity in TSL corresponds to NORMx,y,z * ConvF whereby the uncertainty corresponds to that given for ConvF. A frequency dependent ConvF is used in DASY version 4.4 and higher which allows extending the validity from ± 50 MHz to ± 100 MHz.
- Spherical isotropy (3D deviation from isotropy): in a field of low gradients realized using a flat phantom exposed by a patch antenna.
- Sensor Offset: The sensor offset corresponds to the offset of virtual measurement center from the probe tip (on probe axis). No tolerance required.
- Connector Angle: The angle is assessed using the information gained by determining the NORMx (no uncertainty required).

October 22, 2018

# Probe ES3DV3

SN:3287

Manufactured: June 7, 2010

Calibrated:

October 22, 2018

Calibrated for DASY/EASY Systems

(Note: non-compatible with DASY2 system!)

ES3DV3- SN:3287 October 22, 2018

## DASY/EASY - Parameters of Probe: ES3DV3 - SN:3287

#### **Basic Calibration Parameters**

	Sensor X	Sensor Y	Sensor Z	Unc (k=2)
Norm $(\mu V/(V/m)^2)^A$	0.88	0.99	1.01	± 10.1 %
DCP (mV) ^B	106.5	104.5	106.2	

#### **Modulation Calibration Parameters**

מוט	Communication System Name		A dB	B dB√uV	С	D dB	VR mV	Unc ^{l:} (k=2)
0	CW	T x	0.0	0.0	1.0	0.00	170.5	±3.3 %
		Y	0.0	0.0	1.0		183.9	
		Z	0.0	0.0	1.0		185.7	

Note: For details on UID parameters see Appendix.

#### **Sensor Model Parameters**

	C1	C2	α	T1	T2	T3	T4	T5	T6
	fF	fF	V-1	ms.V⁻²	ms.V⁻¹	ms	V-2	V-1	
X	63.21	438.0	33.52	29.02	2.824	5.044	1.538	0.382	1.009
Y	66.95	483.3	35.70	29.79	3.474	5.100	0.294	0.696	1.011
Z	55.14	387.3	34.16	28.13	2.433	5.100	1.594	0.322	1.010

The reported uncertainty of measurement is stated as the standard uncertainty of measurement multiplied by the coverage factor k=2, which for a normal distribution corresponds to a coverage probability of approximately 95%.

B Numerical linearization parameter: uncertainty not required.

[^] The uncertainties of Norm X,Y,Z do not affect the E²-field uncertainty inside TSL (see Pages 5 and 6).

E Uncertainty is determined using the max, deviation from linear response applying rectangular distribution and is expressed for the square of the field value.

ES3DV3- SN:3287 October 22, 2018

### DASY/EASY - Parameters of Probe: ES3DV3 - SN:3287

#### Calibration Parameter Determined in Head Tissue Simulating Media

f (MHz) ^C	Relative Permittivity ^F	Conductivity (S/m) F	ConvF X	ConvF Y	ConvF Z	Alpha ^G	Depth ^G (mm)	Unc (k=2)
750	41.9	0.89	6.76	6.76	6.76	0.28	1.78	± 12.0 %
835	41.5	0.90	6.61	6.61	6.61	0.60	1.20	± 12.0 %
1750	40.1	1.37	5.48	5.48	5.48	0.53	1.28	± 12.0 %
1900	40.0	1.40	5.24	5.24	5.24	0.41	1.52	± 12.0 %
2300	39.5	1.67	4.82	4.82	4.82	0.42	1.57	± 12.0 %
2450	39.2	1.80	4.63	4.63	4.63	0.55	1.39	± 12.0 %
2600	39.0	1.96	4.38	4.38	4.38	0.58	1.43	± 12.0 %

^c Frequency validity above 300 MHz of ± 100 MHz only applies for DASY v4.4 and higher (see Page 2), else it is restricted to ± 50 MHz. The uncertainty is the RSS of the ConvF uncertainty at calibration frequency and the uncertainty for the indicated frequency band. Frequency validity below 300 MHz is ± 10, 25, 40, 50 and 70 MHz for ConvF assessments at 30, 64, 128, 150 and 220 MHz respectively. Above 5 GHz frequency validity can be extended to ± 110 MHz.

Certificate No: ES3-3287_Oct18

F At frequencies below 3 GHz, the validity of tissue parameters ( $\varepsilon$  and  $\sigma$ ) can be relaxed to  $\pm$  10% if liquid compensation formula is applied to measured SAR values. At frequencies above 3 GHz, the validity of tissue parameters ( $\varepsilon$  and  $\sigma$ ) is restricted to  $\pm$  5%. The uncertainty is the RSS of the ConvE uncertainty for indicated target tissue parameters.

the ConvF uncertainty for indicated target tissue parameters.

Galpha/Depth are determined during calibration. SPEAG warrants that the remaining deviation due to the boundary effect after compensation is always less than ± 1% for frequencies below 3 GHz and below ± 2% for frequencies between 3-6 GHz at any distance larger than half the probe tip diameter from the boundary.

ES3DV3-- SN:3287 October 22, 2018

### DASY/EASY - Parameters of Probe: ES3DV3 - SN:3287

#### Calibration Parameter Determined in Body Tissue Simulating Media

f (MHz) ^C	Relative Permittivity ^F	Conductivity (S/m) F	ConvF X	ConvF Y	ConvF Z	Alpha ^G	Depth ^G (mm)	Unc (k=2)
750	55.5	0.96	6.43	6.43	6.43	0.72	1.15	± 12.0 %
835	55.2	0.97	6.34	6.34	6.34	0.52	1.32	± 12.0 %
1750	53.4	1.49	4.98	4.98	4.98	0.28	2.12	± 12.0 %
1900	53.3	1.52	4.83	4.83	4.83	0.43	1.57	± 12.0 %
2300	52.9	1.81	4.55	4.55	4.55	0.62	1.36	± 12.0 %
2450	52.7	1.95	4.29	4.29	4.29	0.72	1.17	± 12.0 %
2600	52.5	2.16	4.19	4.19	4.19	0.50	1.20	± 12.0 %

^c Frequency validity above 300 MHz of ± 100 MHz only applies for DASY v4.4 and higher (see Page 2), else it is restricted to ± 50 MHz. The uncertainty is the RSS of the ConvF uncertainty at calibration frequency and the uncertainty for the indicated frequency band. Frequency validity below 300 MHz is ± 10, 25, 40, 50 and 70 MHz for ConvF assessments at 30, 64, 128, 150 and 220 MHz respectively. Above 5 GHz frequency validity can be extended to ± 110 MHz.

Page 6 of 39

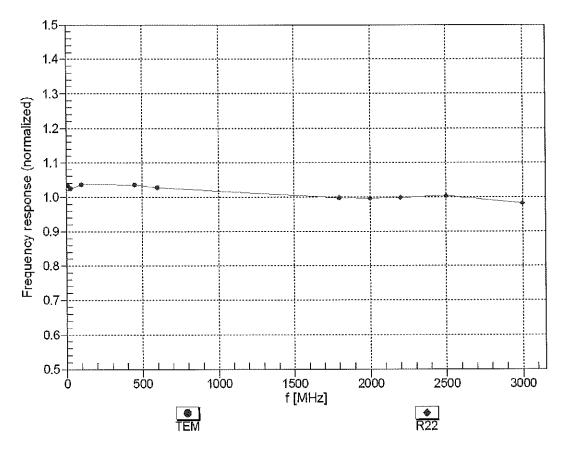
validity can be extended to ± 110 MHz.

At frequencies below 3 GHz, the validity of tissue parameters (ε and σ) can be relaxed to ± 10% if liquid compensation formula is applied to measured SAR values. At frequencies above 3 GHz, the validity of tissue parameters (ε and σ) is restricted to ± 5%. The uncertainty is the RSS of the ConvF uncertainty for indicated target tissue parameters.

⁶ Alpha/Depth are determined during calibration. SPEAG warrants that the remaining deviation due to the boundary effect after compensation is always less than ± 1% for frequencies below 3 GHz and below ± 2% for frequencies between 3-6 GHz at any distance larger than half the probe tip diameter from the boundary.

ES3DV3-SN:3287 October 22, 2018

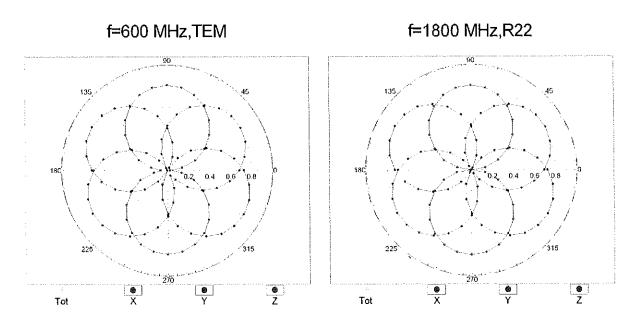
## Frequency Response of E-Field (TEM-Cell:ifi110 EXX, Waveguide: R22)

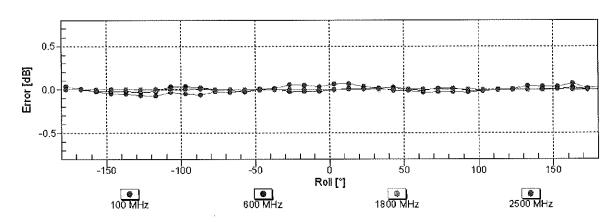


Uncertainty of Frequency Response of E-field: ± 6.3% (k=2)

October 22, 2018

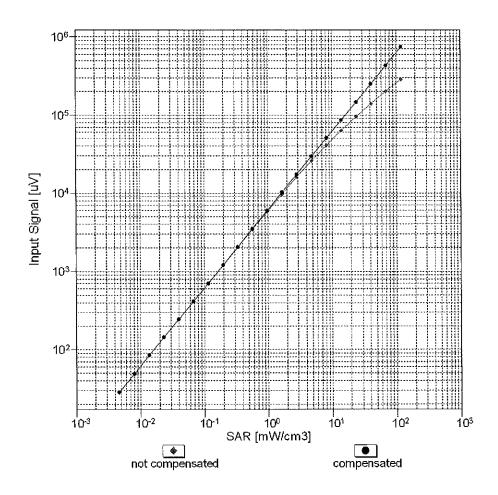
## Receiving Pattern ( $\phi$ ), $\vartheta = 0^{\circ}$

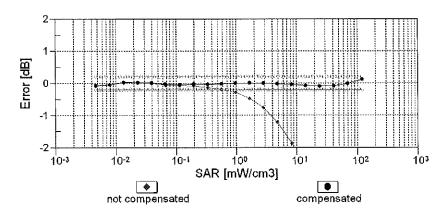




Uncertainty of Axial Isotropy Assessment: ± 0.5% (k=2)

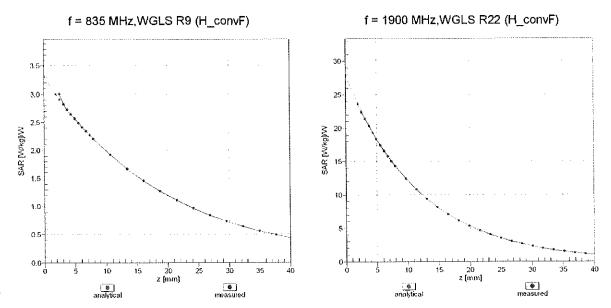
## Dynamic Range f(SAR_{head}) (TEM cell , f_{eval}= 1900 MHz)



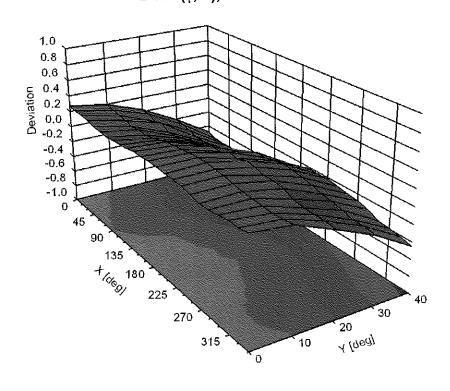


Uncertainty of Linearity Assessment: ± 0.6% (k=2)

## **Conversion Factor Assessment**



Deviation from Isotropy in Liquid Error ( $\phi$ ,  $\vartheta$ ), f = 900 MHz



## DASY/EASY - Parameters of Probe: ES3DV3 - SN:3287

#### **Other Probe Parameters**

Sensor Arrangement	Triangular
Connector Angle (°)	93.1
Mechanical Surface Detection Mode	enabled
Optical Surface Detection Mode	disabled
Probe Overall Length	337 mm
Probe Body Diameter	10 mm
Tip Length	10 mm
Tip Diameter	4 mm
Probe Tip to Sensor X Calibration Point	2 mm
Probe Tip to Sensor Y Calibration Point	2 mm
Probe Tip to Sensor Z Calibration Point	2 mm
Recommended Measurement Distance from Surface	3 mm

**Appendix: Modulation Calibration Parameters** 

ÜID	ix: Modulation Calibration Paran Communication System Name		A dB	B dBõV	С	D dB	VR mV	Max Unc ^E (k≃2)
0	CW	Х	0.00	0.00	1.00	0.00	170.5	± 3.3 %
		Υ	0.00	0.00	1.00		183.9	
		Z	0.00	0.00	1.00		185.7	
10010- CAA	SAR Validation (Square, 100ms, 10ms)	×	7.53	77.06	17.83	10.00	25.0	± 9.6 %
		Υ	8.14	78.38	19.04		25.0	
		Z	9.25	80.89	19.28		25.0	
10011- CAB	UMTS-FDD (WCDMA)	Х	1.43	73.85	18.87	0.00	150.0	± 9.6 %
		Y	0.97	66.02	14.16		150.0	
10012-	IEEE 000 44h W/Ei 2 4 CUz /DCCC 4	Z X	1.09 1.37	68.86 66.92	15.96 17.13	0.41	150.0 150.0	± 9.6 %
CAB	IEEE 802.11b WiFi 2.4 GHz (DSSS, 1 Mbps)					U.4 I	150.0	£ 9.0 /6
		Y	1.26	64.41	15.18 16.10		150.0	
10013-	IEEE 802.11g WiFi 2.4 GHz (DSSS-	Z X	1.30 5.15	65.60 67.38	17.44	1,46	150.0	± 9.6 %
CAB	OFDM, 6 Mbps)	Y	5.15	67.06	17.44	07,1	150.0	± 0.0 /0
			5.18	67.06	17.28		150.0	
10021- DAC	GSM-FDD (TDMA, GMSK)	Z X	14.53	88.52	23.56	9.39	50.0	± 9.6 %
		Υ	14.96	89.86	24.90		50.0	
		Ζ	31.90	102.69	28.16		50.0	
10023- DAC	GPRS-FDD (TDMA, GMSK, TN 0)	Х	13.53	87.25	23.18	9.57	50.0	± 9.6 %
		Υ	14.02	88.59	24.52		50.0	,
		Z	26.42	99.51	27.28		50.0	
10024- DAC	GPRS-FDD (TDMA, GMSK, TN 0-1)	Х	52.08	107.25	27.36	6.56	60.0	± 9.6 %
		Υ	41.48	106.06	28.00		60.0	
		Z	100.00	118.06	30.27		60.0	
10025- DAC	EDGE-FDD (TDMA, 8PSK, TN 0)	X	16.26	99.58	37.07	12.57	50.0	± 9.6 %
		Y	13.58	93.24 110.76	34.70 41.97		50.0 50.0	
10026- DAC	EDGE-FDD (TDMA, 8PSK, TN 0-1)	Z X	21.87 18.41	99.97	33.81	9.56	60.0	± 9.6 %
DAG		Y	15.35	95.05	32.27		60.0	<u> </u>
		Z	21.72	105.96	36.44		60.0	
10027- DAC	GPRS-FDD (TDMA, GMSK, TN 0-1-2)	X	100.00	115.09	28.07	4.80	80.0	± 9.6 %
		Y	100.00	117.60	29.52		80.0	
		Z	100.00	116.87	28.79		80.0	
10028- DAC	GPRS-FDD (TDMA, GMSK, TN 0-1-2-3)	Х	100.00	115.09	27.27	3.55	100.0	± 9.6 %
		Y	100.00	116.90	28.32		100.0	
		Z	100.00	116.94	28.01		100.0	
10029- DAC	EDGE-FDD (TDMA, 8PSK, TN 0-1-2)	X	13.44	93.53	30.58	7.80	80.0	± 9.6 %
		Y	11.59	89.61	29.29		80.0 80.0	<u> </u>
10030- CAA	IEEE 802.15.1 Bluetooth (GFSK, DH1)	Z X	14.19 100.00	96.32 114.89	32.08 28.31	5.30	70.0	± 9.6 %
O/M		Y	92.82	116.56	29.65		70.0	
		Z	100.00	116.45	28.94		70.0	
10031- CAA	IEEE 802.15.1 Bluetooth (GFSK, DH3)	X	100.00	116.79	26.49	1.88	100.0	± 9.6 %
		Υ	100.00	115.79	26.19		100.0	
		Z	100.00	117.41	26.65		100.0	

10032- CAA	IEEE 802.15.1 Bluetooth (GFSK, DH5)	Х	100.00	123.13	28.06	1.17	100.0	± 9.6 %
Orvi		Y	100.00	116.53	25.36		100.0	
		Z	100.00	121.10			100.0	
10033- CAA	IEEE 802.15.1 Bluetooth (PI/4-DQPSK, DH1)	X	15.49	93.49	27.07 25.39	5.30	100.0 70.0	± 9.6 %
		Y	12.09	89.66	24.64		70.0	
		Z	22.85	100.72	27.71		70.0	
10034- CAA	IEEE 802.15.1 Bluetooth (PI/4-DQPSK, DH3)	X	11.69	94.03	24.43	1.88	100.0	± 9.6 %
		Υ	5.21	81.43	20.33		100.0	1
		Z	10.45	92.04	23.50		100.0	
10035- CAA	IEEE 802.15.1 Bluetooth (PI/4-DQPSK, DH5)	Х	7.19	89.07	22.83	1.17	100.0	± 9.6 %
		Υ	3.19	76.15	18.09		100.0	
		Z	5.32	84.13	20.72		100.0	
10036- CAA	IEEE 802.15.1 Bluetooth (8-DPSK, DH1)	Х	18.47	96.50	26.38	5.30	70.0	± 9.6 %
		Υ	13.77	92.00	25.46		70.0	
		Z	29.42	105.03	29.00		70.0	
10037- CAA	IEEE 802.15.1 Bluetooth (8-DPSK, DH3)	Х	11,12	93.30	24.16	1.88	100.0	± 9.6 %
		Υ	5.06	81.04	20.15		100.0	
		Z	9.78	91.13	23.19		100.0	
10038- CAA	IEEE 802.15.1 Bluetooth (8-DPSK, DH5)	Х	7.70	90.38	23.33	1.17	100.0	± 9.6 %
		Υ	3.27	76.73	18.38		100.0	
		Ζ	5.57	85.06	21.13		100.0	
10039- CAB	CDMA2000 (1xRTT, RC1)	Х	3.68	82.65	21.02	0.00	150.0	±9.6%
		Υ	1.70	69.59	15.11		150.0	
		Z	2,11	74.03	16.84		150.0	
10042- CAB	IS-54 / IS-136 FDD (TDMA/FDM, PI/4- DQPSK, Halfrate)	Х	23.70	95.06	24.07	7.78	50.0	± 9.6 %
		Υ	21.98	95.27	24.98		50.0	
		Z	100.00	116.88	29.97		50.0	
10044- CAA	IS-91/EIA/TIA-553 FDD (FDMA, FM)	Х	0.00	115.10	1.28	0.00	150.0	± 9.6 %
		Υ	0.01	122.01	1.58		150.0	
		Ζ	0.00	110.42	5.98		150.0	
10048- CAA	DECT (TDD, TDMA/FDM, GFSK, Full Slot, 24)	Х	9.90	79.84	22.32	13.80	25.0	± 9.6 %
		Υ	10.52	80.91	23.58		25.0	
		Z	12.94	86.06	24.76		25.0	
10049- CAA	DECT (TDD, TDMA/FDM, GFSK, Double Slot, 12)	X	11.07	83.29	22.21	10.79	40.0	± 9.6 %
		Y	11.66	84.62	23.55		40.0	
40050	LIMITO TOD (TO COOKIN 1 2222	Z	15.99	90.77	24.97		40.0	
10056- CAA	UMTS-TDD (TD-SCDMA, 1.28 Mcps)	X	11.47	84.45	23.20	9.03	50.0	± 9.6 %
		Y	11.19	84.08	23.66		50.0	
10058-	EDGE EDD (TDMA CDG)( This continue	Z	14.67	89.92	25.31		50.0	
DAC	EDGE-FDD (TDMA, 8PSK, TN 0-1-2-3)	X	10.29	88.76	28.24	6.55	100.0	± 9.6 %
		Y	9.12	85.50	27.09	, , , , , , , , , , , , , , , , , , ,	100.0	
10059- CAB	IEEE 802.11b WiFi 2.4 GHz (DSSS, 2 Mbps)	Z X	10.20 1.61	89.78 69.65	29.04 18.33	0.61	100.0 110.0	± 9.6 %
		Y	1.43	66.43	16.16		110.0	
		Z	1.49	68.00	17.26		110.0	
10060- CAB	IEEE 802.11b WiFi 2.4 GHz (DSSS, 5.5 Mbps)	X	100.00	131.01	33.54	1.30	110.0	± 9.6 %
	1 2	Υ	22.84	107.12	27.36		110.0	
		Z	100.00	130.89	33.42		110.0	
	<u> </u>		100.00	100.00	JU.42		110.0	L

10061- CAB	IEEE 802.11b WiFi 2.4 GHz (DSSS, 11 Mbps)	Х	18.52	105.45	29.38	2.04	110.0	± 9.6 %
		Y	6.96	88.43	24.11	···············	110.0	
	A	Ż	15.38	103.23	28.94		110.0	
10062- CAC	IEEE 802.11a/h WiFi 5 GHz (OFDM, 6 Mbps)	X	4.90	67.27	16.85	0.49	100.0	± 9.6 %
		Y	4.89	66.79	16.55		100.0	
		Z	4.81	67.12	16.71		100.0	
10063- CAC	IEEE 802.11a/h WiFi 5 GHz (OFDM, 9 Mbps)	X	4.93	67.42	16.97	0.72	100.0	± 9.6 %
		Y	4.94	66.96	16.70		100.0	
		Z	4.85	67.28	16.85		100.0	
10064- CAC	IEEE 802.11a/h WiFi 5 GHz (OFDM, 12 Mbps)	X	5.27	67.73	17.21	0.86	100.0	±9.6 %
		Y	5.30	67.34	16.98		100.0	
		Z	5.17	67.59	17.11		100.0	
10065- CAC	IEEE 802.11a/h WIFi 5 GHz (OFDM, 18 Mbps)	X	5.17	67.74	17.34	1.21	100.0	± 9.6 %
		Υ	5.20	67.39	17.15		100.0	
		Z	5.08	67.64	17.28		100.0	
10066- CAC	IEEE 802.11a/h WiFi 5 GHz (OFDM, 24 Mbps)	Х	5.22	67.85	17.55	1.46	100.0	± 9.6 %
		Υ	5.26	67.54	17.39		100.0	
		Z	5.14	67.77	17.52		100.0	
10067- CAC	IEEE 802.11a/h WiFi 5 GHz (OFDM, 36 Mbps)	Х	5.52	67.92	17.94	2.04	100.0	± 9.6 %
		Y	5.59	67.70	17.86		100.0	
		Z	5.46	67.96	17.98		100.0	
10068- CAC	IEEE 802.11a/h WiFi 5 GHz (OFDM, 48 Mbps)	Х	5.67	68.31	18.30	2.55	100.0	± 9.6 %
		Υ	5.76	68.13	18.25		100.0	
		Z	5.59	68.29	18.34		100.0	
10069- CAC	IEEE 802.11a/h WiFi 5 GHz (OFDM, 54 Mbps)	X	5.74	68.18	18.44	2.67	100.0	± 9.6 %
		Y	5.83	68.02	18.41		100.0	
		Z	5.67	68.25	18.53		100.0	
10071- CAB	IEEE 802.11g WiFi 2.4 GHz (DSSS/OFDM, 9 Mbps)	X	5.29	67.59	17.79	1.99	100.0	± 9.6 %
		Y	5.34	67.32	17.67		100.0	
		Z	5.24	67.60	17.81		100.0	
10072- CAB	IEEE 802.11g WiFi 2.4 GHz (DSSS/OFDM, 12 Mbps)	X	5.36	68.17	18.10	2.30	100.0	± 9.6 %
		Y	5.42	67.91	18.00		100.0	
		Z	5.30	68.17	18.14		100.0	T
10073- CAB	IEEE 802.11g WiFi 2.4 GHz (DSSS/OFDM, 18 Mbps)	Х	5.49	68.49	18.48	2.83	100.0	± 9.6 %
		Y	5.57	68.29	18.43		100.0	
		Z	5.44	68.53	18.57		100.0	
10074- CAB	IEEE 802.11g WiFi 2.4 GHz (DSSS/OFDM, 24 Mbps)	X	5,52	68.57	18.73	3.30	100.0	± 9.6 %
		Y	5.62	68.40	18.71		100.0	
		Z	5.48	68.62	18.83		100.0	
10075- CAB	IEEE 802.11g WiFi 2.4 GHz (DSSS/OFDM, 36 Mbps)	Х	5.69	69.08	19.21	3.82	90.0	± 9.6 %
		Υ	5.81	68.98	19.24		90.0	
		Z	5.63	69.10	19.33		90.0	
10076- CAB	IEEE 802.11g WiFi 2.4 GHz (DSSS/OFDM, 48 Mbps)	X	5.69	68.85	19.30	4.15	90.0	± 9.6 %
		Y	5.82	68.76	19.35		90.0	
		Z	5.65	68,92	19.46	1	90.0	
10077- CAB	IEEE 802.11g WiFi 2.4 GHz (DSSS/OFDM, 54 Mbps)	Х	5.73	68.94	19.41	4.30	90.0	± 9.6 %
		Y	5.86	68.86	19.45		90.0	
		Z	5.70	69.02	19.57	1	90.0	

10081- CAB	CDMA2000 (1xRTT, RC3)	X	1.50	74.73	17.78	0.00	150.0	± 9.6 %
CAB		Y	0.05	64.07	40.00		450.0	
		Z	0.85 0.93	64.97 67.53	12.38		150.0	
10082-	IS-54 / IS-136 FDD (TDMA/FDM, PI/4-	+ <del>×</del>	2.13	63.53	13.57 8.53	4.77	150.0 80.0	± 9.6 %
CAB	DQPSK, Fullrate)			ļ				
		Y	2.34	64.23	9.30		80.0	
10090-	GPRS-FDD (TDMA, GMSK, TN 0-4)	Z	2.05	63.65	8.54	0.50	80.0	
DAC	GFRG-FDD (TDIMA, GIMSK, TIV 0-4)		49.50	106.58	27.22	6.56	60.0	± 9.6 %
·		Y Z	40.33 100.00	105.69 118.15	27.94		60.0	ļ
10097-	UMTS-FDD (HSDPA)	1 <del>2</del>	2.07	70.20	30.33 17.39	0.00	60.0 150.0	± 9.6 %
CAB	, , , , , , , , , , , , , , , , , , ,		2.01	70.20	17.00	0.00	130.0	1 3.0 %
***************************************		Y	1.76	66.51	15.04		150.0	
40000	LIMTO EDD (MOLITAL DATE)	Z	1.86	68.23	16.00		150.0	
10098- CAB	UMTS-FDD (HSUPA, Subtest 2)	X	2.03	70.21	17.38	0.00	150.0	± 9.6 %
		Y	1.72	66.45	14.99		150.0	
10099-	EDGE-FDD (TDMA, 8PSK, TN 0-4)	Z	1.83	68.21	15.97		150.0	
DAC	LUGE-FUD (TUMA, 8PSK, IN 0-4)	X	18.31	99.80	33.74	9.56	60.0	± 9.6 %
		Y Z	15.30	94.94	32.23	<u> </u>	60.0	
10100-	LTE-FDD (SC-FDMA, 100% RB, 20	<u>Z</u>	21.61 3.71	105.78 73.39	36.38	0.00	60.0	
CAE	MHz, QPSK)				18.12	0.00	150.0	± 9.6 %
		Y Z	3.14	69.82	16.14		150.0	
10101-	LTE-FDD (SC-FDMA, 100% RB, 20	X	3.27 3.51	71.18 69.02	16.96	0.00	150.0	1000
CAE	MHz, 16-QAM)				16.73	0.00	150.0	± 9.6 %
		Z	3.32	67.43	15.69		150.0	
10102- CAE	LTE-FDD (SC-FDMA, 100% RB, 20 MHz, 64-QAM)	X	3.32 3.59	68.05 68.86	16.10 16.77	0.00	150.0 150.0	± 9.6 %
···		Y	3.42	67.38	15.79		150.0	[
		Z	3.42	67.96	16.18		150.0	
10103- CAG	LTE-TDD (SC-FDMA, 100% RB, 20 MHz, QPSK)	Х	8.68	77.91	20.86	3.98	65.0	± 9.6 %
		Υ	8.39	76.97	20.64		65.0	
		Z	8.88	79.01	21.52		65.0	
10104- CAG	LTE-TDD (SC-FDMA, 100% RB, 20 MHz, 16-QAM)	Х	8.68	76.81	21.30	3.98	65.0	± 9.6 %
		Υ	8.50	76.03	21.10		65.0	
10105	LTE TDD (CC EDMA 4000) DD 00	Z	8.59	77.26	21.68		65.0	
10105- CAG	LTE-TDD (SC-FDMA, 100% RB, 20 MHz, 64-QAM)	X	8,09	75.44	21.00	3.98	65.0	± 9.6 %
		Y	7.65	73.94	20.48		65.0	
10108-	LTE-FDD (SC-FDMA, 100% RB, 10	Z X	7.67 3.25	75.03 72.47	21.01 17.95	0.00	65.0 150.0	± 9.6 %
CAG	MHz, QPSK)	1						, -
<del></del>		Y	2.79	69.04	15.96		150.0	
10109-	LTE-FDD (SC-FDMA, 100% RB, 10	Z	2.87	70.38	16.80		150.0	
CAG	MHz, 16-QAM)	X	3.18	68.93	16.75	0.00	150.0	± 9.6 %
		Y	2.99 2.98	67.17	15.59		150.0	
10110- CAG	LTE-FDD (SC-FDMA, 100% RB, 5 MHz, QPSK)	X	2.98	67.88 71.57	16.03 17.72	0.00	150.0 150.0	± 9.6 %
		Y	2.28	68.03	15.59		150.0	
		Z	2.34	69.49	16.47		150.0	
10111- CAG	LTE-FDD (SC-FDMA, 100% RB, 5 MHz, 16-QAM)	X	2.93	69.90	17.29	0.00	150.0	± 9.6 %
-		Y	2.67	07.50	15.78		4500	
		1 3	2.07	67.50	ງລ./ຮ_!		150.0	

10112- CAG	LTE-FDD (SC-FDMA, 100% RB, 10 MHz, 64-QAM)	Х	3.29	68,76	16.73	0.00	150.0	± 9.6 %
<i>5</i> , ( <i>5</i>	1 TELEGRAPH OF SEPTIFF	Y	3.11	67.13	15.65		150.0	
		ż	3.10	67.82	16.07		150.0	
10113- CAG	LTE-FDD (SC-FDMA, 100% RB, 5 MHz, 64-QAM)	X	3.07	69.85	17.32	0.00	150.0	± 9.6 %
<del></del>		Y	2.83	67.62	15.92		150.0	
		Z	2.84	68.68	16.45		150.0	
10114- CAC	IEEE 802.11n (HT Greenfield, 13.5 Mbps, BPSK)	X	5.26	67.69	16.67	0.00	150.0	± 9.6 %
		Y	5.23	67.13	16.29		150.0	
		Z	5.17	67.44	16.47		150.0	
10115- CAC	IEEE 802.11n (HT Greenfield, 81 Mbps, 16-QAM)	Х	5.63	67.96	16.80	0.00	150.0	± 9.6 %
		Υ	5.62	67.49	16.48		150.0	
		Ζ	5.52	67.74	16.63		150.0	
10116- CAC	IEEE 802.11n (HT Greenfield, 135 Mbps, 64-QAM)	Х	5.39	67.95	16.72	0.00	150.0	± 9.6 %
		Y	5.36	67.40	16.35		150.0	
		Z	5.29	67.69	16.52		150.0	
10117- CAC	IEEE 802.11n (HT Mixed, 13.5 Mbps, BPSK)	X	5.27	67.71	16.70	0.00	150.0	± 9.6 %
		Y	5.24	67.16	16.33		150.0	
		Z	5.16	67.39	16.47		150.0	
10118- CAC	IEEE 802.11n (HT Mixed, 81 Mbps, 16-QAM)	Х	5.69	68.10	16.87	0.00	150.0	± 9.6 %
		Υ	5.66	67.55	16.52		150.0	
		Z	5.60	67.91	16.73		150.0	
10119- CAC	IEEE 802,11n (HT Mixed, 135 Mbps, 64-QAM)	Х	5.36	67.90	16.71	0.00	150.0	± 9.6 %
		Υ	5.33	67.36	16.35		150.0	
		Z	5.26	67.63	16.50		150.0	
10140- CAE	LTE-FDD (SC-FDMA, 100% RB, 15 MHz, 16-QAM)	Х	3.65	68.85	16.68	0.00	150.0	± 9.6 %
		Y	3.47	67.39	15.72		150.0	
		Z	3.46	67.97	16.10	•	150.0	
10141- CAE	LTE-FDD (SC-FDMA, 100% RB, 15 MHz, 64-QAM)	Х	3.76	68.83	16.80	0.00	150.0	± 9.6 %
		Y	3.60	67.45	15.88		150.0	
		Z	3.58	68.02	16.25		150.0	
10142- CAE	LTE-FDD (SC-FDMA, 100% RB, 3 MHz, QPSK)	X	2.48	71.91	17.76	0.00	150.0	± 9.6 %
,,,,,		Y	2.05	67.79	15.33		150.0	
		Z	2.12	69.52	16.24		150.0	
10143- CAE	LTE-FDD (SC-FDMA, 100% RB, 3 MHz, 16-QAM)	X	2.90	71.18	17.49	0.00	150.0	± 9.6 %
		Υ	2.52	67.93	15.59		150.0	
		Z	2.57	69.41	16.20		150.0	
10144- CAE	LTE-FDD (SC-FDMA, 100% RB, 3 MHz, 64-QAM)	X	2.62	68.68	15.85	0.00	150.0	± 9.6 %
		Y	2.38	66.30	14.35		150.0	
		Z	2.36	67.27	14.69		150.0	
10145- CAF	LTE-FDD (SC-FDMA, 100% RB, 1.4 MHz, QPSK)	X	2.00	71.99	16.45	0.00	150.0	± 9.6 %
		Υ	1.42	65.89	13.07		150.0	
		Z	1.41	66.95	13.17		150.0	
10146- CAF	LTE-FDD (SC-FDMA, 100% RB, 1.4 MHz, 16-QAM)	X	5.79	80.59	18.98	0,00	150.0	± 9.6 %
		Y	3.05	71.20	15.41		150.0	
		Z	3.43	73.13	15.30		150.0	
10147- CAF	LTE-FDD (SC-FDMA, 100% RB, 1.4 MHz, 64-QAM)	X	9.98	88.43	21.82	0.00	150.0	± 9.6 %
		Y	3.72	74.13	16.84		150.0	

10149- CAE	LTE-FDD (SC-FDMA, 50% RB, 20 MHz, 16-QAM)	X	3.19	69.00	16.80	0.00	150.0	± 9.6 %
		Y	3.00	67.22	15.63		150.0	
		Z	2.99	67.94	16.08		150.0	
10150- CAE	LTE-FDD (SC-FDMA, 50% RB, 20 MHz, 64-QAM)	Х	3.30	68.82	16.78	0.00	150.0	±9.6%
		Y	3.12	67.17	15.69		150.0	
		Z	3.11	67.87	16.11		150.0	
10151- CAG	LTE-TDD (SC-FDMA, 50% RB, 20 MHz, QPSK)	Х	9.20	80.06	21.79	3.98	65.0	± 9.6 %
		Υ	8.68	78.68	21.42		65.0	
		Z	9.50	81.45	22.55		65.0	Į
10152- CAG	LTE-TDD (SC-FDMA, 50% RB, 20 MHz, 16-QAM)	X	8.32	76.99	21.17	3.98	65.0	± 9.6 %
		Y	8.10	76.11	20.95		65.0	
40450	LTC TDD (OO EDMA CON DD OO MILL	Z	8.24	77.53	21.54		65.0	
10153- CAG	LTE-TDD (SC-FDMA, 50% RB, 20 MHz, 64-QAM)	Х	8.68	77.73	21.81	3.98	65.0	± 9.6 %
····		Y	8.45	76.81	21.57		65.0	
40454	LTE EDD (OO EDW) 500 TO 10 TO	Z	8.63	78.31	22.20		65.0	
10154- CAG	LTE-FDD (SC-FDMA, 50% RB, 10 MHz, QPSK)	X	2.76	72.22	18.09	0.00	150.0	± 9.6 %
		Y	2.34	68.47	15.87		150.0	
40455	LTE FOR (OO FOLIA CON DR 40 ANA	Z	2.39	69.94	16.75		150.0	
10155- CAG	LTE-FDD (SC-FDMA, 50% RB, 10 MHz, 16-QAM)	Х	2.93	69.90	17.30	0.00	150,0	± 9.6 %
		Y	2.67	67.50	15.78		150.0	
10156-	LTE EDD (OC EDMA CON DD E MIL	Z	2.69	68.61	16.35		150.0	
CAG	LTE-FDD (SC-FDMA, 50% RB, 5 MHz, QPSK)	X	2.40	72.73	18.02	0.00	150.0	±9.6%
		Υ	1.91	67.88	15.23		150.0	
40457	LIE FOR (CO FROM FOR	Z	1.98	69.77	16.17		150.0	
10157- CAG	LTE-FDD (SC-FDMA, 50% RB, 5 MHz, 16-QAM)	Х	2,54	69.89	16.32	0.00	150.0	± 9.6 %
		Υ	2,20	66.71	14.41		150.0	
40450		Z	2.21	67.97	14.84		150.0	
10158- CAG	LTE-FDD (SC-FDMA, 50% RB, 10 MHz, 64-QAM)	X	3.08	69.91	17.37	0.00	150.0	± 9.6 %
		Υ	2.83	67.66	15.96		150.0	
10150		Ζ	2.85	68.73	16.49		150.0	
10159- CAG	LTE-FDD (SC-FDMA, 50% RB, 5 MHz, 64-QAM)	Х	2.68	70.46	16.65	0.00	150.0	± 9.6 %
		Υ	2.30	67.13	14.70		150.0	
40400		Z	2.33	68.43	15.13		150.0	
10160- CAE	LTE-FDD (SC-FDMA, 50% RB, 15 MHz, QPSK)	X	3.08	70.59	17.38	0.00	150.0	± 9.6 %
		Y	2.80	68.13	15.84		150.0	
10161-	LTE EDD (OC EDMA FOX ED 45.40)	Z	2.83	69.23	16.52		150.0	
CAE	LTE-FDD (SC-FDMA, 50% RB, 15 MHz, 16-QAM)	Х	3.19	68.74	16.75	0.00	150.0	± 9.6 %
		Y	3.01	67.04	15.62		150.0	
10162-	LITE EDD (SO EDMA FOR DD 45 MI)	Z	3.00	67.79	16.05		150.0	
CAE	LTE-FDD (SC-FDMA, 50% RB, 15 MHz, 64-QAM)	X	3.29	68.74	16.78	0.00	150.0	± 9.6 %
		Y	3.12	67.09	15.70	·····	150.0	
10166- CAF	LTE-FDD (SC-FDMA, 50% RB, 1.4 MHz, QPSK)	Z	3.11 4.20	67.88 71.91	16.13 20.30	3.01	150.0 150.0	± 9.6 %
~ . 11		Y	3.97	69.88	10.00		450.0	
		Z	4.01	71.48	19.20		150.0	
10167-	LTE-FDD (SC-FDMA, 50% RB, 1.4 MHz,	X	5.82		20.04	2 04	150.0	1000
CAF	16-QAM)			76.43	21.33	3.01	150.0	± 9.6 %
		Y	5.06	72.83	19.70		150.0	
		Z	5.46	75.92	21.03		150.0	

October 22, 2018

10168- CAF	LTE-FDD (SC-FDMA, 50% RB, 1.4 MHz, 64-QAM)	Х	6.57	79.03	22,72	3.01	150.0	± 9.6 %
	,	Y	5.52	74.71	20.84		150.0	
		Z	6.17	78.53	22.43		150.0	
10169- CAE	LTE-FDD (SC-FDMA, 1 RB, 20 MHz, QPSK)	X	4.18	75.15	21,66	3.01	150.0	± 9.6 %
<u> </u>	3. 5.7	Y	3.68	71.43	19.79		150.0	
		Z	3.71	73.29	20.84		150.0	
10170- CAE	LTE-FDD (SC-FDMA, 1 RB, 20 MHz, 16-QAM)	X	8.28	87.06	25.72	3.01	150.0	± 9.6 %
O/ (L.	10 00 (111)	Y	5.41	77.71	22.06		150.0	
		ż	6.71	83.81	24.55		150.0	
10171- AAE	LTE-FDD (SC-FDMA, 1 RB, 20 MHz, 64-QAM)	X	5.78	79.38	21.89	3.01	150.0	± 9.6 %
		Y	4.38	73.23	19.30		150.0	
		Z	4.93	77.24	21.04		150.0	
10172- CAG	LTE-TDD (SC-FDMA, 1 RB, 20 MHz, QPSK)	Х	34.48	110.68	33.22	6.02	65.0	± 9.6 %
		Υ	19.27	99.23	30.20		65.0	
		Z	64.25	125.69	37.96		65.0	
10173- CAG	LTE-TDD (SC-FDMA, 1 RB, 20 MHz, 16-QAM)	X	43.93	109.49	31.07	6.02	65.0	± 9.6 %
		Υ	20.84	96.83	28.02		65.0	
		Z	100.00	126.58	36.03		65.0	
10174- CAG	LTE-TDD (SC-FDMA, 1 RB, 20 MHz, 64-QAM)	Х	30.93	102.12	28.52	6.02	65.0	± 9.6 %
		Y	17.32	92.53	26.25		65.0	
		Z	61.98	116.33	32.90		65.0	
10175- CAG	LTE-FDD (SC-FDMA, 1 RB, 10 MHz, QPSK)	Х	4.10	74.63	21.33	3.01	150.0	± 9.6 %
		Y	3.62	71.04	19.52		150.0	
		Z	3.65	72.87	20.55		150.0	
10176- CAG	LTE-FDD (SC-FDMA, 1 RB, 10 MHz, 16-QAM)	X	8.30	87.09	25.74	3.01	150.0	± 9.6 %
		Y	5.42	77.74	22.07		150.0	
		Ż	6.72	83.85	24.57		150.0	
10177- CAI	LTE-FDD (SC-FDMA, 1 RB, 5 MHz, QPSK)	X	4.15	74.88	21.47	3.01	150.0	± 9.6 %
		Y	3.66	71.24	19.64		150.0	
		Z	3.69	73.07	20.66		150.0	
10178- CAG	LTE-FDD (SC-FDMA, 1 RB, 5 MHz, 16-QAM)	X	8.06	86.52	25.50	3.01	150.0	± 9.6 %
		Y	5.33	77.40	21.91		150.0	
		Ż	6.59	83.44	24.39		150.0	
10179- CAG	LTE-FDD (SC-FDMA, 1 RB, 10 MHz, 64-QAM)	Х	6.83	82.82	23.58	3.01	150.0	± 9.6 %
		Υ	4.83	75.24	20.50		150.0	
		Z	5.71	80.26	22.61		150.0	
10180- CAG	LTE-FDD (SC-FDMA, 1 RB, 5 MHz, 64-QAM)	X	5.73	79.20	21.80	3.01	150.0	± 9.6 %
Cont		Y	4.36	73.12	19.23		150.0	
	·	Z	4.90	77.11	20.97		150.0	
10181- CAE	LTE-FDD (SC-FDMA, 1 RB, 15 MHz, QPSK)	Х	4.14	74.86	21.46	3.01	150.0	± 9.6 %
		Υ	3.65	71.22	19.63		150.0	ļ
,,,,,,,,,,,,,,,,,,,,,,,,,,,,,,,,,,,,,,,		Z	3.68	73.05	20.65		150.0	
10182- CAE	LTE-FDD (SC-FDMA, 1 RB, 15 MHz, 16-QAM)	X	8.05	86.48	25.49	3.01	150.0	± 9.6 %
		Y	5.32	77.37	21.89		150.0	
		Z	6.57	83.40	24.38		150.0	
10183- AAD	LTE-FDD (SC-FDMA, 1 RB, 15 MHz, 64-QAM)	X	5.72	79.16	21.78	3.01	150.0	± 9.6 %
, 10 112	51 50 (11)	Y	4.35	73.09	19.22	_	150.0	
	<b>*</b>	1 T	4.30	1 (0.00	J.Z.Z.		100.0	1

10184- CAE	LTE-FDD (SC-FDMA, 1 RB, 3 MHz, QPSK)	Х	4.16	74.92	21.48	3.01	150.0	± 9.6 %
		Υ	3.67	71.26	19.65		150.0	<u> </u>
		Z	3.70	73.10	20.68		150.0	
10185- CAE	LTE-FDD (SC-FDMA, 1 RB, 3 MHz, 16-QAM)	X	8.10	86.60	25.54	3.01	150.0	± 9.6 %
		Y	5.35	77.45	21.93		150.0	
		Z	6.62	83.51	24.42		150.0	
10186- AAE	LTE-FDD (SC-FDMA, 1 RB, 3 MHz, 64-QAM)	Х	5.76	79.27	21.83	3.01	150.0	± 9.6 %
		Υ	4.38	73.16	19.26		150.0	
40407	LTE EDD (OO ED)(O d DD ( d DD)	Z	4.92	77.18	21.00		150.0	
10187- CAF	LTE-FDD (SC-FDMA, 1 RB, 1.4 MHz, QPSK)	X	4.17	74.96	21.54	3.01	150.0	± 9.6 %
		Y	3.67	71.29	19.69		150.0	
10188-	LTE CDD (CC CDMA 4 DD 4 4 MUL	Z	3.71	73.16	20.74		150.0	
CAF	LTE-FDD (SC-FDMA, 1 RB, 1.4 MHz, 16-QAM)	X	8.67	87.99	26.14	3.01	150.0	± 9.6 %
		Y	5.56	78.25	22.35		150.0	
10189-	LTE EDD (CO EDMA 4 DD 4 4 MIL	Z	6.98	84.62	24.93	L	150.0	
AAF	LTE-FDD (SC-FDMA, 1 RB, 1.4 MHz, 64-QAM)	X	5.99	80.05	22.22	3.01	150.0	± 9.6 %
		Y	4.49	73.64	19.55		150.0	
10193-	IEEE 000 44 - (UT Cook 5 1   5 5 1	Z	5.09	77.84	21.35		150.0	
CAC	IEEE 802.11n (HT Greenfield, 6.5 Mbps, BPSK)	X	4.70	67.14	16.49	0.00	150.0	± 9.6 %
		Y	4.65	66,50	16.06		150.0	
10194-	IEEE 000 44 - /UE O	Z	4.58	66,86	16.22		150.0	
CAC	IEEE 802.11n (HT Greenfield, 39 Mbps, 16-QAM)	X	4.90	67.52	16.60	0.00	150.0	± 9.6 %
		Υ	4.86	66.88	16.17		150.0	
40155		Z	4.77	67.20	16.34		150.0	
10195- CAC	IEEE 802.11n (HT Greenfield, 65 Mbps, 64-QAM)	Х	4.94	67.52	16.60	0.00	150.0	± 9.6 %
····		Υ	4.90	66.89	16.18		150.0	
40400		Z	4.81	67.23	16.35		150.0	
10196- CAC	IEEE 802.11n (HT Mixed, 6.5 Mbps, BPSK)	X	4.72	67.25	16.53	0.00	150.0	± 9.6 %
		Υ	4.68	66.61	16.10		150.0	
15.1.=		Z	4.60	66.94	16.25		150.0	
10197- CAC	IEEE 802.11n (HT Mixed, 39 Mbps, 16-QAM)	Х	4.91	67.54	16.61	0.00	150.0	± 9.6 %
		Υ	4.87	66.90	16.18		150.0	
40400		Z	4.78	67.23	16.35		150.0	
10198- CAC	IEEE 802.11n (HT Mixed, 65 Mbps, 64-QAM)	×	4.94	67.54	16.61	0.00	150,0	± 9.6 %
		Υ	4.90	66.90	16.19		150.0	
10219-	IEEE 802.11n (HT Mixed, 7.2 Mbps,	X	4.81 4.67	67.24 67.27	16.37 16.50	0.00	150.0 150.0	± 9.6 %
CAC	BPSK)	\ <u></u>	4.00	00.00	10.00			
		Y	4.63	66.62	16.06		150.0	
10220-	IEEE 902 14p // IT Missoul 40 0 Missoul 40	Z	4.54	66.96	16.22		150.0	
CAC	IEEE 802.11n (HT Mixed, 43.3 Mbps, 16-QAM)	X	4.91	67.53	16.61	0.00	150.0	±9.6%
		Y	4.87	66.90	16.18		150.0	
10221- CAC	IEEE 802.11n (HT Mixed, 72.2 Mbps, 64-QAM)	Z X	4.78 4.95	67.21 67.46	16.35 16.60	0.00	150.0 150.0	± 9.6 %
<i>31</i> 10	OC 11VI)	Υ	4.91	66.05	10.40		4500	
		Z	4.91	66.85	16.18		150.0	
10222-	IEEE 802.11n (HT Mixed, 15 Mbps,	X	5.25	67.17	16.35	0.00	150.0	1000
CAC	BPSK)			67.74	16.71	0.00	150.0	± 9.6 %
		Y	5.22	67.19	16.33		150.0	
	<u>L</u>	Ζ	5.14	67.40	16.47	L	150.0	

10223-	IEEE 802.11n (HT Mixed, 90 Mbps, 16-	Х	5.62	68.04	16.87	0.00	150.0	± 9.6 %
CAC	QAM)				- , , ==		450.0	
		Y	5.61	67.57	16.55		150.0 150.0	
40004	IEEE OOO 44- ALT BEWEEK 450 BAN CA	Z	5.46	67.62	16.59	0.00		+0.6.9/
10224- CAC	IEEE 802.11n (HT Mixed, 150 Mbps, 64-QAM)	Х	5.30	67.86	16.69	0.00	150.0	± 9.6 %
		Υ	5.27	67.29	16.31		150.0	
		Ζ	5.18	67.50	16.44		150.0	
10225- CAB	UMTS-FDD (HSPA+)	Х	3.00	67.11	16.18	0.00	150.0	± 9.6 %
		Υ	2.89	65.79	15.26		150.0	
		Ζ	2.86	66.46	15.54		150.0	
10226- CAA	LTE-TDD (SC-FDMA, 1 RB, 1.4 MHz, 16-QAM)	X	47.57	111.04	31.57	6.02	65.0	± 9.6 %
		Y	21.77	97.71	28.37		65.0	
		Z	100.00	126.78	36.17		65.0	
10227- CAA	LTE-TDD (SC-FDMA, 1 RB, 1.4 MHz, 64-QAM)	Х	33.21	103.47	29.00	6.02	65.0	± 9.6 %
		Y	18.61	93.88	26.76		65.0	
		Z	72.01	119.09	33.69		65.0	
10228- CAA	LTE-TDD (SC-FDMA, 1 RB, 1.4 MHz, QPSK)	Х	43.41	115.45	34.63	6.02	65.0	± 9.6 %
		Υ	21.18	101.54	31.02		65.0	
		Z	73.36	128.78	38.85		65.0	
10229- CAC	LTE-TDD (SC-FDMA, 1 RB, 3 MHz, 16-QAM)	Х	43.98	109.51	31.08	6.02	65.0	± 9.6 %
		Y	20.89	96.85	28.04		65.0	
		Z	100.00	126.58	36.04		65.0	
10230- CAC	LTE-TDD (SC-FDMA, 1 RB, 3 MHz, 64-QAM)	X	31.28	102.35	28.60	6.02	65.0	± 9.6 %
0710		Y	17.95	93.18	26.47		65.0	
		Ż	65.65	117.34	33.17		65.0	
10231- CAC	LTE-TDD (SC-FDMA, 1 RB, 3 MHz, QPSK)	X	40.51	113.99	34.16	6.02	65.0	± 9.6 %
OAO	QI OI()	Y	20.32	100.64	30.68		65.0	<b>†</b>
		Ż	66.72	126.73	38.25		65.0	
10232- CAF	LTE-TDD (SC-FDMA, 1 RB, 5 MHz, 16-QAM)	X	43.98	109.51	31.08	6.02	65.0	± 9.6 %
UNI	- QAIVI)	Y	20.87	96.85	28.04		65.0	1
		T Z	100.00	126.58	36.04		65.0	
10233- CAF	LTE-TDD (SC-FDMA, 1 RB, 5 MHz, 64-QAM)	X	31.31	102.37	28.61	6.02	65.0	± 9.6 %
<u>OAI</u>	(AIVI)	Y	17.95	93.19	26.47		65.0	1
		Ż	65.78	117.38	33.18	<b></b>	65.0	
10234- CAF	LTE-TDD (SC-FDMA, 1 RB, 5 MHz, QPSK)	X	37.61	112.37	33.61	6.02	65.0	± 9.6 %
1-		Y	19.46	99.66	30.29		65.0	
		Z	60.59	124.57	37.59		65.0	
10235- CAF	LTE-TDD (SC-FDMA, 1 RB, 10 MHz, 16-QAM)	X	44.16	109.59	31.10	6.02	65.0	± 9.6 %
<del></del>		Y	20.90	96.88	28.05	1	65.0	
		Z	100.00	126.59	36.05		65.0	
10236- CAF	LTE-TDD (SC-FDMA, 1 RB, 10 MHz, 64-QAM)	X	31.57	102.49	28.64	6.02	65.0	±9.6 %
		Y	18.06	93.27	26.50		65.0	T
		│ Z	66.68	117.58	33.22		65.0	
10237- CAF	LTE-TDD (SC-FDMA, 1 RB, 10 MHz, QPSK)	X	40.98	114.23	34.22	6.02	65.0	± 9.6 %
		Y	20.43	100.76	30.72		65.0	
		Z	67.89	127.10	38.35		65.0	
10238-	LTE-TDD (SC-FDMA, 1 RB, 15 MHz,	X	44.02	109.54	31.08	6.02	65.0	± 9.6 %
	16-ΩAM)		1					
CAF	16-QAM)	Y	20.87	96.85	28.04		65.0	

10239- CAF	LTE-TDD (SC-FDMA, 1 RB, 15 MHz, 64-QAM)	Х	31.34	102.40	28.62	6.02	65.0	± 9.6 %
,		Υ	17.95	93.19	26.48		65.0	
		Z	65.90	117.43	33.19		65.0	
10240- CAF	LTE-TDD (SC-FDMA, 1 RB, 15 MHz, QPSK)	X	40.84	114.17	34.21	6.02	65.0	± 9.6 %
		Υ	20.37	100.72	30.70		65.0	
		Z	67.60	127.02	38.33		65.0	
10241- CAA	LTE-TDD (SC-FDMA, 50% RB, 1.4 MHz, 16-QAM)	Х	13.50	87.98	27.59	6.98	65.0	± 9.6 %
~~~		Υ	11.90	84.56	26.53		65.0	
		Z	14.12	90.28	28.72		65.0	
10242- CAA	LTE-TDD (SC-FDMA, 50% RB, 1.4 MHz, 64-QAM)	X	13.27	87.58	27.38	6.98	65.0	± 9.6 %
***************************************		Υ	11,12	83.03	25.85		65.0	
40040		Z	12.87	88.25	27.90		65.0	
10243- CAA	LTE-TDD (SC-FDMA, 50% RB, 1.4 MHz, QPSK)	Х	9.24	81.69	25.97	6,98	65.0	± 9.6 %
		Υ	9.29	80.98	25.85		65.0	
40044	LTC TDD (OO FD) (O	Z	9.97	84.60	27.47		65.0	
10244- CAC	LTE-TDD (SC-FDMA, 50% RB, 3 MHz, 16-QAM)	Х	10.07	81,06	21.15	3.98	65.0	±9.6%
		Y	9.37	79.84	21.15		65.0	
40045	1.TF TDD (0.0 FT) 1.1	Z	10.40	82.17	21.43		65.0	
10245- CAC	LTE-TDD (SC-FDMA, 50% RB, 3 MHz, 64-QAM)	Х	9.92	80.58	20.93	3.98	65.0	± 9.6 %
		Υ	9.29	79.47	20.97		65.0	
40040	LTE TOP (OO FOLIA FOR TO ON TO ON THE	Z	10.13	81.50	21.13		65.0	
10246- CAC	LTE-TDD (SC-FDMA, 50% RB, 3 MHz, QPSK)	X	9.36	82.64	21.70	3.98	65.0	± 9.6 %
		Y	8.42	80.73	21.28		65.0	
40045		Z	9.87	84.16	22.17		65.0	
10247- CAF	LTE-TDD (SC-FDMA, 50% RB, 5 MHz, 16-QAM)	Х	7.85	77.75	20.44	3.98	65.0	± 9.6 %
		Υ	7.56	76.79	20.29		65.0	
		Z	7.78	78.21	20.53		65.0	
10248- CAF	LTE-TDD (SC-FDMA, 50% RB, 5 MHz, 64-QAM)	X	7.84	77.28	20,24	3.98	65.0	± 9.6 %
		Υ	7.59	76.41	20.13		65.0	
		Z	7.72	77.63	20.29		65.0	
10249- CAF	LTE-TDD (SC-FDMA, 50% RB, 5 MHz, QPSK)	Х	10.16	84.10	22.78	3.98	65.0	± 9.6 %
· · · · · · · · · · · · · · · · · · ·		Υ	9.02	81.83	22.19		65.0	
10050		Z	11.03	86.34	23.62		65.0	
10250- CAF	LTE-TDD (SC-FDMA, 50% RB, 10 MHz, 16-QAM)	Х	8.66	79,41	22.21	3.98	65.0	± 9.6 %
		Υ	8.28	78.20	21.90		65.0	
40054	LITE TOD (OO EDIM FOR EDIM	Z	8.69	80.22	22.63		65.0	
10251- CAF	LTE-TDD (SC-FDMA, 50% RB, 10 MHz, 64-QAM)	Х	8.19	77.31	21.11	3.98	65.0	± 9.6 %
·····		Y	7.93	76.33	20.88		65.0	
10050	LITE TOD (OO FOLIA FOR FOLIA	Z	8.16	77.97	21.45	<u>.</u>	65.0	
10252- CAF	LTE-TDD (SC-FDMA, 50% RB, 10 MHz, QPSK)	X	9.91	83.04	22.96	3.98	65.0	± 9.6 %
		Y	9.02	81.03	22.39		65.0	
10253- CAF	LTE-TDD (SC-FDMA, 50% RB, 15 MHz, 16-QAM)	Z X	10.55 8.10	85.09 76.42	23.89 20.99	3.98	65.0 65.0	± 9.6 %
<i>5/</i> ()	10 S(AIVI)	Υ	7.04	75.57	20.70		05.0	
		Z	7.91	75.57	20.78		65.0	
10254-	LTE-TDD (SC-FDMA, 50% RB, 15 MHz,		8.03	76.94	21.33	200	65.0	1000
CAF	64-QAM)	X	8.47	77.16	21.59	3.98	65.0	± 9.6 %
		Y	8.27	76.28	21.37		65.0	
		Ζ	8.42	77.71	21.94		65.0	

10255- CAF	LTE-TDD (SC-FDMA, 50% RB, 15 MHz, QPSK)	X	8.92	79.74	21.91	3.98	65.0	± 9.6 %
		Υ	8.44	78.38	21.54		65.0	
		Z	9.16	81.05	22.63		65.0	
10256- CAA	LTE-TDD (SC-FDMA, 100% RB, 1.4 MHz, 16-QAM)	Х	8.96	78.82	19.56	3.98	65.0	± 9.6 %
		Υ	8.66	78.38	19.92		65.0	
		Z	8.87	79.14	19.45		65.0	
10257- CAA	LTE-TDD (SC-FDMA, 100% RB, 1.4 MHz, 64-QAM)	X	8.76	78.15	19.23	3.98	65.0	± 9.6 %
		Υ	8.57	77.86	19.65		65.0	
		Z	8.54	78.21	19.01		65.0	
10258- CAA	LTE-TDD (SC-FDMA, 100% RB, 1.4 MHz, QPSK)	X	8.23	80.27	20.30	3.98	65.0	± 9.6 %
		Y	7.69	79.06	20.18		65.0	
10050	/ TE TEE (00 FEB. 4 4000/ PER 0.4 W.)	Z	8.13	80.56	20.22	0.00	65.0	
10259- CAC	LTE-TDD (SC-FDMA, 100% RB, 3 MHz, 16-QAM)	X	8.16	78.29	21.04	3.98	65.0	± 9.6 %
		Y	7.83	77.23	20.83		65.0	
40000		Z	8.14	78.91	21.27		65.0	
10260- CAC	LTE-TDD (SC-FDMA, 100% RB, 3 MHz, 64-QAM)	X	8.18	78.05	20.97	3.98	65.0	± 9.6 %
		Υ	7.89	77.07	20.79		65.0	
		Z	8.12	78.59	21.15		65.0	
10261- CAC	LTE-TDD (SC-FDMA, 100% RB, 3 MHz, QPSK)	X	9.70	83.10	22.69	3.98	65.0	± 9.6 %
		Y	8.75	81.03	22.13		65.0	
10000	1 1 1 1 1 1 1 1 1 1 1 1 1 1 1 1 1 1 1	Z	10.33	85.06	23.50	0.00	65.0	1000
10262- CAF	LTE-TDD (SC-FDMA, 100% RB, 5 MHz, 16-QAM)	Х	8.65	79.37	22.18	3.98	65.0	± 9.6 %
		Y	8.27	78.16	21.87		65.0	
		Z	8.68	80.17	22.59		65.0	
10263- CAF	LTE-TDD (SC-FDMA, 100% RB, 5 MHz, 64-QAM)	×	8.18	77.31	21.11	3.98	65.0	± 9.6 %
		Υ	7.93	76.34	20.88		65.0	
		Z	8.15	77.96	21.45		65.0	
10264- CAF	LTE-TDD (SC-FDMA, 100% RB, 5 MHz, QPSK)	X	9.85	82.90	22.89	3.98	65.0	± 9.6 %
		Υ	8.97	80.91	22.33		65.0	
		Z	10.47	84.92	23.82		65.0	
10265- CAF	LTE-TDD (SC-FDMA, 100% RB, 10 MHz, 16-QAM)	X	8.32	77.00	21.17	3.98	65.0	± 9.6 %
		Υ	8.10	76.11	20.95		65.0	
		Z	8.24	77.53	21.55		65.0	1
10266- CAF	LTE-TDD (SC-FDMA, 100% RB, 10 MHz, 64-QAM)	X	8.68	77.72	21.80	3.98	65.0	± 9.6 %
		Υ	8.45	76.80	21.57		65.0	
		Z	8.63	78.31	22.20	<u> </u>	65.0	
10267- CAF	LTE-TDD (SC-FDMA, 100% RB, 10 MHz, QPSK)	X	9.19	80.02	21.78	3.98	65.0	± 9.6 %
		Y	8.67	78.65	21.41	ļ	65.0	
		Z	9.48	81.42	22.54		65.0	
10268- CAF	LTE-TDD (SC-FDMA, 100% RB, 15 MHz, 16-QAM)	X	8.76	76.52	21.32	3.98	65.0	± 9.6 %
-		Y	8.60	75.79	21.15		65.0	
		Z	8.66	76.94	21.68	<u> </u>	65.0	
10269- CAF	LTE-TDD (SC-FDMA, 100% RB, 15 MHz, 64-QAM)	X	8.68	76.12	21.24	3.98	65.0	±9.6%
		Υ	8.54	75.43	21.08		65.0	<u> </u>
		Z	8.58	76.51	21.57		65.0	
10270- CAF	LTE-TDD (SC-FDMA, 100% RB, 15 MHz, QPSK)	X	8.76	77.59	20.98	3.98	65.0	± 9.6 %
		Y	8.48	76.66	20.76		65.0	
		Z	8.82	78.43	21.53		65.0	

10274- CAB	UMTS-FDD (HSUPA, Subtest 5, 3GPP Rel8.10)	Х	2.75	67.54	16.13	0.00	150.0	± 9.6 %
		Υ	2.59	65.84	14.97		150.0	1
******		Z	2.62	66.79	15.44		150.0	
10275- CAB	UMTS-FDD (HSUPA, Subtest 5, 3GPP Rel8.4)	X	1.98	71.72	17.77	0.00	150.0	±9.6%
		Υ	1.57	66.85	14.80		150.0	
		Z	1.68	68.85	15.99		150.0	
10277- CAA	PHS (QPSK)	Х	5,52	68.98	13.68	9.03	50.0	± 9.6 %
		Υ	6.18	70.61	15.13		50.0	
		Z	5.33	69.04	13.51		50.0	
10278- CAA	PHS (QPSK, BW 884MHz, Rolloff 0.5)	X	8.68	78.27	19.91	9.03	50.0	±9.6 %
		Υ	9.24	79.43	21.04		50.0	
10070		Z	9.06	79.61	20.36		50.0	
10279- CAA	PHS (QPSK, BW 884MHz, Rolloff 0.38)	Х	8.84	78.47	20.00	9.03	50.0	± 9.6 %
		Y	9.40	79.62	21.12		50.0	
40000	ODM40000 BQ1 BQ55 = ""	Z	9.21	79.79	20.45		50.0	
10290- AAB	CDMA2000, RC1, SO55, Full Rate	X	2,53	76.75	18.53	0.00	150.0	± 9.6 %
		Y	1.47	67.51	13.90		150.0	
40004	ODIMOSOS DOS COMOS	Z	1.65	70.41	15.02		150.0	
10291- AAB	CDMA2000, RC3, SO55, Full Rate	X	1.44	74.15	17.52	0.00	150.0	± 9.6 %
		Υ	0.84	64.78	12.27	<u> </u>	150.0	
40000	001110000 000 0000 0000	Ζ	0.91	67.24	13.41		150.0	
10292- AAB	CDMA2000, RC3, SO32, Full Rate	X	2,94	86.43	22.66	0.00	150.0	± 9.6 %
		Υ	0.94	67.21	13.88		150.0	
40000		Z	1.25	72.55	16.26		150.0	
10293- AAB	CDMA2000, RC3, SO3, Full Rate	Х	8.52	104.26	28.75	0.00	150.0	± 9.6 %
		Y	1.19	70.50	15.89		150.0	
		Z	2.08	80,22	19.81		150.0	
10295- AAB	CDMA2000, RC1, SO3, 1/8th Rate 25 fr.	Х	9.77	81.63	23.08	9.03	50.0	± 9.6 %
		Y	9.82	81.44	23.46		50.0	
		Z	11.19	84.96	24.41		50.0	
10297- AAD	LTE-FDD (SC-FDMA, 50% RB, 20 MHz, QPSK)	Х	3.27	72.60	18.02	0.00	150.0	± 9.6 %
		Υ	2.80	69.13	16.02		150.0	
		Z	2.88	70.48	16.86		150.0	
10298- AAD	LTE-FDD (SC-FDMA, 50% RB, 3 MHz, QPSK)	X	2.28	73.12	17.57	0.00	150.0	± 9.6 %
		Υ	1.68	67.21	14.31		150.0	
10000	LITE EDD (OO ED)	Z	1.73	69.06	15.02		150.0	
10299- AAD	LTE-FDD (SC-FDMA, 50% RB, 3 MHz, 16-QAM)	Х	5.83	80.69	19.80	0.00	150.0	± 9.6 %
		Y	3.42	72.22	16.49		150.0	
40000	LITE EDD (OO EDM) TOO TO TOO	Z	4.30	76.07	17.39		150.0	
10300- AAD	LTE-FDD (SC-FDMA, 50% RB, 3 MHz, 64-QAM)	X	3.42	71.78	15.52	0.00	150.0	± 9.6 %
		Y	2.69	67.85	13.82		150.0	
10301- AAA	IEEE 802.16e WIMAX (29:18, 5ms, 10MHz, QPSK, PUSC)	Z	2.73 5.57	68.87 67.67	13.61 18.57	4.17	150.0 80.0	± 9.6 %
, , , ,	TOWER, OR OR, FUOU)	Υ	5.78	67.00	10.57		00.0	
		Z	5.78	67.86	18.57		80.0	
10302- AAA	IEEE 802.16e WiMAX (29:18, 5ms, 10MHz, QPSK, PUSC, 3 CTRL symbols)	X	6.16	68.56 68.78	18.87 19.58	4.96	80.0 80.0	± 9.6 %
	Town 12, QLON, FUSU, SUTINE SYMDOIS)	Υ	6 20	60.54	40.00		00.0	
		Z	6.30	68,51	19.30		80.0	
		1 4	6.18	69.12	19.60		80.0	

10303-	IEEE 802.16e WIMAX (31:15, 5ms,	Х	6.02	68.90	19.67	4.96	80.0	± 9.6 %
AAA	10MHz, 64QAM, PUSC)	├ .,		00.0-	40.00			
		Y	6.17	68.65	19.39		80.0	
40004	IEEE 000 40 - W/MAN / /00 40 - E	Z	6.04	69.21	19.66	4 4	80.0	. 0.00/
10304- AAA	IEEE 802.16e WiMAX (29:18, 5ms, 10MHz, 64QAM, PUSC)	Х	5.66	68.19	18.86	4.17	80.0	± 9.6 %
		Y	5.77	67.85	18.54		80.0	
		Z	5.66	68.44	18.81		80.0	
10305- AAA	IEEE 802.16e WiMAX (31:15, 10ms, 10MHz, 64QAM, PUSC, 15 symbols)	Х	7.03	75.37	23.25	6.02	50.0	± 9.6 %
		Υ	9.48	82.40	26.40		50.0	
		Z	9.45	83.47	26.75		50.0	
10306- AAA	IEEE 802.16e WIMAX (29:18, 10ms, 10MHz, 64QAM, PUSC, 18 symbols)	X	6.41	71.60	21.68	6.02	50.0	± 9.6 %
		Y	6.61	71.33	21.32		50.0	
10007		Z	6.53	72.26	21.74		50.0	
10307- AAA	IEEE 802.16e WiMAX (29:18, 10ms, 10MHz, QPSK, PUSC, 18 symbols)	Х	6.53	72.42	21.88	6.02	50.0	± 9.6 %
		Υ	6.71	72.00	21.44		50.0	
		Z	6.64	73.01	21.90		50.0	
10308- AAA	IEEE 802.16e WIMAX (29:18, 10ms, 10MHz, 16QAM, PUSC)	X	6.58	72.85	22.10	6.02	50.0	± 9.6 %
		Y	7.88	77.20	24.23		50.0	
		Z	6.72	73.52	22.14	,,,,	50.0	
10309- AAA	IEEE 802.16e WIMAX (29:18, 10ms, 10MHz, 16QAM, AMC 2x3, 18 symbols)	X	6.53	71.94	21.86	6.02	50.0	± 9.6 %
		Y	6.73	71.62	21.48		50.0	
		Z	6.64	72.61	21.93		50.0	
10310- AAA	IEEE 802.16e WIMAX (29:18, 10ms, 10MHz, QPSK, AMC 2x3, 18 symbols)	Х	6.43	71.87	21.71	6.02	50.0	± 9.6 %
		Y	6.62	71.53	21.32		50.0	
		Z	6.55	72.54	21.77		50.0	
10311- AAD	LTE-FDD (SC-FDMA, 100% RB, 15 MHz, QPSK)	Х	3.66	71.76	17.57	0.00	150.0	± 9.6 %
		Υ	3.14	68.49	15.73		150.0	
		Z	3.24	69.73	16.49		150.0	
10313- AAA	IDEN 1:3	Х	6.89	76.52	17.70	6.99	70.0	± 9.6 %
		Υ	6.61	75.87	17.81		70.0	
		Z	7.80	79.06	18.82		70.0	
10314- AAA	iDEN 1:6	X	8.95	82.07	22.06	10.00	30.0	± 9.6 %
		Υ	7.91	79.82	21.63		30.0	
		Z	10.67	86.11	23.72		30.0	
10315- AAB	IEEE 802.11b WiFi 2.4 GHz (DSSS, 1 Mbps, 96pc duty cycle)	Х	1.22	66.52	17.02	0.17	150.0	± 9.6 %
		Υ	1.11	63.83	14.85		150.0	
		Z	1.15	65.06	15.82		150.0	
10316- AAB	IEEE 802.11g WiFi 2.4 GHz (ERP- OFDM, 6 Mbps, 96pc duty cycle)	X	4.79	67.26	16.63	0.17	150.0	± 9.6 %
		Y	4.77	66.71	16.27		150.0	
		Z	4.69	67.06	16.44	<u> </u>	150.0	
10317- AAC	IEEE 802.11a WiFi 5 GHz (OFDM, 6 Mbps, 96pc duty cycle)	Х	4.79	67.26	16.63	0.17	150.0	± 9.6 %
		Y	4.77	66.71	16.27		150.0	
		Z	4.69	67.06	16.44		150.0	
10400- AAD	IEEE 802.11ac WiFi (20MHz, 64-QAM, 99pc duty cycle)	×	4.91	67.58	16.59	0.00	150.0	± 9.6 %
		Υ	4.87	66.94	16.16		150.0	
		Z	4.77	67.27	16.35		150.0	
10401- AAD	IEEE 802.11ac WiFi (40MHz, 64-QAM, 99pc duty cycle)	X	5.51	67.53	16.59	0.00	150.0	± 9.6 %
		Y	5.48	67.02	16.26		150.0	
		Z	5.43	67.39	16.46		150.0	

10402- AAD	IEEE 802.11ac WiFi (80MHz, 64-QAM, 99pc duty cycle)	Х	5.82	68.12	16.73	0.00	150.0	± 9.6 %
		Υ	5.79	67.61	16.40		150.0	
		Z	5.71	67.82	16.52		150.0	-
10403- AAB	CDMA2000 (1xEV-DO, Rev. 0)	Х	2.53	76.75	18.53	0.00	115.0	± 9.6 %
		Υ	1.47	67.51	13.90		115.0	W. Carlotte
		Z	1.65	70.41	15.02	Ĭ	115.0	
10404- AAB	CDMA2000 (1xEV-DO, Rev. A)	Х	2.53	76.75	18,53	0.00	115.0	±9.6 %
		Υ	1.47	67.51	13.90		115.0	
		Z	1.65	70.41	15.02		115.0	
10406- AAB	CDMA2000, RC3, SO32, SCH0, Full Rate	X	100.00	121.33	30.70	0.00	100.0	± 9.6 %
		Υ	17.68	98.28	25.62		100.0	
40440		Z	100.00	119.36	29.52		100.0	
10410- AAF	LTE-TDD (SC-FDMA, 1 RB, 10 MHz, QPSK, UL Subframe=2,3,4,7,8,9, Subframe Conf=4)	X	100,00	117.12	29.14	3.23	80.0	± 9.6 %
	··-	Υ	100.00	119.43	30.56		80.0	
40445		Z	100.00	119.33	29.99		80.0	
10415- AAA	IEEE 802.11b WiFi 2.4 GHz (DSSS, 1 Mbps, 99pc duty cycle)	X	1.05	64.70	16.09	0.00	150.0	± 9.6 %
		Y	0.96	62.34	13.96		150.0	
10110		Z	1.00	63.43	14.88		150.0	
10416- AAA	IEEE 802.11g WiFi 2.4 GHz (ERP- OFDM, 6 Mbps, 99pc duty cycle)	Х	4.70	67.17	16.53	0.00	150.0	± 9.6 %
		Y	4.65	66.53	16.09		150.0	
40447		Z	4.59	66.90	16.28		150.0	
10417- AAB	IEEE 802.11a/h WiFi 5 GHz (OFDM, 6 Mbps, 99pc duty cycle)	X	4.70	67.17	16.53	0.00	150.0	± 9.6 %
		Υ	4.65	66.53	16.09		150.0	
40440	1=== 0.00 // 100	Ζ	4.59	66.90	16.28		150.0	
10418- AAA	IEEE 802.11g WiFi 2.4 GHz (DSSS- OFDM, 6 Mbps, 99pc duty cycle, Long preambule)	Х	4.69	67.33	16.54	0.00	150.0	± 9.6 %
		Υ	4.64	66.65	16.08		150.0	
		Z	4.57	67.05	16.29		150.0	
10419- AAA	IEEE 802.11g WiFi 2.4 GHz (DSSS- OFDM, 6 Mbps, 99pc duty cycle, Short preambule)	Х	4.71	67.28	16.55	0.00	150.0	± 9.6 %
		Υ	4.66	66.62	16.10		150.0	
		Z	4.60	67.00	16.30		150.0	
10422- AAB	IEEE 802.11n (HT Greenfield, 7.2 Mbps, BPSK)	Х	4.83	67.27	16.55	0.00	150.0	± 9.6 %
		Υ	4.79	66.64	16.13		150.0	
		Z	4.72	67.01	16.31		150.0	
10423- AAB	IEEE 802.11n (HT Greenfield, 43.3 Mbps, 16-QAM)	Х	5.04	67.66	16.69	0.00	150.0	± 9.6 %
		Υ	5.01	67.04	16.28		150.0	
1010:		Z	4.90	67.36	16.44		150.0	
10424- AAB	IEEE 802.11n (HT Greenfield, 72.2 Mbps, 64-QAM)	Х	4.95	67.60	16.66	0.00	150.0	±9.6%
		Y	4.91	66.97	16.23		150.0	-
40.405	JEET 000 // " = 0	Z	4.82	67.30	16.41		150.0	
10425- AAB	IEEE 802.11n (HT Greenfield, 15 Mbps, BPSK)	X	5.50	67.84	16.74	0.00	150.0	± 9.6 %
		Y	5.49	67.38	16.43		150.0	
40400	IEEE 000 44 // IEE	Z	5.41	67.63	16.57		150.0	
10426- AAB	IEEE 802.11n (HT Greenfield, 90 Mbps, 16-QAM)	X	5.52	67.88	16.76	0.00	150.0	± 9.6 %
	144	Υ	5.51	67.41	16.44		150.0	
		Z	5.41	67.63	16.57		150.0	

10427- AAB	IEEE 802.11n (HT Greenfield, 150 Mbps, 64-QAM)	Х	5.54	67.91	16.77	0.00	150.0	± 9.6 %
.v.n	VT-SCAIVI)	Y	5.52	67.43	16.44		150.0	
		Z	5.42	67.62	16.56		150.0	
10430-	LTE-FDD (OFDMA, 5 MHz, E-TM 3.1)	X	4.52	71.31	18.76	0.00	150.0	± 9.6 %
AAD	LTE-FDD (OFDINA, 5 MILZ, E-TWI 5.1)					0.00		± 9.0 /6
		Y	4.32	69.77	17.85		150.0	
		Z	4.28	70.66	18.14		150.0	
10431- AAD	LTE-FDD (OFDMA, 10 MHz, E-TM 3.1)	Х	4,46	67.83	16.68	0.00	150.0	± 9.6 %
		Υ	4.39	67.02	16.13		150.0	
		Z	4.30	67.47	16.32		150.0	
10432- AAC	LTE-FDD (OFDMA, 15 MHz, E-TM 3.1)	×	4.74	67.68	16.66	0.00	150.0	± 9.6 %
		Υ	4.69	66.98	16.18		150.0	
		Z	4.59	67.35	16.37		150.0	
10433- AAC	LTE-FDD (OFDMA, 20 MHz, E-TM 3.1)	Х	4.97	67.65	16.69	0.00	150.0	± 9.6 %
		Y	4.93	67.02	16.26		150.0	
		Z	4.83	67.34	16.43		150.0	
10434- AAA	W-CDMA (BS Test Model 1, 64 DPCH)	Х	4.66	72.23	18.86	0.00	150.0	± 9.6 %
		Υ	4,38	70.37	17.81		150.0	
		Z	4.38	71.47	18.13		150.0	
10435- AAF	LTE-TDD (SC-FDMA, 1 RB, 20 MHz, QPSK, UL Subframe=2,3,4,7,8,9)	X	100.00	116.95	29.06	3.23	80.0	± 9.6 %
		Y	100.00	119.28	30.50		80.0	
		Z	100.00	119.16	29.91		80.0	
10447- AAD	LTE-FDD (OFDMA, 5 MHz, E-TM 3.1, Clipping 44%)	Х	3.81	68.11	16.36	0.00	150.0	± 9.6 %
		Y	3.69	66.93	15.60		150.0	
		Z	3.61	67.54	15.77		150.0	
10448- AAD	LTE-FDD (OFDMA, 10 MHz, E-TM 3.1, Clippin 44%)	X	4.28	67.62	16.54	0.00	150.0	± 9.6 %
7010	Oliophi 1770	Y	4.20	66.78	15.97		150.0	
		Ż	4.13	67.25	16.18		150.0	
10449- AAC	LTE-FDD (OFDMA, 15 MHz, E-TM 3.1, Cliping 44%)	X	4.52	67.52	16.57	0.00	150.0	± 9.6 %
7010	Onping 1170	Y	4.46	66.78	16.07	<u> </u>	150.0	-
		Z	4.39	67.18	16.27	 	150.0	
10450- AAC	LTE-FDD (OFDMA, 20 MHz, E-TM 3.1, Clipping 44%)	X	4.69	67.43	16.56	0.00	150.0	± 9.6 %
7010	Outpoint 1170/	İΥ	4.64	66.74	16.10		150.0	
		Z	4.58	67.10	16.28		150.0	
10451- AAA	W-CDMA (BS Test Model 1, 64 DPCH, Clipping 44%)	X	3.77	68.52	16.20	0.00	150.0	± 9.6 %
		Y	3.62	67.16	15.35		150.0	
		Ż	3.52	67.79	15.46	1	150.0	
10456- AAB	IEEE 802.11ac WiFi (160MHz, 64-QAM, 99pc duty cycle)	X	6,36	68.45	16.90	0.00	150.0	± 9.6 %
		TY	6.35	68.04	16.63		150.0	
		Ż	6.26	68.19	16.72		150.0	
10457- AAA	UMTS-FDD (DC-HSDPA)	X	3.87	65.81	16.29	0.00	150.0	± 9.6 %
		Y	3.82	65.17	15.81	1	150.0	
		Z	3.80	65.53	16.00	1	150.0	
10458- AAA	CDMA2000 (1xEV-DO, Rev. B, 2 carriers)	X	4.22	71.17	18.26	0.00	150.0	± 9.6 %
, , , , , , , , , , , , , , , , , , , ,	3	Y	3.94	69.22	17.15		150.0	-
		Ż	4.01	70.71	17.59	1	150.0	1
10459-					18.33	0.00	150.0	± 9.6 %
	CDMA2000 (1xEV-DO, Rev. B, 3	X	5.26	68.17	10.55	0.00	100.0	1 20.0 %
10459- AAA	CDMA2000 (1xEV-DO, Rev. B, 3 carriers)	X	5.26	67.29	17.83	0.00	150.0	20.0 %

10460- AAA	UMTS-FDD (WCDMA, AMR)	Х	1.33	76.50	20.68	0.00	150.0	± 9.6 %
		Υ	0.81	66.18	14.61		150.0	
		Z	0.95	69.86	16.92		150.0	
10461- AAA	LTE-TDD (SC-FDMA, 1 RB, 1.4 MHz, QPSK, UL Subframe=2,3,4,7,8,9)	Х	100.00	120.53	30.78	3.29	80.0	± 9.6 %
		Y	100.00	120.99	31.37		80.0	
		Z	100.00	124.03	32.20		80.0	
104 6 2- AAA	LTE-TDD (SC-FDMA, 1 RB, 1.4 MHz, 16-QAM, UL Subframe=2,3,4,7,8,9)	X	100.00	105.89	23.78	3.23	80.0	± 9.6 %
		Y	68.65	104.80	24.72		80.0	
40400	LTE TOD (OO EDMA 4 DD 4 4 AM)	Z	100.00	107.80	24.46		80.0	
10463- AAA	LTE-TDD (SC-FDMA, 1 RB, 1.4 MHz, 64-QAM, UL Subframe=2,3,4,7,8,9)	X	34.22	92.48	19.99	3.23	80.0	± 9.6 %
		Y	20.78	89.39	20.30		80.0	
10464-	LTE TOD (CC FOMA 4 DD O MU)	Z	100.00	104.65	22.95		80.0	
AAB	LTE-TDD (SC-FDMA, 1 RB, 3 MHz, QPSK, UL Subframe=2,3,4,7,8,9)	X	100.00	118.59	29.74	3.23	80.0	± 9.6 %
		Y	100.00	119.30	30.44		80.0	
10465	LTE TDD /SC EDMA 4 DD QAME 40	Z	100.00	122.02	31.12		80.0	
10465- AAB	LTE-TDD (SC-FDMA, 1 RB, 3 MHz, 16- QAM, UL Subframe=2,3,4,7,8,9)	X	100.00	105.43	23.55	3.23	80.0	± 9.6 %
		Y	36.42	97.15	22.76		80.0	
40400	LTE TOD (OO FDAM A DD O M)	Z	100.00	107.28	24.20		80.0	
10466- AAB	LTE-TDD (SC-FDMA, 1 RB, 3 MHz, 64- QAM, UL Subframe=2,3,4,7,8,9)	X	17.89	85.74	18.15	3.23	80.0	± 9.6 %
		Υ	13.99	84.78	18.93		80.0	
10107	LTE TOP (CO FOMA 4 DD 5 MI)	Z	100.00	104.18	22.73		80.0	
10467- AAE	LTE-TDD (SC-FDMA, 1 RB, 5 MHz, QPSK, UL Subframe=2,3,4,7,8,9)	X	100.00	118.79	29.83	3.23	80.0	± 9.6 %
		Y	100.00	119.47	30.52		80.0	
40400	LITE TOP (00 FD)	Z	100.00	122.25	31.22		80.0	
10468- AAE	LTE-TDD (SC-FDMA, 1 RB, 5 MHz, 16- QAM, UL Subframe=2,3,4,7,8,9)	Х	100.00	105.55	23.61	3.23	80.0	± 9.6 %
		Y	42.04	98.90	23.22		80.0	
40400	1.75 700 (00 500)	Z	100.00	107.44	24.27		80.0	
10469- AAE	LTE-TDD (SC-FDMA, 1 RB, 5 MHz, 64- QAM, UL Subframe=2,3,4,7,8,9)	×	18,42	86.04	18.22	3.23	80.0	± 9.6 %
		Υ	14.20	84.95	18.97		80.0	
40.180		Z	100.00	104.18	22.73		80.0	
10470- AAE	LTE-TDD (SC-FDMA, 1 RB, 10 MHz, QPSK, UL Subframe=2,3,4,7,8,9)	Х	100.00	118.81	29.83	3.23	80.0	± 9.6 %
		Υ	100.00	119.49	30.52		80.0	
40474		Z	100.00	122.27	31.22		80.0	
10471- AAE	LTE-TDD (SC-FDMA, 1 RB, 10 MHz, 16- QAM, UL Subframe=2,3,4,7,8,9)	Х	100.00	105.50	23.58	3,23	80.0	± 9.6 %
		Y	42.06	98.87	23.20		80.0	
10472-	LITE TOD (OC EDMA 4 DD 40 ML) 04	Z	100.00	107.39	24.25		80.0	<u> </u>
AAE	LTE-TDD (SC-FDMA, 1 RB, 10 MHz, 64- QAM, UL Subframe=2,3,4,7,8,9)	Х	18.24	85.92	18.18	3.23	80.0	± 9.6 %
		Y	14.18	84.92	18.95		80.0	
10473-	LITE TOD (SO FOMM 4 DD 45 MILE	Z	100.00	104.13	22.70		80.0	
AAE	LTE-TDD (SC-FDMA, 1 RB, 15 MHz, QPSK, UL Subframe=2,3,4,7,8,9)	X	100.00	118.78	29.81	3.23	80.0	±9.6 %
		Y	100.00	119.47	30.51		80.0	
10474	LIE TOD (OO FDMA 4 DD 47 III)	Z	100.00	122.24	31.21		80.0	
10474- AAE	LTE-TDD (SC-FDMA, 1 RB, 15 MHz, 16- QAM, UL Subframe=2,3,4,7,8,9)	Х	100.00	105.51	23.58	3.23	80.0	± 9.6 %
		Υ	41.44	98.71	23.16		80.0	
40475	LITE TOP (OO SOLA A SECTION	Z	100.00	107.39	24.25		80.0	
10475- AAE	LTE-TDD (SC-FDMA, 1 RB, 15 MHz, 64- QAM, UL Subframe=2,3,4,7,8,9)	×	18.00	85.79	18.14	3,23	80.0	± 9.6 %
		Υ	14.03	84.82	18.92		80.0	
		Ζ	100.00	104.14	22.70		80.0	

10477-	LTE-TDD (SC-FDMA, 1 RB, 20 MHz, 16-	Χ	100.00	105.36	23.51	3.23	80.0	± 9.6 %
AAF	QAM, UL Subframe=2,3,4,7,8,9)		07.47	07.45	00.00		90.0	
		Y Z	37.47	97.45	22.82		80.0	
10470	LECTOD (CC CDMA 4 DD 20 MUz 64		100.00	107.23	24.17	2 22	80.0	1069/
10478- AAF	LTE-TDD (SC-FDMA, 1 RB, 20 MHz, 64- QAM, UL Subframe=2,3,4,7,8,9)	Х	17.45	85.46	18.04	3.23	80.0	± 9.6 %
		Υ	13.87	84.66	18.87		80.0	
		Z	100.00	104.09	22.68		80.0	
10479- AAA	LTE-TDD (SC-FDMA, 50% RB, 1.4 MHz, QPSK, UL Subframe=2,3,4,7,8,9)	Х	19.39	97.98	26.98	3.23	80.0	± 9.6 %
		Υ	9.97	87.11	23.93		80.0	
		Z	31.86	106.57	29.32		80.0	
10480- AAA	LTE-TDD (SC-FDMA, 50% RB, 1.4 MHz, 16-QAM, UL Subframe=2,3,4,7,8,9)	Х	21.21	93.58	24.05	3.23	80.0	±9.6%
		Υ	10.89	84.18	21.64		80.0	
		Z	36.29	101.38	25.98		80.0	
10481- AAA	LTE-TDD (SC-FDMA, 50% RB, 1.4 MHz, 64-QAM, UL Subframe=2,3,4,7,8,9)	Х	17.21	89.86	22.63	3.23	80.0	± 9.6 %
		Y	9.94	82.29	20.73		80.0	
	Washington and the state of the	Z	25.83	95.66	24.06		80.0	
10482- AAB	LTE-TDD (SC-FDMA, 50% RB, 3 MHz, QPSK, UL Subframe=2,3,4,7,8,9)	X	7.29	82.03	20.94	2,23	80.0	± 9.6 %
		Υ	4.92	75.71	18.70		80.0	
 ,		Z	6.76	81.31	20.47		80.0	
10483- AAB	LTE-TDD (SC-FDMA, 50% RB, 3 MHz, 16-QAM, UL Subframe=2,3,4,7,8,9)	Х	10.85	84.57	21.63	2.23	80.0	± 9.6 %
		Υ	7.87	79.68	20.28		80.0	
		Z	11.75	85.89	21.77		80.0	
10484- AAB	LTE-TDD (SC-FDMA, 50% RB, 3 MHz, 64-QAM, UL Subframe=2,3,4,7,8,9)	X	9.90	83.05	21.15	2.23	80.0	± 9.6 %
, , , , _	0: 0: 111, 02 000111110 2 01111, 0107	Υ	7.49	78.74	19.95		80.0	
		Z	10.27	83.81	21.11		80.0	
10485- AAE	LTE-TDD (SC-FDMA, 50% RB, 5 MHz, QPSK, UL Subframe=2,3,4,7,8,9)	X	7.24	82.21	21.64	2.23	80.0	± 9.6 %
7014	Qt Ort, OE Oddinano E,o, 1,1,0,0/	Y	5.20	76.44	19.53		80.0	
		Ż	6.79	81.80	21.44		80.0	
10486- AAE	LTE-TDD (SC-FDMA, 50% RB, 5 MHz, 16-QAM, UL Subframe=2,3,4,7,8,9)	X	5.34	74.77	18.72	2.23	80.0	± 9.6 %
7012	10 00 1111 011 0110 110 110	Y	4.58	71.87	17.58		80.0	
·		Z	5.06	74.40	18.37		80.0	
10487- AAE	LTE-TDD (SC-FDMA, 50% RB, 5 MHz, 64-QAM, UL Subframe=2,3,4,7,8,9)	X	5.26	74.21	18.50	2.23	80.0	± 9.6 %
701	0 / 30 (11) 02 Oddinamo 11,0,11,10,0)	Y	4.59	71.54	17.46		80.0	
		Z	4.97	73.79	18.13		80.0	
10488- AAE	LTE-TDD (SC-FDMA, 50% RB, 10 MHz, QPSK, UL Subframe=2,3,4,7,8,9)	X	6.65	79.53	21.12	2.23	80.0	± 9.6 %
		Y	5.36	75.42	19.52		80.0	
		Z	6.19	79.05	21.03		80.0	
10489- AAE	LTE-TDD (SC-FDMA, 50% RB, 10 MHz, 16-QAM, UL Subframe=2,3,4,7,8,9)	X	5.18	73.29	18.99	2.23	80.0	± 9.6 %
		TY	4.74	71.24	18.12		80.0	
		Ż	4.94	73.02	18.87		80.0	
10490- AAE	LTE-TDD (SC-FDMA, 50% RB, 10 MHz, 64-QAM, UL Subframe=2,3,4,7,8,9)	X	5.20	72.84	18.84	2.23	80.0	± 9.6 %
<u> </u>		Y	4.81	70.96	18.04		80.0	
		Z	4.98	72.63	18.73		80.0	
10491- AAE	LTE-TDD (SC-FDMA, 50% RB, 15 MHz, QPSK, UL Subframe=2,3,4,7,8,9)	X	6.09	76.27	20.02	2.23	80.0	± 9.6 %
·		Y	5.32	73.47	18.88		80.0	
		Z	5.74	75.88	19.98		80.0	
10492- AAE	LTE-TDD (SC-FDMA, 50% RB, 15 MHz, 16-QAM, UL Subframe=2,3,4,7,8,9)	X	5.29	71.86	18.63	2.23	80.0	± 9.6 %
	, ,, ,, and and the control of the c			+	 	+	+	
AAL		Y	5.01	70.36	17.98	1	80.0	1

ES3DV3-SN:3287

10493- AAE	LTE-TDD (SC-FDMA, 50% RB, 15 MHz, 64-QAM, UL Subframe=2,3,4,7,8,9)	Х	5.33	71.59	18.55	2.23	80.0	± 9.6 %
		Υ	5.07	70.18	17.93		80.0	
		Ż	5,12	71.37	18.48		80.0	
10494- AAF	LTE-TDD (SC-FDMA, 50% RB, 20 MHz, QPSK, UL Subframe=2,3,4,7,8,9)	Х	7.00	78.56	20.67	2,23	80.0	± 9.6 %
		7	5.85	75.11	19.32		80.0	
		Z	6.51	77.97	20.58		80.0	
10495- AAF	LTE-TDD (SC-FDMA, 50% RB, 20 MHz, 16-QAM, UL Subframe=2,3,4,7,8,9)	Х	5.43	72.52	18.88	2.23	80.0	± 9.6 %
		Υ	5.10	70.90	18.18		80.0	
		Z	5.18	72.18	18.80		80.0	
10496- AAF	LTE-TDD (SC-FDMA, 50% RB, 20 MHz, 64-QAM, UL Subframe=2,3,4,7,8,9)	×	5.43	71.99	18.72	2.23	80.0	± 9.6 %
·		Υ	5.15	70.54	18.08		80.0	
		Z	5.20	71.70	18.65		80.0	
10497- AAA	LTE-TDD (SC-FDMA, 100% RB, 1.4 MHz, QPSK, UL Subframe=2,3,4,7,8,9)	Х	5.92	78.88	19.20	2.23	80.0	± 9.6 %
		Υ	4.08	73.19	17.18		80.0	
		Z	5.11	76.97	18.12		80.0	
10498- AAA	LTE-TDD (SC-FDMA, 100% RB, 1.4 MHz, 16-QAM, UL Subframe=2,3,4,7,8,9)	X	4.00	70.80	15.33	2.23	80.0	± 9.6 %
		Υ	3.45	68.39	14.47		80.0	
		Z	3.24	68.34	13.80		80.0	
10499- AAA	LTE-TDD (SC-FDMA, 100% RB, 1.4 MHz, 64-QAM, UL Subframe=2,3,4,7,8,9)	Х	3.89	70.09	14.92	2.23	80.0	± 9.6 %
		Y	3.42	67.98	14.18		80.0	
		Z	3.10	67.51	13.31		80.0	
10500- _AAB	LTE-TDD (SC-FDMA, 100% RB, 3 MHz, QPSK, UL Subframe=2,3,4,7,8,9)	Х	6.64	80.28	21.17	2.23	80.0	± 9.6 %
		Y	5.11	75.52	19.37		80.0	<u> </u>
		Ζ	6.26	79.98	21.06		80.0	
10501- AAB	LTE-TDD (SC-FDMA, 100% RB, 3 MHz, 16-QAM, UL Subframe=2,3,4,7,8,9)	Х	5.23	73.99	18.74	2.23	80.0	± 9.6 %
		Y	4.64	71.50	17.74		80.0	
		Z	4.99	73.73	18.51		80.0	
10502- AAB	LTE-TDD (SC-FDMA, 100% RB, 3 MHz, 64-QAM, UL Subframe=2,3,4,7,8,9)	Х	5.24	73.65	18.58	2.23	80.0	± 9.6 %
		Υ	4.68	71.29	17.63		80.0	
		Z	5.01	73.41	18.34		80.0	
10503- AAE	LTE-TDD (SC-FDMA, 100% RB, 5 MHz, QPSK, UL Subframe=2,3,4,7,8,9)	X	6.55	79.28	21.02	2.23	80.0	± 9.6 %
		Y	5.29	75.23	19.44		80.0	
40504	LITE TOP (OC POME)	Z	6.10	78.82	20.93		80.0	
10504- AAE	LTE-TDD (SC-FDMA, 100% RB, 5 MHz, 16-QAM, UL Subframe=2,3,4,7,8,9)	X	5.15	73.20	18.93	2.23	80.0	± 9.6 %
		Y	4.72	71.16	18.07		80.0	
40E0E	LTE TOD (OO FOLAL 1000)	Z	4.91	72.93	18.81		80.0	
10505- AAE	LTE-TDD (SC-FDMA, 100% RB, 5 MHz, 64-QAM, UL Subframe=2,3,4,7,8,9)	X	5.17	72.74	18.78	2.23	80.0	±9.6%
		Y	4.79	70.88	17.99		80.0	
10500	LITE TOD (CO FDM: 4000) DB (C	Z	4.95	72,53	18.68		80.0	
10506- AAE	LTE-TDD (SC-FDMA, 100% RB, 10 MHz, QPSK, UL Subframe=2,3,4,7,8,9)	X	6.92	78.38	20.59	2.23	80.0	± 9.6 %
		Y	5.80	74.97	19.25		80.0	
10507	LTE TDD (00 FDM4 4000) 55 46	Z	6.45	77.80	20.51		80.0	
10507- AAE	LTE-TDD (SC-FDMA, 100% RB, 10 MHz, 16-QAM, UL Subframe=2,3,4,7,8,9)	X	5.40	72.45	18.84	2.23	80.0	± 9.6 %
		 					4	
		Y	5.08	70.84	18.14		80.0	}

10508- AAE	LTE-TDD (SC-FDMA, 100% RB, 10 MHz, 64-QAM, UL	X	5.41	71.92	18.67	2.23	80.0	± 9.6 %
	Subframe=2,3,4,7,8,9)	,	E 40	70.47	40.04		000	
		Y	5.13	70.47	18.04		80.0	
10509-	LTE-TDD (SC-FDMA, 100% RB, 15	Z	5.18 6.58	71.63 75.63	18.60 19.59	2.23	80.0 80.0	LO 6 9/
AAE	MHz, QPSK, UL Subframe=2,3,4,7,8,9)					2.23		± 9.6 %
		Y	5.87	73.25	18.62		80.0	
10510-	LTE-TDD (SC-FDMA, 100% RB, 15	Z	6.22 5.77	75.16 71.69	19.53 18.60	2.23	80.0 80.0	± 9.6 %
AAE	MHz, 16-QAM, UL Subframe=2,3,4,7,8,9)	^	5,11	71.09	10.00	2.23	60.0	± 9.0 %
		Y	5.53	70.43	18.05		80.0	
***************************************		Z	5.54	71.36	18.54		80.0	
10511- AAE	LTE-TDD (SC-FDMA, 100% RB, 15 MHz, 64-QAM, UL Subframe=2,3,4,7,8,9)	X	5.76	71.27	18.48	2.23	80.0	± 9.6 %
		Y	5.55	70.11	17.98		80.0	
		Z	5.55	70.97	18,43		80.0	
10512- AAF	LTE-TDD (SC-FDMA, 100% RB, 20 MHz, QPSK, UL Subframe=2,3,4,7,8,9)	X	7.41	78.14	20.36	2,23	80.0	± 9.6 %
		Υ	6.29	75.00	19.14		80.0	
		Z	6.91	77.49	20.25		80.0	
10513- AAF	LTE-TDD (SC-FDMA, 100% RB, 20 MHz, 16-QAM, UL Subframe=2,3,4,7,8,9)	Х	5.76	72.30	18.82	2.23	80.0	± 9.6 %
		Υ	5.46	70.89	18.20		80.0	
		Z	5.50	71.88	18.73		80.0	
10514- AAF	LTE-TDD (SC-FDMA, 100% RB, 20 MHz, 64-QAM, UL Subframe=2,3,4,7,8,9)	X	5.67	71.64	18.62	2.23	80.0	± 9.6 %
		Υ	5.42	70.37	18.07		80.0	
		Z	5.44	71.27	18.55		80.0	
10515- AAA	IEEE 802.11b WiFi 2.4 GHz (DSSS, 2 Mbps, 99pc duty cycle)	X	1.02	65.05	16.27	0.00	150.0	± 9.6 %
		Υ	0.92	62.47	13.97		150.0	
		Z	0.96	63.65	14.96		150.0	
10516- AAA	IEEE 802.11b WiFi 2.4 GHz (DSSS, 5.5 Mbps, 99pc duty cycle)	X	2.27	97.97	29.12	0.00	150.0	± 9.6 %
		Y	0.48	66.91	14.54	<u> </u>	150.0	
40547	JEEE 000 445 WIELO 4 OLE /D000 44	Z	0.71	74.58	19.09	0.00	150.0	1000
10517- AAA	IEEE 802.11b WiFi 2.4 GHz (DSSS, 11 Mbps, 99pc duty cycle)	X	0.95	69.11	18.10	0.00	150.0 150.0	± 9.6 %
		Z	0.76	63.96 66.01	14.22 15.81		150.0	
10518- AAB	IEEE 802.11a/h WiFi 5 GHz (OFDM, 9 Mbps, 99pc duty cycle)	X	0.83 4.70	67.26	16.52	0.00	150.0	± 9.6 %
***************************************		Y	4.65	66.61	16.07		150.0	
		Z	4.58	66.98	16.26		150.0	
10519- AAB	IEEE 802.11a/h WiFi 5 GHz (OFDM, 12 Mbps, 99pc duty cycle)	Х	4.92	67.55	16.65	0.00	150.0	± 9.6 %
		Y	4.88	66.92	16.23	<u> </u>	150.0	
	1999 000 44 9 000 9	Z	4.78	67.24	16.39		150.0	
10520- AAB	IEEE 802.11a/h WiFi 5 GHz (OFDM, 18 Mbps, 99pc duty cycle)	X	4.77	67.56	16.60	0.00	150.0	± 9.6 %
,		Y	4.73	66.89	16.14		150.0	-
10521- AAB	IEEE 802.11a/h WiFi 5 GHz (OFDM, 24 Mbps, 99pc duty cycle)	X	4.63 4.71	67.21 67.58	16.32 16.60	0.00	150.0 150.0	± 9.6 %
· • · · ·		TY	4.66	66.89	16.12	1	150.0	
		Z	4.57	67.22	16.30		150.0	
10522- AAB	IEEE 802.11a/h WiFi 5 GHz (OFDM, 36 Mbps, 99pc duty cycle)	X	4.75	67.52	16.61	0.00	150.0	± 9.6 %
		Υ	4.70	66.83	16.14		150.0	
		Z	4.62	67.26	16.37	1	150.0	1

ES3DV3-- SN:3287

10523- AAB	IEEE 802.11a/h WiFi 5 GHz (OFDM, 48 Mbps, 99pc duty cycle)	Х	4.62	67.46	16.49	0.00	150.0	± 9.6 %
	inapo, copo daty cycle)	Y	4.57	66.74	16.00		150.0	
		Ż	4.50	67.13	16.21		150.0	
10524- AAB	IEEE 802.11a/h WiFi 5 GHz (OFDM, 54 Mbps, 99pc duty cycle)	X	4.70	67.49	16.61	0.00	150.0	± 9.6 %
		Y	4.65	66.81	16.14		150.0	
		Z	4.57	67.19	16.34		150.0	
10525- AAB	IEEE 802.11ac WiFi (20MHz, MCS0, 99pc duty cycle)	Х	4.66	66.53	16.20	0.00	150.0	± 9.6 %
••••		Υ	4.60	65.83	15.72		150.0	
		Z	4.54	66.22	15.93		150.0	
10526- AAB	IEEE 802.11ac WiFi (20MHz, MCS1, 99pc duty cycle)	Х	4.87	66.95	16.34	0.00	150.0	± 9.6 %
		Υ	4.81	66.24	15.87		150.0	
		Z	4.73	66.61	16.08		150.0	
10527- AAB	IEEE 802.11ac WiFi (20MHz, MCS2, 99pc duty cycle)	Х	4.78	66.94	16.31	0.00	150.0	± 9.6 %
		Υ	4.72	66.21	15.82		150.0	
		Z	4.64	66.58	16.02		150.0	
10528- AAB	IEEE 802.11ac WiFi (20MHz, MCS3, 99pc duty cycle)	Х	4.80	66.96	16.34	0.00	150.0	± 9.6 %
		Y	4.74	66.23	15.85		150.0	
40=00		Z	4.66	66.60	16.06		150.0	
10529- AAB	IEEE 802.11ac WiFi (20MHz, MCS4, 99pc duty cycle)	Х	4.80	66.96	16.34	0.00	150.0	± 9.6 %
		Υ	4.74	66.23	15.85		150.0	
40504		Z	4.66	66.60	16.06		150.0	
10531- AAB	IEEE 802.11ac WiFi (20MHz, MCS6, 99pc duty cycle)	X	4.82	67.12	16.37	0.00	150.0	± 9.6 %
		Y	4.76	66.38	15.88		150.0	
		Z	4.66	66.73	16.08		150.0	
10532- AAB	IEEE 802.11ac WiFi (20MHz, MCS7, 99pc duty cycle)	Х	4.67	67.01	16.33	0.00	150.0	± 9.6 %
···		Υ	4.60	66.25	15.82		150.0	
		Z	4.52	66.59	16.02	11 111 1111	150.0	
10533- AAB	IEEE 802.11ac WiFi (20MHz, MCS8, 99pc duty cycle)	Х	4.82	66.98	16.32	0.00	150.0	± 9.6 %
		Y	4.75	66.24	15.83		150.0	
		Z	4.67	66.63	16.04		150.0	
10534- AAB	IEEE 802.11ac WiFi (40MHz, MCS0, 99pc duty cycle)	Х	5.30	67.05	16.34	0.00	150.0	± 9.6 %
		Y	5.26	66.45	15.95		150.0	
		Z	5.18	66.72	16.10		150.0	
10535- AAB	IEEE 802.11ac WiFi (40MHz, MCS1, 99pc duty cycle)	Х	5.37	67.19	16.39	0.00	150.0	± 9.6 %
		Υ	5.33	66.59	16.00		150.0	
		Z	5.25	66.87	16.17		150.0]
10536- AAB	IEEE 802.11ac WiFi (40MHz, MCS2, 99pc duty cycle)	Х	5.25	67.20	16.39	0.00	150.0	± 9.6 %
		Y	5.19	66.57	15.97		150.0	
10505	1555 000 44 1005	Z	5.12	66.85	16.14		150.0	
10537- AAB	IEEE 802.11ac WiFi (40MHz, MCS3, 99pc duty cycle)	X	5.31	67.16	16.37	0.00	150.0	± 9.6 %
		Y	5.26	66.55	15.97		150.0	
10538-	IEEE 802.11ac WiFi (40MHz, MCS4,	Z X	5.18 5.42	66.81 67.22	16.12 16.43	0.00	150.0 150.0	± 9.6 %
AAB	99pc duty cycle)	4					ļ.,	
		Y	5.38	66.65	16.06		150.0	
10540	IEEE 000 44 = 140E: /401411	Z	5.28	66.86	16.19	0.00	150.0	
10540- AAB	IEEE 802.11ac WiFi (40MHz, MCS6, 99pc duty cycle)	X	5.32	67.17	16.43	0.00	150.0	± 9.6 %
		Υ	5.28	66.57	16.03		150.0	
		Z	5.20	66.84	16.19	<u> </u>	150.0	

10541- AAB	IEEE 802.11ac WiFi (40MHz, MCS7, 99pc duty cycle)	X	5.31	67.10	16.39	0.00	150.0	± 9.6 %
,,,,,	oopo daty oyoroj	TY	5.26	66.51	16.00		150.0	
		T Z	5,17	66.72	16.13		150.0	
10542- AAB	IEEE 802.11ac WiFi (40MHz, MCS8, 99pc duty cycle)	X	5.45	67.10	16.40	0.00	150.0	± 9.6 %
		Υ	5.41	66.53	16.03		150.0	
		Z	5.33	66.78	16.17		150.0	
10543- AAB	IEEE 802.11ac WiFi (40MHz, MCS9, 99pc duty cycle)	Х	5.54	67.11	16.42	0.00	150.0	± 9.6 %
		Y	5.50	66.55	16.05		150.0	4
		Z	5.41	66.81	16.20		150.0	
10544- AAB	IEEE 802.11ac WiFi (80MHz, MCS0, 99pc duty cycle)	X	5.58	67.14	16.31	0.00	150.0	± 9.6 %
		Y	5.53	66.57	15.94		150.0	
		Z	5.48	66.82	16.09		150.0	
10545- AAB	IEEE 802.11ac WiFi (80MHz, MCS1, 99pc duty cycle)	X	5.78	67.52	16.44	0.00	150.0	± 9.6 %
***		Υ	5.75	66.98	16.08		150.0	
		Z	5.68	67.24	16.24		150.0	
10546- AAB	IEEE 802.11ac WiFi (80MHz, MCS2, 99pc duty cycle)	X	5.68	67.44	16.42	0.00	150.0	± 9.6 %
		Υ	5.63	66.87	16.05		150.0	
10=1=		Z	5.56	67.08	16.18		150.0	
10547- AAB	IEEE 802.11ac WiFi (80MHz, MCS3, 99pc duty cycle)	X	5.77	67.50	16.44	0.00	150.0	± 9.6 %
···		Y	5.72	66.94	16.07		150.0	
		Z	5.64	67.14	16.20		150.0	
10548- AAB	IEEE 802.11ac WiFi (80MHz, MCS4, 99pc duty cycle)	Х	6.03	68.45	16.88	0.00	150.0	± 9.6 %
		Y	6.07	68.12	16.63		150.0	
		Z	5.92	68.14	16.67		150.0	
10550- AAB	IEEE 802.11ac WiFi (80MHz, MCS6, 99pc duty cycle)	Х	5.70	67.38	16.39	0.00	150.0	± 9.6 %
		Y	5.65	66.81	16.02		150.0	
		Z	5.58	67.05	16.17		150.0	
10551- AAB	IEEE 802.11ac WiFi (80MHz, MCS7, 99pc duty cycle)	Х	5.71	67.48	16.40	0.00	150.0	± 9.6 %
		Υ	5.68	66.94	16.05		150.0	
		Z	5.59	67.11	16.16		150.0	
10552- AAB	IEEE 802.11ac WiFi (80MHz, MCS8, 99pc duty cycle)	Х	5.61	67.24	16.31	0.00	150.0	± 9.6 %
		Υ	5.57	66.68	15.94		150.0	
		Z	5.50	66.90	16.07		150.0	
10553 - AAB	IEEE 802.11ac WiFi (80MHz, MCS9, 99pc duty cycle)	X	5.71	67.29	16.35	0.00	150.0	± 9.6 %
		Y	5.66	66.72	15.98		150.0	
		Z	5.59	66.95	16.12		150.0	
10554- AAC	IEEE 802.11ac WiFi (160MHz, MCS0, 99pc duty cycle)	Х	5.97	67.50	16.39	0.00	150.0	± 9.6 %
		Y	5.93	66.97	16.05		150.0	
		Z	5.88	67.19	16.18		150.0	
10555- AAC	IEEE 802.11ac WiFi (160MHz, MCS1, 99pc duty cycle)	X	6.13	67.85	16.53	0.00	150.0	± 9.6 %
		Y	6.09	67.34	16.20		150.0	
		Z	6.02	67.50	16.31	ļ	150.0	
10556- AAC	IEEE 802.11ac WiFi (160MHz, MCS2, 99pc duty cycle)	X	6.13	67.85	16.53	0.00	150.0	± 9.6 %
		Y	6.09	67.32	16.19		150.0	ļ
		Z	6.04	67.54	16.32		150.0	
10557- AAC	IEEE 802.11ac WiFi (160MHz, MCS3, 99pc duty cycle)	Х	6.12	67.82	16.54	0.00	150.0	± 9.6 %
		Y	6.09	67.31	16.21		150.0	
		Z	6.01	67.47	16.31		150.0	

10560- IEEE 802.11a 99pc duty cyc 10561- AAC 99pc duty cyc 10562- IEEE 802.11a 99pc duty cyc 10563- AAC 99pc duty cyc 10563- AAC 99pc duty cyc 10564- AAA OFDM, 9 Mbj 10565- AAA OFDM, 12 Mi 10566- IEEE 802.11a OFDM, 18 Mi 10567- AAA OFDM, 24 Mi 10568- AAA OFDM, 36 Mi 10569- AAA OFDM, 36 Mi 10570- IEEE 802.11a AAA OFDM, 36 Mi 10571- IEEE 802.11a AAA OFDM, 36 Mi 10571- IEEE 802.11a AAA OFDM, 36 Mi 10572- AAA OFDM, 54 Mi 10573- IEEE 802.11b AAA OFDM, 54 Mi								
10561- IEEE 802.11a 99pc duty cycle 10562- IEEE 802.11a 99pc duty cycle 10563- AAC 99pc duty cycle 10564- AAC 99pc duty cycle 10565- AAA OFDM, 9 Mbj 10566- AAA OFDM, 12 Mi 10567- IEEE 802.11a OFDM, 18 Mi 10568- AAA OFDM, 24 Mi 10568- AAA OFDM, 36 Mi 10569- AAA OFDM, 36 Mi 10570- IEEE 802.11a OFDM, 36 Mi 10571- IEEE 802.11a OFDM, 48 Mi 10571- IEEE 802.11a AAA OFDM, 54 Mi 10571- IEEE 802.11b AAA OFDM, 54 Mi 10571- IEEE 802.11b AAA OFDM, 54 Mi 10571- IEEE 802.11b AAA OFDM, 54 Mi	02.11ac WiFi (160MHz, MCS4, uty cycle)	X	6.18	68.01	16.64	0.00	150.0	± 9.6 %
10561- IEEE 802.11a 99pc duty cycles 10562- IEEE 802.11a 99pc duty cycles 10563- AAC 99pc duty cycles 10564- AAA IEEE 802.11a 9pc duty cycles 10565- AAA OFDM, 9 Mbj 10566- AAA OFDM, 18 Mt 10567- AAA OFDM, 24 Mt 10568- AAA OFDM, 36 Mt 10569- AAA OFDM, 36 Mt 10570- AAA OFDM, 36 Mt 10571- IEEE 802.11a AAA OFDM, 36 Mt 10570- AAA OFDM, 36 Mt 10570- AAA OFDM, 54 Mt 10571- AAA OFDM, 54 Mt 10571- AAA OFDM, 54 Mt 10572- AAA IEEE 802.11b AAA OFDM, 54 Mt 10573- IEEE 802.11b AAA IEEE 802.1	-	Υ	6.16	67.51	16.32		150.0	<u> </u>
AAC 99pc duty cyc 10561- IEEE 802.11a 99pc duty cyc 10562- IEEE 802.11a 99pc duty cyc 10563- AAC 99pc duty cyc 10564- AAA OFDM, 9 Mbj 10566- AAA OFDM, 12 Mi 10567- IEEE 802.11a AAA OFDM, 24 Mi 10568- AAA OFDM, 24 Mi 10568- AAA OFDM, 36 Mi 10569- AAA OFDM, 36 Mi 10570- IEEE 802.11a AAA OFDM, 36 Mi 10571- IEEE 802.11a AAA OFDM, 36 Mi 10570- AAA OFDM, 36 Mi 10570- AAA OFDM, 36 Mi 10570- AAA OFDM, 54 Mi 10571- IEEE 802.11a AAA OFDM, 54 Mi 10571- IEEE 802.11a AAA OFDM, 54 Mi 10571- IEEE 802.11a AAA OFDM, 54 Mi 10573- IEEE 802.11b AAA Mbps, 90pc d		Z	6.06	67.65	16.41		150.0	
10561- IEEE 802.11a 99pc duty cycle 10562- AAC 99pc duty cycle 10563- AAC 99pc duty cycle 10564- AAC 99pc duty cycle 10565- AAA OFDM, 9 Mbj 10566- AAA OFDM, 12 Mi 10567- AAA OFDM, 18 Mi 10568- AAA OFDM, 24 Mi 10568- AAA OFDM, 36 Mi 10569- AAA OFDM, 36 Mi 10570- AAA OFDM, 48 Mi 10571- IEEE 802.11a AAA OFDM, 48 Mi 10571- IEEE 802.11a AAA OFDM, 54 Mi 10571- AAA OFDM, 54 Mi 10571- AAA OFDM, 54 Mi 10572- AAA IEEE 802.11b AAA OFDM, 54 Mi	02.11ac WiFi (160MHz, MCS6, uty cycle)	X	6.18	67.85	16.60	0.00	150.0	± 9.6 %
AAC 99pc duty cyc 10562- IEEE 802.11a 99pc duty cyc 10563- AAC 99pc duty cyc 10564- AAA OFDM, 9 Mbj 10566- AAA OFDM, 12 Mi 10567- AAA OFDM, 24 Mi 10568- AAA OFDM, 36 Mi 10569- AAA OFDM, 36 Mi 10570- IEEE 802.11a AAA OFDM, 36 Mi 10571- IEEE 802.11a AAA OFDM, 48 Mi 10571- IEEE 802.11a AAA OFDM, 54 Mi 10571- IEEE 802.11a AAA OFDM, 54 Mi 10571- IEEE 802.11a AAA OFDM, 54 Mi 10571- IEEE 802.11a AAA OFDM, 54 Mi 10571- IEEE 802.11a AAA OFDM, 54 Mi 10571- IEEE 802.11a AAA OFDM, 54 Mi 10571- IEEE 802.11a AAA OFDM, 54 Mi 10571- IEEE 802.11a AAA IEEE 802.11a		Y	6.14	67.33	16.27		150.0	
10562- AAC 99pc duty cyc 10563- AAC 99pc duty cyc 10563- AAC 99pc duty cyc 10564- AAA OFDM, 9 Mbj 10566- AAA OFDM, 12 Mi 10567- AAA OFDM, 24 Mi 10568- AAA OFDM, 36 Mi 10569- AAA OFDM, 36 Mi 10570- AAA OFDM, 48 Mi 10571- AAA OFDM, 54 Mi 10571- AAA OFDM, 54 Mi 10571- AAA OFDM, 54 Mi 10571- AAA OFDM, 54 Mi 10571- AAA OFDM, 54 Mi 10571- AAA Mbps, 90pc d		Z	6.06	67.49	16.37	ļ	150.0	
10562- AAC 99pc duty cyc 10563- AAC 99pc duty cyc 10563- AAC 99pc duty cyc 10564- AAA OFDM, 9 Mbj 10566- AAA OFDM, 12 Mi 10567- AAA OFDM, 24 Mi 10568- AAA OFDM, 36 Mi 10569- AAA OFDM, 36 Mi 10570- AAA OFDM, 48 Mi 10571- AAA OFDM, 54 Mi 10571- AAA OFDM, 54 Mi 10571- AAA OFDM, 54 Mi 10571- AAA OFDM, 54 Mi 10571- AAA OFDM, 54 Mi 10571- AAA Mbps, 90pc d	02.11ac WiFi (160MHz, MCS7,	1 x	6.09	67.79	16.61	0.00	150.0	± 9.6 %
AAC 99pc duty cyc 10563-		Y	6.05	67.28	16.28	0.00	150.0	2 3.0 70
AAC 99pc duty cyc 10563- IEEE 802.11a 99pc duty cyc 10564- JEEE 802.11a AAA OFDM, 9 Mbj 10565- JEEE 802.11a AAA OFDM, 18 Mb 10566- JEEE 802.11a AAA OFDM, 18 Mb 10567- JEEE 802.11a AAA OFDM, 36 Mb 10568- JEEE 802.11a AAA OFDM, 36 Mb 10570- JEEE 802.11a AAA OFDM, 48 Mb 10571- JEEE 802.11a AAA OFDM, 54 Mb 10571- JEEE 802.11b AAA OFDM, 54 Mb 10571- JEEE 802.11b AAA Mbps, 90pc d 10573- JEEE 802.11b		Ż	5.98	67.45	16.39		150.0	
10563- IEEE 802.11g AAA OFDM, 9 Mbj 10565- AAA OFDM, 12 Mi 10566- AAA OFDM, 18 Mi 10567- AAA OFDM, 24 Mi 10568- AAA OFDM, 36 Mi 10569- AAA OFDM, 36 Mi 10570- IEEE 802.11g AAA OFDM, 36 Mi 10571- IEEE 802.11g AAA OFDM, 36 Mi 10570- IEEE 802.11g AAA OFDM, 36 Mi 10571- IEEE 802.11g AAA OFDM, 54 Mi 10571- IEEE 802.11g AAA OFDM, 54 Mi 10571- IEEE 802.11g AAA OFDM, 54 Mi	02.11ac WiFi (160MHz, MCS8,	X	6.24	68.26	16.85	0.00	150.0	± 9.6 %
10564- AAA OFDM, 9 Mbj 10565- AAA OFDM, 12 Mi 10566- AAA OFDM, 18 Mi 10567- AAA OFDM, 24 Mi 10568- AAA OFDM, 36 Mi 10569- AAA OFDM, 48 Mi 10570- AAA OFDM, 48 Mi 10571- AAA OFDM, 54 Mi 10571- AAA OFDM, 54 Mi 10572- AAA IEEE 802.11g AAA OFDM, 36 Mi 10573- IEEE 802.11g AAA OFDM, 54 Mi 10573- IEEE 802.11g AAA OFDM, 54 Mi 10573- IEEE 802.11g AAA OFDM, 54 Mi	ity cycle)	Y	6.23	67.81	16.55		450.0	
10564- AAA IEEE 802.11g OFDM, 9 Mbj 10565- AAA OFDM, 12 Mi 10566- AAA OFDM, 18 Mi 10567- AAA OFDM, 24 Mi 10568- AAA OFDM, 36 Mi 10569- AAA OFDM, 48 Mi 10570- AAA OFDM, 48 Mi 10571- AAA OFDM, 54 Mi 10571- AAA IEEE 802.11g AAA OFDM, 54 Mi 10571- AAA OFDM, 54 Mi 10571- AAA IEEE 802.11g AAA OFDM, 54 Mi 10573- IEEE 802.11g AAA OFDM, 54 Mi		Z	6.12	67.89	16.61		150.0 150.0	
10564- AAA IEEE 802.11g OFDM, 9 Mbj 10565- AAA OFDM, 12 Mi 10566- AAA OFDM, 18 Mi 10567- AAA OFDM, 24 Mi 10568- AAA OFDM, 36 Mi 10569- AAA OFDM, 48 Mi 10570- AAA OFDM, 48 Mi 10571- AAA OFDM, 54 Mi 10571- AAA IEEE 802.11g AAA OFDM, 54 Mi 10571- AAA OFDM, 54 Mi 10571- AAA IEEE 802.11g AAA OFDM, 54 Mi 10573- IEEE 802.11g AAA OFDM, 54 Mi	02.11ac WiFi (160MHz, MCS9,	X	6.53	68.65	16.98	0.00	150.0	1000
10565- AAA OFDM, 9 Mbj 10565- AAA OFDM, 12 Mi 10566- AAA OFDM, 18 Mi 10567- AAA OFDM, 24 Mi 10568- AAA OFDM, 36 Mi 10569- AAA OFDM, 36 Mi 10570- AAA OFDM, 48 Mi 10571- AAA OFDM, 54 Mi 10571- AAA Mbps, 90pc d 10572- AAA Mbps, 90pc d	ity cycle)					0.00		± 9.6 %
10565- AAA OFDM, 9 Mbj 10565- AAA OFDM, 12 Mi 10566- AAA OFDM, 18 Mi 10567- AAA OFDM, 24 Mi 10568- AAA OFDM, 36 Mi 10569- AAA OFDM, 36 Mi 10570- AAA OFDM, 48 Mi 10571- AAA OFDM, 54 Mi 10571- AAA Mbps, 90pc d 10572- AAA Mbps, 90pc d		Y	6.51	68.18	16.68		150.0	
10565- AAA OFDM, 9 Mbj 10565- AAA OFDM, 12 Mi 10566- AAA OFDM, 18 Mi 10567- AAA OFDM, 24 Mi 10568- AAA OFDM, 36 Mi 10569- AAA OFDM, 36 Mi 10570- AAA OFDM, 48 Mi 10571- AAA OFDM, 54 Mi 10571- AAA Mbps, 90pc d 10572- AAA Mbps, 90pc d	20.44 - MUELO 4.011 / 7.000	Z	6.46	68.48	16.85		150.0	
10566- IEEE 802.116 AAA OFDM, 12 Mi 10566- IEEE 802.116 OFDM, 18 Mi 10567- IEEE 802.116 AAA OFDM, 36 Mi 10569- IEEE 802.116 AAA OFDM, 48 Mi 10570- IEEE 802.116 AAA OFDM, 54 Mi 10571- IEEE 802.116 AAA Mbps, 90pc d 10572- IEEE 802.116 AAA Mbps, 90pc d	02.11g WiFi 2.4 GHz (DSSS- 9 Mbps, 99pc duty cycle)	Х	5.03	67.33	16.65	0.46	150.0	± 9.6 %
10566- IEEE 802.116 AAA OFDM, 12 Mi 10566- IEEE 802.116 OFDM, 18 Mi 10567- IEEE 802.116 AAA OFDM, 36 Mi 10569- IEEE 802.116 AAA OFDM, 48 Mi 10570- IEEE 802.116 AAA OFDM, 54 Mi 10571- IEEE 802.116 AAA Mbps, 90pc d 10572- IEEE 802.116 AAA Mbps, 90pc d		Υ	5.00	66.77	16.28		150.0	
10566- IEEE 802.116 AAA OFDM, 12 Mi 10566- IEEE 802.116 OFDM, 18 Mi 10567- IEEE 802.116 AAA OFDM, 36 Mi 10569- IEEE 802.116 AAA OFDM, 48 Mi 10570- IEEE 802.116 AAA OFDM, 54 Mi 10571- IEEE 802.116 AAA Mbps, 90pc d 10572- IEEE 802.116 AAA Mbps, 90pc d		Z	4.92	67.10	16.44		150.0	
10567- IEEE 802.11g AAA OFDM, 24 Mit 10568- IEEE 802.11g AAA OFDM, 36 Mit 10569- IEEE 802.11g AAA OFDM, 48 Mit 10570- IEEE 802.11g AAA OFDM, 54 Mit 10571- IEEE 802.11t AAA Mbps, 90pc d 10572- IEEE 802.11t AAA Mbps, 90pc d	02.11g WiFi 2.4 GHz (DSSS- 12 Mbps, 99pc duty cycle)	Х	5.29	67.82	16.98	0.46	150.0	± 9.6 %
10567- IEEE 802.11g AAA OFDM, 24 Mis 10568- IEEE 802.11g AAA OFDM, 36 Mis 10569- IEEE 802.11g AAA OFDM, 48 Mis 10570- IEEE 802.11g AAA OFDM, 54 Mis 10571- IEEE 802.11g AAA Mbps, 90pc d 10572- IEEE 802.11t AAA Mbps, 90pc d		Υ	5.27	67.28	16.62		150.0	
10567- IEEE 802.11g AAA OFDM, 24 Mit 10568- IEEE 802.11g AAA OFDM, 36 Mit 10569- IEEE 802.11g AAA OFDM, 48 Mit 10570- IEEE 802.11g AAA OFDM, 54 Mit 10571- IEEE 802.11t AAA Mbps, 90pc d 10572- IEEE 802.11t AAA Mbps, 90pc d		Z	5.16	67.55	16.76		150.0	
10567- IEEE 802.11g AAA OFDM, 24 Mit 10568- IEEE 802.11g AAA OFDM, 36 Mit 10569- IEEE 802.11g AAA OFDM, 48 Mit 10570- IEEE 802.11g AAA OFDM, 54 Mit 10571- IEEE 802.11t AAA Mbps, 90pc d 10572- IEEE 802.11t AAA Mbps, 90pc d	02.11g WiFi 2.4 GHz (DSSS- 18 Mbps, 99pc duty cycle)	Х	5.13	67.71	16.82	0.46	150.0	± 9.6 %
10568- IEEE 802.11c AAA OFDM, 36 Mi 10569- IEEE 802.11c AAA OFDM, 48 Mi 10570- IEEE 802.11c AAA OFDM, 54 Mi 10571- IEEE 802.11c AAA Mbps, 90pc d 10572- AAA Mbps, 90pc d		Y	5.10	67.14	16.44		150.0	
10568- IEEE 802.11c AAA OFDM, 36 Mi 10569- IEEE 802.11c AAA OFDM, 48 Mi 10570- IEEE 802.11c AAA OFDM, 54 Mi 10571- IEEE 802.11c AAA Mbps, 90pc d 10572- AAA Mbps, 90pc d		Z	5.00	67.42	16.59		150.0	
10568- IEEE 802.11g AAA OFDM, 36 Mi 10569- IEEE 802.11g AAA OFDM, 48 Mi 10570- IEEE 802.11g AAA OFDM, 54 Mi 10571- IEEE 802.11b AAA Mbps, 90pc d 10572- IEEE 802.11b AAA Mbps, 90pc d	02.11g WiFi 2.4 GHz (DSSS- 24 Mbps, 99pc duty cycle)	X	5.16	68.12	17.17	0.46	150.0	± 9.6 %
10569- IEEE 802.11c AAA OFDM, 36 Mi 10570- IEEE 802.11c AAA OFDM, 54 Mi 10571- IEEE 802.11c AAA Mbps, 90pc d 10572- IEEE 802.11c AAA Mbps, 90pc d		Y	5.12	67.51	16.77		150.0	
10569- IEEE 802.11c AAA OFDM, 36 Mi 10570- IEEE 802.11c AAA OFDM, 54 Mi 10571- IEEE 802.11c AAA Mbps, 90pc d 10572- IEEE 802.11c AAA Mbps, 90pc d		Z	5.02	67.79	16.92		150.0	
10569- IEEE 802.11g OFDM, 48 Mb 10570- IEEE 802.11g OFDM, 54 Mb 10571- IEEE 802.11b AAA Mbps, 90pc d 10572- IEEE 802.11b AAA Mbps, 90pc d	02.11g WiFi 2.4 GHz (DSSS- 36 Mbps, 99pc duty cycle)	X	5.03	67.41	16.55	0.46	150.0	± 9.6 %
10570- IEEE 802.11tg AAA OFDM, 48 Mit 10570- IEEE 802.11tg AAA Mbps, 90pc d 10572- IEEE 802.11tg AAA Mbps, 90pc d 10573- IEEE 802.11tg	* * * * * * * * * * * * * * * * * * * *	Y	5.01	66.85	16.18		150.0	
AAA OFDM, 48 Mi 10570- IEEE 802.11g AAA OFDM, 54 Mi 10571- IEEE 802.11t AAA Mbps, 90pc d 10572- IEEE 802.11t AAA Mbps, 90pc d		Ż	4.92	67.21	16.38		150.0	
10570- IEEE 802.11c AAA OFDM, 54 Mb 10571- IEEE 802.11b AAA Mbps, 90pc d 10572- IEEE 802.11b AAA Mbps, 90pc d	02.11g WiFi 2.4 GHz (DSSS- 48 Mbps, 99pc duty cycle)	X	5.10	68.15	17.20	0.46	150.0	± 9.6 %
10571- IEEE 802.11th AAA Mbps, 90pc d 10572- IEEE 802.11th AAA Mbps, 90pc d 10573- IEEE 802.11th		Υ	5.06	67.52	16.78		150.0	
10571- IEEE 802.11th AAA Mbps, 90pc d 10572- IEEE 802.11th AAA Mbps, 90pc d 10573- IEEE 802.11th		Z	4.97	67.85	16.96		150.0	
10571- IEEE 802.11b AAA Mbps, 90pc d 10572- IEEE 802.11b AAA Mbps, 90pc d	02.11g WiFi 2.4 GHz (DSSS- 54 Mbps, 99pc duty cycle)	Х	5.14	67.95	17.12	0.46	150.0	± 9.6 %
10572- IEEE 802.11b AAA Mbps, 90pc d		Y	5.10	67.36	16.72		150.0	
10572- IEEE 802.11b Mbps, 90pc d Mbps, 90pc d		Z	5.01	67.70	16.91		150.0	
10572- IEEE 802.11b AAA Mbps, 90pc d 10573- IEEE 802.11b	02.11b WiFi 2.4 GHz (DSSS, 1 00pc duty cycle)	X	1.44	68.10	17.64	0.46	130.0	± 9.6 %
AAA Mbps, 90pc d		Y	1.29	65.22	15.55		130.0	
AAA Mbps, 90pc d		Z	1.34	66.59	16.56		130.0	
10573- IEEE 802.11b	02.11b WiFi 2.4 GHz (DSSS, 2 t0pc duty cycle)	X	1.48	69.02	18.14	0.46	130.0	± 9.6 %
10573- IEEE 802.11b AAA Mbps, 90pc d		Υ	1.31	65.80	15.88		130.0	
10573- IEEE 802.11b AAA Mbps, 90pc d		Z	1.37	67.32	16.97		130.0	
	02.11b WiFi 2.4 GHz (DSSS, 5.5 0pc duty cycle)	X	100,00	147.85	39.47	0.46	130.0	± 9.6 %
		Y	2.24	82.28	20.72		130.0	
2		Z	17.41	116.36	31.42		130.0	
	02.11b WiFi 2.4 GHz (DSSS, 11 0pc duty cycle)	X	2.28	80.74	23.27	0.46	130.0	± 9.6 %
		Y	1.50	71.42	18.45		130.0	
		Z	1.74	75.30	20.61		130.0	

10575-	IEEE 802.11g WiFi 2.4 GHz (DSSS-	Х	4.83	67.17	16.72	0.46	130.0	± 9.6 %
AAA	OFDM, 6 Mbps, 90pc duty cycle)	^	4.00	07.17	10.72	0.40	130.0	1.0.0 /6
		Υ	4.82	66.65	16.39		130.0	
		Z	4.74	66.99	16.56		130.0	
10576- AAA	IEEE 802.11g WiFi 2.4 GHz (DSSS- OFDM, 9 Mbps, 90pc duty cycle)	Х	4.86	67.33	16.79	0.46	130.0	± 9.6 %
		Υ	4.85	66.81	16.45		130.0	
		Z	4.77	67.14	16.61		130.0	
10577- AAA	IEEE 802.11g WiFi 2.4 GHz (DSSS- OFDM, 12 Mbps, 90pc duty cycle)	X	5.10	67.66	16.96	0.46	130.0	± 9.6 %
	<u> </u>	Y	5.09	67.16	16.64		130.0	
10578- AAA	IEEE 802.11g WiFi 2.4 GHz (DSSS- OFDM, 18 Mbps, 90pc duty cycle)	X	4.98 5.00	67.44 67.86	16.78 17.08	0.46	130.0 130.0	± 9.6 %
7 4 4 7	o, bill, to insper sopo dary systor	Y	4.98	67.32	16.73		130.0	
		Z	4.88	67.61	16.88		130.0	
10579- AAA	IEEE 802.11g WiFi 2.4 GHz (DSSS- OFDM, 24 Mbps, 90pc duty cycle)	Х	4.77	67.23	16.44	0.46	130.0	± 9.6 %
		Υ	4.76	66.70	16.10		130.0	
		Z	4.66	66.98	16.25		130,0	
10580- AAA	IEEE 802.11g WiFi 2.4 GHz (DSSS- OFDM, 36 Mbps, 90pc duty cycle)	X	4.81	67.17	16.42	0.46	130.0	± 9.6 %
		Y	4.81	66.65	16.08		130.0	
10581-	IEEE 802.11g WiFi 2.4 GHz (DSSS-	Z	4.70 4.91	66.98 67.97	16.26 17.05	0.46	130.0 130.0	+000
AAA	OFDM, 48 Mbps, 90pc duty cycle)	^ _Y	4.89	67.40	16.68	0.46	130.0	± 9.6 %
		Z	4.78	67.68	16.84		130.0	
10582- AAA	IEEE 802.11g WiFi 2.4 GHz (DSSS- OFDM, 54 Mbps, 90pc duty cycle)	X	4.72	66.95	16.22	0.46	130.0	± 9.6 %
		Y	4.72	66.45	15.89		130.0	
		Z	4.61	66.75	16.05		130.0	
10583- AAB	IEEE 802.11a/h WiFi 5 GHz (OFDM, 6 Mbps, 90pc duty cycle)	Х	4.83	67.17	16.72	0.46	130.0	± 9.6 %
		Υ	4.82	66.65	16.39		130.0	
		Z	4.74	66.99	16.56		130.0	
10584- AAB	IEEE 802.11a/h WiFi 5 GHz (OFDM, 9 Mbps, 90pc duty cycle)	X	4.86	67.33	16.79	0.46	130.0	± 9.6 %
		_ <	4.85	66.81	16.45		130.0	-
		Z	4.77	67.14	16.61		130.0	
10585- AAB	IEEE 802.11a/h WiFi 5 GHz (OFDM, 12 Mbps, 90pc duty cycle)	X	5.10	67.66	16.96	0.46	130.0	±9.6 %
		Y	5.09 4.98	67.16 67.44	16.64 16.78		130.0 130.0	
10586- AAB	IEEE 802.11a/h WiFi 5 GHz (OFDM, 18 Mbps, 90pc duty cycle)	X	5.00	67.86	17.08	0.46	130.0	± 9.6 %
		Υ	4.98	67.32	16.73		130.0	
		Z	4.88	67.61	16.88		130.0	
10587- AAB	IEEE 802.11a/h WiFi 5 GHz (OFDM, 24 Mbps, 90pc duty cycle)	Х	4.77	67.23	16.44	0.46	130.0	±9.6 %
		Y	4.76	66.70	16.10		130.0	
10E00	TEEE 002 44a/b W/F; E OU - (OFDM 20	Z	4.66	66.98	16.25	0.46	130.0	± 9.6 %
10588- AAB	IEEE 802.11a/h WiFi 5 GHz (OFDM, 36 Mbps, 90pc duty cycle)	X	4.81	67.17	16.42 16.08	0.46	130.0	I 9.0 %
		Z	4.81 4.70	66.98	16.08		130.0	
10589- AAB	IEEE 802.11a/h WiFi 5 GHz (OFDM, 48 Mbps, 90pc duty cycle)	X	4.91	67.97	17.05	0.46	130.0	± 9.6 %
		Y	4.89	67.40	16.68		130.0	
		Z	4.78	67.68	16.84		130.0	
10590- AAB	IEEE 802.11a/h WiFi 5 GHz (OFDM, 54 Mbps, 90pc duty cycle)	X	4.72	66.95	16.22	0.46	130.0	±9.6 %
		Υ	4.72	66.45	15.89		130.0	
		Z	4.61	66.75	16.05		130.0	

10591-	IEEE 802.11n (HT Mixed, 20MHz,	X	4.98	67.21	16.80	0.46	130.0	± 9.6 %
AAB	MCS0, 90pc duty cycle)							
		Y	4.97	66.72	16.49		130.0	
40500	IEEE 000 44- (NEE Miss- J. COMMIS	Z	4.89	67.03	16.64	0.40	130.0	
10592- AAB	IEEE 802.11n (HT Mixed, 20MHz, MCS1, 90pc duty cycle)	Х	5.16	67.56	16.92	0.46	130.0	± 9.6 %
		Y	5.15	67.07	16.61		130.0	
		Z	5.05	67.37	16.77		130.0	
10593- AAB	IEEE 802.11n (HT Mixed, 20MHz, MCS2, 90pc duty cycle)	X	5.09	67.52	16.84	0.46	130.0	±9.6%
		Y	5.09	67.03	16.52		130.0	
10501		Z	4.98	67.31	16.67		130.0	
10594- AAB	IEEE 802.11n (HT Mixed, 20MHz, MCS3, 90pc duty cycle)	Х	5.14	67.66	16.97	0.46	130.0	± 9.6 %
		Y	5.13	67.17	16.66		130.0	
40505	IEEE OOO ((()) The control	Z	5.03	67.46	16.81		130.0	
10595- AAB	IEEE 802.11n (HT Mixed, 20MHz, MCS4, 90pc duty cycle)	X	5.12	67.64	16.89	0.46	130.0	± 9.6 %
		Y	5.12	67.15	16.57	,	130.0	
40500	JEEG 000 44 (2) T. N	Z	5.00	67.42	16.71		130.0	
10596- AAB	IEEE 802.11n (HT Mixed, 20MHz, MCS5, 90pc duty cycle)	X	5.06	67.64	16.89	0.46	130.0	± 9.6 %
**		Υ	5.05	67.13	16.56		130.0	
		Z	4.94	67.43	16.72		130.0	
10597- AAB	IEEE 802.11n (HT Mixed, 20MHz, MCS6, 90pc duty cycle)	Х	5.01	67.59	16.80	0.46	130.0	±9.6 %
		Y	5.00	67.08	16.47		130.0	
		Z	4.89	67.36	16.62		130.0	***
10598- AAB	IEEE 802.11n (HT Mixed, 20MHz, MCS7, 90pc duty cycle)	Х	5.00	67.87	17.08	0.46	130.0	±9.6%
		Υ	4.98	67.33	16.73		130.0	
		Z	4.87	67.59	16.87		130.0	
10599- AAB	IEEE 802.11n (HT Mixed, 40MHz, MCS0, 90pc duty cycle)	X	5.63	67.75	16.95	0.46	130.0	±9.6 %
		Y	5.64	67.37	16.71		130.0	***************************************
		Z	5.54	67.56	16.82		130.0	
10600- AAB	IEEE 802.11n (HT Mixed, 40MHz, MCS1, 90pc duty cycle)	X	5.83	68.33	17.20	0.46	130.0	± 9.6 %
		Υ	5.90	68.12	17.06		130.0	
		Z	5.71	68.07	17.05		130.0	
10601- AAB	IEEE 802.11n (HT Mixed, 40MHz, MCS2, 90pc duty cycle)	X	5.69	67.99	17.05	0.46	130.0	±9.6 %
		Y	5.72	67.66	16.84		130.0	
		Z	5.58	67.77	16.91		130.0	
10602- AAB	IEEE 802.11n (HT Mixed, 40MHz, MCS3, 90pc duty cycle)	X	5.78	67.98	16.97	0.46	130.0	± 9.6 %
		Υ	5.82	67.70	16.78		130.0	-
		Z	5.67	67.76	16.83		130.0	
10603- AAB	IEEE 802.11n (HT Mixed, 40MHz, MCS4, 90pc duty cycle)	Х	5.89	68.37	17.29	0.46	130.0	± 9.6 %
		Y	5.93	68.09	17.10	***************************************	130.0	
		Z	5.76	68.08	17.11		130.0	
10604- AAB	IEEE 802.11n (HT Mixed, 40MHz, MCS5, 90pc duty cycle)	Х	5.64	67.73	16.96	0.46	130.0	± 9.6 %
		Υ	5.66	67.36	16.73		130.0	
		Z	5.55	67.52	16.82		130.0	
10605- AAB	IEEE 802.11n (HT Mixed, 40MHz, MCS6, 90pc duty cycle)	X	5.74	67.99	17.09	0.46	130.0	± 9.6 %
		Y	5.77	67.65	16.87		130.0	
		Z	5.66	67.85	16.99		130.0	
10606- AAB	IEEE 802.11n (HT Mixed, 40MHz, MCS7, 90pc duty cycle)	Х	5.53	67.51	16.73	0.46	130.0	± 9.6 %
		Y	5.54	67.14	16.49		130.0	

10607- AAB	IEEE 802.11ac WiFi (20MHz, MCS0, 90pc duty cycle)	X	4.82	66.53	16.43	0.46	130.0	± 9.6 %
		Y	4.79	65.97	16.07		130.0	
		Z	4.72	66.33	16.26		130.0	
10608- AAB	IEEE 802.11ac WiFi (20MHz, MCS1, 90pc duty cycle)	Х	5.04	66.97	16.59	0.46	130.0	± 9.6 %
		Y	5.01	66.40	16.23		130.0	
		Z	4.92	66.75	16.42		130.0	
10609- AAB	IEEE 802.11ac WiFi (20MHz, MCS2, 90pc duty cycle)	×	4.93	66.86	16.46	0.46	130.0	± 9.6 %
		Y	4.90	66.28	16.10		130.0	
		Z	4.81	66.62	16.28		130.0	
10610- AAB	IEEE 802.11ac WiFi (20MHz, MCS3, 90pc duty cycle)	X	4.98	67.02	16.62	0.46	130.0	± 9.6 %
		Y	4.96	66.44	16.25		130.0	
		Z	4.86	66.77	16.43		130.0	
10611- AAB	IEEE 802.11ac WiFi (20MHz, MCS4, 90pc duty cycle)	X	4.90	66.85	16.48	0.46	130.0	± 9.6 %
		Υ	4.88	66.29	16.12		130.0	
		Z	4.78	66.60	16.29		130.0	
10612- AAB	IEEE 802.11ac WiFi (20MHz, MCS5, 90pc duty cycle)	X	4.92	67.00	16.52	0.46	130.0	± 9.6 %
		Y	4.90	66.42	16.15		130.0	
		Z	4.80	66.76	16.34		130.0	
10613- AAB	IEEE 802.11ac WiFi (20MHz, MCS6, 90pc duty cycle)	Х	4.94	66.93	16.43	0.46	130.0	± 9.6 %
		Y	4.91	66.35	16.06		130.0	
		Z	4.81	66.67	16.24		130.0	
10614- AAB	IEEE 802.11ac WiFi (20MHz, MCS7, 90pc duty cycle)	Х	4.87	67.14	16.68	0.46	130.0	± 9.6 %
		Y	4.84	66.54	16.29		130.0	
•		Z	4.74	66.84	16.45		130.0	
10615- AAB	IEEE 802.11ac WiFi (20MHz, MCS8, 90pc duty cycle)	X	4.90	66.65	16.25	0.46	130.0	± 9.6 %
		Y	4,88	66.09	15.90		130.0	
		Z	4.79	66.44	16.08		130.0	
10616- AAB	IEEE 802.11ac WiFi (40MHz, MCS0, 90pc duty cycle)	×	5.46	67.05	16.59	0.46	130.0	± 9.6 %
		Y	5.45	66.60	16.30		130.0	
		Z	5.36	66.82	16.44		130.0	
10617- AAB	IEEE 802.11ac WiFi (40MHz, MCS1, 90pc duty cycle)	X	5.52	67.16	16.60	0.46	130.0	± 9.6 %
		Y	5.52	66.71	16.32		130.0	
		Z	5.42	66,95	16.47		130.0	
10618- AAB	IEEE 802.11ac WiFi (40MHz, MCS2, 90pc duty cycle)	X	5.42	67.26	16.68	0.46	130.0	±9.6 %
	· ·	Y	5.41	66.77	16.37		130.0	
		Z	5.32	67.01	16.51		130.0	
10619- AAB	IEEE 802.11ac WiFi (40MHz, MCS3, 90pc duty cycle)	Х	5.44	67.06	16.51	0.46	130.0	± 9.6 %
		Υ	5.43	66.58	16.21		130.0	
		Z	5.34	66.85	16.37		130.0	
10620- AAB	IEEE 802.11ac WiFi (40MHz, MCS4, 90pc duty cycle)	X	5.56	67.16	16.61	0.46	130.0	±9.6%
		Y	5.56	66.73	16.34		130.0	
		Z	5.44	66.90	16.45		130.0	
10621- AAB	IEEE 802.11ac WiFi (40MHz, MCS5, 90pc duty cycle)	X	5.53	67.24	16.76	0.46	130.0	±9.6 %
		Y	5.52	66.78	16.47		130.0	
		Z	5.42	66.97	16.59		130.0	
10622- AAB	IEEE 802.11ac WiFi (40MHz, MCS6, 90pc duty cycle)	Х	5.53	67.34	16.81	0.46	130.0	± 9.6 %
		Y	5.52	66.87	16.51		130.0	

10623-	IEEE 802.11ac WiFi (40MHz, MCS7,	X	5.42	66.95	16.50	0.46	130.0	± 9.6 %
AAB	90pc duty cycle)	Y	5.42	66.54	46.00		120.0	
		Z	5.42	66.51	16.22		130.0	
10624- AAB	IEEE 802.11ac WiFi (40MHz, MCS8, 90pc duty cycle)	X	5.60	66.68 67.07	16.33 16.62	0.46	130.0 130.0	± 9,6 %
7012	Cope day dyeloj	Y	5.60	66.64	16.35		130.0	
		Ż	5.51	66.87	16.48		130.0	
10625- AAB	IEEE 802.11ac WiFi (40MHz, MCS9, 90pc duty cycle)	X	5.97	68.00	17.12	0.46	130.0	± 9.6 %
***************************************		Y	6.00	67.65	16.90		130.0	
		Z	5.91	67.94	17.06		130.0	
10626- AAB	IEEE 802.11ac WiFi (80MHz, MCS0, 90pc duty cycle)	Х	5.71	67.08	16.51	0.46	130.0	± 9.6 %
		Υ	5.70	66.63	16.24		130.0	
		Z	5.64	66.86	16.37	,,,,,,,,,,,,,,,,,,,,,,,,,,,,,,,,,,,,,,,	130.0	
10627- AAB	IEEE 802.11ac WiFi (80MHz, MCS1, 90pc duty cycle)	Х	5.96	67.58	16.71	0.46	130.0	± 9.6 %
		Y	5.96	67.18	16.47		130.0	
		Z	5.89	67.42	16.61		130.0	
10628- AAB	IEEE 802.11ac WiFi (80MHz, MCS2, 90pc duty cycle)	X	5.78	67.26	16.49	0.46	130.0	± 9.6 %
····		Y	5.78	66.83	16.23	***************************************	130.0	
40000		Z	5.69	67.01	16.35		130.0	
10629- AAB	IEEE 802.11ac WiFi (80MHz, MCS3, 90pc duty cycle)	Х	5.87	67.32	16.51	0.46	130.0	± 9.6 %
		Y	5.88	66.93	16.27		130.0	
40000	1555 000 44 UNE (00141 11004	Z	5.78	67.09	16.38		130.0	
10630- AAB	IEEE 802.11ac WiFi (80MHz, MCS4, 90pc duty cycle)	Х	6.37	68.98	17.34	0.46	130.0	± 9.6 %
		Y	6.50	68.90	17.25		130.0	
		Z	6.28	68.77	17.22		130.0	
10631- AAB	IEEE 802.11ac WiFi (80MHz, MCS5, 90pc duty cycle)	X	6.28	68.81	17.44	0.46	130.0	± 9.6 %
		Υ	6.32	68.50	17.24	***	130.0	
		Z	6.15	68.46	17.24		130.0	
10632- AAB	IEEE 802.11ac WiFi (80MHz, MCS6, 90pc duty cycle)	Х	5.95	67.71	16.91	0.46	130.0	± 9.6 %
		Y	5.94	67.27	16.65		130.0	
		Z	5.85	67.45	16.76		130.0	
10633- AAB	IEEE 802.11ac WiFi (80MHz, MCS7, 90pc duty cycle)	X	5.89	67.53	16.65	0.46	130.0	± 9.6 %
		Υ	5.90	67.16	16.42		130.0	
		Z	5.76	67.17	16.45		130.0	
10634- AAB	IEEE 802.11ac WiFi (80MHz, MCS8, 90pc duty cycle)	X	5.86	67.52	16.71	0.46	130.0	± 9.6 %
		Y	5.87	67.11	16,46		130.0	
4000=		Z	5.74	67.18	16.52		130.0	
10635- AAB	IEEE 802.11ac WiFi (80MHz, MCS9, 90pc duty cycle)	X	5.74	66.83	16.11	0.46	130.0	± 9.6 %
		Y	5.74	66.43	15.86		130.0	
40000	IEEE 000 44 - INSE (100) II 1100 -	Z	5.63	66.58	15.96		130.0	
10636- AAC	IEEE 802.11ac WiFi (160MHz, MCS0, 90pc duty cycle)	X	6.11	67.45	16.59	0.46	130.0	± 9.6 %
		Y	6.11	67.04	16.35		130.0	
10637- AAC	IEEE 802.11ac WiFi (160MHz, MCS1, 90pc duty cycle)	Z X	6.05 6.29	67.24 67.85	16.46 16.76	0.46	130.0 130.0	± 9.6 %
	oopo daty cycle)	Y	6.30	67.47	16.54		130.0	
		Z	6.21	67.62	16.63		130.0	
10638-	IEEE 802.11ac WiFi (160MHz, MCS2,	X	6.28	67.80	16.72	0.46	130.0	± 9.6 %
AAC	90pc duty cycle)					0.40		T 9.0 %
		Y	6.28	67.40	16.49		130.0	
*****		Z	6.21	67.59	16.60		130.0	

10639- AAC	IEEE 802.11ac WiFi (160MHz, MCS3, 90pc duty cycle)	X	6.29	67.84	16.79	0.46	130.0	± 9.6 %
		Y	6.29	67.45	16.56		130.0	
		Z	6.20	67.57	16.63	<u> </u>	130.0	
10640- AAC	IEEE 802.11ac WiFi (160MHz, MCS4, 90pc duty cycle)	Х	6.31	67.90	16.76	0.46	130.0	± 9.6 %
		Y	6.33	67.56	16.55		130.0	
10011	15-5-00	Z	6.21	67.63	16.61		130.0	
10641- AAC	IEEE 802.11ac WiFi (160MHz, MCS5, 90pc duty cycle)	X	6.30	67.63	16.64	0.46	130.0	± 9.6 %
		Y	6.31	67.25	16.42		130.0	
10642-	IEEE 000 44 - WIEI (400 MIL MOOD	Z	6.23	67.43	16.53		130.0	
AAC AAC	IEEE 802.11ac WiFi (160MHz, MCS6, 90pc duty cycle)	Х	6.38	68.00	16.99	0.46	130.0	± 9.6 %
		Y	6.38	67.59	16.75		130.0	
10643-	JEEE 902 44cc M/CF /400ML - 14007	Z	6.28	67.72	16.83		130.0	
AAC	IEEE 802.11ac WiFi (160MHz, MCS7, 90pc duty cycle)	X	6.20	67.66	16.73	0.46	130.0	±9.6 %
		Y	6.21	67.28	16.50		130.0	
10644-	IEEE 900 440- WIE: (4005#1 - 54005	Z	6.12	67.42	16.59		130.0	
AAC	IEEE 802.11ac WiFi (160MHz, MCS8, 90pc duty cycle)	X	6.43	68.34	17.09	0.46	130.0	± 9.6 %
		<u> Y</u>	6.47	68.05	16.91		130.0	
10645-	JEEE 000 44. MEE: (400 H) 11000	Z	6.32	68.03	16.92		130.0	
AAC	IEEE 802.11ac WiFi (160MHz, MCS9, 90pc duty cycle)	X	6.73	68.76	17.24	0.46	130.0	± 9.6 %
		Y	6.75	68.40	17.03		130.0	
10646-	LTE TOD (OC FDMA 4 DD 5 MI)	Z	6.77	68.92	17.31		130.0	
AAF	LTE-TDD (SC-FDMA, 1 RB, 5 MHz, QPSK, UL Subframe=2,7)	Х	30.32	110.51	35.84	9.30	60.0	± 9.6 %
		Y	21,24	102.23	33.62		60.0	
40047		Z	57.15	128.16	41.75		60.0	
10647- AAF	LTE-TDD (SC-FDMA, 1 RB, 20 MHz, QPSK, UL Subframe=2,7)	Х	31.53	112.13	36.44	9.30	60.0	±9.6 %
		Y	21.67	103.39	34.10		60.0	
40040		Z	60.26	130.33	42.49		60.0	
10648- AAA	CDMA2000 (1x Advanced)	X	1.02	68.95	14.63	0.00	150.0	± 9.6 %
		Υ	0.73	63.24	10.94		150.0	
		Z	0.74	64.50	11.46		150.0	
10652- AAD	LTE-TDD (OFDMA, 5 MHz, E-TM 3.1, Clipping 44%)	Х	4.61	69.49	17.77	2.23	80.0	± 9.6 %
		Y	4.42	68.17	17.13		80.0	
40050		Z	4.44	69.19	17.56		80.0	
10653- AAD	LTE-TDD (OFDMA, 10 MHz, E-TM 3.1, Clipping 44%)	Х	5.02	68.51	17.69	2.23	0.08	±9.6%
		Υ	4,91	67.60	17.24		80.0	
10654-	LITE TOD (OFDIA) 45 AUG 5 THE STATE OF	Z	4.88	68.24	17.54		80.0	
AAD	LTE-TDD (OFDMA, 15 MHz, E-TM 3.1, Clipping 44%)	Х	4.94	68,17	17.67	2.23	80.0	± 9.6 %
			4.84	67.30	17.24		80.0	
10655	LTE TOD (OFDMA COARL ETILS)	Z	4.81	67.88	17.53		80.0	
10655- AAE	LTE-TDD (OFDMA, 20 MHz, E-TM 3.1, Clipping 44%)	X	4.99	68.20	17.71	2.23	80.0	± 9.6 %
		Y	4.89	67.36	17.28		80.0	
10658- AAA	Pulse Waveform (200Hz, 10%)	Z X	4.87 10.67	67.89 82.28	17.57 21.32	10.00	80.0 50.0	± 9.6 %
10.01		Υ	11 11	92.00	00.70		FA A	
			11.44 15.38	83.93	22.76		50.0	
10659-	Pulse Waveform (200Hz, 20%)	Z		89.40	23.97		50.0	
AAA	1 4100 VV AVGIOTHI (200112, 2076)		21.33	93.47	23.49	6.99	60,0	± 9.6 %
		Y	21.39	94.92	24.80		60.0	
		Z	100.00	116.73	29.85		60.0	

October 22, 2018

10660- AAA	Pulse Waveform (200Hz, 40%)	X	100.00	113.01	26.63	3.98	80.0	± 9.6 %
		Y	100.00	115.25	27.91		80.0	
		Z	100.00	114.49	27.21		80.0	
10661- AAA	Pulse Waveform (200Hz, 60%)	Х	100.00	114.40	25.85	2.22	100.0	± 9.6 %
		Y	100.00	114.52	26.06		100.0	
		Z	100.00	115.33	26.15		100.0	
10662- AAA	Pulse Waveform (200Hz, 80%)	Х	100.00	122.98	27.56	0.97	120.0	± 9.6 %
		Y	100.00	113.64	23.74		120.0	
		Z	100.00	119.02	25.78	***************************************	120.0	
10670- AAA	Bluetooth Low Energy	X	100.00	114.95	26.37	2.19	100.0	± 9.6 %
		Y	100.00	115.10	26.57		100.0	
		Z	100.00	115.80	26.64		100.0	

^E Uncertainty is determined using the max, deviation from linear response applying rectangular distribution and is expressed for the square of the field value.

ES3DV3-SN:3287

Calibration Laboratory of Schmid & Partner **Engineering AG** Zeughausstrasse 43, 8004 Zurich, Switzerland





S Schweizerischer Kalibrierdienst Service suisse d'étalonnage C Servizio svizzero di taratura Swiss Calibration Service

Accreditation No.: SCS 0108

Accredited by the Swiss Accreditation Service (SAS) The Swiss Accreditation Service is one of the signatories to the EA Multilateral Agreement for the recognition of calibration certificates

Certificate No: EX3-7410_Jul18

Client

PC Test

CALIBRATION CERTIFICATE

Object EX3DV4 - SN:7410

Calibration procedure(s) QA CAL-01.v9, QA CAL-23.v5, QA CAL-25.v6

Calibration procedure for dosimetric E-field probes

07/26/2018

Calibration date:

July 20, 2018

This calibration certificate documents the traceability to national standards, which realize the physical units of measurements (SI). The measurements and the uncertainties with confidence probability are given on the following pages and are part of the certificate.

All calibrations have been conducted in the closed laboratory facility: environment temperature (22 ± 3)°C and humidity < 70%.

Calibration Equipment used (M&TE critical for calibration)

Primary Standards	ID	Cal Date (Certificate No.)	Scheduled Calibration
Power meter NRP	SN: 104778	04-Apr-18 (No. 217-02672/02673)	Apr-19
Power sensor NRP-Z91	SN: 103244	04-Apr-18 (No. 217-02672)	Apr-19
Power sensor NRP-Z91	SN: 103245	04-Apr-18 (No. 217-02673)	Apr-19
Reference 20 dB Attenuator	SN: S5277 (20x)	04-Apr-18 (No. 217-02682)	Apr-19
Reference Probe ES3DV2	SN: 3013	30-Dec-17 (No. ES3-3013_Dec17)	Dec-18
DAE4	SN: 660	21-Dec-17 (No. DAE4-660_Dec17)	Dec-18
Secondary Standards	ID	Check Date (in house)	Scheduled Check
Power meter E4419B	SN: GB41293874	06-Apr-16 (in house check Jun-18)	In house check: Jun-20
Power sensor E4412A	SN: MY41498087	06-Apr-16 (in house check Jun-18)	In house check: Jun-20
Power sensor E4412A	SN: 000110210	06-Apr-16 (in house check Jun-18)	In house check: Jun-20
RF generator HP 8648C	SN: US3642U01700	04-Aug-99 (in house check Jun-18)	In house check: Jun-20
Network Analyzer E8358A	SN: US41080477	31-Mar-14 (in house check Oct-17)	In house check: Oct-18

Name Function Calibrated by:

Michael Weber Laboratory Technician

Katja Pokovic Technical Manager

Issued: July 21, 2018

This calibration certificate shall not be reproduced except in full without written approval of the laboratory.

Certificate No: EX3-7410_Jul18

Approved by:

Page 1 of 39

Calibration Laboratory of

Schmid & Partner
Engineering AG
Zeughausstrasse 43, 8004 Zurich, Switzerland





S Schweizerischer Kalibrierdienst
C Service suisse d'étalonnage
Servizio svizzero di taratura
Swiss Calibration Service

Accreditation No.: SCS 0108

Accredited by the Swiss Accreditation Service (SAS)

The Swiss Accreditation Service is one of the signatories to the EA Multilateral Agreement for the recognition of calibration certificates

Glossary:

TSL NORMx,y,z tissue simulating liquid sensitivity in free space

ConvF DCP sensitivity in TSL / NORMx,y,z diode compression point

CF A, B, C, D

crest factor (1/duty_cycle) of the RF signal modulation dependent linearization parameters

Polarization φ

φ rotation around probe axis

Polarization 9

9 rotation around an axis that is in the plane normal to probe axis (at measurement center),

i.e., 9 = 0 is normal to probe axis

Connector Angle

information used in DASY system to align probe sensor X to the robot coordinate system

Calibration is Performed According to the Following Standards:

- a) IEEE Std 1528-2013, "IEEE Recommended Practice for Determining the Peak Spatial-Averaged Specific Absorption Rate (SAR) in the Human Head from Wireless Communications Devices: Measurement Techniques", June 2013
- b) IEC 62209-1, ", "Measurement procedure for the assessment of Specific Absorption Rate (SAR) from hand-held and body-mounted devices used next to the ear (frequency range of 300 MHz to 6 GHz)", July 2016
- c) IEC 62209-2, "Procedure to determine the Specific Absorption Rate (SAR) for wireless communication devices used in close proximity to the human body (frequency range of 30 MHz to 6 GHz)", March 2010
- d) KDB 865664, "SAR Measurement Requirements for 100 MHz to 6 GHz"

Methods Applied and Interpretation of Parameters:

- NORMx,y,z: Assessed for E-field polarization θ = 0 (f ≤ 900 MHz in TEM-cell; f > 1800 MHz: R22 waveguide). NORMx,y,z are only intermediate values, i.e., the uncertainties of NORMx,y,z does not affect the E²-field uncertainty inside TSL (see below ConvF).
- NORM(f)x,y,z = NORMx,y,z * frequency_response (see Frequency Response Chart). This linearization is implemented in DASY4 software versions later than 4.2. The uncertainty of the frequency response is included in the stated uncertainty of ConvF.
- DCPx,y,z: DCP are numerical linearization parameters assessed based on the data of power sweep with CW signal (no uncertainty required). DCP does not depend on frequency nor media.
- PAR: PAR is the Peak to Average Ratio that is not calibrated but determined based on the signal characteristics
- Ax,y,z; Bx,y,z; Cx,y,z; Dx,y,z; VRx,y,z: A, B, C, D are numerical linearization parameters assessed based on the data of power sweep for specific modulation signal. The parameters do not depend on frequency nor media. VR is the maximum calibration range expressed in RMS voltage across the diode.
- ConvF and Boundary Effect Parameters: Assessed in flat phantom using E-field (or Temperature Transfer Standard for f ≤ 800 MHz) and inside waveguide using analytical field distributions based on power measurements for f > 800 MHz. The same setups are used for assessment of the parameters applied for boundary compensation (alpha, depth) of which typical uncertainty values are given. These parameters are used in DASY4 software to improve probe accuracy close to the boundary. The sensitivity in TSL corresponds to NORMx,y,z * ConvF whereby the uncertainty corresponds to that given for ConvF. A frequency dependent ConvF is used in DASY version 4.4 and higher which allows extending the validity from ± 50 MHz to ± 100 MHz.
- Spherical isotropy (3D deviation from isotropy): in a field of low gradients realized using a flat phantom exposed by a patch antenna.
- Sensor Offset: The sensor offset corresponds to the offset of virtual measurement center from the probe tip (on probe axis). No tolerance required.
- Connector Angle: The angle is assessed using the information gained by determining the NORMx (no uncertainty required).

Certificate No: EX3-7410_Jul18

Probe EX3DV4

SN:7410

Manufactured: November 24, 2015

Calibrated:

July 20, 2018

Calibrated for DASY/EASY Systems

(Note: non-compatible with DASY2 system!)

DASY/EASY - Parameters of Probe: EX3DV4 - SN:7410

Basic Calibration Parameters

	Sensor X	Sensor Y	Sensor Z	Unc (k=2)
Norm (μV/(V/m) ²) ^A	0.41	0.47	0.43	± 10.1 %
DCP (mV) ^B	93.6	99,2	96.3	

Modulation Calibration Parameters

UID	Communication System Name		Α	В	С	D	VR	Unc ^E
			dB	dB√μV		dB	mV	(k=2)
0	CW	Х	0.0	0,0	1.0	0.00	142.1	±2.5 %
		Υ	0.0	0.0	1.0		157.1	
<u> </u>		Z	0.0	0.0	1.0		143.0	

Note: For details on UID parameters see Appendix.

Sensor Model Parameters

	C1 fF	C2 fF	α V -1	T1 ms.V ⁻²	T2 ms.V ⁻¹	T3 ms	T4 V ⁻²	T5 V~¹	T6
X	32,22	246.3	37.01	4.015	0.380	5.018	0.000	0.327	1.006
Υ	34.20	252.5	34.94	7.011	0.000	5.034	0.846	0.193	1.003
Z	38.58	298.4	37.77	5.097	0.373	5.059	0.000	0.338	1.011

The reported uncertainty of measurement is stated as the standard uncertainty of measurement multiplied by the coverage factor k=2, which for a normal distribution corresponds to a coverage probability of approximately 95%.

^B Numerical linearization parameter: uncertainty not required.

A The uncertainties of Norm X,Y,Z do not affect the E2-field uncertainty inside TSL (see Pages 5 and 6).

E Uncertainty is determined using the max, deviation from linear response applying rectangular distribution and is expressed for the square of the field value.

DASY/EASY - Parameters of Probe: EX3DV4 - SN:7410

Calibration Parameter Determined in Head Tissue Simulating Media

f (MHz) ^c	Relative Permittivity ^F	Conductivity (S/m) ^F	ConvF X	ConvF Y	ConvF Z	Alpha ^G	Depth ^G (mm)	Unc (k=2)				
750	41.9	0.89	10.13	10.13	10.13	0.37	0.98	± 12.0 %				
835	41.5	0.90	9.81	9.81	9.81	0.47	0.80	± 12.0 %				
1750	40.1	1.37	8.40	8.40	8.40	0.60	0.80	± 12.0 %				
1900	40.0	1.40	8.16	8.16	8.16	0.56	0.80	± 12.0 %				
2300	39.5	1.67	7.78	7.78	7.78	0.32	0.85	± 12.0 %				
2450	39.2	1.80	7.50	7.50	7.50	0.34	0.84	± 12.0 %				
2600	39.0	1.96	7.24	7.24	7.24	0.32	0.89	± 12.0 %				

^c Frequency validity above 300 MHz of ± 100 MHz only applies for DASY v4.4 and higher (see Page 2), else it is restricted to ± 50 MHz. The uncertainty is the RSS of the ConvF uncertainty at calibration frequency and the uncertainty for the indicated frequency band. Frequency validity below 300 MHz is ± 10, 25, 40, 50 and 70 MHz for ConvF assessments at 30, 64, 128, 150 and 220 MHz respectively. Above 5 GHz frequency validity can be extended to ± 110 MHz.

At frequencies below 2 CHz the contract of the c

F At frequencies below 3 GHz, the validity of tissue parameters (ϵ and σ) can be relaxed to \pm 10% if liquid compensation formula is applied to measured SAR values. At frequencies above 3 GHz, the validity of tissue parameters (ϵ and σ) is restricted to \pm 5%. The uncertainty is the RSS of the ConvF uncertainty for indicated target tissue parameters.

Alpha/Depth are determined during calibration. SPEAG warrants that the remaining deviation due to the boundary effect after compensation is always less than ± 1% for frequencies below 3 GHz and below ± 2% for frequencies between 3-6 GHz at any distance larger than half the probe tip diameter from the boundary.

DASY/EASY - Parameters of Probe: EX3DV4 - SN:7410

Calibration Parameter Determined in Body Tissue Simulating Media

f (MHz) ^C	Relative Permittivity ^F	Conductivity (S/m) ^F	ConvF X	ConvF Y	ConvF Z	Alpha ⁶	Depth ^G (mm)	Unc (k=2)
750	55.5	0.96	9.87	9.87	9.87	0.33	1.02	± 12.0 %
835	55.2	0.97	9.63	9.63	9.63	0.42	0.86	± 12.0 %
1750	53.4	1.49	8.06	8.06	8.06	0.35	0.85	± 12.0 %
1900	53.3	1.52	7.78	7.78	7.78	0.39	0.80	± 12.0 %
2300	52.9	1.81	7.64	7.64	7.64	0.35	0.85	± 12.0 %
2450	52.7	1.95	7.45	7.45	7.45	0.32	0.86	± 12.0 %
2600	52.5	2.16	7.34	7.34	7.34	0.31	0.94	± 12.0 %

^c Frequency validity above 300 MHz of ± 100 MHz only applies for DASY v4.4 and higher (see Page 2), else it is restricted to ± 50 MHz. The uncertainty is the RSS of the ConvF uncertainty at calibration frequency and the uncertainty for the indicated frequency band. Frequency validity below 300 MHz is ± 10, 25, 40, 50 and 70 MHz for ConvF assessments at 30, 64, 128, 150 and 220 MHz respectively. Above 5 GHz frequency validity can be extended to ± 110 MHz.

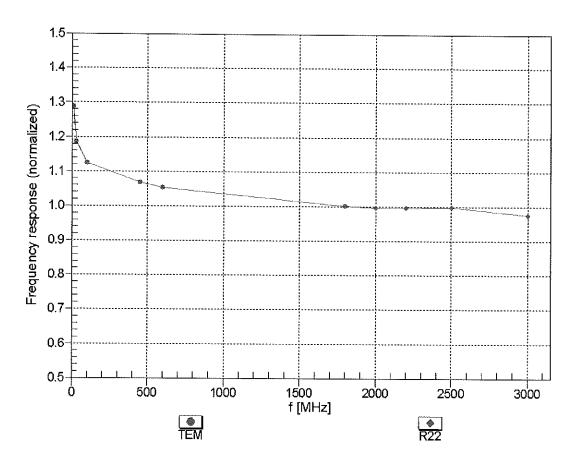
F At frequencies below 3 CHz, the contribute of the co

F At frequencies below 3 GHz, the validity of tissue parameters (ε and σ) can be relaxed to ± 10% if liquid compensation formula is applied to measured SAR values. At frequencies above 3 GHz, the validity of tissue parameters (ε and σ) is restricted to ± 5%. The uncertainty is the RSS of the ConvF uncertainty for indicated target tissue parameters.

the ConvF uncertainty for indicated target tissue parameters.

Alpha/Depth are determined during calibration. SPEAG warrants that the remaining deviation due to the boundary effect after compensation is always less than ± 1% for frequencies below 3 GHz and below ± 2% for frequencies between 3-6 GHz at any distance larger than half the probe tip diameter from the boundary.

Frequency Response of E-Field (TEM-Cell:ifi110 EXX, Waveguide: R22)

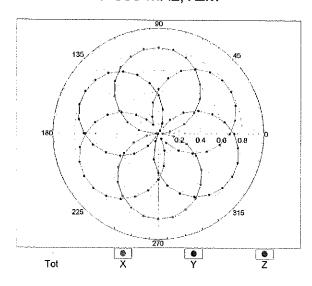


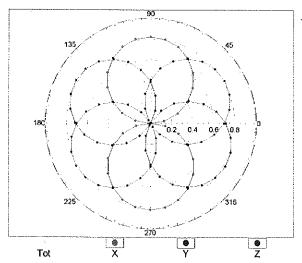
Uncertainty of Frequency Response of E-field: ± 6.3% (k=2)

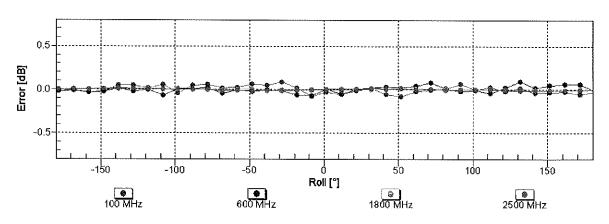
Receiving Pattern (ϕ), ϑ = 0°

f=600 MHz,TEM

f=1800 MHz,R22



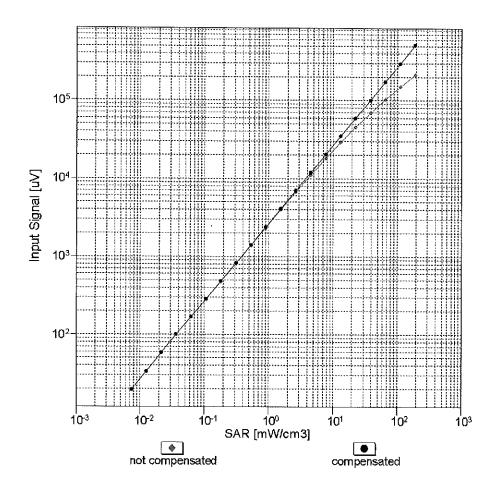


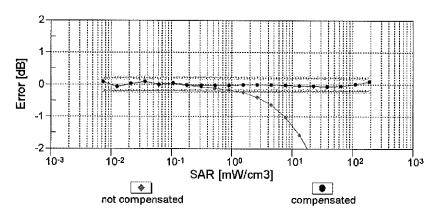


Uncertainty of Axial Isotropy Assessment: ± 0.5% (k=2)

Dynamic Range f(SAR_{head})

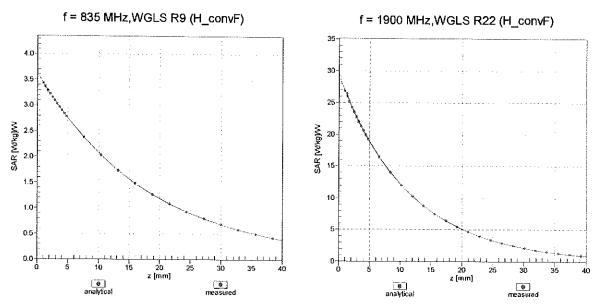
(TEM cell , f_{eval}= 1900 MHz)



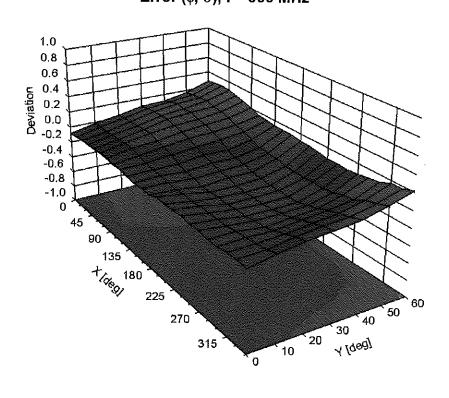



Uncertainty of Linearity Assessment: ± 0.6% (k=2)

Conversion Factor Assessment



Deviation from Isotropy in Liquid Error (φ, θ), f = 900 MHz





DASY/EASY - Parameters of Probe: EX3DV4 - SN:7410

Other Probe Parameters

Sensor Arrangement	Triangular
Connector Angle (°)	1.8
Mechanical Surface Detection Mode	enabled
Optical Surface Detection Mode	disabled
Probe Overall Length	337 mm
Probe Body Diameter	10 mm
Tip Length	9 mm
Tip Diameter	2.5 mm
Probe Tip to Sensor X Calibration Point	1 mm
Probe Tip to Sensor Y Calibration Point	1 mm
Probe Tip to Sensor Z Calibration Point	1 mm
Recommended Measurement Distance from Surface	1.4 mm

Appendix: Modulation Calibration Parameters

ÜİD	Communication System Name		A dB	B dBõV	С	D dB	VR mV	Max Unc ^E (k=2)
0	CW	X	0.00	0.00	1.00	0.00	142.1	± 2.5 %
		Υ	0.00	0.00	1.00		157.1	
10010		Z	0.00	0.00	1.00		143.0	
10010- CAA	SAR Validation (Square, 100ms, 10ms)	X	1.62	62.34	7.74	10.00	20.0	± 9.6 %
		Υ	1.47	62.51	7.58		20.0	
		Z	1.74	63.23	8.42		20.0	
10011- CAB	UMTS-FDD (WCDMA)	Х	0.82	65.36	13.43	0.00	150.0	± 9.6 %
		Υ	1.01	68.19	15.53		150.0	
10010	IEEE 000 441 MEELO 4 OUL (DOOG 4	Z	0.83	64.89	13.22	0.44	150.0	2.2.24
10012- CAB	IEEE 802.11b WiFi 2.4 GHz (DSSS, 1 Mbps)	Х	1.03	62.67	14.19	0.41	150.0	± 9.6 %
		Y	1.12	63.85	15.21		150.0	
10013-	IEEE 902 44a WEE 2 4 CU - (DOOG	Z	1.03	62.50	14.16	4 40	150.0	1000
CAB	IEEE 802.11g WiFi 2.4 GHz (DSSS- OFDM, 6 Mbps)	X	4.54	66.46	16.76	1.46	150.0	± 9.6 %
		Y	4.63	66.78	17.00		150.0	
10021- DAC	GSM-FDD (TDMA, GMSK)	X	4.66 13.15	66.40 84.51	16.88 17.52	9.39	150.0 50.0	± 9.6 %
<i>D7</i> (O		Υ	100.00	105.54	22.55		50.0	
		Z	100.00	109.08	24.59		50.0	
10023- DAC	GPRS-FDD (TDMA, GMSK, TN 0)	X	7.05	77.63	15.35	9.57	50.0	± 9.6 %
1		Υ	100.00	104.89	22.31		50.0	
		Z	100.00	108.55	24.42		50.0	
10024- DAC	GPRS-FDD (TDMA, GMSK, TN 0-1)	Х	100.00	103.12	20.53	6.56	60.0	± 9.6 %
		Υ	100.00	106.39	21.86		60.0	
		Z	100.00	108,56	23.07		60.0	
10025- DAC	EDGE-FDD (TDMA, 8PSK, TN 0)	Х	3.34	64.62	22.65	12.57	50.0	± 9.6 %
·····		Υ	5.12	80.55	32.48		50.0	
		Z	3.40	65.03	23.22		50.0	
10026- DAC	EDGE-FDD (TDMA, 8PSK, TN 0-1)	X	5.08	79.74	27.91	9.56	60.0	± 9.6 %
		Y	6.12	86.23	31.42		60.0	1
10027-	GPRS-FDD (TDMA, GMSK, TN 0-1-2)	Z X	5.62 100.00	82.16 101.64	29.24 19.06	4.80	60.0 80.0	± 9.6 %
DAC		Υ	100.00	109.60	22.50		90.0	
		Z	100.00	109.60	22.50 22.18	 	80.0 80.0	
10028- DAC	GPRS-FDD (TDMA, GMSK, TN 0-1-2-3)	X	100.00	99.62	17.55	3.55	100.0	± 9.6 %
<u> </u>		Y	100.00	115.32	24.21		100.0	
		Ż	100.00	107.61	21.03	***************************************	100.0	
10029- DAC	EDGE-FDD (TDMA, 8PSK, TN 0-1-2)	Х	3.55	72.28	23.51	7.80	80.0	± 9.6 %
		Υ	3.97	75.71	25.59		80.0	
		Z	3.84	73.87	24.49		80.0	
10030- CAA	IEEE 802.15.1 Bluetooth (GFSK, DH1)	Х	2.93	72.58	11.67	5.30	70.0	± 9.6 %
		Υ	100.00	104.73	20.69		70.0	
		Z	100.00	105.98	21.40		70.0	ļ
10031- CAA	IEEE 802.15.1 Bluetooth (GFSK, DH3)	X	0.19	60.00	3,86	1.88	100.0	± 9.6 %
		Y	100.00	108.46	20.17		100.0	
		<u> </u>	0.20	60.00	4.39		100.0	1

10032- CAA	IEEE 802.15.1 Bluetooth (GFSK, DH5)	Х	8.28	60.36	1.45	1.17	100.0	± 9.6 %
		Y	100.00	125.60	25.79		100.0	
		Ż	9.15	64.10	3.12		100.0	
10033- CAA	IEEE 802.15.1 Bluetooth (PI/4-DQPSK, DH1)	Х	3,18	74.95	16.76	5.30	70.0	± 9.6 %
		Υ	16.17	99.83	25.75		70.0	
		Z	6.70	87.29	22.45		70.0	
10034- CAA	IEEE 802.15.1 Bluetooth (PI/4-DQPSK, DH3)	Х	1.10	65.34	10.90	1.88	100.0	± 9.6 %
		Υ	2.67	76.50	16.58		100.0	
40005	IEEE 000 (F 4 D) () (P)	Z	1.54	69.44	13.90		100.0	
10035- CAA	IEEE 802.15.1 Bluetooth (PI/4-DQPSK, DH5)	Х	0.87	63.89	9.87	1.17	100.0	± 9.6 %
		Y	1.73	72.02	14.58		100.0	
40000	IFFE 000 45 4 Physically (0 PPO(4 PHA)	Z	1.13	66.49	12.17		100.0	
10036- CAA	IEEE 802.15.1 Bluetooth (8-DPSK, DH1)	X	3.74	77.33	17.73	5.30	70.0	± 9.6 %
		Y	34.06	110.90	28.74		70.0	
40007	IEEE 000 ds 4 Plust 11 (0 PROM Time	Z	9.80	93.25	24.40	<u></u>	70.0	
10037- CAA	IEEE 802.15.1 Bluetooth (8-DPSK, DH3)	Х	1.04	64.82	10.64	1.88	100.0	± 9.6 %
		Y	2.27	74.65	15.89		100.0	
10020	IEEE 000 45 4 Physical 42 C PROV.	Z	1.43	68.68	13.56		100.0	
10038- CAA	IEEE 802.15.1 Bluetooth (8-DPSK, DH5)	Х	0.88	64.05	10.08	1.17	100.0	± 9.6 %
		Υ	1.75	72.43	14.90		100.0	
40000	ODMANOON (4 DTT DOA)	Z	1.13	66.71	12.40		100.0	
10039- CAB	CDMA2000 (1xRTT, RC1)	Х	0.74	62,99	8.94	0.00	150.0	± 9.6 %
		Υ	1.38	69.75	13.20		150.0	
10010		Z	0.98	64.89	10.73		150.0	
10042- CAB	IS-54 / IS-136 FDD (TDMA/FDM, PI/4- DQPSK, Halfrate)	Х	2,54	68.84	11.04	7.78	50.0	± 9.6 %
		Υ	100.00	102.42	20.46		50.0	
40044	10.04/5/4/5/4/5/4/5/4/5/4/5/4/5/4/5/4/5/4/5	Z	100.00	104.71	21.76	****	50.0	
10044- CAA	IS-91/EIA/TIA-553 FDD (FDMA, FM)	Х	0.06	120.88	5.44	0.00	150.0	± 9.6 %
		Υ	0.00	104.37	4.38		150.0	
40040	DECT (TDD TDM//SDM GTG)	Z	0.08	121.43	6.73		150.0	
10048- CAA	DECT (TDD, TDMA/FDM, GFSK, Full Slot, 24)	Х	4.91	69.00	13.47	13.80	25.0	± 9.6 %
		Y	7.93	75.14	15.14		25.0	
10049-	DEOT /TDD TDMA/EDM OFOX D	Z	10.77	79.26	17.66		25.0	
CAA	DECT (TDD, TDMA/FDM, GFSK, Double Slot, 12)	Х	4.71	71.69	13.37	10.79	40.0	± 9.6 %
		Υ	12,12	82.16	16.51		40.0	
10056-	UMTS-TDD (TD-SCDMA, 1.28 Mcps)	Z	15.08	85.95	18.75		40.0	
CAA	OWITS-TOD (TO-SCOWA, 1.28 Mcps)	X	9.20	83.60	20.05	9.03	50.0	± 9.6 %
		Y	100.00	119.47	30.42		50.0	
10058-	EDGE-FDD (TDMA, 8PSK, TN 0-1-2-3)	Z	26.92	101.32	26.50		50.0	
DAC	EDGE-FDD (TDWA, 6PSK, TN U-1-2-3)	X	2.97	69.27	21.35	6.55	100.0	± 9.6 %
·		Y	3.27	71.77	22.91	· · · · · · · · · · · · · · · · · · ·	100.0	
10059~ CAB	IEEE 802.11b WiFi 2.4 GHz (DSSS, 2 Mbps)	Z X	3:17 1.02	70.45 63.20	22.11 14.50	0.61	100.0 110.0	± 9.6 %
		Υ	1.12	64.64	15.70		440.0	
		ż	1.03	63,16	14.59		110.0	
10060- CAB	IEEE 802.11b WiFi 2.4 GHz (DSSS, 5.5 Mbps)	X	1.55	78.45	19.20	1.30	110.0 110.0	± 9.6 %
	1/	Y	11.63	111.29	30.45		110.0	
		Z	2.11	82.91	21.03			
		-	<u> </u>	ا ت	۵۱.۷۵		110.0	

10061-	IEEE 802.11b WiFi 2.4 GHz (DSSS, 11	X	1.39	70.50	17.86	2.04	110.0	± 9.6 %
CAB	Mbps)	,	4.04	7074	04.04		440.0	
		Y	1.94	76.74	21.24		110.0	
10062-	JEEE 202 11a/b W/Fi E CUT (OEDM 6	Z	1.58 4.34	72.59 66.44	19.16	0.40	110.0 100.0	1000
CAC	IEEE 802.11a/h WiFi 5 GHz (OFDM, 6 Mbps)	X			16.20	0.49		± 9.6 %
		Υ	4.45	66.80	16.45		100.0	***************************************
		Z	4.46	66.35	16.27		100.0	
10063- CAC	IEEE 802.11a/h WiFi 5 GHz (OFDM, 9 Mbps)	Х	4.35	66.52	16.28	0.72	100.0	± 9.6 %
		Y	4.46	66.88	16.54	•	100.0	
		Z	4.47	66.44	16.36		100.0	***************************************
10064- CAC	IEEE 802.11a/h WiFi 5 GHz (OFDM, 12 Mbps)	X	4.58	66.71	16.48	0.86	100.0	± 9.6 %
		Y	4.69	67.07	16.73		100.0	
		Z	4.73	66.68	16.59		100.0	
10065- CAC	IEEE 802.11a/h WiFi 5 GHz (OFDM, 18 Mbps)	Х	4.45	66.52	16.53	1.21	100.0	± 9.6 %
		Υ	4.56	66.89	16.79		100.0	
		Z	4.60	66.53	16.67		100.0	
10066- CAC	IEEE 802.11a/h WiFi 5 GHz (OFDM, 24 Mbps)	X	4.45	66,48	16.65	1.46	100.0	± 9.6 %
		Υ	4.56	66.86	16.93		100.0	
		Z	4.61	66.54	16.84		100.0	
10067- CAC	IEEE 802.11a/h WiFi 5 GHz (OFDM, 36 Mbps)	Х	4.73	66.77	17.13	2.04	100.0	± 9.6 %
		Υ	4.84	67.12	17.40		100.0	
		Z	4.90	66.81	17.33		100.0	•
10068- CAC	IEEE 802.11a/h WiFi 5 GHz (OFDM, 48 Mbps)	X	4.76	66.66	17.29	2.55	100.0	± 9.6 %
		Y	4.86	67.00	17.55		100.0	
		Z	4.92	66.73	17.50		100.0	
10069- CAC	IEEE 802.11a/h WiFi 5 GHz (OFDM, 54 Mbps)	Х	4.81	66.68	17.46	2.67	100.0	± 9.6 %
		Y	4.92	67.01	17.74		100.0	
		Z	5.00	66.78	17.71		100.0	***************************************
10071- CAB	IEEE 802.11g WiFi 2.4 GHz (DSSS/OFDM, 9 Mbps)	Х	4.62	66.50	17.03	1.99	100.0	± 9.6 %
		Y	4.72	66.82	17.28		100.0	
***************************************		Z	4.75	66.47	17.18		100.0	
10072- CAB	IEEE 802.11g WiFi 2.4 GHz (DSSS/OFDM, 12 Mbps)	Х	4.56	66.67	17.18	2.30	100.0	± 9.6 %
		Υ	4.66	67.03	17.45		100.0	
		Z	4.70	66.70	17.36	***************************************	100.0	
10073- CAB	IEEE 802.11g WiFi 2.4 GHz (DSSS/OFDM, 18 Mbps)	Х	4.61	66.83	17.49	2.83	100.0	± 9.6 %
		Υ	4.71	67.17	17.77		100.0	
		Z	4.75	66.85	17.68		100.0	
10074- CAB	IEEE 802.11g WiFi 2.4 GHz (DSSS/OFDM, 24 Mbps)	Х	4.62	66.77	17.64	3.30	100.0	± 9.6 %
		Υ	4.70	67.09	17.92		100.0	
······································		Z	4.74	66.75	17.83		100.0	
10075- CAB	IEEE 802.11g WiFi 2.4 GHz (DSSS/OFDM, 36 Mbps)	Х	4.63	66.75	17.86	3.82	90.0	± 9.6 %
		Υ	4.71	67.06	18.15		90.0	
		Z	4.76	66.76	18.09		90.0	
10076- CAB	IEEE 802.11g WiFi 2.4 GHz (DSSS/OFDM, 48 Mbps)	Х	4.68	66.63	18.04	4.15	90.0	± 9.6 %
······································		Y	4.74	66.91	18.31		90.0	
		Z	4.79	66.61	18.24		90.0	
10077- CAB	IEEE 802.11g WiFi 2.4 GHz (DSSS/OFDM, 54 Mbps)	X	4.71	66.72	18.15	4.30	90.0	± 9.6 %
	, , , , , , , , , , , , , , , , , , ,							
		Υ	4.77	66.99	18.42		90.0	

10082- CAB DQPSK, Fullrate) 10090- DAC GPRS-FDD (TDMA, GMSK, TN 0-4) DAC Y 10097- CAB UMTS-FDD (HSDPA) 10098- CAB UMTS-FDD (HSUPA, Subtest 2) 10099- DAC Y 10099- DAC Y 10100- CAE MHz, QPSK) 10101- CAE MHz, 16-QAM) 10103- CAF MHz, 16-QAM) 10104- CAF MHz, G4-QAM) 10108- CAF MHz, G4-QAM) 10108- CAF MHz, G4-QAM) 10108- CAF MHz, G4-QAM) 10109- CAF MHz, G4-QAM) 10109- CAF MHz, G6-QAM) 10108- CAF MHz, G6-QAM) 10109- CAF MHz, G6-QAM)	0.64 0.51 6.37 0.58 0.60 100.00 100.00 1.61 1.83 1.61 1.57 1.80 1.57 5.11	64.39 61.51 60.67 60.00 60.00 103.19 106.40 108.67 66.98 68.94 66.33 66.91	10.26 8.28 1.90 3.05 3.10 20.57 21.88 23.14 14.45 15.87 14.36 14.41	4.77 6.56 0.00	150.0 150.0 80.0 80.0 80.0 60.0 60.0 150.0	± 9.6 % ± 9.6 %
10082- IS-54 / IS-136 FDD (TDMA/FDM, PI/4- DQPSK, Fullrate)	0.51 6.37 0.58 0.60 100.00 100.00 1.61 1.83 1.61 1.57	61.51 60.67 60.00 60.00 103.19 106.40 108.67 66.98 68.94 66.33 66.91	8.28 1.90 3.05 3.10 20.57 21.88 23.14 14.45 15.87 14.36 14.41	6.56	80.0 80.0 80.0 60.0 60.0 150.0	±9.6 %
CAB DQPSK, Fullrate) Y 10090- DAC GPRS-FDD (TDMA, GMSK, TN 0-4) X 10097- CAB UMTS-FDD (HSDPA) X 10098- CAB UMTS-FDD (HSUPA, Subtest 2) X CAB Y 10099- DAC Y 10100- CAE MHz, QPSK) Y 10101- CAE MHz, G4-QAM) Y 10103- CAF MHz, 16-QAM) Y 10104- CAF MHz, 64-QAM) Y 10105- CAF MHz, G4-QAM) Y 10105- CAF MHz, G4-QAM) Y 10108- CAF MHz, G4-QAM) Y 10108- CAF MHz, G4-QAM) Y 10109- CAF MHz, G4-QAM) Y 10108- CAF MHz, G4-QAM) Y 10109- CAF MHz, G4-QAM) Y 10108- CAF MHz, G4-QAM) Y 10108- CAF MHz, G4-QAM) Y 10109- CAF MHz, G4-QAM) Y 10109- CAF MHz, G4-QAM) Y 10109- CAF MHz, G4-QAM) Y 10109- CAF MHz, G4-QAM) Y 10109- CAF MHz, G4-QAM) Y 10109- CAF MHz, G4-QAM) Y 10109- CAF MHz, G4-QAM) Y 10109- CAF MHz, G4-QAM) Y 10109- CAF MHz, G4-QAM) Y TABLES OF TOMA, TOOW RB, 20 TABLES OF TOMA,	6.37 0.58 0.60 100.00 100.00 1.61 1.83 1.61 1.57 1.80 1.57	60.67 60.00 60.00 103.19 106.40 108.67 66.98 68.94 66.33 66.91	1.90 3.05 3.10 20.57 21.88 23.14 14.45 15.87 14.36 14.41	6.56	80.0 80.0 80.0 60.0 60.0 150.0	±9.6 %
10090- DAC GPRS-FDD (TDMA, GMSK, TN 0-4) X Z 10097- CAB UMTS-FDD (HSDPA) X 2 10098- CAB UMTS-FDD (HSUPA, Subtest 2) X CAB CAB UMTS-FDD (HSUPA, Subtest 2) X TOURD CAB CAB CAB CAB CAB CAB CAB CAB	0.60 100.00 100.00 100.00 1.61 1.83 1.61 1.57	60.00 103.19 106.40 108.67 66.98 68.94 66.33 66.91	3.10 20.57 21.88 23.14 14.45 15.87 14.36 14.41	0.00	80.0 60.0 60.0 60.0 150.0	
10090-DAC GPRS-FDD (TDMA, GMSK, TN 0-4) X	100.00 100.00 100.00 1.61 1.83 1.61 1.57 1.80 1.57	103.19 106.40 108.67 66.98 68.94 66.33 66.91	20.57 21.88 23.14 14.45 15.87 14.36 14.41	0.00	60.0 60.0 60.0 150.0	
DAC 10097-	100.00 100.00 1.61 1.83 1.61 1.57 1.80 1.57	106.40 108.67 66.98 68.94 66.33 66.91	21.88 23.14 14.45 15.87 14.36 14.41	0.00	60.0 60.0 150.0	
10097-	1.61 1.83 1.61 1.57 1.80 1.57	108.67 66.98 68.94 66.33 66.91	23.14 14.45 15.87 14.36 14.41		60.0 150.0 150.0	± 9.6 %
10097- CAB	1.61 1.83 1.61 1.57 1.80 1.57	66.98 68.94 66.33 66.91 68.88	14.45 15.87 14.36 14.41		150.0 150.0	± 9.6 %
CAB 10098- CAB	1.83 1.61 1.57 1.80 1.57	68.94 66.33 66.91	15.87 14.36 14.41		150.0	± 9.6 %
10098- CAB UMTS-FDD (HSUPA, Subtest 2) X Y 10099- DAC EDGE-FDD (TDMA, 8PSK, TN 0-4) X TO100- CAE MHz, QPSK) LTE-FDD (SC-FDMA, 100% RB, 20 MHz, 16-QAM) Y 10102- CAE LTE-FDD (SC-FDMA, 100% RB, 20 MHz, 64-QAM) Y 10103- CAF HZ 10104- CAF LTE-TDD (SC-FDMA, 100% RB, 20 MHz, 16-QAM) Y 10105- CAF MHz, 16-QAM) Y 10108- CAF LTE-FDD (SC-FDMA, 100% RB, 20 MHz, 64-QAM) Y 10108- CAF MHz, G4-QAM) Y 10108- CAF LTE-FDD (SC-FDMA, 100% RB, 10 MHz, QPSK) Y 10109- CAF LTE-FDD (SC-FDMA, 100% RB, 10 MHz, QPSK) Y 10109- CAF LTE-FDD (SC-FDMA, 100% RB, 10 MHz, QPSK) Y 10109- CAF LTE-FDD (SC-FDMA, 100% RB, 10 MHz, QPSK) Y 10109- CAF LTE-FDD (SC-FDMA, 100% RB, 10 MHz, 16-QAM) Y Z	1.61 1.57 1.80 1.57	66.33 66.91 68.88	14.36 14.41	0.00		
10098-	1.57 1.80 1.57	66.91 68.88	14.41	0.00	1 1 5 0	
CAB 10099-	1.80 1.57	68.88		0.00	150.0	
10099-	1.57				150.0	± 9.6 %
TOTO TOTO		00.∠0	15.85		150.0	
DAC DAC	3.11	70.05	14.32	0.50	150.0	1000
Te-FDD (SC-FDMA, 100% RB, 20	6 40	79.85	27.95	9.56	60.0	± 9.6 %
10100- CAE MHz, QPSK) Y 10101- CAE MHz, 16-QAM) Y 10102- CAE MHz, 64-QAM) LTE-FDD (SC-FDMA, 100% RB, 20 MHz, 64-QAM) Y 10103- CAF MHz, QPSK) LTE-TDD (SC-FDMA, 100% RB, 20 X X X X X X X X X X X X X	6.18	86.42	31.49		60.0	
CAE MHz, QPSK)	5.66 2.72	82.29 68.86	29,29 15,96	0.00	60.0	1000
10101- LTE-FDD (SC-FDMA, 100% RB, 20 X MHz, 16-QAM) 10102- LTE-FDD (SC-FDMA, 100% RB, 20 X MHz, 64-QAM) 10103- LTE-TDD (SC-FDMA, 100% RB, 20 X MHz, QPSK) 10104- LTE-TDD (SC-FDMA, 100% RB, 20 X MHz, 16-QAM) 10105- LTE-TDD (SC-FDMA, 100% RB, 20 X MHz, 64-QAM) 10108- LTE-FDD (SC-FDMA, 100% RB, 20 X MHz, 64-QAM) 10108- LTE-FDD (SC-FDMA, 100% RB, 10 X MHz, QPSK) 10109- LTE-FDD (SC-FDMA, 100% RB, 10 X MHz, QPSK) 10109- LTE-FDD (SC-FDMA, 100% RB, 10 X MHz, 16-QAM) 10109- LTE-FDD (SC-FDMA, 100% RB, 10 X MHz, 16-QAM) Y	2.72	70.42		0.00	150.0	± 9.6 %
10101- CAE MHz, 16-QAM) Y 10102- CAE MHz, 64-QAM) Y 10103- CAF MHz, QPSK) LTE-TDD (SC-FDMA, 100% RB, 20 X MHz, QPSK) Y 10104- CAF MHz, 16-QAM) Y Z 10105- CAF LTE-TDD (SC-FDMA, 100% RB, 20 X MHz, 16-QAM) Y Z 10108- CAF LTE-TDD (SC-FDMA, 100% RB, 20 X MHz, 64-QAM) Y Z 10108- CAF LTE-FDD (SC-FDMA, 100% RB, 10 MHz, QPSK) Y Z 10109- CAF LTE-FDD (SC-FDMA, 100% RB, 10 X MHz, QPSK) Y Z 10109- CAF LTE-FDD (SC-FDMA, 100% RB, 10 X MHz, QPSK) Y Z	2.90	68.66	16.85		150.0	
CAE MHz, 16-QAM) Y Z	2.77	66.71	15.78 15.42	0.00	150.0	1069/
10102- CAE LTE-FDD (SC-FDMA, 100% RB, 20 MHz, 64-QAM) Y 10103- CAF MHz, QPSK) LTE-TDD (SC-FDMA, 100% RB, 20 MHz, QPSK) Y 10104- CAF LTE-TDD (SC-FDMA, 100% RB, 20 X MHz, 16-QAM) Y 2 10105- CAF LTE-TDD (SC-FDMA, 100% RB, 20 X MHz, 64-QAM) Y 2 10108- CAF LTE-FDD (SC-FDMA, 100% RB, 10 MHz, QPSK) Y 2 10109- CAF LTE-FDD (SC-FDMA, 100% RB, 10 X MHz, QPSK) Y 2 10109- CAF LTE-FDD (SC-FDMA, 100% RB, 10 X MHz, 16-QAM) Y				0.00	150.0	± 9.6 %
10102- CAE MHz, 64-QAM) Y 10103- CAF MHz, QPSK) LTE-TDD (SC-FDMA, 100% RB, 20 MHz, QPSK) Y 10104- CAF LTE-TDD (SC-FDMA, 100% RB, 20 X MHz, 16-QAM) Y 2 10105- CAF LTE-TDD (SC-FDMA, 100% RB, 20 X MHz, 64-QAM) Y 2 10108- CAF LTE-FDD (SC-FDMA, 100% RB, 10 MHz, QPSK) Y 2 10109- CAF LTE-FDD (SC-FDMA, 100% RB, 10 X MHz, QPSK) Y 2 10109- CAF LTE-FDD (SC-FDMA, 100% RB, 10 X MHz, QPSK) Y Z	3.09	67.54	15.94		150.0	
Y Z Z 10103-	3.00 3.05	66.60 66.78	15.35 15.55	0.00	150.0 150.0	± 9.6 %
10103- LTE-TDD (SC-FDMA, 100% RB, 20 X MHz, QPSK) 10104- LTE-TDD (SC-FDMA, 100% RB, 20 X MHz, 16-QAM) 10105- LTE-TDD (SC-FDMA, 100% RB, 20 X MHz, 64-QAM) 10108- LTE-FDD (SC-FDMA, 100% RB, 10 X MHz, QPSK) 10109- LTE-FDD (SC-FDMA, 100% RB, 10 X MHz, QPSK) 10109- LTE-FDD (SC-FDMA, 100% RB, 10 X MHz, QPSK) 10109- LTE-FDD (SC-FDMA, 100% RB, 10 X MHz, 16-QAM)	3.19	67.54	16.04		4500	
10103- CAF MHz, QPSK) Y 10104- CAF MHz, 16-QAM) Z 10105- CAF LTE-TDD (SC-FDMA, 100% RB, 20 X Z 10108- CAF LTE-FDD (SC-FDMA, 100% RB, 20 X MHz, 64-QAM) Y Z 10108- CAF LTE-FDD (SC-FDMA, 100% RB, 10 X MHz, QPSK) Y Z 10109- CAF LTE-FDD (SC-FDMA, 100% RB, 10 X MHz, QPSK) Y Z 10109- CAF MHz, 16-QAM) Y	3.19	66.65	15.49		150.0	
Z 10104- LTE-TDD (SC-FDMA, 100% RB, 20 X MHz, 16-QAM) Y Z	4.63	72,33	19.10	3.98	150.0 65.0	± 9.6 %
10104- LTE-TDD (SC-FDMA, 100% RB, 20 X MHz, 16-QAM) 2 10105- LTE-TDD (SC-FDMA, 100% RB, 20 X MHz, 64-QAM) 10108- LTE-FDD (SC-FDMA, 100% RB, 10 X MHz, QPSK) 10109- LTE-FDD (SC-FDMA, 100% RB, 10 X MHz, QPSK) 2 10109- LTE-FDD (SC-FDMA, 100% RB, 10 X MHz, 16-QAM) Y	5.31	74.95	20.40		65.0	
CAF MHz, 16-QAM) Y Z 10105- LTE-TDD (SC-FDMA, 100% RB, 20 X MHz, 64-QAM) Y 2 10108- LTE-FDD (SC-FDMA, 100% RB, 10 X MHz, QPSK) Y 2 10109- LTE-FDD (SC-FDMA, 100% RB, 10 X MHz, 16-QAM) Y Z	5.01	73.33	19.72		65.0	
Z 10105- LTE-TDD (SC-FDMA, 100% RB, 20 X MHz, 64-QAM) Y	4.71	70.15	18.78	3.98	65.0	± 9.6 %
10105- LTE-TDD (SC-FDMA, 100% RB, 20 MHz, 64-QAM) Y 2 10108- LTE-FDD (SC-FDMA, 100% RB, 10 MHz, QPSK) Y 10109- LTE-FDD (SC-FDMA, 100% RB, 10 MHz, 16-QAM) Y	5.12	71.87	19.74		65.0	
CAF MHz, 64-QAM) Y Z 10108- CAF MHz, QPSK) Y Z 10109- CAF LTE-FDD (SC-FDMA, 100% RB, 10 X X X X X X X X X X X X X X X X X X	4.99	70.84	19.32		65.0	
Z 10108- LTE-FDD (SC-FDMA, 100% RB, 10 X MHz, QPSK) Y Z	4.62	69.52	18.79	3.98	65.0	± 9.6 %
10108- CAF	4.98	71.08	19.67		65.0	
Y Z 10109- LTE-FDD (SC-FDMA, 100% RB, 10 X CAF MHz, 16-QAM) Y	4.89 2.32	70.18 68.23	19.31 15.74	0.00	65.0 150.0	± 9.6 %
Z 10109-	2 50	60.77	40.00		4500	
10109- LTE-FDD (SC-FDMA, 100% RB, 10 X MHz, 16-QAM) Y	2.56 2.39	69.77	16.68		150.0	
CAF MHz, 16-QAM) Y	2.57	67.99	15.57	0.00	150.0	1000
	2.73	66.62	15.17	0.00	150.0	± 9.6 %
	2.73	67.56 66.42	15.82		150.0	
10110- LTE-FDD (SC-FDMA, 100% RB, 5 MHz, X CAF QPSK)	1.82	67.31	15.13 15.00	0.00	150.0 150.0	± 9.6 %
Y		69.08	16.19		150.0	
Z	2.06	67.03	14.94		150.0	<u></u>
10111- LTE-FDD (SC-FDMA, 100% RB, 5 MHz, X CAF 16-QAM)	2.06 1.89	67.56	15.11	0.00	150.0	± 9.6 %
Y	2.06 1.89 2.27	68.95	16.11		150.0	
Z	1.89	67.14	15.12		150.0	

10112- CAF	LTE-FDD (SC-FDMA, 100% RB, 10 MHz, 64-QAM)	X	2.70	66.75	15.29	0.00	150.0	± 9.6 %
	Thin 2, or so this	Υ	2.86	67.62	15.89		150.0	
		Ζ	2.77	66.52	15.24		150.0	
10113- CAF	LTE-FDD (SC-FDMA, 100% RB, 5 MHz, 64-QAM)	Х	2.41	67.80	15.29	0.00	150.0	± 9.6 %
		Υ	2.64	69.12	16.24		150.0	
		Z	2.47	67.38	15.32		150.0	
10114- CAC	IEEE 802.11n (HT Greenfield, 13.5 Mbps, BPSK)	X	4.85	66.91	16.28	0.00	150.0	± 9.6 %
		Υ	4.92	67.20	16.42		150.0	
		Z	4.93	66.80	16.23		150.0	
10115- CAC	IEEE 802.11n (HT Greenfield, 81 Mbps, 16-QAM)	X	5.08	66.97	16.31	0.00	150.0	± 9.6 %
		Y	5.16	67.24	16.44		150.0	
40440	IEEE 000 44 - (UT O S. L.I. 405 MI	Z	5.19	66.91	16.30		150.0	
10116- CAC	IEEE 802.11n (HT Greenfield, 135 Mbps, 64-QAM)	X	4.91	67.06	16.28	0.00	150.0	± 9.6 %
		<u> Y</u>	5.00	67.37	16.44		150.0	
40447		Z	5.02	67.01	16.26	0.00	150.0	
10117- CAC	IEEE 802.11n (HT Mixed, 13.5 Mbps, BPSK)	X	4.82	66.80	16.24	0.00	150.0	± 9.6 %
		Y	4.91	67.14	16.41		150.0	
10110	IEEE OOO 44 70FM 4 O4 M	Z	4.92	66.75	16.22	0.00	150.0	
10118- CAC	IEEE 802.11n (HT Mixed, 81 Mbps, 16-QAM)	X	5.15	67.18	16.42	0.00	150.0	± 9.6 %
		Y	5.23	67.42	16.54		150.0	
40440	IEEE 000 44. (UTMC 1.405 Mb 04	Z	5.28	67.15	16.43	0.00	150.0	
10119- CAC	IEEE 802.11n (HT Mixed, 135 Mbps, 64-QAM)	×	4.92	67.09	16.30	0.00	150.0	± 9.6 %
		Υ	5,00	67.37	16.45		150.0	
		Z	5.02	67.00	16.27		150.0	
10140- CAE	LTE-FDD (SC-FDMA, 100% RB, 15 MHz, 16-QAM)	X	3.06	66.79	15.45	0.00	150.0	± 9.6 %
		Υ	3.21	67.57	15.95		150.0	
		Z	3.13	66.66	15.40		150.0	. 0.00/
10141- CAE	LTE-FDD (SC-FDMA, 100% RB, 15 MHz, 64-QAM)	X	3.19	67.01	15.68	0.00	150.0	± 9.6 %
		Υ	3.34	67.73	16.14		150.0	
		Z	3.26	66.83	15.61		150.0	
10142- CAE	LTE-FDD (SC-FDMA, 100% RB, 3 MHz, QPSK)	X	1.53	66.71	13.85	0.00	150.0	± 9.6 %
		Υ	1.82	69.13	15.54		150.0	
		Z	1.62	66.60	14.09		150.0	
10143- CAE	LTE-FDD (SC-FDMA, 100% RB, 3 MHz, 16-QAM)	X	1.93	66.97	13.55	0.00	150.0	± 9.6 %
		Y	2.31	69.49	15.29	ļ	150.0	
		Z	2.06	67.05	14.07		150.0	
10144- CAE	LTE-FDD (SC-FDMA, 100% RB, 3 MHz, 64-QAM)	X	1.68	64.38	11.67	0.00	150.0	± 9.6 %
		Υ	1.94	66.13	13.09		150.0	
		Z	1.85	64.82	12,42		150.0	
10145- CAF	LTE-FDD (SC-FDMA, 100% RB, 1.4 MHz, QPSK)	Х	0.61	60.00	6.25	0.00	150.0	± 9.6 %
		Y	0.75	61.41	7.98		150.0	
10146-	LTE-FDD (SC-FDMA, 100% RB, 1.4	X	0.75 0.82	60.75 60.00	7.63 5.83	0.00	150.0 150.0	± 9.6 %
CAF	MHz, 16-QAM)	1		00.07	0.05		450.0	<u> </u>
		Y	0.92	60.25	6.35		150.0	
4044**	LTC EDD (00 ED)(4 400) DD 44	Z	1.12	61.59	7.98	1 000	150.0	1000
10147- CAF	LTE-FDD (SC-FDMA, 100% RB, 1.4 MHz, 64-QAM)	X	0.84	60.00	5.89	0.00	150.0	±9.6 %
		Υ	0.96	60.55	6.61	 	150.0	
		Z	1.20	62.21	8.43		150.0	

10149- CAE	LTE-FDD (SC-FDMA, 50% RB, 20 MHz, 16-QAM)	Х	2.58	66.69	15.22	0.00	150,0	± 9.6 %
		Υ	2.74	67.63	15.87		150.0	
		Z	2.65	66.49	15.18		150.0	
10150- CAE	LTE-FDD (SC-FDMA, 50% RB, 20 MHz, 64-QAM)	Х	2.71	66.82	15.33	0.00	150.0	±9.6 %
		Y	2.87	67.69	15.94		150.0	
		Z	2.78	66.58	15.28		150.0	
10151- CAF	LTE-TDD (SC-FDMA, 50% RB, 20 MHz, QPSK)	Х	4.58	74.10	19.83	3.98	65.0	± 9.6 %
		Y	5.45	77.40	21.46		65.0	
		Z	5.00	75.19	20.56		65.0	
10152- CAF	LTE-TDD (SC-FDMA, 50% RB, 20 MHz, 16-QAM)	Х	4.21	69.89	18.16	3.98	65.0	± 9.6 %
		Υ	4.65	71.84	19.30		65.0	
		Z	4.51	70.68	18.85		65.0	
10153- CAF	LTE-TDD (SC-FDMA, 50% RB, 20 MHz, 64-QAM)	Х	4.55	71.06	19.09	3.98	65.0	± 9.6 %
		Υ	5.01	72.96	20.18		65.0	
		Ζ	4.85	71.76	19.74		65.0	
10154- CAF	LTE-FDD (SC-FDMA, 50% RB, 10 MHz, QPSK)	Х	1.85	67.65	15.22	0.00	150.0	± 9.6 %
		Υ	2.10	69.48	16.44		150.0	
		Ζ	1.92	67.37	15.16		150.0	
10155- CAF	LTE-FDD (SC-FDMA, 50% RB, 10 MHz, 16-QAM)	Х	2.27	67.61	15.14	0.00	150.0	± 9.6 %
		Υ	2.50	69.00	16.15		150.0	
		Z	2.33	67.17	15.15		150.0	
10156- CAF	LTE-FDD (SC-FDMA, 50% RB, 5 MHz, QPSK)	Х	1.31	65.90	12.85	0.00	150.0	± 9.6 %
		Υ	1.64	68.88	14.94		150.0	
		Ζ	1.43	66.11	13.38		150.0	
10157- CAF	LTE-FDD (SC-FDMA, 50% RB, 5 MHz, 16-QAM)	Х	1.43	63.96	10.91	0.00	150.0	± 9.6 %
		Y	1.74	66.31	12.74		150.0	
		Z	1.63	64.73	11.94		150.0	
10158- CAF	LTE-FDD (SC-FDMA, 50% RB, 10 MHz, 64-QAM)	Х	2.42	67.89	15.35	0.00	150.0	± 9.6 %
		Υ	2.65	69.22	16.31		150.0	
		Z	2.48	67.46	15.37		150.0	<u> </u>
10159- CAF	LTE-FDD (SC-FDMA, 50% RB, 5 MHz, 64-QAM)	Х	1.49	64.13	11.04	0.00	150.0	± 9.6 %
		Y	1.82	66.66	12.95		150.0	
		Z	1.70	65.00	12.13		150.0	
10160- CAE	LTE-FDD (SC-FDMA, 50% RB, 15 MHz, QPSK)	Х	2.41	67.89	15.65	0.00	150.0	± 9.6 %
		Υ	2.60	69.05	16.44		150.0	
4.6.7		Z	2.48	67.64	15.56		150.0	
10161- CAE	LTE-FDD (SC-FDMA, 50% RB, 15 MHz, 16-QAM)	X	2.59	66.74	15.14	0.00	150.0	± 9.6 %
		Υ	2.76	67.68	15.82		150.0	
		Ζ	2.66	66.50	15.14		150.0	
10162- CAE	LTE-FDD (SC-FDMA, 50% RB, 15 MHz, 64-QAM)	Х	2.70	67.00	15.31	0.00	150.0	± 9.6 %
		Υ	2.87	67.91	15.97		150.0	
		Z	2.77	66.73	15.29		150.0	
10166- CAF	LTE-FDD (SC-FDMA, 50% RB, 1.4 MHz, QPSK)	Х	2.91	67.87	18.41	3.01	150.0	± 9.6 %
		Υ	3.09	68.81	18.75		150.0	
		Ζ	3.17	68.75	19.02		150.0	
			0.11	00110				
10167- CAF	LTE-FDD (SC-FDMA, 50% RB, 1.4 MHz, 16-QAM)	X	3.24	69.92	18.52	3.01	150.0	± 9.6 %
						3.01		± 9.6 %

10168- CAF	LTE-FDD (SC-FDMA, 50% RB, 1.4 MHz, 64-QAM)	Х	3.66	72.66	20.22	3.01	150.0	± 9.6 %
		Υ	4.14	74.51	20.83		150.0	
		Z	4.11	73.91	20.95		150.0	
10169- CAE	LTE-FDD (SC-FDMA, 1 RB, 20 MHz, QPSK)	Х	2.32	65.83	17.44	3.01	150.0	± 9.6 %
		Υ	2.49	67.28	18.07		150.0	
		Z	2.46	66.70	18.14		150.0	
10170- CAE	LTE-FDD (SC-FDMA, 1 RB, 20 MHz, 16-QAM)	X	2.74	70.01	19.35	3.01	150.0	± 9.6 %
		Y	3.21	72.95	20.48		150.0	
10171-	LTE-FDD (SC-FDMA, 1 RB, 20 MHz,	Z	3.00	71.51	20.32 16.58	3.01	150.0	1000
AAE	64-QAM)	Ŷ	2.31	66.53 68.93		3.01	150.0	± 9.6 %
		Z	2.50	67.67	17.60 17.42		150.0 150.0	
10172-	LTE-TDD (SC-FDMA, 1 RB, 20 MHz,	X	2.90	74.23	22.35	6.02	65.0	± 9.6 %
CAF	QPSK)	Ŷ	3.68	79.90	24.98	0.02	65.0	19.0 %
		Z	3.91	80.19	25.56		65.0	
10173-	LTE-TDD (SC-FDMA, 1 RB, 20 MHz,	X	3.91	78.79	25.56	6.02	65.0	± 9,6 %
CAF	16-QAM)	Y		89.50	26.38	0.02	65.0	T 2'O 40
		Z	6,85 6.70	89.50	26.38		65.0	
10174-	LTE-TDD (SC-FDMA, 1 RB, 20 MHz,	X	2.90	73.28	19.67	6.02	65.0	± 9.6 %
CAF	64-QAM)	Y	5.51	84.77	24.11	0.02	65.0	1 9.0 %
		Z	4.93	82.66	24.11		65.0	
10175- CAF	LTE-FDD (SC-FDMA, 1 RB, 10 MHz, QPSK)	X	2.30	65.58	17.20	3.01	150.0	± 9.6 %
OAI	- Qi Oily	Y	2.47	67.02	17.83		150.0	
		Z	2.44	66.43	17.89		150.0	
10176- CAF	LTE-FDD (SC-FDMA, 1 RB, 10 MHz, 16-QAM)	X	2.74	70.03	19.36	3.01	150.0	± 9.6 %
0,11	10 00 1111	Y	3.21	72.97	20.49		150.0	
		Z	3.00	71.53	20.33		150.0	
10177- CAH	LTE-FDD (SC-FDMA, 1 RB, 5 MHz, QPSK)	X	2.31	65.68	17.27	3.01	150.0	± 9.6 %
		Υ	2.48	67.13	17.91		150.0	
		Z	2.45	66.56	17.98		150.0	
10178- CAF	LTE-FDD (SC-FDMA, 1 RB, 5 MHz, 16-QAM)	Х	2.73	69.91	19.28	3.01	150.0	± 9.6 %
		Υ	3.19	72.83	20.41		150.0	
		Z	2.98	71.36	20.23		150.0	
10179- CAF	LTE-FDD (SC-FDMA, 1 RB, 10 MHz, 64-QAM)	Х	2.50	68.14	17.82	3.01	150.0	± 9.6 %
		Υ	2.89	70.84	18.91		150.0	
		Z	2.72	69.48	18.74		150.0	
10180- CAF	LTE-FDD (SC-FDMA, 1 RB, 5 MHz, 64-QAM)	X	2.31	66.50	16.56	3.01	150.0	± 9.6 %
		Y	2.63	68.90	17.57		150.0	
40	1 TT CDD (00 TT)	Z	2.50	67.63	17.39		150.0	1000
10181- CAE	LTE-FDD (SC-FDMA, 1 RB, 15 MHz, QPSK)	Х	2.31	65.67	17.27	3.01	150.0	± 9.6 %
		Y	2.48	67.11	17.90		150.0	
10182-	LTE-FDD (SC-FDMA, 1 RB, 15 MHz,	Z X	2.45 2.73	66.54 69.88	17.97 19.27	3.01	150.0 150.0	± 9.6 %
CAE	16-QAM)	+	2.40	70.04	20.40		150.0	
~		Y	3.19	72.81	20.40	-	150.0	
10183-	LTE-FDD (SC-FDMA, 1 RB, 15 MHz,	Z	2.98 2.31	71.34 66.48	20.21 16.55	3.01	150.0	± 9.6 %
AAD	64-QAM)			_1				
		Y	2.63	68.87	17.56	ļ	150.0	
		Z	2.49	67.61	17.37		150.0	1

10184- CAE	LTE-FDD (SC-FDMA, 1 RB, 3 MHz, QPSK)	X	2.32	65.70	17.29	3.01	150.0	± 9.6 %
		Y	2.49	67.15	17.92	1	150.0	
·······		Z	2.46	66.58	17.99		150.0	
10185- CAE	LTE-FDD (SC-FDMA, 1 RB, 3 MHz, 16-QAM)	Х	2.74	69.95	19.31	3.01	150.0	± 9.6 %
		Υ	3.20	72.88	20.43		150.0	
		Z	2,99	71.41	20.26		150.0	
10186- AAE	LTE-FDD (SC-FDMA, 1 RB, 3 MHz, 64-QAM)	X	2.32	66.53	16.58	3.01	150.0	± 9.6 %
	~	Υ	2.64	68.94	17.60		150.0	
40407	1. T	Z	2.51	67.67	17.41		150.0	
10187- CAF	LTE-FDD (SC-FDMA, 1 RB, 1.4 MHz, QPSK)	Х	2.33	65.78	17.37	3.01	150.0	± 9.6 %
		Υ	2.50	67.22	18.00		150.0	
40400	LTE FOR (OG FORM) (FOR A SHIP)	Z	2.47	66.64	18.07		150.0	
10188- CAF	LTE-FDD (SC-FDMA, 1 RB, 1.4 MHz, 16-QAM)	X	2.80	70.47	19.65	3.01	150.0	± 9.6 %
		Υ	3.29	73.46	20.79		150.0	
10100	LTE EDD (OC EDMA 4 ED	Z	3.07	72.01	20.64		150.0	
10189- AAF	LTE-FDD (SC-FDMA, 1 RB, 1.4 MHz, 64-QAM)	Х	2.35	66.85	16.82	3.01	150.0	± 9.6 %
		Y	2.69	69.31	17.86		150.0	
10193-	1555 000 44 (1550)	Z	2.55	68.03	17.68		150.0	
CAC	IEEE 802.11n (HT Greenfield, 6.5 Mbps, BPSK)	X	4.23	66.54	15.90	0.00	150.0	± 9.6 %
		Y	4.33	66.90	16.14		150.0	
10194-	FEET 900 44- /UT O 5 11 00 NII	Z	4.32	66.32	15.87		150.0	
CAC	IEEE 802.11n (HT Greenfield, 39 Mbps, 16-QAM)	Х	4.36	66.75	16.04	0.00	150.0	± 9.6 %
		Υ	4.47	67.12	16.27		150.0	
40405		Z	4.47	66.58	16.01		150.0	
10195- CAC	IEEE 802.11n (HT Greenfield, 65 Mbps, 64-QAM)	Х	4.39	66.76	16.05	0.00	150.0	± 9.6 %
		Υ	4.50	67.13	16.28		150.0	
40400	IEEE 000 (4 (UE)	Z	4.50	66.61	16.03		150.0	
10196- CAC	IEEE 802.11n (HT Mixed, 6.5 Mbps, BPSK)	Х	4.21	66.52	15.87	0.00	150.0	± 9.6 %
		Υ	4.32	66.89	16.12		150.0	
40407	JEEE 000 44 WEAR	Z	4.31	66.33	15.87		150.0	
10197- CAC	IEEE 802.11n (HT Mixed, 39 Mbps, 16-QAM)	Х	4.37	66.75	16.04	0.00	150.0	± 9.6 %
	1	Y	4.48	67.12	16.28		150.0	
10100	JEET 900 44- (UTAP)	Z	4.48	66.59	16.02		150.0	
10198- CAC	IEEE 802.11n (HT Mixed, 65 Mbps, 64-QAM)	X	4.38	66.75	16.05	0.00	150.0	± 9.6 %
		Y	4.50	67.13	16.28		150.0	
10219-	DEEE 900 440 /UTAN L TOOM	Z	4.50	66.62	16.04		150.0	
CAC CAC	IEEE 802.11n (HT Mixed, 7.2 Mbps, BPSK)	×	4.16	66.56	15.85	0.00	150.0	± 9.6 %
		Y	4.27	66.93	16.10		150.0	
10220	IEEE 900 44- (UT by 1 10 0 0)	Z	4.26	66.35	15.83		150.0	
10220- CAC	IEEE 802.11n (HT Mixed, 43.3 Mbps, 16-QAM)	Х	4.36	66.72	16.03	0.00	150.0	± 9.6 %
······································		Υ	4.47	67.08	16.26		150.0	
10224	IEEE 000 44- (I)This is 70 0 his	Z	4.47	66.56	16.01		150.0	
10221- CAC	IEEE 802.11n (HT Mixed, 72.2 Mbps, 64-QAM)	X	4.40	66.71	16.04	0.00	150.0	± 9.6 %
		Υ	4.51	67.07	16.27		150.0	
10000	IEEE 900 445 (UTAE - 1 45 A	Ζ	4.51	66.56	16.03		150.0	
10222- CAC	IEEE 802.11n (HT Mixed, 15 Mbps, BPSK)	Х	4.80	66.80	16.23	0.00	150.0	± 9.6 %
		Y	4.88	67.12	16.39		150.0	
		Ζ	4.89	66.72			100.0	

10223- CAC	IEEE 802.11n (HT Mixed, 90 Mbps, 16- QAM)	X	5.04	66.95	16.32	0.00	150.0	± 9.6 %
		Y	5.14	67.29	16.49		150.0	
		Ż	5.18	66.99	16.36		150.0	
10224- CAC	IEEE 802.11n (HT Mixed, 150 Mbps, 64-QAM)	X	4.84	66.92	16,22	0.00	150.0	± 9.6 %
		Υ	4.92	67.24	16.38		150.0	
		Z	4.93	66.82	16.18		150.0	
10225- CAB	UMTS-FDD (HSPA+)	Х	2.46	65.56	14.20	0.00	150.0	± 9.6 %
		Y	2.62	66.44	14.96		150.0	
		Z	2.55	65.41	14.45		150.0	
10226- CAA	LTE-TDD (SC-FDMA, 1 RB, 1.4 MHz, 16-QAM)	X	4.12	79.74	22.87	6.02	65.0	± 9.6 %
		Υ	7.38	90.96	26.97		65.0	
		Z	7.19	90.56	27.66		65.0	
10227- CAA	LTE-TDD (SC-FDMA, 1 RB, 1.4 MHz, 64-QAM)	X	4.10	78.95	21.90	6.02	65.0	± 9.6 %
		Y	7.43	89.71	25.78		65.0	
		Z	7.75	90.70	26.99		65.0	
10228- CAA	LTE-TDD (SC-FDMA, 1 RB, 1.4 MHz, QPSK)	X	3.12	75.94	23.15	6.02	65.0	± 9.6 %
		Υ	4.06	82.01	25.85		65.0	
		Z	4.25	82.24	26.47		65.0	
10229- CAC	LTE-TDD (SC-FDMA, 1 RB, 3 MHz, 16-QAM)	X	3.94	78.88	22.44	6.02	65.0	± 9.6 %
		Y	6.91	89.62	26.42		65.0	
		Z	6.76	89.24	27.11		65.0	
10230- CAC	LTE-TDD (SC-FDMA, 1 RB, 3 MHz, 64-QAM)	X	3.89	78.03	21.47	6.02	65.0	± 9.6 %
		Y	6.86	88.27	25.23		65.0	
		Z	7.16	89.19	26.40		65.0	
10231- CAC	LTE-TDD (SC-FDMA, 1 RB, 3 MHz, QPSK)	X	3.03	75.32	22.81	6.02	65.0	± 9.6 %
		Υ	3.92	81.25	25.48		65.0	
		Z	4.10	81.44	26.07		65.0	
10232- CAE	LTE-TDD (SC-FDMA, 1 RB, 5 MHz, 16-QAM)	Х	3.94	78.86	22.44	6.02	65.0	± 9.6 %
		Υ	6.89	89.60	26.42		65.0	
		Z	6.74	89.21	27,10		65.0	
10233- CAE	LTE-TDD (SC-FDMA, 1 RB, 5 MHz, 64-QAM)	X	3.88	77.99	21.46	6.02	65.0	± 9.6 %
		Υ	6.83	88.22	25.21		65.0	
		Z	7.13	89.13	26.38		65.0	
10234- CAE	LTE-TDD (SC-FDMA, 1 RB, 5 MHz, QPSK)	X	2.96	74.84	22.48	6.02	65.0	± 9.6 %
		Υ	3.82	80.66	25.12		65.0	
		Z	4.00	80.82	25.70		65.0	
10235- CAE	LTE-TDD (SC-FDMA, 1 RB, 10 MHz, 16-QAM)	Х	3.94	78.87	22.44	6.02	65.0	± 9.6 %
		Υ	6.90	89.63	26.43		65.0	
		Z	6.75	89.23	27.11	ļ <u>.</u>	65.0	
10236- CAE	LTE-TDD (SC-FDMA, 1 RB, 10 MHz, 64-QAM)	X	3.92	78.11	21.50	6.02	65.0	± 9.6 %
		Υ	6.93	88.43	25.27		65.0	
10237-	LTE-TDD (SC-FDMA, 1 RB, 10 MHz,	Z	7.23 3.03	89.34 75.32	26.44 22.81	6.02	65.0 65.0	± 9.6 %
CAE	QPSK)	+-;	2 00	04.07	25.40		650	
		Y	3.92	81.27	25,49		65.0	
10000	LITE TOD /CC EDMA 4 DD 45 MU-	Z	4.10	81.45	26.08	6.00	65.0	1060/
10238- CAE	LTE-TDD (SC-FDMA, 1 RB, 15 MHz, 16-QAM)	X	3.93	78.83	22.43	6.02	65.0	± 9.6 %
		Y	6.87	89.57	26.41		65.0	
		Z	6.72	89.17	27.08	I	65.0	

10239- CAE	LTE-TDD (SC-FDMA, 1 RB, 15 MHz, 64-QAM)	Х	3.87	77.95	21.45	6.02	65.0	± 9,6 %
		Y	6.80	88.17	25.20		65.0	
		Z	7.10	89.08	26.37		65.0	
10240- CAE	LTE-TDD (SC-FDMA, 1 RB, 15 MHz, QPSK)	Х	3.02	75.30	22.81	6.02	65.0	± 9.6 %
		Υ	3.91	81.25	25.48		65.0	
		Z	4.09	81.42	26.07		65.0	
10241- CAA	LTE-TDD (SC-FDMA, 50% RB, 1.4 MHz, 16-QAM)	Х	5.47	76.60	23.52	6.98	65.0	± 9.6 %
		Y	6.28	79.70	24.95		65.0	
		Z	6.08	77.98	24.56		65.0	
10242- CAA	LTE-TDD (SC-FDMA, 50% RB, 1.4 MHz, 64-QAM)	Х	5.17	75.55	22.99	6.98	65.0	± 9.6 %
		Υ	5.96	78.71	24.47		65.0	
		Ζ	5.82	77.10	24.09		65.0	
10243- CAA	LTE-TDD (SC-FDMA, 50% RB, 1.4 MHz, QPSK)	Х	4.47	72.66	22.57	6.98	65.0	± 9.6 %
		Υ	4.85	74.66	23.64		65.0	
400.1		Z	4.89	73.70	23.43		65.0	
10244- CAC	LTE-TDD (SC-FDMA, 50% RB, 3 MHz, 16-QAM)	Х	2.59	65.60	11.95	3.98	65.0	± 9.6 %
		Υ	3.16	68.30	13.59		65.0	
		Z	3.94	71.58	16.14		65.0	
10245- CAC	LTE-TDD (SC-FDMA, 50% RB, 3 MHz, 64-QAM)	X	2.56	65.23	11.69	3.98	65.0	± 9,6 %
		Υ	3.08	67.71	13.25		65.0	
***************************************		Ζ	3.80	70.75	15.70		65.0	
10246- CAC	LTE-TDD (SC-FDMA, 50% RB, 3 MHz, QPSK)	Х	2.30	67.33	13.29	3.98	65.0	± 9.6 %
		Υ	3.40	73.14	16.55		65.0	
		Z	3.20	71.92	16.41		65.0	
10247- CAE	LTE-TDD (SC-FDMA, 50% RB, 5 MHz, 16-QAM)	Х	2,93	67.28	14.07	3.98	65.0	± 9.6 %
		Υ	3.57	70.51	16.14	***************************************	65.0	
		Z	3.50	69.72	16.15	***************************************	65.0	
10248- CAE	LTE-TDD (SC-FDMA, 50% RB, 5 MHz, 64-QAM)	Х	2.93	66.83	13.84	3.98	65.0	± 9.6 %
		Υ	3.51	69.74	15.76		65.0	
		Z	3,49	69.17	15.87		65.0	
10249- CAE	LTE-TDD (SC-FDMA, 50% RB, 5 MHz, QPSK)	Х	3.40	72.89	17.31	3.98	65.0	± 9.6 %
		Υ	5.05	79.62	20.60		65.0	
		Ζ	4.35	76.73	19.72		65.0	
10250- CAE	LTE-TDD (SC-FDMA, 50% RB, 10 MHz, 16-QAM)	Х	4.07	71.77	18.68	3.98	65.0	± 9.6 %
		Υ	4.65	74.35	20.17		65.0	
40054	LITE TOP (00 To 10	Z	4,43	72.91	19.73		65.0	
10251- CAE	LTE-TDD (SC-FDMA, 50% RB, 10 MHz, 64-QAM)	Х	3.86	69.66	17.25	3.98	65.0	± 9.6 %
		Υ	4.37	71.98	18.68		65.0	
400=0		Ζ	4.24	70.85	18.35		65.0	
10252- CAE	LTE-TDD (SC-FDMA, 50% RB, 10 MHz, QPSK)	Х	4.28	75.56	20.13	3.98	65.0	±9.6 %
		Y	5.50	80.28	22.41		65.0	
40050	LTE TOD (OO TO)	Ζ	4.84	77.34	21,32		65.0	
10253- CAE	LTE-TDD (SC-FDMA, 50% RB, 15 MHz, 16-QAM)	Х	4.17	69.62	17.88	3,98	65.0	±9.6 %
		Υ	4.59	71.50	19.03		65.0	
40054	LTE TER (OO TEXT	Ζ	4.46	70.34	18.61		65.0	
10254- CAE	LTE-TDD (SC-FDMA, 50% RB, 15 MHz, 64-QAM)	Х	4.46	70.60	18.66	3.98	65.0	± 9.6 %
		Υ	4.90	72.45	19.77		65.0	
	1	Ζ	4.75	71.28	19.37		65,0	

10255- CAE	LTE-TDD (SC-FDMA, 50% RB, 15 MHz, QPSK)	Х	4.40	73.51	19.69	3.98	65.0	± 9.6 %
	1	Y	5.16	76.59	21.27		65.0	
		Ż	4.77	74.49	20.43		65.0	
10256- CAA	LTE-TDD (SC-FDMA, 100% RB, 1.4 MHz, 16-QAM)	Х	1.88	62.21	8.80	3.98	65.0	± 9.6 %
		Y	2.16	63.72	9.95		65.0	
		Z	2.68	66.18	12.27		65.0	
10257- CAA	LTE-TDD (SC-FDMA, 100% RB, 1.4 MHz, 64-QAM)	Х	1.87	61.92	8.53	3.98	65.0	± 9.6 %
		Υ	2.13	63.28	9.61		65.0	
		Z	2.60	65.47	11.78		65.0	
10258- CAA	LTE-TDD (SC-FDMA, 100% RB, 1.4 MHz, QPSK)	Х	1.63	62.98	9.76	3.98	65.0	± 9.6 %
***************************************		Y	2.11	66.24	12.11		65.0	
		Z	2.20	66.42	12.68		65.0	
10259- CAC	LTE-TDD (SC-FDMA, 100% RB, 3 MHz, 16-QAM)	X	3.37	69.09	15.81	3.98	65.0	± 9.6 %
		Υ	4.03	72.21	17.73		65.0	
		Z	3.88	71.08	17.53		65.0	
10260- CAC	LTE-TDD (SC-FDMA, 100% RB, 3 MHz, 64-QAM)	X	3.41	68.89	15.70	3.98	65.0	± 9.6 %
		Y	4.05	71.86	17.55		65.0	
10001		Z	3.92	70.83	17.40		65.0	
10261- CAC	LTE-TDD (SC-FDMA, 100% RB, 3 MHz, QPSK)	X	3.65	73.54	18.24	3.98	65.0	± 9.6 %
		Y	4.99	79.08	21.01		65.0	
10000		Z	4.36	76.25	20.08		65.0	
10262- CAE	LTE-TDD (SC-FDMA, 100% RB, 5 MHz, 16-QAM)	Х	4.05	71.68	18.62	3.98	65.0	± 9.6 %
		Υ	4.63	74.27	20.11		65.0	
		Z	4.42	72.84	19.67		65.0	
10263- CAE	LTE-TDD (SC-FDMA, 100% RB, 5 MHz, 64-QAM)	Х	3.85	69.65	17.25	3.98	65.0	± 9.6 %
		Y	4.36	71.96	18.67		65.0	
***************************************		Z	4.23	70.83	18.35		65.0	
10264- CAE	LTE-TDD (SC-FDMA, 100% RB, 5 MHz, QPSK)	X	4.23	75.35	20.01	3.98	65.0	± 9.6 %
		Y	5.43	80.04	22.29		65.0	
		Z	4.79	77.13	21.21		65.0	
10265- CAE	LTE-TDD (SC-FDMA, 100% RB, 10 MHz, 16-QAM)	Х	4.21	69.90	18.16	3.98	65.0	± 9.6 %
		Υ	4.65	71.84	19.30		65.0	1
		Z	4.51	70.68	18.86		65.0	
10266- CAE	LTE-TDD (SC-FDMA, 100% RB, 10 MHz, 64-QAM)	X	4.55	71.05	19.08	3.98	65.0	± 9.6 %
		Υ	5.00	72.95	20.16		65.0	
		Z	4.85	71.75	19.72		65.0	1
10267- CAE	LTE-TDD (SC-FDMA, 100% RB, 10 MHz, QPSK)	Х	4.57	74.06	19.81	3.98	65.0	± 9.6 %
		Υ	5.43	77.35	21.43		65.0	
		Z	4.99	75.14	20.54		65.0	
10268- CAE	LTE-TDD (SC-FDMA, 100% RB, 15 MHz, 16-QAM)	X	4.89	70.28	18.92	3.98	65.0	± 9.6 %
		Υ	5.29	71.90	19.82		65.0	
		Z	5.16	70.86	19.41	<u> </u>	65.0	_
10269- CAE	LTE-TDD (SC-FDMA, 100% RB, 15 MHz, 64-QAM)	Х	4.93	70.03	18.82	3.98	65.0	± 9.6 %
		Υ	5.31	71.54	19.69		65.0	
		Z	5.18	70.53	19.29		65.0	
10270- CAE	LTE-TDD (SC-FDMA, 100% RB, 15 MHz, QPSK)	X	4.82	72.26	19.25	3.98	65.0	± 9.6 %
		Y	5.40	74.50	20.39		65.0	
		Z	5.12	72.93	19.74		65.0	

10274- CAB	UMTS-FDD (HSUPA, Subtest 5, 3GPP Rel8.10)	X	2.30	66.08	14.21	0.00	150.0	± 9.6 %
		Y	2.48	67,13	15.07		150.0	
		Z	2.37	65.78	14.35		150.0	
10275- CAB	UMTS-FDD (HSUPA, Subtest 5, 3GPP Rel8.4)	X	1.33	66.42	14.09	0.00	150.0	± 9.6 %
		Υ	1.55	68.66	15.67		150.0	
		Z	1.35	65.99	13.99		150.0	
10277- CAA	PHS (QPSK)	X	1.44	58.96	4.35	9.03	50.0	± 9.6 %
		Υ	1.29	58.94	4.16		50.0	
40070		Z	1.60	59.77	5.29		50.0	
10278- CAA	PHS (QPSK, BW 884MHz, Rolloff 0.5)	Х	2.42	63.55	9.32	9.03	50.0	± 9.6 %
		Υ	2.50	65.00	10.23		50.0	
40070	DUO (ODOK DW OO WILL DU KO OO)	Z	3.00	66.61	11.73		50.0	
10279- CAA	PHS (QPSK, BW 884MHz, Rolloff 0.38)	X	2.47	63.72	9.48	9.03	50.0	± 9.6 %
		Υ	2.58	65.28	10.45		50.0	
10200	CDMA2000 DOL COST 5 25	Z	3.09	66.89	11.94		50.0	
10290- AAB	CDMA2000, RC1, SO55, Full Rate	X	0.64	61.56	7.87	0.00	150.0	± 9.6 %
		Y	0.98	65.79	11.09		150.0	
10291-	CDMACOCO DOS COSE E II D 4	Z	0.84	63.19	9.57		150.0	
AAB	CDMA2000, RC3, SO55, Full Rate	X	0.41	60.33	6.79	0.00	150.0	± 9.6 %
		Y	0.62	64.18	10.12		150.0	
10292-	CDM42000 DC2 CO20 F. # D-4	Z	0.50	61.40	8.20		150.0	
AAB	CDMA2000, RC3, SO32, Full Rate	Х	0.46	61.89	7.99	0.00	150.0	± 9.6 %
		Υ	1.01	70.37	13.40		150.0	
40000		Z	0.57	63.19	9.51		150.0	
10293- AAB	CDMA2000, RC3, SO3, Full Rate	Х	0.64	65.03	10.07	0.00	150.0	± 9.6 %
		Υ	4.97	89.66	20.54		150.0	
40005	ODIMAGOS DOLOGO VICE	Z	0.76	66.38	11.57		150.0	
10295- AAB	CDMA2000, RC1, SO3, 1/8th Rate 25 fr.	Х	14.73	88.54	22.30	9.03	50.0	± 9.6 %
		Υ	21.95	97.75	26.07		50.0	
40007		Z	14.97	91.80	24.79		50.0	
10297- AAD	LTE-FDD (SC-FDMA, 50% RB, 20 MHz, QPSK)	X	2.34	68.34	15.82	0.00	150.0	±9.6 %
		<u> Y</u>	2.58	69.89	16.76		150.0	
10298-	LTE EDD (CO EDMA CON ED O MIL		2.40	68.08	15.64		150.0	
AAD	LTE-FDD (SC-FDMA, 50% RB, 3 MHz, QPSK)	Х	0.86	62.29	9.16	0.00	150.0	± 9.6 %
		Y	1.16	65.45	11.69		150.0	
10299-	LTE EDD (SC EDMA 500) DD 3 MUL	Z	1.05	63.56	10.60		150.0	
AAD	LTE-FDD (SC-FDMA, 50% RB, 3 MHz, 16-QAM)	Х	1.14	61.76	8.21	0.00	150.0	± 9.6 %
		Y	1.41	63.51	9.50		150.0	
10300-	LTE EDD (CC EDMA FOR DD CAN)	Z	1.73	65.72	11.49		150.0	
AAD	LTE-FDD (SC-FDMA, 50% RB, 3 MHz, 64-QAM)	X	0.97	60.07	6.55	0.00	150.0	±9.6 %
	<u> </u>	Y	1.14	61.11	7.49		150.0	****
10301- AAA	IEEE 802.16e WIMAX (29:18, 5ms,	Z X	1.33 4.13	62.21 64.55	8.89 16.56	4.17	150.0 50.0	± 9.6 %
///	10MHz, QPSK, PUSC)	 	4.00	05.00	4			
		Y	4.26	65.00	16.97	·	50.0	
10302-	IEEE 802.16e WIMAX (29:18, 5ms,	Z	4.39	64.86	16.90	4	50.0	
AAA	10MHz, QPSK, PUSC, 3 CTRL symbols)	Х	4.66	65.38	17.39	4.96	50.0	±9.6 %
		Y	4.76	65.70	17.72		50.0	
		Z	4.88	65.46	17.59		50.0	

10303-	IEEE 802.16e WiMAX (31:15, 5ms,	T V T	A AE	65.06	47.40	4.00	E0.0	1000
AAA	10MHz, 64QAM, PUSC)	X	4.45	65.36	17.40	4.96	50.0	± 9.6 %
		Υ	4.51	65.30	17.48		50.0	
		Z	4.62	65.06	17.37		50.0	
10304- AAA	IEEE 802.16e WIMAX (29:18, 5ms, 10MHz, 64QAM, PUSC)	X	4.25	64.98	16.73	4.17	50.0	± 9.6 %
		Y	4.36	65.33	17.07		50.0	
		Z	4.45	64.98	16.90		50.0	
10305- AAA	IEEE 802.16e WIMAX (31:15, 10ms, 10MHz, 64QAM, PUSC, 15 symbols)	Х	3.81	66.28	17.81	6.02	35.0	± 9.6 %
		Y	3.76	65.91	18.03		35.0	
10306- AAA	IEEE 802.16e WiMAX (29:18, 10ms, 10MHz, 64QAM, PUSC, 18 symbols)	X	4.04 4.18	66.66 65.73	18.48 17.92	6.02	35.0 35.0	± 9.6 %
		Y	4.17	65.55	18.11		35.0	
		Z	4.39	65.94	18.38		35.0	
10307- AAA	IEEE 802.16e WIMAX (29:18, 10ms, 10MHz, QPSK, PUSC, 18 symbols)	Х	4.05	65.69	17.78	6.02	35.0	± 9.6 %
		Υ	4.04	65.48	17.96		35.0	
40000		Z	4.27	65.96	18.27		35.0	
10308- AAA	IEEE 802.16e WIMAX (29:18, 10ms, 10MHz, 16QAM, PUSC)	X	4.03	65.87	17.91	6.02	35.0	± 9.6 %
		Y	4.01	65.64	18.09		35.0	
10200	IEEE 802.16e WIMAX (29:18, 10ms,	Z	4.25	66.15	18.40	6.00	35.0	1000
10309- AAA	10MHz, 16QAM, AMC 2x3, 18 symbols)	X	4.18	65.77	18.00	6.02	35.0	± 9.6 %
		Y Z	4.19 4.42	65.61	18.20 18.49		35.0 35.0	
10310- AAA	IEEE 802.16e WiMAX (29:18, 10ms, 10MHz, QPSK, AMC 2x3, 18 symbols)	X	4.13	66.06 65.78	17.90	6.02	35.0	± 9.6 %
7001	TOWNIE, QUOIN, MINO EXO, TO SYMBOIS	Y	4.12	65.57	18.08		35.0	
		Z	4.34	65.98	18.35		35.0	
10311- AAD	LTE-FDD (SC-FDMA, 100% RB, 15 MHz, QPSK)	Х	2.69	67.62	15.56	0.00	150.0	± 9.6 %
		Υ	2.94	69.08	16.39		150.0	
		Z	2.75	67.40	15.38		150.0	
10313- AAA	iDEN 1:3	X	1.80	67.21	13.40	6.99	70.0	± 9.6 %
		Υ	2.78	73.35	16.36		70.0	
		Z	2.09	69.09	14.51		70.0	
10314- AAA	IDEN 1:6	X	3.26	75.39	19.57	10.00	30.0	± 9.6 %
		Y	5.56	85.97	24.05		30.0	
10315- AAB	IEEE 802.11b WiFi 2.4 GHz (DSSS, 1 Mbps, 96pc duty cycle)	X	4.04 0.96	79.23 62.72	21.39 14.16	0.17	30.0 150.0	± 9.6 %
	C-1	Y	1.05 0.96	63.94 62.45	15.22 14.04		150.0 150.0	
10316- AAB	IEEE 802.11g WiFi 2.4 GHz (ERP- OFDM, 6 Mbps, 96pc duty cycle)	X	4.24	66.42	15.96	0.17	150.0	± 9.6 %
		Υ	4.35	66.80	16.22		150.0	
		Z	4.36	66.32	16.01		150.0	
10317- AAC	IEEE 802.11a WiFi 5 GHz (OFDM, 6 Mbps, 96pc duty cycle)	Х	4.24	66.42	15.96	0.17	150.0	± 9.6 %
		Y	4.35	66.80	16.22		150.0	
10400- AAD	IEEE 802.11ac WiFi (20MHz, 64-QAM, 99pc duty cycle)	Z X	4.36 4.31	66.32 66.71	16.01 15.99	0.00	150.0 150.0	± 9.6 %
	oope duty cyole)	Y	4.43	67.11	16.24		150.0	
		Z	4.43	66.60	15.99		150.0	
10401- AAD	IEEE 802.11ac WiFi (40MHz, 64-QAM, 99pc duty cycle)	X	4.98	66.52	16.05	0.00	150.0	±9.6 %
	1	Υ	5.08	66.87	16.24		150.0	
		Z	5.16	66.70	16.18		150.0	

10402- AAD	IEEE 802.11ac WiFi (80MHz, 64-QAM, 99pc duty cycle)	Х	5.36	67.14	16.28	0.00	150.0	± 9.6 %
		Υ	5.44	67.45	16.42		150.0	
		Z	5.45	67.07	16.25		150.0	
10403- AAB	CDMA2000 (1xEV-DO, Rev. 0)	Х	0.64	61.56	7.87	0.00	115.0	± 9.6 %
		Υ	0.98	65.79	11.09		115.0	
		Z	0.84	63.19	9.57		115.0	
10404- AAB	CDMA2000 (1xEV-DO, Rev. A)	Х	0.64	61.56	7.87	0.00	115.0	± 9.6 %
		Υ	0.98	65.79	11.09		115.0	
40400	001440000 000 0000 0040 0	Z	0.84	63.19	9.57		115.0	
10406- AAB	CDMA2000, RC3, SO32, SCH0, Full Rate	Х	100.00	119.53	28.08	0.00	100.0	± 9.6 %
		Y	100.00	115.68	26.57		100.0	
10410-	LTC TDD (CC CDMA 4 DD 40 ML)	Z	100.00	126.19	31.47		100.0	
AAE	LTE-TDD (SC-FDMA, 1 RB, 10 MHz, QPSK, UL Subframe=2,3,4,7,8,9, Subframe Conf=4)	X	2.86	79.80	18.70	3,23	80.0	± 9.6 %
		Υ	25.09	107.33	26.44		80.0	
10415		Z	100.00	133.23	34.42		80.0	
10415- AAA	IEEE 802.11b WiFi 2.4 GHz (DSSS, 1 Mbps, 99pc duty cycle)	Х	0.92	62.32	13.80	0.00	150.0	± 9.6 %
		Υ	1.00	63.42	14.80		150.0	
10110	1	Z	0.91	61.96	13.60		150.0	
10416- AAA	IEEE 802.11g WiFi 2.4 GHz (ERP- OFDM, 6 Mbps, 99pc duty cycle)	X	4.22	66.50	15.96	0.00	150.0	± 9.6 %
		Υ	4.32	66.87	16.21		150.0	
40447	1555 000 (4 # 14/5) 5 O	Z	4.32	66.33	15.95		150.0	
10417- AAB	IEEE 802.11a/h WiFi 5 GHz (OFDM, 6 Mbps, 99pc duty cycle)	Х	4.22	66.50	15.96	0.00	150.0	± 9.6 %
		Υ	4.32	66.87	16.21		150.0	
10418-	IEEE 000 44 - MEEI 0 4 OUL (DOOD	Z	4.32	66.33	15.95		150.0	· · · · · · · · · · · · · · · · · · ·
AAA	IEEE 802.11g WiFi 2.4 GHz (DSSS- OFDM, 6 Mbps, 99pc duty cycle, Long preambule)	Х	4.21	66.71	16.02	0.00	150.0	± 9.6 %
		Υ	4.32	67.09	16.27		150.0	
		Ζ	4.31	66.51	15.99		150.0	
10419- AAA	IEEE 802.11g WiFi 2.4 GHz (DSSS- OFDM, 6 Mbps, 99pc duty cycle, Short preambule)	X	4.23	66.64	16.01	0.00	150.0	± 9.6 %
		Υ	4.34	67.01	16.25		150.0	
		Z	4.33	66.45	15.98	· · · · · · · · · · · · · · · · · · ·	150.0	
10422- AAB	IEEE 802.11n (HT Greenfield, 7.2 Mbps, BPSK)	X	4.33	66.62	16.03	0.00	150.0	± 9.6 %
		Υ	4.44	66.98	16.26		150.0	
40400	IEEE 000 44. 2 m o	Z	4.44	66.45	16.00		150.0	
10423- AAB	IEEE 802.11n (HT Greenfield, 43.3 Mbps, 16-QAM)	Х	4.45	66.86	16.11	0.00	150.0	± 9.6 %
· · · · · · · · · · · · · · · · · · ·		Y	4.56	67.23	16.34		150.0	
10424-	IEEE 902 445 /UT 0 5-11 70 C	Z	4.57	66.72	16.10		150.0	
AAB	IEEE 802.11n (HT Greenfield, 72.2 Mbps, 64-QAM)	Х	4.38	66.81	16.08	0.00	150.0	± 9.6 %
		Y	4.50	67.18	16.32		150.0	
10425-	IEEE 802.11n (HT Greenfield, 15 Mbps,	Z X	4.50 5.03	66.66 67.03	16.07 16.34	0.00	150.0 150.0	± 9.6 %
AAB	DESK)						450.0	
AAB	BPSK)	V	5 11	67 32 I	16 40		15/11/11 1	
AAB	bron,	Y Z	5.11 5.14	67.32 66.98	16.49 16.33		150.0	
10426- AAB	IEEE 802.11n (HT Greenfield, 90 Mbps,	Z X	5.11 5.14 5.06	67.32 66.98 67.16	16.49 16.33 16.40	0.00	150.0 150.0 150.0	± 9.6 %
10426-	·	Z	5.14	66.98	16.33	0.00	150.0	± 9.6 %

10427- AAB	IEEE 802.11n (HT Greenfield, 150 Mbps, 64-QAM)	Х	5.01	66.91	16.27	0.00	150.0	± 9.6 %
		Υ	5.09	67.19	16.41		150.0	
		Ζ	5.13	66.90	16.28		150.0	
10430- AAC	LTE-FDD (OFDMA, 5 MHz, E-TM 3.1)	Х	4.07	72.07	17.91	0.00	150.0	± 9.6 %
		Y	4,24	72.56	18.40		150.0	
		Z	4.04	71.02	17.78		150.0	
10431- AAC	LTE-FDD (OFDMA, 10 MHz, E-TM 3.1)	X	3.79	66.99	15.69	0.00	150.0	± 9.6 %
		Υ	3.94	67.49	16.09		150.0	
10100		Z	3.92	66.79	15.76		150.0	
10432- AAC	LTE-FDD (OFDMA, 15 MHz, E-TM 3.1)	X	4.13	66.89	15.96	0.00	150.0	± 9.6 %
		Y	4.26	67.30	16.25		150.0	
40400	LTE EDE (OFFILM COLD)	Z	4.25	66.71	15.96		150.0	
10433- AAC	LTE-FDD (OFDMA, 20 MHz, E-TM 3.1)	X	4.40	66.85	16.11	0.00	150.0	± 9.6 %
		Y	4.51	67.22	16.34		150.0	
10101	W ODMA (DO T	Z	4.51	66.70	16.09		150.0	
10434- AAA	W-CDMA (BS Test Model 1, 64 DPCH)	X	4.05	72.38	17.35	0.00	150.0	± 9.6 %
		Y	4.37	73.48	18.19		150.0	
4040=	LITE TOP (60 TPM)	Z	4.07	71.60	17.46		150.0	
10435- AAE	LTE-TDD (SC-FDMA, 1 RB, 20 MHz, QPSK, UL Subframe=2,3,4,7,8,9)	Х	2.72	79.05	18.38	3.23	80.0	± 9.6 %
		Y	21.44	105.07	25.81		80.0	
40447	1.75.500.4050444.5444.5	Z	100.00	132.91	34.27		80.0	
10447- AAC	LTE-FDD (OFDMA, 5 MHz, E-TM 3.1, Clipping 44%)	Х	2.96	66.34	14.12	0.00	150.0	± 9.6 %
		Υ	3.18	67.31	14.92		150.0	
		Z	3.13	66.39	14.53		150.0	
10448- AAC	LTE-FDD (OFDMA, 10 MHz, E-TM 3.1, Clippin 44%)	X	3.67	66.79	15.57	0.00	150.0	± 9.6 %
		Υ	3.81	67.30	15.97		150.0	
		Z	3.78	66.58	15.62		150.0	
10449- AAC	LTE-FDD (OFDMA, 15 MHz, E-TM 3.1, Cliping 44%)	X	3.98	66.71	15.86	0.00	150.0	± 9.6 %
		Υ	4.10	67.14	16.16		150.0	
		Z	4.09	66.52	15.85		150.0	
10450- AAC	LTE-FDD (OFDMA, 20 MHz, E-TM 3.1, Clipping 44%)	Х	4.21	66,62	15.96	0.00	150.0	± 9.6 %
		Υ	4.32	67.01	16.21		150.0	
		Z	4.30	66,46	15.93		150.0	
10451- AAA	W-CDMA (BS Test Model 1, 64 DPCH, Clipping 44%)	Х	2.70	65.75	13.11	0.00	150.0	± 9.6 %
		Υ	2.96	67.00	14.12		150.0	
		Z	2.94	66.14	13.79		150.0	
10456- AAB	IEEE 802.11ac WiFi (160MHz, 64-QAM, 99pc duty cycle)	Х	5.99	67.61	16.55	0.00	150.0	± 9.6 %
		Υ	6.02	67.80	16.61		150.0	
		Z	6.11	67.72	16.61		150.0	
10457- AAA	UMTS-FDD (DC-HSDPA)	Х	3.61	65.32	15.70	0.00	150.0	± 9.6 %
		Υ	3.69	65.64	15.94		150.0	
10.15-		Z	3.65	65.04	15.66		150.0	
10458- AAA	CDMA2000 (1xEV-DO, Rev. B, 2 carriers)	X	3.19	69.07	15.08	0.00	150,0	± 9.6 %
		Υ	3.69	71.30	16.62		150.0	
		Z	3.53	69.92	16.16		150.0	
10459- AAA	CDMA2000 (1xEV-DO, Rev. B, 3 carriers)	×	4.69	69.03	17.48	0.00	150.0	± 9.6 %
		Υ	4.79	69.11	17.75		150.0	
		Z	4.84	68.73	17.83		150.0	

10460- AAA	UMTS-FDD (WCDMA, AMR)	X	0.72	66.02	14.12	0.00	150.0	± 9.6 %
		Υ	0.91	69.57	16.66		150.0	
		Z	0.71	65.26	13.72		150.0	
10461- AAA	LTE-TDD (SC-FDMA, 1 RB, 1.4 MHz, QPSK, UL Subframe=2,3,4,7,8,9)	X	1.93	75.92	18.31	3.29	80.0	±9.6%
		Υ	6.83	93.43	24.06		80,0	
		Z	100.00	137.66	36.58		80.0	
10462- AAA	LTE-TDD (SC-FDMA, 1 RB, 1.4 MHz, 16-QAM, UL Subframe=2,3,4,7,8,9)	Х	0.63	60.00	7.27	3.23	80.0	± 9.6 %
·		Υ	0.63	60.00	7.19		80.0	
10.00		Z	1.15	65.31	10.99		80.0	
10463- AAA	LTE-TDD (SC-FDMA, 1 RB, 1.4 MHz, 64-QAM, UL Subframe=2,3,4,7,8,9)	Х	0.65	60.00	6.55	3.23	80.0	± 9.6 %
***************************************		Y	0.66	60.00	6.45		80.0	
40404	LTE TOD (OG FDM) 4 DD G MIL	Z	0.67	60.00	7.76		80.0	
10464- AAB	LTE-TDD (SC-FDMA, 1 RB, 3 MHz, QPSK, UL Subframe=2,3,4,7,8,9)	X	1.38	71.32	15.83	3.23	80.0	± 9.6 %
		Y	4.54	86.66	21.20		80.0	
10465	LTC TDD (CO CDAMA 4 DD CAMA 4	Z	100.00	134.26	34.80		80.0	
10465- AAB	LTE-TDD (SC-FDMA, 1 RB, 3 MHz, 16- QAM, UL Subframe=2,3,4,7,8,9)	X	0.63	60.00	7.20	3.23	80.0	± 9.6 %
		Y	0.63	60.00	7.11		80.0	
40400	LTE TOD (OC TOM 4 DD CAM)	Z	0.94	63.37	10.05		80.0	
10466- AAB	LTE-TDD (SC-FDMA, 1 RB, 3 MHz, 64- QAM, UL Subframe=2,3,4,7,8,9)	Х	0.65	60.00	6.50	3.23	80.0	±9.6 %
		Y	0.66	60.00	6.41		80.0	
10467-	LTE TOD (CC CDMA 4 DD 5 MH-	Z	0.68	60.00	7.70		80.0	
AAD	LTE-TDD (SC-FDMA, 1 RB, 5 MHz, QPSK, UL Subframe=2,3,4,7,8,9)	Х	1.47	72.19	16.22	3.23	80.0	± 9.6 %
		Υ	5.30	88.83	21.91		80.0	
40400	LITE TOD (OO FDIAL LOD SINGLE)	Z	100.00	134.76	35.02		80.0	
10468- AAD	LTE-TDD (SC-FDMA, 1 RB, 5 MHz, 16- QAM, UL Subframe=2,3,4,7,8,9)	Х	0.63	60.00	7.22	3.23	80.0	± 9.6 %
		Υ	0.63	60.00	7.14		80.0	
40400	LTE TOD (OO FOLM) 4 DD FAMIL OF	Z	0.99	63.90	10.32		80.0	
10469- AAD	LTE-TDD (SC-FDMA, 1 RB, 5 MHz, 64- QAM, UL Subframe=2,3,4,7,8,9)	X	0.65	60.00	6.51	3.23	80.0	± 9.6 %
		Υ	0.66	60.00	6.41		80.0	
40.470	LTE TRR (OR ERM)	Z	0.68	60.00	7.70		80.0	
10470- AAD	LTE-TDD (SC-FDMA, 1 RB, 10 MHz, QPSK, UL Subframe=2,3,4,7,8,9)	Х	1.46	72.21	16.22	3.23	80.0	± 9.6 %
		Υ	5.35	88.98	21.94		80.0	
10471-	LTE TDD (OC EDMA 4 DD 40 ML) 40	Z	100.00	134.82	35.03		80.0	
AAD	LTE-TDD (SC-FDMA, 1 RB, 10 MHz, 16- QAM, UL Subframe=2,3,4,7,8,9)	Х	0.63	60.00	7.21	3.23	80.0	± 9.6 %
		Υ	0.63	60.00	7.12		80.0	
10472-	LTE-TDD (SC-FDMA, 1 RB, 10 MHz, 64-	Z	0.98	63.79	10.26		80.0	
AAD	QAM, UL Subframe=2,3,4,7,8,9)		0.65	60.00	6.49	3,23	80.0	± 9.6 %
		Y	0.66	60.00	6.39		80.0	
10473-	LTE-TDD (SC-FDMA, 1 RB, 15 MHz,	Z	0.67	60.00	7.68		80.0	
AAD	QPSK, UL Subframe=2,3,4,7,8,9)	X	1.46	72.15	16.20	3.23	80.0	± 9.6 %
		Y	5.31	88.87	21.90		80.0	
10474- AAD	LTE-TDD (SC-FDMA, 1 RB, 15 MHz, 16-QAM, UL Subframe=2,3,4,7,8,9)	Z X	100.00 0.63	134.77 60.00	35.01 7.20	3.23	80.0 80.0	± 9.6 %
· • • •	= 101, 02 000Hame=2,0,4,1,0,5)	Υ	0.63	60.00	7 40		00.0	····
		Z	0.63	63.74	7.12	· · · · · · · · · · · · · · · · · · ·	80.0	
10475-	LTE-TDD (SC-FDMA, 1 RB, 15 MHz, 64-	X	0.65	60.00	10.23	2 22	80.0	1.0.0.0
AAD	QAM, UL Subframe=2,3,4,7,8,9)				6.49	3.23	80.0	± 9.6 %
		Y	0.66	60.00	6.39		80.0	
		Ζ	0.67	60.00	7.69		80.0	

10477- AAE	LTE-TDD (SC-FDMA, 1 RB, 20 MHz, 16-QAM, UL Subframe=2,3,4,7,8,9)	Х	0.63	60.00	7.17	3.23	80.0	± 9.6 %
//\L	QAIVI, OL OUDITAINE-2,0,4,7,0,9)	Y	0.63	60.00	7.08		80.0	
		ż	0.93	63.31	10.01		80.0	
10478- AAE	LTE-TDD (SC-FDMA, 1 RB, 20 MHz, 64- QAM, UL Subframe=2,3,4,7,8,9)	X	0.65	60.00	6.47	3.23	80.0	± 9.6 %
		Υ	0.66	60.00	6.37	***************************************	80.0	
		Z	0.67	60,00	7.67		80.0	
10479- AAA	LTE-TDD (SC-FDMA, 50% RB, 1.4 MHz, QPSK, UL Subframe=2,3,4,7,8,9)	Х	4.26	80.69	20.19	3.23	80.0	± 9.6 %
		Υ	7.01	87.70	22.71		80.0	
		Z	21.27	105.57	28.88		80.0	
10480- AAA	LTE-TDD (SC-FDMA, 50% RB, 1.4 MHz, 16-QAM, UL Subframe=2,3,4,7,8,9)	X	1.88	66.39	12,32	3.23	80.0	± 9.6 %
		Y	3.13	71.95	14.74		80.0	
40404	1.TE TDD (00 ED) (0.00 ED) (1.4.4.4.1.1.1.1.1.1.1.1.1.1.1.1.1.1.1.1	Z	13.52	90.52	21.87	0.00	80.0	
10481- AAA	LTE-TDD (SC-FDMA, 50% RB, 1.4 MHz, 64-QAM, UL Subframe=2,3,4,7,8,9)	X	1.43	63.16	10.40	3.23	80.0	± 9.6 %
		Υ	2.06	66.80	12.23		80.0	
40400	LITE TOD (CO EDMA 500) SD CAN	Z	6.11	79.62	18.02		80.0	1.000
10482- AAB	LTE-TDD (SC-FDMA, 50% RB, 3 MHz, QPSK, UL Subframe=2,3,4,7,8,9)	X	1.06	61.11	9.78	2.23	80.0	± 9.6 %
		Y	1.73	66.89	13.39		80.0	
40400	LTT TDD (OO EDIM COOK DD OAK)	Z	1.53	64.78	12.61	0.00	80.0	
10483- AAB	LTE-TDD (SC-FDMA, 50% RB, 3 MHz, 16-QAM, UL Subframe=2,3,4,7,8,9)	X	1.23	60.00	8.50	2.23	80.0	± 9.6 %
		Y	1.57	62.45	10.22		80.0	
40404	LTE TOD (CO FOLM FOR DD O MIL	Z	2.78	68.98	14.19	0.00	80.0	1000
10484- AAB	LTE-TDD (SC-FDMA, 50% RB, 3 MHz, 64-QAM, UL Subframe=2,3,4,7,8,9)	X	1.26	60.00	8.49	2.23	80.0	± 9.6 %
		Υ	1.54	61.98	9.97		80.0	
/n /n=		Z	2.53	67.57	13.58		80.0	
10485- AAD	LTE-TDD (SC-FDMA, 50% RB, 5 MHz, QPSK, UL Subframe=2,3,4,7,8,9)	Х	1.66	65.74	13.74	2.23	80.0	± 9.6 %
		Υ	2.52	71.78	17.06		80.0	
		Z	2.10	68.47	15.70		80.0	
10486- AAD	LTE-TDD (SC-FDMA, 50% RB, 5 MHz, 16-QAM, UL Subframe=2,3,4,7,8,9)	×	1.66	62.56	11.27	2.23	80.0	± 9.6 %
		Y	2.26	66.58	13.85		80.0	
4040=		Z	2.12	65.12	13.38		80.0	
10487- AAD	LTE-TDD (SC-FDMA, 50% RB, 5 MHz, 64-QAM, UL Subframe=2,3,4,7,8,9)	X	1.67	62.33	11.12	2.23	80.0	± 9.6 %
		Y	2.24	66.10	13.59		80.0	
40400	LITE TOP (OO FOLIA FOO) DD 40 MIL	Z	2.14	64.83	13.21	0.00	80.0	
10488- AAD	LTE-TDD (SC-FDMA, 50% RB, 10 MHz, QPSK, UL Subframe=2,3,4,7,8,9)	X	2.26	67.65	16.13	2.23	80.0	± 9.6 %
***************************************		Y	2.82	71.24	18.12		80.0	
40400	LTE TOD (CO EDMA EOV DD 40 MI)	Z	2.57	69.00	17.08	0.00	80.0	+06%
10489- AAD	LTE-TDD (SC-FDMA, 50% RB, 10 MHz, 16-QAM, UL Subframe=2,3,4,7,8,9)	***************************************	2.49	65.85	15.07	2.23	80.0	± 9.6 %
		Y	2.90	68.21	16.54	 	80.0	
40400	LTE-TDD (SC-FDMA, 50% RB, 10 MHz,	Z	2.74	66.70 65.79	15.91	2 22	80.0	± 9.6 %
10490- AAD	64-QAM, UL Subframe=2,3,4,7,8,9)		2.57		15.03	2.23	80.0	£ 9,0 %
	<u> </u>	Y	2.97	68.04	16.46	 	80.0	-
10491-	LTE-TDD (SC-FDMA, 50% RB, 15 MHz,	X	2.83 2.64	66.63 67.24	15.88 16.30	2.23	80.0 80.0	± 9.6 %
AAD	QPSK, UL Subframe=2,3,4,7,8,9)	Y	3.09	69.79	17.74	-	80.0	
		Z	2.92	68.21	16.96		80.0	-
10492-	LTE-TDD (SC-FDMA, 50% RB, 15 MHz,	 _	2.92	65.80	15.66	2.23	80.0	± 9.6 %
10492- AAD	16-QAM, UL Subframe=2,3,4,7,8,9)					2.23		2 3.0 70
		Y	3.24	67.45	16.69	-	80.0	
		j Z	3.14	66.35	16.22	1	80.0	<u> </u>

10493-	LTE-TDD (SC-FDMA, 50% RB, 15 MHz,	T V	2.00	00.74	45.00	T 0.00	T 000	1
AAD	64-QAM, UL Subframe=2,3,4,7,8,9)	X	2.99	65.74	15.62	2.23	80.0	± 9.6 %
	2,0,1,7,0,0)	Υ	3.29	67.32	16.63		80.0	
		Z	3,21	66.28	16.18		80.0	
10494- AAE	LTE-TDD (SC-FDMA, 50% RB, 20 MHz, QPSK, UL Subframe=2,3,4,7,8,9)	X	2.77	68.16	16.65	2.23	80.0	± 9.6 %
		Υ	3.31	71.10	18.21	<u> </u>	80.0	
		Z	3.09	69.31	17.33		80.0	
10495- AAE	LTE-TDD (SC-FDMA, 50% RB, 20 MHz, 16-QAM, UL Subframe=2,3,4,7,8,9)	Х	2.95	66.01	15.89	2.23	80.0	± 9.6 %
···		Υ	3.25	67.67	16.91		80.0	
40400		Z	3.16	66.59	16.41		80.0	
10496- AAE	LTE-TDD (SC-FDMA, 50% RB, 20 MHz, 64-QAM, UL Subframe=2,3,4,7,8,9)	Х	3.04	65.92	15.89	2.23	80.0	± 9.6 %
******		Υ	3.34	67.48	16.84		80.0	
40407	LTE TOP (OG FRAM (OG) TO	Z	3.25	66.45	16.38		80.0	
10497- AAA	LTE-TDD (SC-FDMA, 100% RB, 1.4 MHz, QPSK, UL Subframe=2,3,4,7,8,9)	X	0.90	60.00	7.56	2.23	80.0	± 9.6 %
		Y	0.94	60.22	8.59		80.0	
10498-	LTE TOD (DO FDMA 4000) DO 4 :	Z	0.98	60.00	8.77		80.0	
10498- AAA	LTE-TDD (SC-FDMA, 100% RB, 1.4 MHz, 16-QAM, UL Subframe=2,3,4,7,8,9)	Х	1.09	60.00	6.33	2.23	80.0	± 9.6 %
		Υ	1.09	60.00	7.12		80.0	
40.400		Z	1.16	60.00	7.58		80.0	
10499- AAA	LTE-TDD (SC-FDMA, 100% RB, 1.4 MHz, 64-QAM, UL Subframe=2,3,4,7,8,9)	X	1.11	60.00	6.17	2.23	80.0	±9.6 %
·		Υ	1.11	60.00	6.94		80.0	
		Z	1.17	60.00	7.42		80.0	
10500- AAB	LTE-TDD (SC-FDMA, 100% RB, 3 MHz, QPSK, UL Subframe=2,3,4,7,8,9)	Х	1.91	66,68	14.78	2.23	80.0	±9.6%
		Υ	2.64	71.54	17.49		80.0	
40504		Ζ	2.29	68.68	16.26		80.0	
10501- AAB	LTE-TDD (SC-FDMA, 100% RB, 3 MHz, 16-QAM, UL Subframe=2,3,4,7,8,9)	X	2.02	64.23	12.91	2.23	80.0	± 9.6 %
		Y	2.60	67.75	15.11		80.0	
40500	LTE TOD (OC FOLK) 1000(DE CLU	Ζ	2.42	66.09	14.51		80.0	
10502- AAB	LTE-TDD (SC-FDMA, 100% RB, 3 MHz, 64-QAM, UL Subframe=2,3,4,7,8,9)	X	2.05	64.07	12.75	2.23	80.0	±9.6 %
		Y	2.63	67.51	14.92		80.0	
10502	LTE TOP (SO FINAL ASSOCIATION	Ζ	2.46	65.95	14.37		80.0	
10503- AAD	LTE-TDD (SC-FDMA, 100% RB, 5 MHz, QPSK, UL Subframe=2,3,4,7,8,9)	Х	2.23	67.47	16.03	2.23	80.0	± 9.6 %
		Y	2.79	71.03	18.01		80.0	
10504-	LITE TOD (SC EDMA 1000/ DD EMIL	Ζ	2.54	68.82	16.98		80.0	
AAD	LTE-TDD (SC-FDMA, 100% RB, 5 MHz, 16-QAM, UL Subframe=2,3,4,7,8,9)	X	2.48	65.75	15.00	2.23	80.0	± 9.6 %
		Y	2.88	68.10	16.48		80.0	
10505-	LTE-TDD (SC-FDMA, 100% RB, 5 MHz,	Z X	2.73	66.60	15.85		80.0	
AAD	64-QAM, UL Subframe=2,3,4,7,8,9)		2.55	65.70	14.97	2.23	80.0	± 9.6 %
		Y	2.95	67.94	16.40		80.0	
10506-	LTE-TDD (SC-FDMA, 100% RB, 10	Z	2.81	66.54	15.82		80.0	
AAD	MHz, QPSK, UL Subframe=2,3,4,7,8,9)		2.76	68.04	16.58	2.23	80.0	± 9.6 %
		Y	3.29	70.96	18.14		80.0	
10507-	LTE-TDD (SC-FDMA, 100% RB, 10	Z	3.07	69.18	17.26		80.0	
10507- \AD	MHz, 16-QAM, UL Subframe=2,3,4,7,8,9)	X	2.93	65.95	15.85	2.23	80.0	± 9.6 %
	<u> </u>							
	Sacratile 2,0,4,1,0,0)	Y	3.24	67.61	16.87		80.0	

10508- AAD	LTE-TDD (SC-FDMA, 100% RB, 10 MHz, 64-QAM, UL Subframe=2,3,4,7,8,9)	X	3.03	65.86	15.84	2.23	80.0	± 9.6 %
		Υ	3.33	67.40	16.79		80.0	
		Z	3.24	66.38	16.33		0.08	
10509- AAD	LTE-TDD (SC-FDMA, 100% RB, 15 MHz, QPSK, UL Subframe=2,3,4,7,8,9)	Х	3.24	67.72	16.53	2.23	80.0	± 9.6 %
		Υ	3.69	69.96	17.72		80.0	
		Z	3.51	68.56	17.03		80.0	
10510- AAD	LTE-TDD (SC-FDMA, 100% RB, 15 MHz, 16-QAM, UL Subframe=2,3,4,7,8,9)	Х	3.43	65.97	16.12	2.23	80,0	± 9.6 %
		Υ	3.71	67.32	16.91		80.0	
		Z	3.64	66.47	16.52		80.0	
10511- AAD	LTE-TDD (SC-FDMA, 100% RB, 15 MHz, 64-QAM, UL Subframe=2,3,4,7,8,9)	X	3.52	65.89	16.12	2.23	80.0	± 9.6 %
		Y	3.78	67.15	16.86		80.0	
		Ζ	3.71	66.32	16.49		80.0	
10512- AAE	LTE-TDD (SC-FDMA, 100% RB, 20 MHz, QPSK, UL Subframe=2,3,4,7,8,9)	Х	3.22	68.47	16.72	2.23	80.0	± 9.6 %
		Y	3.79	71.22	18.12		80.0	
105/-		Z	3.54	69.57	17.32		80.0	
10513- AAE	LTE-TDD (SC-FDMA, 100% RB, 20 MHz, 16-QAM, UL Subframe=2,3,4,7,8,9)	X	3.32	66.00	16.15	2.23	80.0	± 9.6 %
		Υ	3.60	67.43	16.98		80.0	
		Z	3.52	66.56	16.56		80.0	
10514- AAE	LTE-TDD (SC-FDMA, 100% RB, 20 MHz, 64-QAM, UL Subframe=2,3,4,7,8,9)	X	3.39	65.79	16.10	2.23	80.0	± 9.6 %
		Y	3.64	67.11	16.88		80.0	.,,,,,,,,,,,,,,,,,,,,,,,,,,,,,,,,,,,,,,
		Z	3.57	66.28	16.49		80.0	
10515- AAA	IEEE 802.11b WiFi 2.4 GHz (DSSS, 2 Mbps, 99pc duty cycle)	Х	0.88	62.44	13.81	0.00	150.0	± 9.6 %
		Υ	0.96	63.62	14.88		150.0	
		Z	0.87	62.07	13.59		150.0	
10516- AAA	IEEE 802.11b WiFi 2.4 GHz (DSSS, 5.5 Mbps, 99pc duty cycle)	X	0.45	66.98	14.48	0.00	150.0	± 9.6 %
***************************************		Y	0.65	72.72	18.47		150.0	
40547	IEEE 000 44h WIELO 4 OH- (D000 44	Z	0.42	65.95	13.66	0.00	150.0	1000
10517- AAA	IEEE 802.11b WiFi 2.4 GHz (DSSS, 11 Mbps, 99pc duty cycle)	X	0.70	63.68	13.97	0.00	150.0 150.0	± 9.6 %
		Z	0.81 0.69	65.65 63.23	15.62 13.65	ļ	150.0	
10518- AAB	IEEE 802.11a/h WiFi 5 GHz (OFDM, 9 Mbps, 99pc duty cycle)	X	4.21	66.61	15.96	0.00	150.0	± 9.6 %
		Y	4.32	66.98	16.20		150.0	
, ,		Z	4.31	66.42	15.93		150.0	
10519- AAB	IEEE 802.11a/h WiFi 5 GHz (OFDM, 12 Mbps, 99pc duty cycle)	Х	4.34	66.77	16.04	0.00	150.0	± 9.6 %
,,,,,		Y	4.46	67.14	16.28		150.0	
40000	JEEE 000 44 # WEST COLL (OFFICE)	Z	4.46	66.61	16.03	<u> </u>	150.0	1000
10520- AAB	IEEE 802.11a/h WiFi 5 GHz (OFDM, 18 Mbps, 99pc duty cycle)	X	4.20	66.68	15.95	0.00	150.0	± 9.6 %
		Z	4.32 4.31	67.07 66.53	16.20 15.94	-	150.0 150.0	
10521- AAB	IEEE 802.11a/h WiFi 5 GHz (OFDM, 24 Mbps, 99pc duty cycle)	X	4.13	66.63	15.92	0.00	150.0	± 9.6 %
······································		Υ	4.25	67.04	16.18		150.0	
		Z	4.24	66.49	15.91		150.0	
10522- AAB	IEEE 802.11a/h WiFi 5 GHz (OFDM, 36 Mbps, 99pc duty cycle)	X	4.17	66.72	15.99	0.00	150.0	± 9.6 %
		Υ	4.29	67.14	16.26		150.0	
		Z	4.30	66.63	16.02		150.0	

10523- AAB	IEEE 802.11a/h WiFi 5 GHz (OFDM, 48 Mbps, 99pc duty cycle)	Х	4.12	66.80	15.96	0.00	150.0	± 9.6 %
		Υ	4.24	67.19	16.22		150.0	
		Z	4.21	66.57	15.90		150.0	
10524- AAB	IEEE 802.11a/h WiFi 5 GHz (OFDM, 54 Mbps, 99pc duty cycle)	Х	4.13	66.73	16.01	0.00	150.0	± 9.6 %
		Υ	4.25	67.13	16.27		150.0	
40505		Z	4.25	66.57	15.99		150.0	
10525- AAB	IEEE 802.11ac WiFi (20MHz, MCS0, 99pc duty cycle)	X	4.18	65.86	15.65	0.00	150.0	± 9.6 %
		Y	4.29	66.26	15.91		150.0	
10526-	IEEE 802.11ac WiFi (20MHz, MCS1,	Z	4.27	65.65	15.61		150.0	
AAB	99pc duty cycle)	X	4.28	66.10	15.76	0.00	150.0	±9.6 %
		Y	4.41	66.52	16.01		150.0	
10527-	IEEE 802.11ac WiFi (20MHz, MCS2,	Z	4.40	65.94	15.73	0.00	150.0	
AAB	99pc duty cycle)	Х	4.22	66.07	15.69	0.00	150.0	± 9.6 %
		Y	4.34	66.49	15.96		150.0	
10528-	IEEE 802.11ac WiFi (20MHz, MCS3,	Z	4.33	65.90	15.66	0.00	150.0	l
AAB	99pc duty cycle)	X	4.23	66.08	15.73	0.00	150.0	± 9.6 %
	<u> </u>	Y	4.36	66.51	15.99		150.0	
10529-	IEEE 802.11ac WiFi (20MHz, MCS4,	Z	4.34	65.91	15.70		150.0	
AAB	99pc duty cycle)	X	4.23	66.08	15.73	0.00	150.0	± 9.6 %
		Υ	4.36	66.51	15.99		150.0	
10531-	IEEE 902 44oc M/Ei (20MI IIII MCCC	Z	4.34	65.91	15.70		150.0	
AAB	IEEE 802.11ac WiFi (20MHz, MCS6, 99pc duty cycle)	Х	4.19	66.07	15.68	0.00	150.0	± 9.6 %
		Υ	4.32	66.52	15.96		150.0	
40500		Z	4.31	65.94	15.68		150.0	
10532- AAB	IEEE 802.11ac WiFi (20MHz, MCS7, 99pc duty cycle)	X	4.08	65.93	15.61	0.00	150.0	± 9.6 %
		Υ	4.20	66.39	15.90		150.0	
40500		Z	4.19	65.79	15.60		150.0	
10533- AAB	IEEE 802.11ac WiFi (20MHz, MCS8, 99pc duty cycle)	Х	4.23	66.16	15.73	0.00	150.0	±9.6 %
		Υ	4.36	66.60	16.00		150.0	
40504		Z	4.35	65.98	15.69		150.0	
10534- AAB	IEEE 802.11ac WiFi (40MHz, MCS0, 99pc duty cycle)	Х	4.82	66.10	15.85	0.00	150.0	± 9.6 %
		Y	4.91	66.46	16.04		150.0	
40505	IEEE 000 dd Alleidau dd Alleidau dd Alleidau dd Alleidau dd Alleidau dd Alleidau dd Alleidau dd Alleidau dd Al	Z	4.91	66.02	15.83		150.0	
10535- AAB	IEEE 802.11ac WiFi (40MHz, MCS1, 99pc duty cycle)	Х	4.85	66.20	15.91	0.00	150.0	± 9.6 %
		Y	4.94	66.56	16.09		150.0	
10526	IEEE 000 44a- MIEI (404)	Z	4.97	66.17	15.90		150.0	
10536- AAB	IEEE 802.11ac WiFi (40MHz, MCS2, 99pc duty cycle)	X	4.74	66.19	15.87	0.00	150.0	± 9.6 %
		Y	4.84	66.58	16.08		150.0	
10527	IEEE 000 44- 34070 (1035)	Z	4.85	66.14	15.86		150.0	
10537- AAB	IEEE 802.11ac WiFi (40MHz, MCS3, 99pc duty cycle)	X	4.82	66.26	15.91	0.00	150.0	±9.6 %
		Υ	4.91	66.59	16.08		150.0	
40520	1555 000 44 M/5/ (100 m)	Z	4.91	66.13	15.86		150.0	
10538- AAB	IEEE 802.11ac WiFi (40MHz, MCS4, 99pc duty cycle)	Х	4.87	66.17	15.91	0.00	150,0	± 9.6 %
		Y	4.97	66.52	16.09		150.0	
10540	IEEE 000 44 MEET (1011)	Z	4.98	66.12	15.90		150.0	
10540- AAB	IEEE 802.11ac WiFi (40MHz, MCS6, 99pc duty cycle)	Х	4.80	66.12	15.90	0.00	150.0	± 9.6 %
		Υ	4.90	66.49	16.09		150.0	
		Ζ	4.91	66.07	15.89		150.0	

10541- AAB	IEEE 802.11ac WiFi (40MHz, MCS7, 99pc duty cycle)	Х	4.79	66.06	15.85	0.00	150.0	± 9.6 %
	oopo daty cyclor	Υ	4.89	66.43	16.04		150.0	
		Ż	4.89	65.96	15.82		150.0	
10542- AAB	IEEE 802.11ac WiFi (40MHz, MCS8, 99pc duty cycle)	X	4.94	66.17	15.92	0.00	150.0	± 9.6 %
		Y	5.04	66.51	16.10		150.0	
		Z	5.05	66.09	15.90		150.0	
10543- AAB	IEEE 802.11ac WiFi (40MHz, MCS9, 99pc duty cycle)	Х	5.03	66.31	16.03	0.00	150.0	± 9.6 %
:		Y	5.11	66.60	16.17		150.0	
		Z	5.12	66.17	15.97		150.0	
10544- AAB	IEEE 802.11ac WiFi (80MHz, MCS0, 99pc duty cycle)	X	5.18	66.16	15.86	0.00	150.0	±9.6%
		Υ	5.26	66.52	16.02		150.0	
		Z	5,26	66.12	15.84		150.0	
10545- AAB	IEEE 802.11ac WiFi (80MHz, MCS1, 99pc duty cycle)	X	5.36	66.65	16.06	0.00	150.0	± 9.6 %
		Y	5.42	66.93	16.19		150.0	
40540	IEEE 000 44-, MEE (OOM III AAOOO	Z	5.45	66.61	16.04	0.00	150.0	
10546- AAB	IEEE 802.11ac WiFi (80MHz, MCS2, 99pc duty cycle)	X	5.20	66.27	15.88	0.00	150.0	±9.6%
		Y	5.29	66,63	16.05		150.0	
40547	JEEE 000 44 - MEEL (00 HILL MOCO	Z	5.29	66.25	15.87	0.00	150.0	1000
10547- AAB	IEEE 802.11ac WiFi (80MHz, MCS3, 99pc duty cycle)	X	5.31	66.50	15.99	0.00	150.0	± 9.6 %
	<u> </u>	Y	5.37	66.75	16.11		150.0	
		Z	5.38	66.37	15.93		150.0	
10548- AAB	IEEE 802.11ac WiFi (80MHz, MCS4, 99pc duty cycle)	Х	5.41	66.98	16.21	0.00	150.0	± 9.6 %
		Υ	5.49	67.30	16.36		150.0	
		Z	5.57	67.13	16.28		150.0	
10550- AAB	IEEE 802.11ac WiFi (80MHz, MCS6, 99pc duty cycle)	Х	5.30	66.60	16.06	0.00	150.0	± 9.6 %
		Y	5.35	66.83	16.16		150.0	
		Z	5.37	66.46	15,99		150.0	
10551- AAB	IEEE 802.11ac WiFi (80MHz, MCS7, 99pc duty cycle)	Х	5.19	66.21	15.83	0.00	150.0	± 9.6 %
		Υ	5.28	66.60	16.01	ļ	150.0	
		Z	5.30	66.24	15.84		150.0	
10552- AAB	IEEE 802.11ac WiFi (80MHz, MCS8, 99pc duty cycle)	X	5.18	66.29	15.86	0.00	150.0	± 9.6 %
		Υ	5.27	66.65	16.04		150.0	
		Z	5.26	66.20	15.82		150.0	
10553- AAB	IEEE 802.11ac WiFi (80MHz, MCS9, 99pc duty cycle)	X	5.23	66.22	15.86	0.00	150.0	± 9.6 %
		Y	5.32	66.58	16.03	ļ	150.0	
		Z	5.32	66.18	15.85		150.0	. 0 0 0′
10554- AAC	IEEE 802.11ac WiFi (160MHz, MCS0, 99pc duty cycle)	X	5.62	66.51	15.95	0.00	150.0	± 9.6 %
		Y	5.68	66.84	16.09		150.0	
		Z	5.69	66.48	15.94	ļ <u> </u>	150.0	
10555- AAC	IEEE 802.11ac WiFi (160MHz, MCS1, 99pc duty cycle)	Х	5.69	66.71	16.04	0.00	150.0	±9.6%
		Y	5.76	67.04	16.18	ļ	150.0	
105	LEEE COO 44 VIIII (1951)	Z	5.79	66.75	16.05	0.00	150.0	
10556- AAC	IEEE 802.11ac WiFi (160MHz, MCS2, 99pc duty cycle)	X	5.75	66.88	16.11	0.00	150.0	± 9.6 %
		Y	5.80	67.16	16.23		150.0	
		Z	5.83	66.85	16.10		150.0	
10557- AAC	IEEE 802.11ac WiFi (160MHz, MCS3, 99pc duty cycle)	Х	5.69	66.70	16.04	0.00	150.0	±9.6%
		Υ	5.76	67.04	16.19		150.0	
		Z.	5.77	66.69	16.03		150.0	<u> </u>

10558- AAC	IEEE 802.11ac WiFi (160MHz, MCS4, 99pc duty cycle)	X	5.67	66.68	16.05	0.00	150.0	± 9.6 %
		Υ	5.76	67.07	16.22		150.0	
	Value Value Value Value Value Value Value Value Value Value Value Value Value Value Value Value Value Value Va	Ż	5.80	66.79	16.10		150.0	
10560- AAC	IEEE 802.11ac WiFi (160MHz, MCS6, 99pc duty cycle)	X	5.71	66.66	16.07	0.00	150.0	± 9.6 %
		Υ	5.79	67.02	16.23		150.0	
		Z	5.81	66.69	16.09		150.0	
10561- AAC	IEEE 802.11ac WiFi (160MHz, MCS7, 99pc duty cycle)	Х	5.65	66.65	16.10	0.00	150.0	± 9.6 %
		Υ	5.72	67.00	16.25		150.0	
		Z	5.75	66.69	16.12		150.0	
10562- AAC	IEEE 802.11ac WiFi (160MHz, MCS8, 99pc duty cycle)	Х	5.68	66.77	16.16	0.00	150.0	± 9.6 %
		Υ	5.77	67.15	16.33		150.0	
		Z	5.80	66,87	16.21		150.0	
10563- AAC	IEEE 802.11ac WiFi (160MHz, MCS9, 99pc duty cycle)	Х	5.80	66.82	16.15	0.00	150.0	± 9.6 %
***		Y	5.88	67.15	16.29		150.0	
		Z	5.91	66.85	16.17		150.0	
10564- AAA	IEEE 802.11g WiFi 2.4 GHz (DSSS- OFDM, 9 Mbps, 99pc duty cycle)	Х	4.52	66.62	16.09	0.46	150.0	± 9.6 %
		Υ	4.63	66.97	16.32		150.0	· · · · · · · · · · · · · · · · · · ·
		Z	4.63	66.48	16.09		150.0	-
10565- AAA	IEEE 802.11g WiFi 2.4 GHz (DSSS- OFDM, 12 Mbps, 99pc duty cycle)	Х	4.71	67.05	16.42	0.46	150.0	±9.6 %
		Υ	4.82	67.38	16.63		150.0	
		Z	4.83	66.91	16.42		150.0	
10566- AAA	IEEE 802.11g WiFi 2.4 GHz (DSSS- OFDM, 18 Mbps, 99pc duty cycle)	Х	4.54	66.82	16.20	0.46	150.0	± 9.6 %
		Υ	4.65	67.19	16.43		150.0	
		Ζ	4.66	66.71	16.22		150.0	
10567- AAA	IEEE 802.11g WiFi 2.4 GHz (DSSS- OFDM, 24 Mbps, 99pc duty cycle)	Х	4.58	67.25	16.61	0.46	150.0	± 9.6 %
·		Υ	4.69	67.60	16.82		150.0	
		Z	4.69	67.12	16.60		150.0	
10568- AAA	IEEE 802.11g WiFi 2.4 GHz (DSSS- OFDM, 36 Mbps, 99pc duty cycle)	Х	4.42	66.46	15.88	0.46	150.0	± 9.6 %
		Υ	4.54	66.88	16.15		150.0	
		Z	4.56	66.45	15.95		150.0	
10569- AAA	IEEE 802.11g WiFi 2.4 GHz (DSSS- OFDM, 48 Mbps, 99pc duty cycle)	Х	4.58	67.53	16.78	0.46	150.0	± 9.6 %
		Υ	4.68	67.86	16.97		150.0	
		Z	4.68	67.31	16.72		150.0	
10570- AAA	IEEE 802.11g WiFi 2.4 GHz (DSSS- OFDM, 54 Mbps, 99pc duty cycle)	Х	4.57	67.27	16.64	0.46	150.0	± 9.6 %
		Y	4.68	67.61	16.85		150.0	
405**		Z	4.69	67.12	16.62		150.0	
10571- AAA	IEEE 802.11b WiFi 2.4 GHz (DSSS, 1 Mbps, 90pc duty cycle)	Х	0.99	62.81	14.23	0.46	130.0	± 9.6 %
		Y	1.09	64.12	15.35		130.0	
		Z	1.00	62.69	14.25		130.0	
10572- AAA	IEEE 802.11b WiFi 2.4 GHz (DSSS, 2 Mbps, 90pc duty cycle)	X	1.00	63.25	14.53	0.46	130.0	± 9.6 %
		Υ	1.10	64.66	15.71		130.0	
40550		Z	1.00	63.12	14.54		130.0	
10573- AAA	IEEE 802.11b WiFi 2.4 GHz (DSSS, 5.5 Mbps, 90pc duty cycle)	Х	0.77	71.94	17.18	0.46	130.0	± 9.6 %
		Y	1.53	83.79	23.08		130.0	
	***************************************	Z	0.78	71.84	17.05		130.0	
10574-	IEEE 802.11b WiFi 2.4 GHz (DSSS, 11	X	0.97	67.27	16.73	0.46	130.0	± 9.6 %
AAA	Mbps, 90pc duty cycle)						į į	
AAA	Mbps, 90pc duty cycle)	Y	1.16	70.12	18.67		130.0	

10575-	IEEE 802.11g WiFi 2.4 GHz (DSSS-	1 7 1	4.29	66.00	40.00	0.40	14000	1000
AAA	OFDM, 6 Mbps, 90pc duty cycle)	X	4.29	66.33	16.06	0.46	130.0	±9.6 %
		Υ	4.40	66.70	16.31		130.0	
		Z	4.41	66.24	16.12		130.0	
10576- AAA	IEEE 802.11g WiFi 2.4 GHz (DSSS- OFDM, 9 Mbps, 90pc duty cycle)	X	4.32	66.56	16.16	0.46	130.0	± 9.6 %
		Υ	4.43	66.92	16.41		130.0	
		Z	4.43	66.43	16.20		130.0	
10577- AAA	IEEE 802.11g WiFi 2.4 GHz (DSSS- OFDM, 12 Mbps, 90pc duty cycle)	X	4.47	66.78	16.31	0.46	130,0	± 9.6 %
		Υ	4.58	67.14	16.55		130.0	
40570		Z	4.60	66.69	16.36		130.0	
10578- AAA	IEEE 802.11g WiFi 2.4 GHz (DSSS- OFDM, 18 Mbps, 90pc duty cycle)	X	4.38	66.93	16.42	0.46	130.0	± 9.6 %
***************************************		Υ	4.49	67.29	16.66		130.0	
40070	LEES 000 44 MINISTRA	Z	4.50	66.83	16.46		130.0	
10579- AAA	IEEE 802.11g WiFi 2.4 GHz (DSSS- OFDM, 24 Mbps, 90pc duty cycle)	Х	4.12	66.01	15.59	0.46	130.0	± 9.6 %
		Y	4.24	66.44	15.89		130.0	
40500	LEEE 000 44 DEED 0 10 10 10 10 10 10 10 10 10 10 10 10 1	Z	4.26	65.99	15.69		130.0	_
10580- AAA	IEEE 802.11g WiFi 2.4 GHz (DSSS- OFDM, 36 Mbps, 90pc duty cycle)	X	4.14	66.03	15.59	0.46	130.0	± 9.6 %
		Y	4.27	66.48	15.90		130.0	
40504		Z	4.30	66.06	15.72		130.0	
10581- AAA	IEEE 802.11g WiFi 2.4 GHz (DSSS- OFDM, 48 Mbps, 90pc duty cycle)	Х	4.29	67.01	16.39	0.46	130.0	±9.6 %
		Υ	4.41	67.39	16.65		130.0	
40500	IEEE ACCULA NUELO A CULA (DOCUMENTA	Z	4.41	66.87	16.41		130.0	
10582- AAA	IEEE 802.11g WiFi 2.4 GHz (DSSS- OFDM, 54 Mbps, 90pc duty cycle)	X	4.04	65.76	15.35	0.46	130.0	± 9.6 %
		Υ	4.17	66.20	15.67		130.0	
		Z	4.19	65.76	15.46		130.0	
10583- AAB	IEEE 802.11a/h WiFi 5 GHz (OFDM, 6 Mbps, 90pc duty cycle)	X	4.29	66.33	16.06	0.46	130.0	± 9.6 %
		Υ	4.40	66.70	16.31		130.0	
		Z	4.41	66.24	16.12		130.0	
10584- AAB	IEEE 802.11a/h WiFi 5 GHz (OFDM, 9 Mbps, 90pc duty cycle)	Х	4.32	66.56	16.16	0.46	130.0	± 9.6 %
		Υ	4.43	66.92	16.41		130.0	
		Z	4.43	66.43	16.20		130.0	
10585- AAB	IEEE 802.11a/h WiFi 5 GHz (OFDM, 12 Mbps, 90pc duty cycle)	Х	4.47	66.78	16.31	0.46	130.0	±9.6 %
		Υ	4.58	67.14	16.55		130.0	
		Z	4.60	66.69	16.36		130.0	
10586- AAB	IEEE 802.11a/h WiFi 5 GHz (OFDM, 18 Mbps, 90pc duty cycle)	Х	4.38	66.93	16.42	0.46	130.0	±9.6 %
		Υ	4.49	67.29	16.66		130.0	
10000		Z	4.50	66.83	16.46		130.0	
10587- AAB	IEEE 802.11a/h WiFi 5 GHz (OFDM, 24 Mbps, 90pc duty cycle)	X	4.12	66.01	15.59	0.46	130.0	±9.6%
		Y	4.24	66.44	15.89		130.0	
		Z	4.26	65.99	15.69		130.0	
10588- AAB	IEEE 802.11a/h WiFi 5 GHz (OFDM, 36 Mbps, 90pc duty cycle)	×	4.14	66.03	15.59	0.46	130.0	± 9.6 %
	<u> </u>	Υ	4.27	66.48	15.90		130.0	
		Z	4.30	66.06	15.72		130.0	
10589- AAB	IEEE 802.11a/h WiFi 5 GHz (OFDM, 48 Mbps, 90pc duty cycle)	Х	4.29	67.01	16.39	0.46	130.0	± 9.6 %
		Υ	4.41	67.39	16.65		130.0	
		Z	4.41	66.87	16.41		130.0	
10590- AAB	IEEE 802.11a/h WiFi 5 GHz (OFDM, 54 Mbps, 90pc duty cycle)	Х	4.04	65.76	15.35	0.46	130.0	±9.6 %
		Υ	4.17	66.20	15.67		130.0	
		Z	4.19	65.76	15.46		130.0	

10591- AAB	IEEE 802.11n (HT Mixed, 20MHz, MCS0, 90pc duty cycle)	X	4.45	66.46	16.22	0.46	130.0	± 9.6 %
		Υ	4.56	66.80	16.44		130.0	
		Z	4.57	66.34	16.25		130.0	
10592- AAB	IEEE 802.11n (HT Mixed, 20MHz, MCS1, 90pc duty cycle)	Х	4.56	66.73	16.33	0.46	130.0	± 9.6 %
		Y	4.67	67.08	16.56		130.0	
		Z	4.69	66.64	16.38		130.0	
10593- AAB	IEEE 802.11n (HT Mixed, 20MHz, MCS2, 90pc duty cycle)	Х	4.47	66.59	16.17	0.46	130.0	± 9.6 %
		Υ	4.59	66.95	16.42		130.0	
		Z	4.60	66.51	16.23		130.0	
10594- AAB	IEEE 802.11n (HT Mixed, 20MHz, MCS3, 90pc duty cycle)	X	4.53	66.78	16.36	0.46	130.0	± 9.6 %
		Y	4.64	67.13	16.59		130.0	
40505	1555 000 44 415 4	Z	4.66	66.69	16.40		130.0	
10595- AAB	IEEE 802.11n (HT Mixed, 20MHz, MCS4, 90pc duty cycle)	X	4.49	66.75	16.26	0.46	130.0	±9.6%
		Υ	4.61	67.12	16.50		130.0	
		Z	4.62	66.66	16.30		130.0	
10596- AAB	IEEE 802.11n (HT Mixed, 20MHz, MCS5, 90pc duty cycle)	Х	4.42	66.68	16.23	0.46	130.0	± 9.6 %
		Υ	4.53	67.07	16.49		130.0	
		Z	4.55	66.62	16.29		130.0	
10597- AAB	IEEE 802.11n (HT Mixed, 20MHz, MCS6, 90pc duty cycle)	Х	4.37	66.54	16.07	0.46	130.0	± 9.6 %
		Υ	4.49	66.93	16.34		130.0	
		Z	4.51	66.49	16.14		130.0	
10598- AAB	IEEE 802.11n (HT Mixed, 20MHz, MCS7, 90pc duty cycle)	Х	4.38	66.81	16.37	0.46	130.0	± 9.6 %
		Υ	4.49	67.18	16.61		130.0	
		Z	4.50	66.72	16.41		130.0	
10599- AAB	IEEE 802.11n (HT Mixed, 40MHz, MCS0, 90pc duty cycle)	X	5.17	67.00	16.56	0.46	130.0	± 9.6 %
		Y	5.23	67.23	16.68		130.0	
		Z	5.27	66.93	16.57		130.0	
10600- AAB	IEEE 802.11n (HT Mixed, 40MHz, MCS1, 90pc duty cycle)	X	5.26	67.35	16.71	0.46	130.0	± 9.6 %
		Υ	5.31	67.52	16,80		130.0	
		Z	5.40	67.37	16.76		130.0	
10601- AAB	IEEE 802.11n (HT Mixed, 40MHz, MCS2, 90pc duty cycle)	Х	5.19	67.20	16.65	0.46	130.0	± 9.6 %
		Υ	5.24	67.37	16.74		130.0	
		Z	5.28	67.08	16.63		130.0	
10602- AAB	IEEE 802.11n (HT Mixed, 40MHz, MCS3, 90pc duty cycle)	Х	5.24	67.11	16.52	0.46	130.0	± 9.6 %
		Υ	5.31	67.34	16.64		130.0	
		Z	5.41	67.24	16.63		130.0	
10603- AAB	IEEE 802.11n (HT Mixed, 40MHz, MCS4, 90pc duty cycle)	X	5.29	67.35	16.79	0.46	130.0	± 9.6 %
		Υ	5.38	67.63	16.93		130.0	
		Z	5.49	67.59	16.94		130.0	
10604- AAB	IEEE 802.11n (HT Mixed, 40MHz, MCS5, 90pc duty cycle)	Х	5.15	66.85	16.51	0.46	130.0	± 9.6 %
		Υ	5.25	67.21	16.70		130.0	
		Z	5.37	67.21	16.74		130.0	
10605- AAB	IEEE 802.11n (HT Mixed, 40MHz, MCS6, 90pc duty cycle)	Х	5.23	67.14	16.65	0.46	130.0	± 9.6 %
		Y	5.30	67.39	16.79		130.0	
		Z	5.38	67.23	16.74		130.0	·
10606- AAB	IEEE 802.11n (HT Mixed, 40MHz, MCS7, 90pc duty cycle)	Х	5.05	66.67	16.26	0.46	130.0	± 9.6 %
		Y	5.11	66.89	16.39		130.0	<u> </u>
		Z	5.14	66.57	16.26		130.0	

10607- AAB	IEEE 802.11ac WiFi (20MHz, MCS0, 90pc duty cycle)	X	4.30	65.79	15.85	0.46	130.0	± 9.6 %
	- John day oyoloj	Y	4.41	66.18	16.11		130.0	
		Ż	4.41	65.65	15.87		130.0	
10608- AAB	IEEE 802.11ac WiFi (20MHz, MCS1, 90pc duty cycle)	X	4.42	66.08	15.98	0.46	130.0	± 9.6 %
		Y	4.54	66.48	16.24		130.0	
		Z	4.55	65.99	16.03		130,0	
10609- AAB	IEEE 802.11ac WiFi (20MHz, MCS2, 90pc duty cycle)	Х	4.32	65.89	15.79	0.46	130.0	± 9.6 %
		Y	4.44	66.32	16.07		130.0	
10010		Z	4.44	65.81	15.84		130.0	
10610- AAB	IEEE 802.11ac WiFi (20MHz, MCS3, 90pc duty cycle)	X	4.37	66.08	15.98	0.46	130.0	± 9.6 %
		Y	4.49	66.49	16.24		130.0	
10611-	IEEE 900 44 co Wiff (20MH- MCC4	Z	4.49	65.99	16.01	0.40	130.0	
AAB	IEEE 802.11ac WiFi (20MHz, MCS4, 90pc duty cycle)	X	4.28	65.85	15.80	0.46	130.0	± 9.6 %
			4.40	66.28	16.08		130.0	
10612-	IEEE 802.11ac WiFi (20MHz, MCS5,	Z	4.41	65.78	15.85	0.40	130.0	1000
AAB	90pc duty cycle)	X	4.26	65.94	15.82 16.11	0.46	130.0	± 9.6 %
		Z	4.40	65.90	15.88		130.0	
10613-	IEEE 802.11ac WiFi (20MHz, MCS6,	$\frac{1}{x}$	4.25	65.75	15.65	0.46	130.0	± 9.6 %
AAB	90pc duty cycle)	Y	4.23	66.20	15.95	0.40	130.0	I 9.0 %
		Ż	4.40	65.73	15.73		130.0	
10614- AAB	IEEE 802.11ac WiFi (20MHz, MCS7, 90pc duty cycle)	X	4.24	66.02	15.94	0.46	130.0	± 9.6 %
		Y	4.36	66.46	16.22		130.0	
		Ż	4.36	65.95	15.99		130.0	
10615- AAB	IEEE 802.11ac WiFi (20MHz, MCS8, 90pc duty cycle)	X	4.26	65.66	15.54	0.46	130.0	± 9.6 %
		Y	4.39	66.11	15.84		130.0	
		Z	4.40	65.60	15.61	,.,.,	130.0	
10616- AAB	IEEE 802.11ac WiFi (40MHz, MCS0, 90pc duty cycle)	×	4.95	66.09	16.09	0.46	130.0	± 9.6 %
		Υ	5.04	66.42	16.27		130.0	
		Z	5.06	66.06	16.12		130.0	
10617- AAB	IEEE 802.11ac WiFi (40MHz, MCS1, 90pc duty cycle)	X	4.98	66.18	16.11	0.46	130.0	± 9.6 %
· · · · · · · · · · · · · · · · · · ·		Υ	5.07	66.52	16.29		130.0	
		Z	5.13	66.25	16.19		130.0	
10618- AAB	IEEE 802.11ac WiFi (40MHz, MCS2, 90pc duty cycle)	X	4.89	66.22	16.14	0.46	130.0	± 9.6 %
		Y	4.99	66.61	16.35		130.0	
10619- AAB	IEEE 802.11ac WiFi (40MHz, MCS3, 90pc duty cycle)	Z X	5.02 4.94	66.28 66.16	16.21 16.04	0.46	130.0 130.0	± 9.6 %
		Y	5.01	66.45	16.21		130.0	
		Z	5.04	66.09	16.05	····	130.0	
10620- AAB	IEEE 802.11ac WiFi (40MHz, MCS4, 90pc duty cycle)	X	4.98	66.07	16.05	0.46	130.0	± 9.6 %
		Y	5.08	66.42	16.24		130.0	
		Z	5.12	66.10	16.11		130.0	
10621- AAB	IEEE 802.11ac WiFi (40MHz, MCS5, 90pc duty cycle)	Х	5.00	66.21	16.25	0.46	130.0	± 9.6 %
		Y	5.09	66.55	16.43		130.0	
		Z	5.12	66.22	16.29		130.0	
10622- AAB	IEEE 802.11ac WiFi (40MHz, MCS6, 90pc duty cycle)	X	4.98	66.29	16.29	0.46	130.0	± 9.6 %
		Υ	5.08	66.63	16.46		130.0	
		Z	5.11	66.32	16.34		130.0	

10623- AAB	IEEE 802.11ac WiFi (40MHz, MCS7, 90pc duty cycle)	Х	4.88	65.86	15.92	0.46	130.0	± 9.6 %
		Y	4.97	66.20	16.11		130.0	
		Z	4.99	65.82	15.95		130.0	
10624- AAB	IEEE 802.11ac WiFi (40MHz, MCS8, 90pc duty cycle)	Х	5.07	66.13	16.12	0.46	130.0	± 9.6 %
		Y	5.16	66.45	16.30		130.0	
		Z	5.20	66.12	16.17		130.0	
10625- AAB	IEEE 802.11ac WiFi (40MHz, MCS9, 90pc duty cycle)	X	5.18	66.36	16.31	0.46	130.0	± 9.6 %
		Y	5.24	66.57	16.42		130.0	
40000	1000 44 - 14000 14 - 14000	Z	5.32	66.38	16.36		130.0	
10626- AAB	IEEE 802.11ac WiFi (80MHz, MCS0, 90pc duty cycle)	X	5.30	66.10	16.05	0.46	130.0	± 9.6 %
		Y	5.38	66.44	16.22		130.0	
10627-	IEEE 902 44 oo WiEi (90MHz, MCC4	Z	5.40	66.12	16.09	~ 40	130.0	
AAB	IEEE 802.11ac WiFi (80MHz, MCS1, 90pc duty cycle)	X	5.53	66.77	16.36	0.46	130.0	± 9.6 %
		Y	5.59	67.01	16.48		130.0	
10620	IEEE 902 44gp MGC: (90MU = MOCC)	Z	5.65	66.81	16.41	0.40	130.0	1000
10628- AAB	IEEE 802.11ac WiFi (80MHz, MCS2, 90pc duty cycle)	X	5.29	66.06	15.93	0.46	130.0	± 9.6 %
		Y	5.37	66.41	16.10		130.0	
10629-	IEEE 900 44 oo Missi (90MH - MOOO	Z	5.40	66.11	15.98	0.40	130.0	
AAB	IEEE 802.11ac WiFi (80MHz, MCS3, 90pc duty cycle)	X	5.43	66.42	16.11	0.46	130.0	± 9.6 %
		Y	5.47	66.61	16.20		130.0	
10630-	IEEE 802.11ac WiFi (80MHz, MCS4,		5.50	66.31	16.08	0.40	130.0	. 0.00/
AAB	90pc duty cycle)	X	5.59	67.09	16.45	0.46	130.0	± 9.6 %
		Y	5.66	67.38	16.59		130.0	
40004	ICEE COO 44 NAVE: (COMMIT MOOR	Z	5.82	67.46	16.66		130.0	
10631- AAB	IEEE 802.11ac WiFi (80MHz, MCS5, 90pc duty cycle)	X	5.58	67.18	16.70	0.46	130.0	± 9.6 %
		Y	5.66	67.50	16.84		130.0	
10000	1000 44 - 1800 (0084) (- 84000	Z	5.74	67.33	16.79		130.0	
10632- AAB	IEEE 802.11ac WiFi (80MHz, MCS6, 90pc duty cycle)	Х	5.57	67.09	16.67	0.46	130.0	± 9.6 %
		Y	5.60	67.22	16.72		130.0	
40000	IEEE 000 44 - 14/E/ (COMMIT MAGES	Z	5.64	66.96	16.63		130.0	
10633- AAB	IEEE 802.11ac WiFi (80MHz, MCS7, 90pc duty cycle)	Х	5.30	66.12	16.00	0.46	130.0	± 9.6 %
		Y	5.39	66.49	16.18		130.0	
40004	IEEE 000 44 - 140EL (OOMIL 14000	Z	5.45	66.28	16.11		130.0	
10634- AAB	IEEE 802.11ac WiFi (80MHz, MCS8, 90pc duty cycle)	X	5.34	66.35	16.17	0.46	130.0	± 9.6 %
		Y	5.43	66.70	16.34		130.0	
10635- AAB	IEEE 802.11ac WiFi (80MHz, MCS9, 90pc duty cycle)	Z X	5.44 5.19	66.35 65.54	16.20 15.47	0.46	130.0 130.0	± 9.6 %
	copo daty dyole/	TY	5.28	65.93	15.68		120.0	
		$\frac{1}{Z}$	5.31	65.62	15.55		130.0 130.0	
10636-	IEEE 802.11ac WiFi (160MHz, MCS0,	X	5.75	66.48	16.16	0.46	130.0	+060/
AAC	90pc duty cycle)	Y	5.81	66.78	16.30	0.40		± 9.6 %
		Z	5.84	66.50	16.30		130.0 130.0	
10637- AAC	IEEE 802.11ac WiFi (160MHz, MCS1, 90pc duty cycle)	X	5.86	66.76	16.29	0.46	130.0	± 9.6 %
	1 17 1 1 1 1 1 1 1 1 1 1 1 1 1 1 1 1 1	Y	5.91	67.05	16.42		130.0	
		Ż	5.98	66.87	16.37		130.0	
10638-	IEEE 802.11ac WiFi (160MHz, MCS2,	X	5.90	66.89	16.33	0.46	130.0	± 9.6 %
AAC	90pc duty cycle)]		0.70		£ 3.0 %
		Y	5.95	67.16	16.45		130.0	
		Z	5.98	66.88	16.35		130.0	

10639- AAC	IEEE 802.11ac WiFi (160MHz, MCS3, 90pc duty cycle)	Х	5,83	66.70	16.28	0.46	130.0	± 9.6 %
	- copo daty cycle)	Υ	5.90	67.02	16.42		130.0	
		Z	5.94	66.76	16.33		130.0	
10640- AAC	IEEE 802.11ac WiFi (160MHz, MCS4, 90pc duty cycle)	X	5.77	66.49	16.12	0.46	130.0	± 9.6 %
		Y	5.85	66.88	16.30		130.0	
		Z	5.92	66.69	16.24		130.0	
10641- AAC	IEEE 802.11ac WiFi (160MHz, MCS5, 90pc duty cycle)	Х	5.90	66.70	16.24	0.46	130.0	± 9.6 %
		Υ	5.96	66.97	16.37		130.0	
10010		Z	6.02	66.77	16.30		130.0	
10642- AAC	IEEE 802.11ac WiFi (160MHz, MCS6, 90pc duty cycle)	Х	5.91	66.85	16.49	0.46	130.0	± 9.6 %
		Y	5.98	67.18	16.64		130.0	***************************************
10010	IFFE 000 44 WE: /400MJ - MOO7	Z	6.03	66.94	16.56	0.40	130.0	
10643- AAC	IEEE 802.11ac WiFi (160MHz, MCS7, 90pc duty cycle)	X	5.75	66.52	16.20	0.46	130.0	± 9.6 %
		Y	5.83	66.86	16.37		130.0	
10644-	IEEE 909 44 co WIE: /400MI - MCCC	Z	5.88	66.65	16.30	0.40	130.0	1000
AAC	IEEE 802.11ac WiFi (160MHz, MCS8, 90pc duty cycle)	X	5.80	66.66	16.30	0.46	130.0	± 9.6 %
		~	5.88	67.03	16.47		130.0	
10645-	IEEE 909 44 as WEE: /4005415 - \$4000	Z	5.94	66.85	16.42	0.40	130.0	1000
AAC	IEEE 802.11ac WiFi (160MHz, MCS9, 90pc duty cycle)	X	5.94	66.78	16.33	0.46	130.0	± 9.6 %
		Y	6.00	67.06	16.46		130.0	
10646-	LTE-TDD (SC-FDMA, 1 RB, 5 MHz,	Z	6.15	67.15	16.54	0.00	130.0	1000
AAE	QPSK, UL Subframe=2,7)		5.05	83.78	28.65	9.30	60.0	± 9.6 %
		Y	6.98	93.27	32.89		60.0	
40047	LTE TOD (CO FOMA 4 DD CO MILE	Z	7.15	91.85	32.42	0.00	60.0	. 0.0 %
10647- AAE	LTE-TDD (SC-FDMA, 1 RB, 20 MHz, QPSK, UL Subframe=2,7)	X	4.54	81.82	27.99	9.30	60,0	± 9.6 %
		Y	5.99	90.07	31.84		60.0	
10648- AAA	CDMA2000 (1x Advanced)	Z X	6.33 0.37	89.46 60.00	31.67 6.05	0.00	60.0 150.0	± 9.6 %
7001		İγ	0.48	61.63	8.16		150.0	
		Ż	0.43	60.11	6.90		150.0	
10652- AAC	LTE-TDD (OFDMA, 5 MHz, E-TM 3.1, Clipping 44%)	X	2.93	65.21	15.11	2.23	80.0	± 9.6 %
		Y	3.20	66.58	16.05		80.0	
		Z	3.10	65.44	15.57		80.0	
10653- AAC	LTE-TDD (OFDMA, 10 MHz, E-TM 3.1, Clipping 44%)	Х	3,55	64.93	15.73	2.23	80.0	± 9.6 %
		Y	3.74	65.80	16.31		80.0	
		Z	3.68	65.02	15.99	<u> </u>	80.0	
10654- AAC	LTE-TDD (OFDMA, 15 MHz, E-TM 3.1, Clipping 44%)	X	3.60	64.60	15.83	2.23	80.0	± 9.6 %
		Y	3.76	65.39	16.34		80.0	
100		Z	3.70	64.69	16.04		80.0	
10655- AAD	LTE-TDD (OFDMA, 20 MHz, E-TM 3.1, Clipping 44%)	X	3.69	64.52	15.89	2.23	80.0	± 9.6 %
		Y	3.83	65.30	16.38		80.0	
10658- AAA	Pulse Waveform (200Hz, 10%)	Z X	3.78 3.48	64.64 68.63	16.09 11.85	10.00	80.0 50.0	± 9.6 %
rvvi		Y	5.65	74.45	13.80	 	50.0	-
		$\frac{1}{Z}$	7.21	77.53	15.77	-	50.0	
10659- AAA	Pulse Waveform (200Hz, 20%)	X	2.03	66.95	10.03	6.99	60.0	± 9.6 %
	1	1	L	<u> </u>		1	1	ļ
		Υ	100.00	101.12	19.79		60.0	

10660- AAA	Pulse Waveform (200Hz, 40%)	Х	0.68	62.61	6.79	3.98	80.0	± 9.6 %
		Y	100.00	101.16	18.64		80.0	
		Z	100.00	99.78	18.10		80.0	
10661- AAA	Pulse Waveform (200Hz, 60%)	Х	0.25	60.00	4.25	2.22	100.0	± 9.6 %
*********		Υ	100.00	102.31	18.13		100.0	
		Z	0.28	60.39	4.93		100.0	
10662- AAA	Pulse Waveform (200Hz, 80%)	Х	6.06	60.21	1.38	0.97	120.0	± 9.6 %
		Υ	100.00	96.37	14.68		120.0	
		Z	9.95	60.38	1.42		120.0	

^E Uncertainty is determined using the max. deviation from linear response applying rectangular distribution and is expressed for the square of the field value.

Calibration Laboratory of Schmid & Partner Engineering AG Zeughausstrasse 43, 8004 Zurich, Switzerland





Schweizerischer Kalibrierdienst Service suisse d'étalonnage C Servizio svizzero di taratura S Swiss Calibration Service

Accreditation No.: SCS 0108

Accredited by the Swiss Accreditation Service (SAS) The Swiss Accreditation Service is one of the signatories to the EA Multilateral Agreement for the recognition of calibration certificates

Client

PC Test

Certificate No: EX3-7409 Jun18

S

CALIBRATION CERTIFICATE

Object

EX3DV4 - SN:7409

Calibration procedure(s)

QA CAL-01.v9, QA CAL-14.v4, QA CAL-23.v5, QA CAL-25.v6

Calibration procedure for dosimetric E-field probes

Calibration date:

June 25, 2018

This calibration certificate documents the traceability to national standards, which realize the physical units of measurements (SI). The measurements and the uncertainties with confidence probability are given on the following pages and are part of the certificate.

All calibrations have been conducted in the closed laboratory facility: environment temperature (22 ± 3)°C and humidity < 70%.

Calibration Equipment used (M&TE critical for calibration)

Primary Standards	ID	Cal Date (Certificate No.)	Scheduled Calibration
Power meter NRP	SN: 104778	04-Apr-18 (No. 217-02672/02673)	Apr-19
Power sensor NRP-Z91	SN: 103244	04-Apr-18 (No. 217-02672)	Apr-19
Power sensor NRP-Z91	SN: 103245	04-Apr-18 (No. 217-02673)	Apr-19
Reference 20 dB Attenuator	SN: S5277 (20x)	04-Apr-18 (No. 217-02682)	Apr-19
Reference Probe ES3DV2	SN: 3013	30-Dec-17 (No. ES3-3013_Dec17)	Dec-18
DAE4	SN: 660	21-Dec-17 (No. DAE4-660_Dec17)	Dec-18
Secondary Standards	ID	Check Date (in house)	Scheduled Check
Power meter E4419B	SN: GB41293874	06-Apr-16 (in house check Jun-18)	In house check: Jun-20
Power sensor E4412A	SN: MY41498087	06-Apr-16 (in house check Jun-18)	In house check: Jun-20
Power sensor E4412A	SN: 000110210	06-Apr-16 (in house check Jun-18)	In house check; Jun-20
RF generator HP 8648C	SN: US3642U01700	04-Aug-99 (in house check Jun-18)	In house check: Jun-20
Network Analyzer HP 8753E	SN: US37390585	18-Oct-01 (in house check Oct-17)	In house check: Oct-18

Name **Function** Signature Calibrated by: Claudio Leubler Laboratory Technician Approved by: Katja Pokovic Technical Manager

Issued: June 26, 2018

This calibration certificate shall not be reproduced except in full without written approval of the laboratory.

Calibration Laboratory of

Schmid & Partner
Engineering AG
Zeughausstrasse 43, 8004 Zurich, Switzerland





S Schweizerischer Kalibrierdienst
C Service suisse d'étalonnage
Servizio svizzero di taratura
Swiss Calibration Service

Accreditation No.: SCS 0108

Accredited by the Swiss Accreditation Service (SAS)

The Swiss Accreditation Service is one of the signatories to the EA Multilateral Agreement for the recognition of calibration certificates

Glossary:

TSL NORMx,y,z tissue simulating liquid sensitivity in free space

ConvF DCP

sensitivity in TSL / NORMx,y,z diode compression point

CF A, B, C, D crest factor (1/duty_cycle) of the RF signal modulation dependent linearization parameters

Polarization φ

φ rotation around probe axis

Polarization 9

9 rotation around an axis that is in the plane normal to probe axis (at measurement center),

i.e., 9 = 0 is normal to probe axis

Connector Angle

information used in DASY system to align probe sensor X to the robot coordinate system

Calibration is Performed According to the Following Standards:

- a) IEEE Std 1528-2013, "IEEE Recommended Practice for Determining the Peak Spatial-Averaged Specific Absorption Rate (SAR) in the Human Head from Wireless Communications Devices: Measurement Techniques", June 2013
- b) IEC 62209-1, ", "Measurement procedure for the assessment of Specific Absorption Rate (SAR) from handheld and body-mounted devices used next to the ear (frequency range of 300 MHz to 6 GHz)", July 2016
- c) IEC 62209-2, "Procedure to determine the Specific Absorption Rate (SAR) for wireless communication devices used in close proximity to the human body (frequency range of 30 MHz to 6 GHz)", March 2010
- d) KDB 865664, "SAR Measurement Requirements for 100 MHz to 6 GHz"

Methods Applied and Interpretation of Parameters:

- NORMx,y,z: Assessed for E-field polarization 9 = 0 (f ≤ 900 MHz in TEM-cell; f > 1800 MHz: R22 waveguide).
 NORMx,y,z are only intermediate values, i.e., the uncertainties of NORMx,y,z does not affect the E²-field uncertainty inside TSL (see below ConvF).
- NORM(f)x,y,z = NORMx,y,z * frequency_response (see Frequency Response Chart). This linearization is implemented in DASY4 software versions later than 4.2. The uncertainty of the frequency response is included in the stated uncertainty of ConvF.
- DCPx,y,z: DCP are numerical linearization parameters assessed based on the data of power sweep with CW signal (no uncertainty required). DCP does not depend on frequency nor media.
- PAR: PAR is the Peak to Average Ratio that is not calibrated but determined based on the signal characteristics
- Ax,y,z; Bx,y,z; Cx,y,z; Dx,y,z; VRx,y,z: A, B, C, D are numerical linearization parameters assessed based on the data of power sweep for specific modulation signal. The parameters do not depend on frequency nor media. VR is the maximum calibration range expressed in RMS voltage across the diode.
- ConvF and Boundary Effect Parameters: Assessed in flat phantom using E-field (or Temperature Transfer Standard for f ≤ 800 MHz) and inside waveguide using analytical field distributions based on power measurements for f > 800 MHz. The same setups are used for assessment of the parameters applied for boundary compensation (alpha, depth) of which typical uncertainty values are given. These parameters are used in DASY4 software to improve probe accuracy close to the boundary. The sensitivity in TSL corresponds to NORMx,y,z * ConvF whereby the uncertainty corresponds to that given for ConvF. A frequency dependent ConvF is used in DASY version 4.4 and higher which allows extending the validity from ± 50 MHz to ± 100 MHz.
- Spherical isotropy (3D deviation from isotropy): in a field of low gradients realized using a flat phantom exposed by a patch antenna.
- Sensor Offset: The sensor offset corresponds to the offset of virtual measurement center from the probe tip (on probe axis). No tolerance required.
- Connector Angle: The angle is assessed using the information gained by determining the NORMx (no uncertainty required).

Probe EX3DV4

SN:7409

Manufactured:

November 24, 2015

Calibrated:

June 25, 2018

Calibrated for DASY/EASY Systems

(Note: non-compatible with DASY2 system!)

DASY/EASY - Parameters of Probe: EX3DV4 - SN:7409

Basic Calibration Parameters

	Sensor X	Sensor Y	Sensor Z	Unc (k=2)
Norm (μV/(V/m) ²) ^A	0.38	0.33	0.38	± 10.1 %
DCP (mV) ^B	100.8	102.3	97.7	

Modulation Calibration Parameters

UID	Communication System Name		A dB	B dB√μV	С	D dB	VR mV	Unc ^t (k=2)
0	CW	×	0.0	0.0	1.0	0.00	157.1	±2.2 %
		Y	0.0	0.0	1.0		172.6	
		Z	0.0	0.0	1.0		175.7	

Note: For details on UID parameters see Appendix.

Sensor Model Parameters

	C1 fE	C2 fF	α V-1	T1 ms.V ⁻²	T2 ms.V⁻¹	T3	T4 V-2	T5 V~1	Т6
<u> </u>			٧			ms	· ·	٧	
Χ	15.40	116.5	36.38	2.655	0.140	4.978	0.000	0.017	1.008
Y	27.94	206.6	35.20	4.338	0.095	4.989	1.642	0.000	1.004
Z	31.47	244.0	37.99	3.819	0.313	5.030	0.103	0.363	1.006

The reported uncertainty of measurement is stated as the standard uncertainty of measurement multiplied by the coverage factor k=2, which for a normal distribution corresponds to a coverage probability of approximately 95%.

A The uncertainties of Norm X,Y,Z do not affect the E²-field uncertainty inside TSL (see Pages 5 and 6).

B Numerical linearization parameter: uncertainty not required.

E Uncertainty is determined using the max, deviation from linear response applying rectangular distribution and is expressed for the square of the field value.

DASY/EASY - Parameters of Probe: EX3DV4 - SN:7409

Calibration Parameter Determined in Head Tissue Simulating Media

					· ·			
f (MHz) ^C	Relative Permittivity ^F	Conductivity (S/m) F	ConvF X	ConvF Y	ConvF Z	Alpha ^G	Depth ^G (mm)	Unc (k=2)
750	41.9	0.89	9.91	9.91	9.91	0.44	0.90	± 12.0 %
835	41.5	0.90	9.67	9.67	9.67	0.46	0.85	± 12.0 %
1750	40.1	1.37	8.43	8.43	8.43	0.38	0.80	± 12.0 %
1900	40.0	1.40	8.05	8.05	8.05	0.38	0.84	± 12.0 %
2300	39.5	1.67	7.57	7.57	7.57	0.32	0.80	± 12.0 %
2450	39.2	1.80	7.23	7.23	7,23	0.34	0.86	± 12.0 %
2600	39.0	1.96	6.98	6.98	6.98	0.39	0.86	± 12.0 %
5250	35.9	4.71	5.20	5.20	5.20	0.40	1.80	± 13.1 %
5600	35.5	5.07	4.77	4.77	4.77	0.40	1.80	± 13.1 %
5750	35.4	5.22	4.82	4.82	4.82	0.40	1.80	± 13.1 %

^c Frequency validity above 300 MHz of ± 100 MHz only applies for DASY v4.4 and higher (see Page 2), else it is restricted to ± 50 MHz. The uncertainty is the RSS of the ConvF uncertainty at calibration frequency and the uncertainty for the indicated frequency band. Frequency validity below 300 MHz is ± 10, 25, 40, 50 and 70 MHz for ConvF assessments at 30, 64, 128, 150 and 220 MHz respectively. Above 5 GHz frequency validity can be extended to ± 110 MHz.

At frequencies below 3 CHz, the contribution of the contribution

At frequencies below 3 GHz, the validity of tissue parameters (ϵ and σ) can be relaxed to \pm 10% if liquid compensation formula is applied to measured SAR values. At frequencies above 3 GHz, the validity of tissue parameters (ϵ and σ) is restricted to \pm 5%. The uncertainty is the RSS of the ConvF uncertainty for indicated target tissue parameters.

⁶ Alpha/Depth are determined during calibration. SPEAG warrants that the remaining deviation due to the boundary effect after compensation is always less than ± 1% for frequencies below 3 GHz and below ± 2% for frequencies between 3-6 GHz at any distance larger than half the probe tip diameter from the boundary.

DASY/EASY - Parameters of Probe: EX3DV4 - SN:7409

Calibration Parameter Determined in Body Tissue Simulating Media

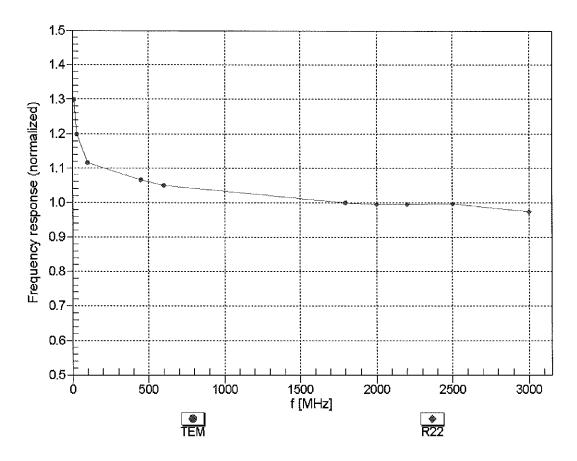
					•			
f (MHz) ^C	Relative Permittivity ^F	Conductivity (S/m) ^F	ConvF X	ConvF Y	ConvF Z	Alpha ^G	Depth ^G (mm)	Unc (k=2)
750	55.5	0.96	9.82	9.82	9.82	0.52	0.84	± 12.0 %
835	55.2	0.97	9.63	9.63	9.63	0.48	0.80	± 12.0 %
1750	53.4	1.49	7.91	7.91	7.91	0.36	0.93	± 12.0 %
1900	53.3	1.52	7.60	7.60	7.60	0.44	0.80	± 12.0 %
2300	52.9	1.81	7.36	7.36	7.36	0.38	0.88	± 12.0 %
2450	52.7	1.95	7.24	7.24	7.24	0.33	0.89	± 12.0 %
2600	52.5	2.16	7.07	7.07	7.07	0.32	0.96	± 12.0 %
5250	48.9	5.36	4.67	4.67	4.67	0.50	1.90	± 13.1 %
5600	48.5	5.77	4.25	4.25	4.25	0.50	1.90	± 13.1 %
5750	48.3	5.94	4.32	4.32	4.32	0.50	1.90	± 13.1 %

^c Frequency validity above 300 MHz of ± 100 MHz only applies for DASY v4.4 and higher (see Page 2), else it is restricted to ± 50 MHz. The uncertainty is the RSS of the ConvF uncertainty at calibration frequency and the uncertainty for the indicated frequency band. Frequency validity below 300 MHz is ± 10, 25, 40, 50 and 70 MHz for ConvF assessments at 30, 64, 128, 150 and 220 MHz respectively. Above 5 GHz frequency validity can be extended to ± 110 MHz.

F At frequencies below 3 GHz, the validity of tissue parameters (ε and σ) can be relaxed to ± 10% if liquid compensation formula is applied to measured SAR values. At frequencies above 3 GHz, the validity of tissue parameters (ε and σ) is restricted to ± 5%. The uncertainty is the RSS of the ConvF uncertainty for indicated target tissue parameters.

GAlpha/Depth are determined during calibration. SPEAG warrants that the remaining deviation due to the boundary effect after compensation is always less than ± 1% for frequencies below 3 GHz and below ± 2% for frequencies between 3-6 GHz at any distance larger than half the probe tip diameter from the boundary.

Frequency Response of E-Field (TEM-Cell:ifi110 EXX, Waveguide: R22)

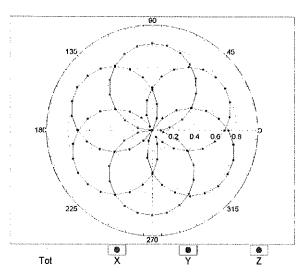


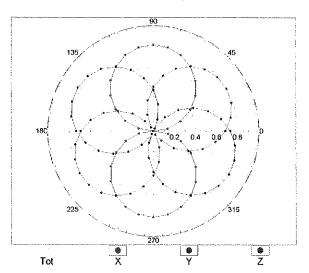
Uncertainty of Frequency Response of E-field: ± 6.3% (k=2)

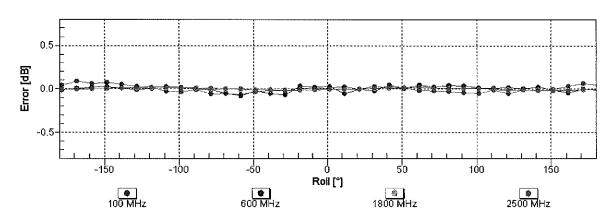
Receiving Pattern (ϕ), $\vartheta = 0^{\circ}$

f=600 MHz,TEM

f=1800 MHz,R22

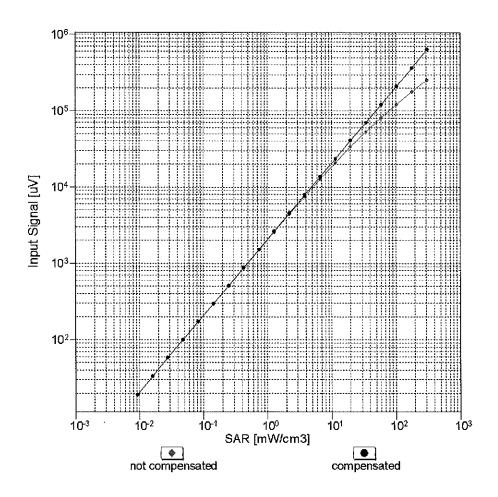


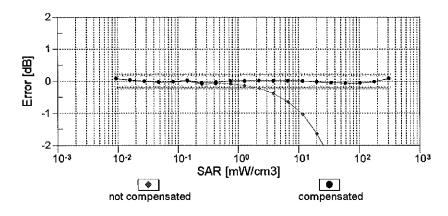




Uncertainty of Axial Isotropy Assessment: ± 0.5% (k=2)

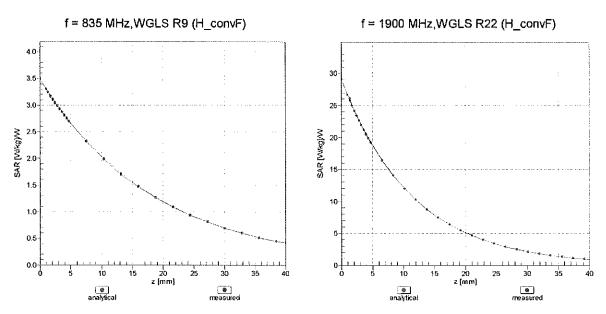
Dynamic Range f(SAR_{head}) (TEM cell , f_{eval}= 1900 MHz)



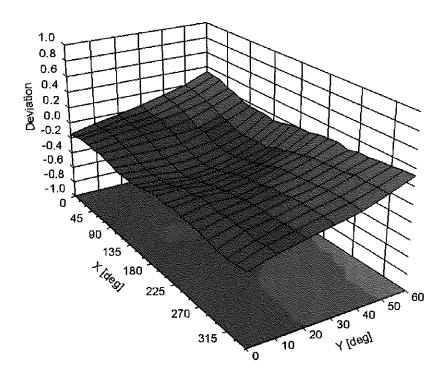



Uncertainty of Linearity Assessment: ± 0.6% (k=2)

Conversion Factor Assessment



Deviation from Isotropy in Liquid Error (φ, θ), f = 900 MHz





DASY/EASY - Parameters of Probe: EX3DV4 - SN:7409

Other Probe Parameters

Sensor Arrangement	Triangular
Connector Angle (°)	41.5
Mechanical Surface Detection Mode	enabled
Optical Surface Detection Mode	disabled
Probe Overall Length	337 mm
Probe Body Diameter	10 mm
Tip Length	9 mm
Tip Diameter	2.5 mm
Probe Tip to Sensor X Calibration Point	1 mm
Probe Tip to Sensor Y Calibration Point	1 mm
Probe Tip to Sensor Z Calibration Point	1 mm
Recommended Measurement Distance from Surface	1.4 mm

Appendix: Modulation Calibration Parameters

ÜID	lix: Modulation Calibration Para Communication System Name		A dB	B dBõV	С	D dB	VR mV	Max Unc ^E (k=2)
0	CW	Х	0.00	0.00	1.00	0.00	157.1	± 2.2 %
		Υ	0.00	0.00	1.00		172.6	
		Z	0.00	0.00	1.00		175.7	
10010- CAA	SAR Validation (Square, 100ms, 10ms)	X	1.25	60.42	5.97	10.00	20.0	± 9.6 %
		Υ	1.37	61.35	6.72		20.0	
10044		Z	1.46	61.54	7.06		20.0	
10011- CAB	UMTS-FDD (WCDMA)	X	0.71	66.47	12.38	0.00	150.0	± 9.6 %
		Y	1.49	76.31	19.52		150.0	
40040	LEEE 000 441 148E 0 4 OU 10 O	Z	0.80	65.38	13.27		150.0	
10012- CAB	IEEE 802.11b WiFi 2.4 GHz (DSSS, 1 Mbps)	Х	0.97	63.61	14.22	0.41	150.0	± 9.6 %
		Y	1.14	65.32	16.39		150.0	
40040	IEEE 000 44 MIEE	Z	1.01	62.66	14.20		150.0	
10013- CAB	IEEE 802.11g WiFi 2.4 GHz (DSSS- OFDM, 6 Mbps)	Х	3.98	66.92	16.39	1.46	150.0	±9.6%
		Υ	4.51	67.09	17.14		150.0	
40004	COM EDD (TDIM COMO)	Z	4.51	66.48	16.81		150.0	
10021- DAC	GSM-FDD (TDMA, GMSK)	X	2.93	68.02	10.47	9.39	50.0	± 9.6 %
		Y	5.30	74.12	13.20		50.0	
40000	CERC FOR (FRIANCE)	Z	8.30	79.26	15.55		50.0	
10023- DAC	GPRS-FDD (TDMA, GMSK, TN 0)	X	2.04	64.26	8.75	9.57	50.0	± 9.6 %
		Υ	3.75	70.52	11.87		50.0	
40004		Z	5.18	74.16	13.81		50.0	
10024- DAC	GPRS-FDD (TDMA, GMSK, TN 0-1)	X	0.77	60.84	5.97	6.56	60.0	± 9.6 %
	44	Y	100.00	98.81	18.33		60.0	
10005		Z	7.39	79.44	14.17		60.0	
10025- DAC	EDGE-FDD (TDMA, 8PSK, TN 0)	Х	2.92	62.32	21.25	12.57	50.0	± 9.6 %
		Y	3.79	70.21	26.28		50.0	***
40000		Z	3.08	62.64	21.59		50.0	
10026- DAC	EDGE-FDD (TDMA, 8PSK, TN 0-1)	Х	4.19	76.79	26.73	9.56	60.0	± 9.6 %
		Υ	5.08	81.51	29.10		60.0	
4000=		Z	4.89	79.35	27.91		60.0	
10027- DAC	GPRS-FDD (TDMA, GMSK, TN 0-1-2)	X	0.43	60.00	4.84	4.80	80.0	± 9.6 %
		Υ	100.00	98.82	17.61		80.0	
10000		Z	99.96	97.90	17.31		0.08	
10028- DAC	GPRS-FDD (TDMA, GMSK, TN 0-1-2-3)	×	0.29	60.00	4.20	3.55	100.0	± 9.6 %
		Υ	100.00	100.72	17.79		100.0	
40000	FDOE FOR (TDAM STORY	Z	0.57	63.31	6.83		100.0	
10029- DAC	EDGE-FDD (TDMA, 8PSK, TN 0-1-2)	X	3.08	70.55	22.84	7.80	80.0	± 9.6 %
		Y	3.50	73.17	24.28		80.0	
10030-	IEEE 802.15.1 Bluetooth (GFSK, DH1)	Z X	3,45 0.52	72.07 60.00	23.57 4.79	5.30	80.0 70.0	± 9.6 %
CAA		Υ	1.54	67.33	0.00		70.0	
CAA		1 1			9.06		70.0	
CAA		7	1 17	65.26	ייות עבן ן			
10031-	IEEE 802.15.1 Bluetooth (GFSK, DH3)	Z X	1.17 0.04	65.26 196.26	8,49 30.81	1.88	70.0 100.0	± 9.6 %
	IEEE 802.15.1 Bluetooth (GFSK, DH3)					1.88		± 9.6 %

June 25, 2018

10032-	IEEE 802.15.1 Bluetooth (GFSK, DH5)	Х	0.00	86.08	35.43	1,17	100.0	± 9.6 %
CAA	1222 GOZITON Blastestin (Gr. Gr.) Bitto)					,,,,		
		Υ	99.99	344.89	100.44		100.0	
		Ζ	1.14	132.41	13.71		100.0	
10033~ CAA	IEEE 802.15.1 Bluetooth (PI/4-DQPSK, DH1)	Х	0.95	60.75	6.54	5.30	70.0	±9.6 %
······		Υ	4.98	80.79	18.23		70.0	
		Z	3.25	75.39	16.74		70.0	
10034- CAA	IEEE 802.15.1 Bluetooth (PI/4-DQPSK, DH3)	Х	3.04	65.72	5.34	1.88	100.0	± 9.6 %
		Υ	1.68	70.56	12.82		100.0	
		Z	0.99	64.34	10.07		100.0	
10035- CAA	IEEE 802.15.1 Bluetooth (PI/4-DQPSK, DH5)	Х	24.75	218.80	26.78	1.17	100.0	± 9.6 %
		Y	1.37	69.43	12.15		100.0	
40000	1 1 1 1 1 1 1 1 1 1 1 1 1 1 1 1 1 1 1	Z	0.77	62.85	8.95		100.0	
10036- CAA	IEEE 802.15.1 Bluetooth (8-DPSK, DH1)	X	0.94	60.83	6.63	5.30	70.0	± 9.6 %
		Y	7.23	85.73	19.90		70.0	
4000=		Z	3.94	78.17	17.83		70.0	1000
10037- CAA	IEEE 802.15.1 Bluetooth (8-DPSK, DH3)	X	1.41	63.61	4.82	1.88	100.0	± 9.6 %
		Y	1.40	68.85	12.14		100.0	
40000	Immer ooo as a mile and a month of the	Z	0.93	63.88	9.84		100.0	
10038- CAA	IEEE 802.15.1 Bluetooth (8-DPSK, DH5)	Х	26.17	217.46	26.16	1.17	100.0	± 9.6 %
		Y	1.45	70.29	12.67		100.0	
40000	ODMA 2020 (4: DTT DO4)	Z	0.78	63.02	9.17	0.00	100.0	
10039- CAB	CDMA2000 (1xRTT, RC1)	X	21.96	306.20	30.49	0,00	150.0	± 9.6 %
		Υ	1.63	72.13	12.95		150.0	
		Z	0.63	61.62	7.75		150.0	
10042- CAB	IS-54 / IS-136 FDD (TDMA/FDM, PI/4- DQPSK, Halfrate)	X	1.01	60.95	6.26	7.78	50.0	± 9.6 %
		Y	1.74	65.58	9.03		50.0	
		Z.	1.77	65.58	9.34		50.0	
10044- CAA	IS-91/EIA/TIA-553 FDD (FDMA, FM)	Х	0.10	124.30	3.45	0.00	150.0	± 9.6 %
		Υ	0.01	119.74	2.99		150.0	
		Z	0.14	123.41	9.03		150.0	
10048- CAA	DECT (TDD, TDMA/FDM, GFSK, Full Slot, 24)	Х	2.82	62.25	9.34	13.80	25.0	± 9.6 %
·····		Υ	3.46	64.98	10.90		25.0	
		Z	4.35	67.54	12.61		25.0	
10049- CAA	DECT (TDD, TDMA/FDM, GFSK, Double Slot, 12)	Х	2.47	64.28	8.96	10.79	40.0	± 9.6 %
		Y	3,27	67.55	10.82		40.0	
40050	11170 700 (700 000)	Z	4.02	69.88	12.36		40.0	
10056- CAA	UMTS-TDD (TD-SCDMA, 1.28 Mcps)	Х	2.81	66.64	10.78	9.03	50.0	± 9.6 %
		Y	11.82	86.24	20.09		50.0	
40050	FDOT FDD /FDLLL SDOK TV S 4 S 5	Z	9.59	84.12	20.02		50.0	
10058- DAC	EDGE-FDD (TDMA, 8PSK, TN 0-1-2-3)	X	2.65	68.11	20,96	6.55	100.0	± 9.6 %
		Y	2.94	70.05	22.07		100.0	
10059-	IEEE 802.11b WiFi 2.4 GHz (DSSS, 2	Z X	2.91 0.95	69.15 64.02	14.39	0.61	100,0 110.0	± 9.6 %
CAB	Mbps)	Y	4 4 4	60 40	16.00		440.0	
			1.14	66.10 63.23	16.82		110.0	
10060-	IEEE 802.11b WiFi 2.4 GHz (DSSS, 5.5	Z	1.00 1.76	81.26	14.55	1 20	110.0	TUC D/
CAB	Mbps)				19.48	1.30	110.0	± 9.6 %
		Y	100.00	150.16	40.00		110.0	
		<u>Z</u>	1.90	81.85	20.27		110.0	1

EX3DV4-SN:7409

10082	10061- CAB	IEEE 802.11b WiFi 2.4 GHz (DSSS, 11 Mbps)	X	1.18	69.71	16.58	2.04	110.0	± 9.6 %
Tele			1 🗸	1 0/	70 20	24.00	*****	440.0	
10082	······						***************************************		
CAC	10062-	IEEE 802 11a/b WIEI 5 CHz (OEDM 6					0.40		1000
LEEE 802.11a/h WiFi 5 GHz (OFDM, 9 X 3.81 66.43 16.23 100.0 ± 9.6							0.49		± 9.6 %
10063-									
CAC	40000								
Table							0.72		± 9.6 %
10064- IEEE 802.11a/h WiFi 5 GHz (OFDM, 12 X 3.97 67.23 16.12 0.86 100.0 ± 9.6									
CAC Mbps									
Tooles				3.97			0.86		± 9.6 %
10066- CAC Mbps Y 4.42 67.15 16.92 100.0 ± 9.6								100.0	
CAC Mbps				4.55	66.72	16.52		100.0	
10066-			X	3.85	66.82	16.06	1.21	100.0	± 9.6 %
Toolege			Υ	4.42	67.15	16.92	****	100.0	
10066-							*****		
Y 4.41 67.05 17.01 100.0 10067- 10067- 10068- 1							1.46		± 9.6 %
TOOR TOOR			Y	4.41	67.05	17.01		100.0	
10067- IEEE 802.11a/h WiFi 5 GHz (OFDM, 36 X 4.01 66.66 16.35 2.04 100.0 ± 9.6									
Y 4.65 67.23 17.40 100.0 100.0 10068-	•				<u> </u>		2.04		± 9.6 %
Tools	***************************************		Υ	4.65	67.23	17.40	,,,,,,	100.0	
LEEE 802.11a/h WiFi 5 GHz (OFDM, 48 X 4.12 66.97 16.78 2.55 100.0 ± 9.6									
Y 4.69 67.14 17.56 100.0							2.55		± 9.6 %
Toolege			Υ	4 69	67 14	17.56		100.0	
IEEE 802.11a/h WiFi 5 GHz (OFDM, 54 X 4.11 66.73 16.77 2.67 100.0 ± 9.6									
Y 4.72 67.08 17.69 100.0							2.67		± 9.6 %
Tell Tell	***************************************		$\top_{\mathbf{Y}}$	4 72	67.08	17.69		100.0	
10071-									
Y 4.59 67.07 17.37 100.0 2 4.60 66.53 17.10 100.0 10072- IEEE 802.11g WiFi 2.4 GHz (DSSS/OFDM, 12 Mbps)							1.99		± 9.6 %
Table Tabl		,,,,,,,,,,,,,,,,,,,,,,,,,,,,,,,,,,,,,,,	V	4 59	67.07	17 37		100.0	
Too Too									
Y 4.51 67.19 17.50 100.0							2.30		± 9.6 %
Z 4.54 66.70 17.26 100.0 10073-	0, 12	(DOGGIGI DIII, 12 IIIDPO)	 	4.51	67 19	17.50		100.0	
10073-			_						
Y 4.56 67.35 17.81 100.0 10074- CAB IEEE 802.11g WiFi 2.4 GHz (DSSS/OFDM, 24 Mbps) X 4.11 67.36 17.40 3.30 100.0 ± 9.6 CAB (DSSS/OFDM, 24 Mbps) Y 4.57 67.31 17.95 100.0 ± 9.6 CAB (DSSS/OFDM, 24 Mbps) Z 4.60 66.82 17.73 100.0			X				2.83		± 9.6 %
Z 4.59 66.87 17.58 100.0		,	Y	4,56	67.35	17.81		100.0	
10074- CAB IEEE 802.11g WiFi 2.4 GHz (DSSS/OFDM, 24 Mbps) X 4.11 67.36 17.40 3.30 100.0 ± 9.6 CAB (DSSS/OFDM, 24 Mbps) Y 4.57 67.31 17.95 100.0 Z 4.60 66.82 17.73 100.0 10075- CAB IEEE 802.11g WiFi 2.4 GHz (DSSS/OFDM, 36 Mbps) X 4.18 67.58 17.73 3.82 90.0 ± 9.6 10076- CAB IEEE 802.11g WiFi 2.4 GHz (DSSS/OFDM, 48 Mbps) X 4.24 67.48 17.91 4.15 90.0 ± 9.6 10077- CAB IEEE 802.11g WiFi 2.4 GHz (DSSS/OFDM, 54 Mbps) X 4.28 67.60 18.06 4.30 90.0 ± 9.6									
Y 4.57 67.31 17.95 100.0 Z 4.60 66.82 17.73 100.0 10075- CAB (DSSS/OFDM, 36 Mbps) Y 4.58 67.25 18.15 90.0 Z 4.61 66.79 17.96 90.0 10076- CAB (DSSS/OFDM, 48 Mbps) Y 4.61 67.08 18.28 90.0 Z 4.65 66.67 18.13 90.0 10077- CAB (DSSS/OFDM, 54 Mbps) Y 4.28 67.60 18.06 4.30 90.0 ± 9.6							3.30		± 9.6 %
Z 4.60 66.82 17.73 100.0 10075- IEEE 802.11g WiFi 2.4 GHz	***************************************		TY	4.57	67.31	17.95		100.0	
10075- CAB IEEE 802.11g WiFi 2.4 GHz (DSSS/OFDM, 36 Mbps) X 4.18 67.58 17.73 3.82 90.0 ± 9.6 Y 4.58 67.25 18.15 90.0 Z 4.61 66.79 17.96 90.0 10076- CAB IEEE 802.11g WiFi 2.4 GHz (DSSS/OFDM, 48 Mbps) X 4.24 67.48 17.91 4.15 90.0 ± 9.6 Y 4.61 67.08 18.28 90.0 2 4.65 66.67 18.13 90.0 10077- CAB IEEE 802.11g WiFi 2.4 GHz (DSSS/OFDM, 54 Mbps) X 4.28 67.60 18.06 4.30 90.0 ± 9.6									
Y 4.58 67.25 18.15 90.0 Z 4.61 66.79 17.96 90.0 10076- IEEE 802.11g WiFi 2.4 GHz X 4.24 67.48 17.91 4.15 90.0 ± 9.6 CAB (DSSS/OFDM, 48 Mbps) Y 4.61 67.08 18.28 90.0 Z 4.65 66.67 18.13 90.0 10077- IEEE 802.11g WiFi 2.4 GHz X 4.28 67.60 18.06 4.30 90.0 ± 9.6 (DSSS/OFDM, 54 Mbps)							3.82		± 9.6 %
Z 4.61 66.79 17.96 90.0 10076- IEEE 802.11g WIFi 2.4 GHz X 4.24 67.48 17.91 4.15 90.0 ± 9.6 CAB (DSSS/OFDM, 48 Mbps) Y 4.61 67.08 18.28 90.0 Z 4.65 66.67 18.13 90.0 10077- IEEE 802.11g WIFi 2.4 GHz X 4.28 67.60 18.06 4.30 90.0 ± 9.6 CAB (DSSS/OFDM, 54 Mbps)			Y	4.58	67.25	18.15		90.0	
10076- CAB IEEE 802.11g WiFi 2.4 GHz (DSSS/OFDM, 48 Mbps) X 4.24 67.48 17.91 4.15 90.0 ± 9.6 Y 4.61 67.08 18.28 90.0 Z 4.65 66.67 18.13 90.0 10077- CAB IEEE 802.11g WiFi 2.4 GHz (DSSS/OFDM, 54 Mbps) X 4.28 67.60 18.06 4.30 90.0 ± 9.6	···	A							
Y 4.61 67.08 18.28 90.0 Z 4.65 66.67 18.13 90.0 10077- CAB IEEE 802.11g WiFi 2.4 GHz (DSSS/OFDM, 54 Mbps) X 4.28 67.60 18.06 4.30 90.0 ± 9.6							4.15	·	± 9.6 %
Z 4.65 66.67 18.13 90.0		, , , , , , , , , , , , , , , , , , , ,	TY	4.61	67.08	18.28		90.0	
10077- IEEE 802.11g WiFi 2.4 GHz X 4.28 67.60 18.06 4.30 90.0 ± 9.6 (DSSS/OFDM, 54 Mbps)								+	
			X				4.30		± 9.6 %
1 1 4.04 07.10 10.41 1 30.0	UND	(DOGO/OT DIVI, OT WIDPS)	1 🗸	4 64	67.18	18 // 1	<u> </u>	an n	
Z 4.68 66.76 18.25 90.0									

10081- CAB	CDMA2000 (1xRTT, RC3)	X	7.85	258.95	40.09	0.00	150.0	± 9.6 %
		Y	0.57	64.50	9.19		150.0	
	***************************************	Z	0.37	60.00	6.09		150.0	
10082- CAB	IS-54 / IS-136 FDD (TDMA/FDM, PI/4- DQPSK, Fullrate)	Х	72.13	59.07	0.77	4.77	80.0	± 9.6 %
		Y	7.02	60.09	1.53		80.0	***************************************
		Z	7.63	60.12	1.53		80.0	
10090- DAC	GPRS-FDD (TDMA, GMSK, TN 0-4)	X	0.78	60.88	6.00	6.56	60.0	± 9.6 %
		Y	100.00	98.83	18.35		60.0	
10097- CAB	UMTS-FDD (HSDPA)	Z X	8.66 1.12	80.77 65.69	14.58 11.46	0.00	60.0 150.0	± 9.6 %
		Υ	2.39	74.48	18.29		150.0	
		Z	1.58	66.95	14.31		150.0	
10098- CAB	UMTS-FDD (HSUPA, Subtest 2)	Х	1.11	65.81	11.55	0.00	150.0	± 9.6 %
		Υ	2.34	74.47	18.31		150.0	
		Z	1.54	66.88	14.28		150.0	
10099- DAC	EDGE-FDD (TDMA, 8PSK, TN 0-4)	Х	4.22	76.90	26.77	9.56	60.0	±9.6%
		Y	5.12	81.66	29.15		60.0	
40400	LTE EDD (OO EDMA 4000) ED 00	Z	4.92	79.46	27.95	0.00	60.0	
10100- CAD	LTE-FDD (SC-FDMA, 100% RB, 20 MHz, QPSK)	X	2.39	69.31	16.37	0.00	150.0	± 9.6 %
		Z	3.20	72.58	18.18		150.0	
10101- CAD	LTE-FDD (SC-FDMA, 100% RB, 20 MHz, 16-QAM)	X	2.69 2.61	68.81 67.07	15.94 15.44	0.00	150.0 150.0	± 9.6 %
	THILE, TO QUIII)	Y	3.12	68.53	16.66		150.0	
		Z	2.91	66.65	15.40		150.0	
10102- CAD	LTE-FDD (SC-FDMA, 100% RB, 20 MHz, 64-QAM)	X	2.71	67.23	15.58	0.00	150.0	± 9.6 %
		Υ	3.22	68.53	16.74		150.0	
		Z	3.02	66.72	15.54		150.0	
10103- CAD	LTE-TDD (SC-FDMA, 100% RB, 20 MHz, QPSK)	Х	3.72	71.26	18.49	3.98	65.0	± 9.6 %
		Υ	4.70	73.63	19.84		65.0	
***************************************		Z	4.41	71.81	18.98		65.0	
10104- CAD	LTE-TDD (SC-FDMA, 100% RB, 20 MHz, 16-QAM)	X	3.95	69.27	17.90	3.98	65.0	± 9.6 %
		Y	4.71	71.04	19.29		65.0	
10105- CAD	LTE-TDD (SC-FDMA, 100% RB, 20 MHz, 64-QAM)	X	4.63 3.78	70.10 68.25	18.86 17.72	3.98	65.0 65.0	± 9.6 %
		Y	4.47	69.73	18.97	1	65.0	
		Z	4,37	68.68	18.48		65.0	
10108- CAE	LTE-FDD (SC-FDMA, 100% RB, 10 MHz, QPSK)	×	1.98	69.15	15.95	0.00	150.0	± 9.6 %
		Y	2.77	72.39	18.20		150.0	
		Z	2.29	68.22	15.72		150.0	
10109- CAE	LTE-FDD (SC-FDMA, 100% RB, 10 MHz, 16-QAM)	X	2.19	67.24	14.70	0.00	150.0	± 9.6 %
		Y	2.80	69.06	16.71		150.0	<u> </u>
10110- CAE	LTE-FDD (SC-FDMA, 100% RB, 5 MHz, QPSK)	Z X	2.54 1.35	66.58 66.94	15.14 13.41	0.00	150.0 150.0	± 9.6 %
		Y	2.32	72.63	18.00		150.0	<u> </u>
		Z	1.78	67.28	14.92		150.0	
10111- CAE	LTE-FDD (SC-FDMA, 100% RB, 5 MHz, 16-QAM)	X	1.58	65.90	12.12	0.00	150.0	± 9.6 %
		Y	2.81	72.30	17.60		150.0	
		Z	2.22	67.49	14.99		150.0	

10112- CAE	LTE-FDD (SC-FDMA, 100% RB, 10 MHz, 64-QAM)	Х	2.30	67.45	14.81	0.00	150.0	± 9.6 %
		Υ	2.93	69.12	16.76		150.0	
		Z	2.66	66.72	15.26		150.0	
10113- CAE	LTE-FDD (SC-FDMA, 100% RB, 5 MHz, 64-QAM)	Х	1.64	65.77	12.05	0.00	150.0	±9.6 %
		Υ	2.95	72.32	17.65		150.0	
		Ζ	2.37	67.73	15.17		150.0	
10114- CAC	IEEE 802.11n (HT Greenfield, 13.5 Mbps, BPSK)	Х	4.34	66.99	16.28	0.00	150.0	± 9.6 %
***		Υ	4.86	67.57	16.78		150.0	
40445	IEEE OOD 44 /UT O	Z	4.82	66.90	16.32		150.0	
10115- CAC	IEEE 802.11n (HT Greenfield, 81 Mbps, 16-QAM)	X	4.58	67.29	16.33	0.00	150.0	± 9.6 %
		Υ	5.08	67.61	16.77		150.0	
10116-	JEEE 000 44- (UT OS-I-I 405 M)	Z	5.06	66.98	16.35		150.0	
CAC	IEEE 802.11n (HT Greenfield, 135 Mbps, 64-QAM)	X	4.40	67.26	16.31	0.00	150.0	± 9.6 %
		Y	4.93	67.75	16.79		150.0	
40447	IEEE 000 442 /UEAE 1 40 512	Z	4.89	67.04	16.31		150.0	
10117- CAC	IEEE 802.11n (HT Mixed, 13.5 Mbps, BPSK)	X	4.33	66.90	16.26	0.00	150.0	± 9.6 %
		Υ	4.84	67.46	16.74		150.0	
40440	IEEE 000 44 - /UTAK L 04 AM	Z	4.79	66.75	16.26		150.0	
10118- CAC	IEEE 802.11n (HT Mixed, 81 Mbps, 16-QAM)	X	4.58	67.24	16.31	0.00	150.0	±9.6%
***************************************		Y	5.15	67.78	16.86		150.0	
40440	FEET COO AA (UTAN) AARTAN OA	Z	5.14	67.21	16.48		150.0	
10119- CAC	IEEE 802.11n (HT Mixed, 135 Mbps, 64-QAM)	Х	4.39	67.16	16.27	0.00	150.0	± 9.6 %
		Υ	4.94	67.78	16.81		150.0	
		Z	4.90	67.08	16.34		150.0	
10140- CAD	LTE-FDD (SC-FDMA, 100% RB, 15 MHz, 16-QAM)	Х	2.65	67.18	15.35	0.00	150.0	± 9.6 %
		Υ	3.23	68.57	16.65		150.0	
		Z	3.03	66.74	15.44		150.0	
10141- CAD	LTE-FDD (SC-FDMA, 100% RB, 15 MHz, 64-QAM)	X	2.80	67.68	15.68	0.00	150.0	± 9.6 %
		Υ	3.37	68.79	16.86		150.0	
		Ζ	3.16	66.97	15.67		150.0	
10142- CAD	LTE-FDD (SC-FDMA, 100% RB, 3 MHz, QPSK)	X	0.71	61.44	8.06	0.00	150.0	± 9.6 %
		Υ	2.27	74.06	17.56		150.0	
		Z	1.48	66.51	13.59		150.0	
10143- CAD	LTE-FDD (SC-FDMA, 100% RB, 3 MHz, 16-QAM)	Х	0.73	60.00	6.15	0.00	150.0	± 9.6 %
		Υ	2.80	73.44	16.54		150.0	
10111		Z	1.85	66.55	13.15		150.0	
10144- CAD	LTE-FDD (SC-FDMA, 100% RB, 3 MHz, 64-QAM)	Х	0.73	60.00	5.65	0.00	150.0	± 9.6 %
		Y	1.85	66.75	12.85		150.0	
40445	LITE EDD (OO EDIA) AGGG TO (Z	1.61	64.01	11.28		150.0	<u></u>
10145- CAE	LTE-FDD (SC-FDMA, 100% RB, 1.4 MHz, QPSK)	Х	5.16	385.51	36.59	0.00	150.0	± 9.6 %
		Y	0.54	60.00	5.91		150.0	
10146-	LTE-FDD (SC-FDMA, 100% RB, 1.4	Z X	0.58	60.00	5.88 0.00	0.00	150.0 150.0	±9.6%
CAE	MHz, 16-QAM)							
		Υ	0.74	60.00	4.95		150.0	
	Name	Z	0.80	60.00	5.53		150.0	
10147- CAE	LTE-FDD (SC-FDMA, 100% RB, 1.4 MHz, 64-QAM)	X	0.00	60.00	0.00	0.00	150.0	± 9.6 %
		Υ	0.60	58.26	3.86		150.0	
		Z	0.82	60.00	5.58		150.0	

	1			т				
10149-	LTE-FDD (SC-FDMA, 50% RB, 20 MHz,	X	2.21	67.36	14.78	0.00	150.0	± 9.6 %
CAD	16-QAM)	Y	2.81	69.16	16.77		150.0	
		Z	2.55	66.65	15.19		150.0	
10150-	LTE-FDD (SC-FDMA, 50% RB, 20 MHz,	X	2.32	67.56	14.88	0.00	150.0	± 9.6 %
CAD	64-QAM)	^`	2.02	01.00	1 1 1 1 1 1	0.00	100.0	20.0 %
		Υ	2.94	69.22	16.82		150.0	
		Z	2.67	66.78	15.30		150.0	
10151-	LTE-TDD (SC-FDMA, 50% RB, 20 MHz,	X	3.66	73.29	18.78	3.98	65.0	± 9.6 %
CAD	QPSK)							
****		Y	4.98	76.80	21.12		65.0	
10150		Z	4.55	74.40	20.06		65.0	
10152- CAD	LTE-TDD (SC-FDMA, 50% RB, 20 MHz, 16-QAM)	X	3.31	68.29	16.15	3.98	65.0	± 9.6 %
CAD	10-QAIVI)	Y	4.23	70.96	18.67		65.0	
		Z	4.23	69.89	18.22		65.0	
10153-	LTE-TDD (SC-FDMA, 50% RB, 20 MHz,	$\frac{2}{X}$	3.64	69.78	17.29	3.98	65.0	± 9.6 %
CAD	64-QAM)	^	J.U T	05.10	17.2.3	0.00	00.0	2 3.0 %
		Y	4.61	72.30	19.68		65.0	<u> </u>
		Ż	4.49	71.11	19.19	····	65.0	
10154-	LTE-FDD (SC-FDMA, 50% RB, 10 MHz,	X	1.38	67.29	13.63	0.00	150.0	± 9.6 %
CAE	QPSK)							
		Υ	2.40	73.30	18.35	}	150.0	
		Z	1.82	67.63	15.14		150.0	
10155- CAE	LTE-FDD (SC-FDMA, 50% RB, 10 MHz, 16-QAM)	X	1.60	66.02	12.20	0.00	150.0	± 9.6 %
		Υ	2.83	72.40	17.66		150.0	
		Ζ	2.23	67.54	15.03		150.0	
10156- CAE	LTE-FDD (SC-FDMA, 50% RB, 5 MHz, QPSK)	Х	0.51	60.00	5.91	0.00	150.0	± 9.6 %
		Υ	2.15	74.23	16.90		150.0	
		Z	1.25	65.50	12.43		150.0	
10157- CAE	LTE-FDD (SC-FDMA, 50% RB, 5 MHz, 16-QAM)	Х	0.57	60.00	4.69	0.00	150.0	± 9.6 %
		Y	1.61	66.51	12.13	***************************************	150.0	
		Z	1.35	63.41	10.38	****	150.0	
10158- CAE	LTE-FDD (SC-FDMA, 50% RB, 10 MHz, 64-QAM)	Х	1.65	65.90	12.13	0.00	150.0	±9.6%
		Υ	2.98	72.51	17.74		150.0	
		Ζ	2.38	67.83	15.24		150.0	
10159- CAE	LTE-FDD (SC-FDMA, 50% RB, 5 MHz, 64-QAM)	Х	0.59	60.00	4.69	0.00	150.0	± 9.6 %
"		Y	1.68	66.77	12.27		150.0	
		Ζ	1.39	63.54	10.48		150.0	
10160- CAD	LTE-FDD (SC-FDMA, 50% RB, 15 MHz, QPSK)	Х	1.93	68.16	15.00	0.00	150.0	± 9.6 %
		Υ	2.76	71.39	17.74		150.0	
		Z	2.38	67.93	15.64		150.0	
10161- CAD	LTE-FDD (SC-FDMA, 50% RB, 15 MHz, 16-QAM)	X	2.12	67.05	14.02	0.00	150.0	±9.6 %
		Y	2.84	69.35	16.71		150.0	
		Z	2.55	66.69	15.09		150.0	
10162- CAD	LTE-FDD (SC-FDMA, 50% RB, 15 MHz, 64-QAM)	Х	2.21	67.37	14.17	0.00	150.0	± 9.6 %
		Y	2.96	69.65	16.87		150.0	
		Ζ	2.66	66.96	15.26		150.0	
10166- CAE	LTE-FDD (SC-FDMA, 50% RB, 1.4 MHz, QPSK)	X	2.13	65.17	17.70	3.01	150.0	± 9.6 %
		Y	3.00	69.75	19.60		150.0	
		Z	2.90	67.96	18.43		150.0	
10167- CAE	LTE-FDD (SC-FDMA, 50% RB, 1.4 MHz, 16-QAM)	Х	1.98	65.92	17.43	3.01	150.0	± 9.6 %
	10 00 1111)							
CAE	, , , , , , , , , , , , , , , , , , ,	Y	3.74	74.17	20.63		150.0	

10168- CAE	LTE-FDD (SC-FDMA, 50% RB, 1.4 MHz, 64-QAM)	Х	2.18	68.43	19.32	3.01	150.0	± 9.6 %
		Y	4.55	78.58	22.96	***************************************	150.0	
		Z	3.73	73.08	20.34	*******	150.0	
10169- CAD	LTE-FDD (SC-FDMA, 1 RB, 20 MHz, QPSK)	Х	1.87	64.00	17.04	3.01	150.0	± 9.6 %
		Υ	2.53	68.75	19.16		150.0	
		Z	2.36	66.10	17.52	1	150.0	
10170- CAD	LTE-FDD (SC-FDMA, 1 RB, 20 MHz, 16-QAM)	Х	1.85	66.74	18.73	3.01	150.0	± 9.6 %
		Y	3.84	78.32	23.19		150.0	
40474		Z	2.87	70.66	19.54		150.0	
10171- AAD	LTE-FDD (SC-FDMA, 1 RB, 20 MHz, 64-QAM)	X	1.59	63.66	15.82	3.01	150.0	± 9.6 %
		Υ	2.83	71.75	19.17		150.0	
40470	LTE TOD (CO EDIA)	Z	2.39	66.90	16.66		150.0	
10172- CAD	LTE-TDD (SC-FDMA, 1 RB, 20 MHz, QPSK)	Х	1.63	66.94	19.47	6.02	65.0	± 9.6 %
		Y	2.64	75.18	23.09		65.0	
40472	LTC TDD (OC EDMA 4 DD COAR)	Z	2.68	72.94	21,86		65.0	
10173- CAD	LTE-TDD (SC-FDMA, 1 RB, 20 MHz, 16-QAM)	X	1.75	70.70	19.61	6.02	65.0	± 9.6 %
		Υ	6.55	90.87	26.66		65.0	
40474	LTC TDD (CO EDIM 4 DD CO HI	Z	4.15	79.90	22.82		65.0	
10174- CAD	LTE-TDD (SC-FDMA, 1 RB, 20 MHz, 64-QAM)	Х	1.33	66.12	16.85	6.02	65.0	± 9.6 %
		Υ	3.87	81.08	22.62		65.0	
40475	LTC FDD (OO FDLIA (DD (O L)	Z	2.77	72,65	19.43		65.0	
10175- CAE	LTE-FDD (SC-FDMA, 1 RB, 10 MHz, QPSK)	Х	1.85	63.78	16.81	3.01	150.0	± 9.6 %
		Υ	2.49	68.40	18.88		150.0	
		Z	2.33	65.83	17.28		150.0	
10176- CAE	LTE-FDD (SC-FDMA, 1 RB, 10 MHz, 16-QAM)	Х	1.86	66.75	18.74	3.01	150.0	± 9.6 %
****		Y	3.85	78.36	23.20		150.0	
		Z	2.87	70.68	19.55		150.0	
10177- CAG	LTE-FDD (SC-FDMA, 1 RB, 5 MHz, QPSK)	Х	1.86	63.82	16.84	3.01	150.0	± 9.6 %
		Υ	2.51	68.53	18.95		150.0	
		Z	2.34	65.93	17.35		150.0	·
10178- CAE	LTE-FDD (SC-FDMA, 1 RB, 5 MHz, 16-QAM)	Х	1.85	66.70	18.70	3.01	150.0	± 9.6 %
		Υ	3.81	78.15	23.10		150.0	
		Ζ	2.85	70.55	19.47		150.0	
10179- CAE	LTE-FDD (SC-FDMA, 1 RB, 10 MHz, 64-QAM)	Х	1.70	65.12	17.16	3.01	150.0	± 9.6 %
		Y	3.27	74.82	21.01		150.0	
40400	1	Z	2.59	68.61	17.93		150.0	
10180- CAE	LTE-FDD (SC-FDMA, 1 RB, 5 MHz, 64-QAM)	×	1.59	63.66	15.82	3.01	150.0	± 9.6 %
		Υ	2.82	71.71	19.14		150.0	
		Z	2.39	66.88	16.63		150.0	
10181- CAD	LTE-FDD (SC-FDMA, 1 RB, 15 MHz, QPSK)	Х	1.86	63.82	16.84	3.01	150.0	± 9.6 %
		Υ	2.50	68.51	18.95		150.0	
		Z	2.34	65.92	17.34		150.0	
10182- CAD	LTE-FDD (SC-FDMA, 1 RB, 15 MHz, 16-QAM)	Х	1.85	66.68	18.69	3.01	150.0	± 9.6 %
		Y	3.80	78.11	23.08		150.0	
		Z	2.85	70.52	19.45		150.0	
10183- AAC	LTE-FDD (SC-FDMA, 1 RB, 15 MHz, 64-QAM)	Х	1.59	63.65	15.80	3.01	150.0	± 9.6 %
		Υ	2.82	71.68	19.12		150.0	
		Z	2.38	66.86	16.62		150.0	

10184- CAD	LTE-FDD (SC-FDMA, 1 RB, 3 MHz, QPSK)	Х	1.86	63.84	16.85	3.01	150.0	± 9.6 %
		Υ	2.51	68.55	18.97	·	150.0	
		Z	2.35	65.96	17.36		150.0	
10185- CAD	LTE-FDD (SC-FDMA, 1 RB, 3 MHz, 16-QAM)	Х	1.86	66.74	18.73	3.01	150.0	± 9.6 %
		Υ	3.83	78.22	23.13		150.0	
		Z	2.86	70.59	19.49		150.0	
10186- AAD	LTE-FDD (SC-FDMA, 1 RB, 3 MHz, 64-QAM)	Х	1.59	63.69	15.83	3.01	150.0	± 9.6 %
		Υ	2.83	71.76	19.16		150.0	
		Ζ	2.39	66.91	16.65		150.0	
10187- CAE	LTE-FDD (SC-FDMA, 1 RB, 1.4 MHz, QPSK)	Х	1.87	63.97	16.99	3.01	150.0	± 9.6 %
		Υ	2.53	68.67	19.08		150.0	
		Z	2.36	66.04	17.45		150.0	
10188- CAE	LTE-FDD (SC-FDMA, 1 RB, 1.4 MHz, 16-QAM)	X	1.89	67.14	19.05	3.01	150.0	± 9.6 %
		Υ	4.00	79.20	23.64		150.0	
		Z	2.94	71.15	19.86		150.0	
10189- AAE	LTE-FDD (SC-FDMA, 1 RB, 1.4 MHz, 64-QAM)	Х	1.61	63.93	16.07	3.01	150.0	± 9.6 %
		Υ	2.91	72.32	19.52		150.0	
		Z	2.43	67.24	16.90		150.0	
10193- CAC	IEEE 802.11n (HT Greenfield, 6.5 Mbps, BPSK)	Х	3.74	67.40	15.79	0.00	150.0	± 9.6 %
		Υ	4.29	67.57	16.55		150.0	
		Ζ	4.20	66.51	15.90		150.0	
10194- CAC	IEEE 802.11n (HT Greenfield, 39 Mbps, 16-QAM)	Х	3.82	67.41	15.90	0.00	150.0	± 9.6 %
		Y	4.40	67.71	16.67		150.0	
		Z	4.32	66.72	16.05		150.0	
10195- CAC	IEEE 802.11n (HT Greenfield, 65 Mbps, 64-QAM)	Х	3.83	67.37	15.89	0.00	150.0	± 9.6 %
		Υ	4.42	67.68	16.66		150.0	
		Z	4.35	66.72	16.06	·····	150.0	
10196- CAC	IEEE 802.11n (HT Mixed, 6.5 Mbps, BPSK)	Х	3.72	67.37	15.75	0.00	150.0	± 9.6 %
		Υ	4.26	67.52	16.51		150.0	
		Z	4.17	66.48	15.88		150.0	
10197- CAC	IEEE 802.11n (HT Mixed, 39 Mbps, 16-QAM)	Х	3.82	67.41	15.91	0.00	150.0	±9.6%
		Υ	4.41	67.70	16.67		150.0	
		Ζ	4.33	66.72	16.05		150.0	
10198- CAC	IEEE 802.11n (HT Mixed, 65 Mbps, 64-QAM)	Х	3.82	67.36	15.88	0.00	150.0	± 9.6 %
		Υ	4.41	67.66	16.65		150.0	
		Ζ	4.34	66.71	16.05		150.0	
10219- CAC	IEEE 802.11n (HT Mixed, 7.2 Mbps, BPSK)	Х	3.68	67.48	15.78	0.00	150.0	± 9.6 %
		Υ	4.22	67.61	16.52		150.0	
		Z	4.13	66.53	15.85		150.0	
10220- CAC	IEEE 802.11n (HT Mixed, 43.3 Mbps, 16-QAM)	Х	3.82	67.41	15.91	0.00	150.0	± 9.6 %
		Υ	4.40	67.66	16.65		150.0	
		Ζ	4.32	66.68	16.04		150.0	
10221- CAC	IEEE 802.11n (HT Mixed, 72.2 Mbps, 64-QAM)	Х	3.85	67.40	15.91	0.00	150.0	± 9.6 %
		Υ	4.43	67.62	16.64		150.0	
		Z	4.36	66.67	16.05		150.0	
10222- CAC	IEEE 802.11n (HT Mixed, 15 Mbps, BPSK)	Х	4.34	66.97	16.27	0.00	150.0	± 9.6 %
		Y	4.82	67.47	16.73		150.0	

10223- CAC	IEEE 802.11n (HT Mixed, 90 Mbps, 16-QAM)	Х	4.49	67.10	16.25	0.00	150.0	± 9.6 %
		Y	5.02	67.50	16.74	<u> </u>	150.0	
		Ż	5.01	66.90	16.33	<u> </u>	150.0	
10224- CAC	IEEE 802.11n (HT Mixed, 150 Mbps, 64-QAM)	X	4.35	67.14	16.26	0.00	150.0	± 9.6 %
		Υ	4.86	67.63	16.73		150.0	
		Z	4.81	66.90	16.25		150.0	
10225- CAB	UMTS-FDD (HSPA+)	Х	1.60	62.87	10.00	0.00	150.0	± 9.6 %
		Υ	2.64	67.73	15.37		150.0	
		Z	2.42	65.46	14.06		150.0	
10226- CAA	LTE-TDD (SC-FDMA, 1 RB, 1.4 MHz, 16-QAM)	X	1.83	71.58	20.13	6.02	65.0	± 9.6 %
		Υ	7.36	93.10	27.50		65.0	
40007	LITE TOP (OA FOLK)	Z	4.39	80.98	23,33		65.0	
10227- CAA	LTE-TDD (SC-FDMA, 1 RB, 1.4 MHz, 64-QAM)	X	1.73	70.59	18.93	6.02	65.0	± 9.6 %
		Υ	7.00	90.72	25.86		65.0	
40000	LITE TOD (OO FOM)	Z	4.34	79.99	22.28		65.0	
10228- CAA	LTE-TDD (SC-FDMA, 1 RB, 1.4 MHz, QPSK)	Х	1.83	69.36	20.71	6.02	65.0	± 9.6 %
		Υ	3.28	79.62	24.97		65.0	
40000		Z	3.15	76.53	23.48		65.0	
10229- CAB	LTE-TDD (SC-FDMA, 1 RB, 3 MHz, 16-QAM)	Х	1.76	70.79	19.64	6.02	65.0	± 9.6 %
		Y	6.63	91.03	26.72		65.0	
40000	LTE TOD (OO FOLM) 4 DD O MILL OA	Z	4.18	80.00	22.86		65.0	
10230- CAB	LTE-TDD (SC-FDMA, 1 RB, 3 MHz, 64-QAM)	Х	1.65	69.73	18,45	6.02	65.0	± 9.6 %
		Υ	6.22	88.63	25.09		65.0	
40004	1 TE TOD (00 EDAM 4 ED 00 11)	Z	4.10	78.96	21.82		65.0	
10231- CAB	LTE-TDD (SC-FDMA, 1 RB, 3 MHz, QPSK)	X	1.79	68.81	20.33	6.02	65.0	± 9.6 %
		Υ	3.15	78.74	24.52		65.0	
40000		Z	3.06	75.85	23,10		65.0	
10232- CAD	LTE-TDD (SC-FDMA, 1 RB, 5 MHz, 16-QAM)	X	1.76	70.77	19.64	6.02	65.0	± 9.6 %
		Υ	6.61	91.00	26.71		65.0	
40000		Z	4.18	79.98	22.86		65.0	
10233- CAD	LTE-TDD (SC-FDMA, 1 RB, 5 MHz, 64- QAM)	X	1.65	69.70	18.44	6.02	65.0	±9.6 %
		Υ	6.19	88.57	25.08		65.0	
40004	LTE TOP (OO FOLIA L DO TAN)	Z	4.09	78.93	21.81		65.0	
10234- CAD	LTE-TDD (SC-FDMA, 1 RB, 5 MHz, QPSK)	X	1.76	68.43	20.02	6.02	65.0	± 9.6 %
		Y	3.07	78.12	24.14		65.0	
10235-	LTE TOD (OC COMA 4 DD 40 M)	Z	2.98	75.33	22.76	0.00	65.0	
10235- CAD	LTE-TDD (SC-FDMA, 1 RB, 10 MHz, 16-QAM)	X	1.76	70.76	19.64	6.02	65.0	± 9.6 %
		Y	6.61	91.04	26.73		65.0	
10236-	THE TOD (SC EDMA 4 DD 40 MI)	Z	4.18	80.00	22.87	0.00	65.0	
CAD	LTE-TDD (SC-FDMA, 1 RB, 10 MHz, 64-QAM)	X	1.66	69.79	18.48	6.02	65.0	± 9.6 %
		Y	6.30	88.80	25.14		65.0	
10237- CAD	LTE-TDD (SC-FDMA, 1 RB, 10 MHz, QPSK)	Z X	4.13 1.78	79.05 68.76	21.85 20.32	6.02	65.0 65.0	± 9.6 %
	7. 7.7	Y	3.15	78.74	24.53		65.0	
		Z	3.05	75.85	23.11		65.0	
10238- CAD	LTE-TDD (SC-FDMA, 1 RB, 15 MHz, 16-QAM)	X	1.76	70.75	19.64	6.02	65.0	± 9.6 %
	10 50 1111	Y	6.59	90.97	26.70		65.0	
		Z	4.17	79.95	22.85		65.0	
		, _	7.11	1 70.00	22,00	L	1 00.0	L

10239- CAD	LTE-TDD (SC-FDMA, 1 RB, 15 MHz, 64-QAM)	Х	1.65	69.67	18.43	6.02	65.0	± 9.6 %
		Y	6.16	88.50	25.06		65.0	
		Z	4.07	78.89	21.79		65.0	
10240- CAD	LTE-TDD (SC-FDMA, 1 RB, 15 MHz, QPSK)	Х	1.78	68.77	20.32	6.02	65.0	± 9.6 %
		Υ	3.14	78.73	24.52		65.0	
		Z	3.05	75.83	23.10		65.0	
10241- CAA	LTE-TDD (SC-FDMA, 50% RB, 1.4 MHz, 16-QAM)	X	3.09	71.04	21.81	6.98	65.0	± 9.6 %
		Υ	5.84	80.29	25.20		65.0	
		Z	5.54	77.13	23.79		65.0	
10242- CAA	LTE-TDD (SC-FDMA, 50% RB, 1.4 MHz, 64-QAM)	X	2.70	68,41	20.47	6.98	65.0	±9.6 %
		Y	4.94	76.94	23.76		65.0	
		Z	4.89	74.64	22.64		65.0	
10243- CAA	LTE-TDD (SC-FDMA, 50% RB, 1.4 MHz, QPSK)	×	2.78	67.24	20.54	6.98	65.0	± 9.6 %
		Y	4.14	72.94	22.88		65.0	
		Z	4.22	71.72	22.18		65.0	
10244- CAB	LTE-TDD (SC-FDMA, 50% RB, 3 MHz, 16-QAM)	Х	0.80	57.73	3.36	3.98	65.0	± 9.6 %
		Y	2.15	64.01	10.18		65.0	
		Z	2.44	64.99	11.42		65.0	
10245- CAB	LTE-TDD (SC-FDMA, 50% RB, 3 MHz, 64-QAM)	×	0.82	57.61	3.20	3.98	65.0	± 9.6 %
		Y	2.13	63,69	9.96		65.0	
10010	1. TE TEE (0.0 ED) (0.1 E)	Z	2.42	64.65	11.19		65.0	
10246- CAB	LTE-TDD (SC-FDMA, 50% RB, 3 MHz, QPSK)	X	0.87	60.00	5.50	3.98	65.0	± 9.6 %
		Υ	2.12	67.09	12.65		65.0	
	V.,	Ζ	2.17	66.84	12.89		65.0	
10247- CAD	LTE-TDD (SC-FDMA, 50% RB, 5 MHz, 16-QAM)	X	1.26	60.00	6.38	3.98	65.0	± 9.6 %
		Y	2.78	67.32	13.60		65.0	
		Z	2.82	66.99	13.82		65.0	
10248- CAD	LTE-TDD (SC-FDMA, 50% RB, 5 MHz, 64-QAM)	X	1.30	60.00	6.40	3.98	65.0	± 9.6 %
***************************************		Υ	2.73	66.64	13.26		65.0	
		Z	2.81	66.52	13.58		65.0	
10249- CAD	LTE-TDD (SC-FDMA, 50% RB, 5 MHz, QPSK)	X	1.24	61.72	8.36	3.98	65.0	± 9.6 %
		Υ	3.85	75.74	18.20		65.0	
		Z	3.35	73.06	17.32		65.0	
10250- CAD	LTE-TDD (SC-FDMA, 50% RB, 10 MHz, 16-QAM)	X	2.74	67.58	14.25	3.98	65.0	± 9.6 %
		Υ	4.25	73.58	19.37		65.0	
400F;		Z	4.02	71.93	18.78		65.0	
10251- CAD	LTE-TDD (SC-FDMA, 50% RB, 10 MHz, 64-QAM)	×	2.46	65.14	12.48	3.98	65.0	± 9.6 %
		Y	3.86	70.68	17.56		65.0	
40055		Z	3.78	69.64	17.25		65.0	
10252- CAD	LTE-TDD (SC-FDMA, 50% RB, 10 MHz, QPSK)	Х	2.82	71.28	16.40	3.98	65.0	± 9.6 %
		Y	4.98	79,52	21.77		65.0	
10253-	LTE-TDD (SC-FDMA, 50% RB, 15 MHz,	Z X	4.29 3.12	76.11 67.32	20.42 15.07	3.98	65.0 65.0	± 9.6 %
CAD	16-QAM)	1	4.40	70.00	40.00		05.0	<u> </u>
		Y	4.18	70.66	18.33		65.0	-
10254-	LITE TOD (SC EDMA 500/ DD 45 MILE	Z	4.10	69.61	17.93	2.00	65.0	1000
10254- CAD	LTE-TDD (SC-FDMA, 50% RB, 15 MHz, 64-QAM)	X	3.39	68.52	15,96	3.98	65.0	± 9.6 %
		<u> Y</u>	4.50	71.75	19.15		65.0	
		Z	4.39	70.63	18.74		65.0	

10255- CAD	LTE-TDD (SC-FDMA, 50% RB, 15 MHz, QPSK)	Х	3.40	72.07	17.90	3.98	65.0	± 9.6 %
		Y	4.72	76.03	20.86		65.0	
		Z	4.36	73.79	19.90		65.0	
10256- CAA	LTE-TDD (SC-FDMA, 100% RB, 1.4 MHz, 16-QAM)	X	0.74	56.57	1.48	3.98	65.0	± 9.6 %
		Υ	1.50	60.83	7.03		65.0	
		Z	1.77	61.73	8.31		65.0	
10257- CAA	LTE-TDD (SC-FDMA, 100% RB, 1.4 MHz, 64-QAM)	X	0,63	56.72	1.58	3.98	65.0	± 9.6 %
		Y	1.50	60.62	6.80		65.0	
		Z	1.77	61.47	8.06		65.0	
10258- CAA	LTE-TDD (SC-FDMA, 100% RB, 1.4 MHz, QPSK)	X	0.75	60.00	4.13	3.98	65.0	± 9.6 %
		Υ	1.38	61.96	8.52		65.0	
10050		Z	1.52	62.42	9.24		65.0	
10259- CAB	LTE-TDD (SC-FDMA, 100% RB, 3 MHz, 16-QAM)	X	1.62	61.68	8.48	3.98	65.0	± 9.6 %
		Y	3.35	69.89	15.82		65.0	
40000	LTT TDD /00 FDM4 /000/ DD 0101	Z	3.28	68.97	15.69		65.0	
10260- CAB	LTE-TDD (SC-FDMA, 100% RB, 3 MHz, 64-QAM)	X	1.65	61.61	8.42	3.98	65.0	± 9.6 %
		Y	3.36	69.55	15.64		65.0	
40004		Z	3.31	68.75	15.57		65.0	
10261- CAB	LTE-TDD (SC-FDMA, 100% RB, 3 MHz, QPSK)	X	1.63	64.06	10.69	3.98	65.0	± 9.6 %
		Υ	4.19	76.83	19.42		65.0	
40000	175 700 700 700 700 700 700 700 700 700 7	Z	3.63	73.87	18.36		65.0	
10262- CAD	LTE-TDD (SC-FDMA, 100% RB, 5 MHz, 16-QAM)	Х	2.73	67.47	14.17	3.98	65.0	± 9.6 %
		Υ	4.22	73.47	19.30		65.0	
		Z	4.00	71.83	18.72		65.0	
10263- CAD	LTE-TDD (SC-FDMA, 100% RB, 5 MHz, 64-QAM)	Х	2.46	65.13	12.47	3.98	65.0	± 9.6 %
		Υ	3.85	70.66	17.56		65.0	
		Z	3.77	69.62	17.25		65.0	
10264- CAD	LTE-TDD (SC-FDMA, 100% RB, 5 MHz, QPSK)	Х	2.78	71.03	16.25	3.98	65.0	± 9.6 %
		Υ	4.91	79.23	21.63		65.0	
		Z	4.25	75.88	20.29		65.0	
10265- CAD	LTE-TDD (SC-FDMA, 100% RB, 10 MHz, 16-QAM)	X	3.31	68.31	16.16	3.98	65.0	± 9.6 %
		Υ	4.23	70.96	18.67		65.0	
		Z	4.14	69.89	18.23		65.0	
10266- CAD	LTE-TDD (SC-FDMA, 100% RB, 10 MHz, 64-QAM)	Х	3.64	69.75	17.27	3.98	65.0	± 9.6 %
		Υ	4.61	72.28	19.66		65.0	
4000		Z	4.48	71.09	19.18		65.0	
10267- CAD	LTE-TDD (SC-FDMA, 100% RB, 10 MHz, QPSK)	X	3.65	73.23	18.74	3.98	65.0	± 9.6 %
		Υ	4.96	76.74	21.09		65.0	<u> </u>
40000	LIFE TOP (OO EDM: 1000) FOR 15	Z	4.55	74.35	20.04		65.0	
10268- CAD	LTE-TDD (SC-FDMA, 100% RB, 15 MHz, 16-QAM)	Х	4.08	69.60	17.97	3.98	65.0	± 9.6 %
		Y	4.89	71.20	19.41		65.0	ļ
40000	LTC TDD (00 EDM) (000 ED)	Z	4.81	70.25	18.99		65.0	
10269- CAD	LTE-TDD (SC-FDMA, 100% RB, 15 MHz, 64-QAM)	X	4.15	69.51	17.90	3.98	65.0	± 9.6 %
		Y	4.93	70.92	19.29		65.0	
40070	LTE TOD (DO EDIA) 1000 DO 15	Z	4.85	69.98	18.89		65.0	
10270- CAD	LTE-TDD (SC-FDMA, 100% RB, 15 MHz, QPSK)	X	4.11	72.44	19.03	3.98	65.0	± 9.6 %
		Υ	5.01	74.05	20.18		65.0	
		Z	4.76	72.38	19.41		65.0	

10274- CAB	UMTS-FDD (HSUPA, Subtest 5, 3GPP Rel8.10)	Х	1.45	63.39	10.22	0.00	150.0	± 9.6 %
		Y	2.58	68.99	15.79		150.0	
		Z	2.26	65.99	14.08		150.0	
10275- CAB	UMTS-FDD (HSUPA, Subtest 5, 3GPP Rel8.4)	Х	1.00	66.09	12.05	0.00	150.0	± 9.6 %
		Υ	1.98	74.04	18.23		150.0	
		Z	1.30	66.38	13.95		150.0	
10277- CAA	PHS (QPSK)	X	4.43	65.00	5.66	9.03	50.0	± 9.6 %
		Υ	1.25	57.54	2.57		50.0	
		Z	1.34	58.35	3.69		50.0	
10278- CAA	PHS (QPSK, BW 884MHz, Rolloff 0.5)	Х	1.39	58.79	4.19	9.03	50.0	± 9.6 %
		Y	2.00	62.01	7.70		50.0	
10070	BUG (ODOK BIN OO (AN) BU WOOD	Z	2.27	62.99	8.81	0.00	50.0	
10279- CAA	PHS (QPSK, BW 884MHz, Rolloff 0.38)	X	1.42	58.87	4.28	9.03	50.0	± 9.6 %
		Y	2.04	62.14	7.84		50.0	***************************************
40000	ODMAGGOO DOL GOTT TIE	Z	2.32	63.16	8.96	0.00	50.0	1000
10290- AAB	CDMA2000, RC1, SO55, Full Rate	X	24.89	264.54	21.43	0.00	150.0	± 9.6 %
		Y	0.75	64.32	9.28		150.0	
40004	ODMA0000 PC0 COSS 5 " " " '	Z	0.55	60.53	6.84	0.05	150.0	
10291- AAB	CDMA2000, RC3, SO55, Full Rate	Х	8.17	257.05	37.61	0.00	150.0	± 9.6 %
		Y	0.54	64.12	8.98		150.0	
40000	ODLIAGOGO BOO GOOD E N.D. (Z	0.37	60.00	6.07		150.0	
10292- AAB	CDMA2000, RC3, SO32, Full Rate	Х	2.31	326.58	8.83	0.00	150.0	± 9.6 %
		Y	100.00	114.29	23.68		150.0	
10000		Z	0.37	60.29	6.50		150.0	
10293- AAB	CDMA2000, RC3, SO3, Full Rate	Х	2.41	304.08	37.98	0.00	150.0	± 9.6 %
		Y	100.00	121.87	26.96		150.0	
10005		Z	0.47	62.33	8.10		150.0	
10295- AAB	CDMA2000, RC1, SO3, 1/8th Rate 25 fr.	Х	11.16	76.14	13.68	9.03	50.0	± 9.6 %
		Υ	24.30	94.04	23.00		50.0	
		Z	21.29	93.19	23.41		50.0	
10297- AAC	LTE-FDD (SC-FDMA, 50% RB, 20 MHz, QPSK)	X	2.00	69.33	16.06	0.00	150.0	± 9.6 %
		Υ	2.80	72.57	18.31		150.0	
		Z.	2.31	68.33	15.80		150.0	
10298- AAC	LTE-FDD (SC-FDMA, 50% RB, 3 MHz, QPSK)	Х	8.49	243.95	30.00	0.00	150.0	± 9.6 %
		Y	0.98	64.80	10.42		150.0	
10299- AAC	LTE-FDD (SC-FDMA, 50% RB, 3 MHz, 16-QAM)	Z X	0.78 12.17	61.52 331.10	8.38 45.12	0.00	150.0 150.0	± 9.6 %
, , , , ,	10 30 1191)	Y	0.99	61.11	7.01		150.0	
		Z	1.06	61.03	7.46		150.0	
10300- AAC	LTE-FDD (SC-FDMA, 50% RB, 3 MHz, 64-QAM)	X	10.15	348.38	28.30	0.00	150.0	± 9.6 %
-		Y	0.82	59.43	5.36		150.0	
		Z	0.95	60.00	6.23		150.0	
10301- AAA	IEEE 802.16e WIMAX (29:18, 5ms, 10MHz, QPSK, PUSC)	X	3.30	64.31	15.03	4.17	50.0	± 9.6 %
***************************************		Υ	4.07	65.29	17.00		50.0	·
		Ż	4.16	64.88	16.72		50.0	
10302- AAA	IEEE 802.16e WiMAX (29:18, 5ms, 10MHz, QPSK, PUSC, 3 CTRL symbols)	X	3.81	65.12	15.99	4.96	50.0	± 9.6 %
	and the second s	Y	4.52	65.76	17.66		50.0	
		z	4.66	65.71	17.60		50.0	

10303- AAA	IEEE 802.16e WiMAX (31:15, 5ms, 10MHz, 64QAM, PUSC)	Х	3.64	65.07	15.71	4.96	50.0	± 9.6 %
	TOMETE, OTGANN, I USU)	Y	4.29	65.44	17.44		50.0	
		Z	4.42	65.39	17.44		50.0	
10304- AAA	IEEE 802.16e WiMAX (29:18, 5ms, 10MHz, 64QAM, PUSC)	X	3.46	64.98	15.29	4.17	50.0	± 9.6 %
		Y	4.15	65.58	17.11		50.0	
		Z	4.21	64.95	16.68		50.0	
10305- AAA	IEEE 802.16e WIMAX (31:15, 10ms, 10MHz, 64QAM, PUSC, 15 symbols)	Х	2.52	62.00	12.12	6.02	35.0	± 9.6 %
		Υ	3.52	65.78	17.45		35.0	
		Z	3.76	66,23	17.67		35.0	
10306- AAA	IEEE 802.16e WiMAX (29:18, 10ms, 10MHz, 64QAM, PUSC, 18 symbols)	X	3.12	63.64	14.29	6.02	35.0	± 9.6 %
		Y	3.94	65.53	17.75		35.0	
40007	1555 000 40 10 10 10 10	Z	4.14	65.73	17.85		35.0	
10307- AAA	IEEE 802.16e WiMAX (29:18, 10ms, 10MHz, QPSK, PUSC, 18 symbols)	X	3.01	63.42	14.02	6.02	35.0	± 9.6 %
		Y	3.81	65.44	17.59		35.0	
40000	IEEE 000 40 - MILLAN (00 40 40	Z	4.01	65.68	17.70		35.0	
10308- AAA	IEEE 802.16e WiMAX (29:18, 10ms, 10MHz, 16QAM, PUSC)	X	3.02	63.75	14.28	6.02	35.0	± 9.6 %
		Y	3.78	65.60	17.74		35.0	
10309-	IEEE 000 46- MIMAY (00:40, 40	Z	3.98	65.86	17.83	0.00	35.0	
AAA	IEEE 802.16e WiMAX (29:18, 10ms, 10MHz, 16QAM, AMC 2x3, 18 symbols)	X	3.17	63,94	14.58	6.02	35.0	± 9.6 %
		Y	3.94	65.55	17.83		35.0	
10310- AAA	IEEE 802.16e WiMAX (29:18, 10ms, 10MHz, QPSK, AMC 2x3, 18 symbols)	Z X	4.14 3.11	65.77 63.82	17.93 14.42	6.02	35.0 35.0	± 9.6 %
7777	TOWINZ, QESK, AMC 2x3, 16 Symbols)	Y	3.89	65.58	17.76		35.0	
		Z	4.09	65.78	17.76		35.0	
10311- AAC	LTE-FDD (SC-FDMA, 100% RB, 15 MHz, QPSK)	X	2.31	68.15	15.92	0.00	150.0	± 9.6 %
		Y	3.15	71.23	17.71		150.0	
	***************************************	Ż	2.66	67.57	15.55		150.0	
10313- AAA	iDEN 1:3	X	1.67	67.67	13.40	6.99	70.0	± 9.6 %
		Y	2.25	71.10	15.22		70.0	
		Z	1.73	67.06	13.24		70.0	
10314- AAA	iDEN 1:6	Х	6.12	86.17	23.14	10.00	30.0	±9.6 %
		Y	7.14	89.19	24.60		30.0	
		Z	3.49	76.84	20.05		30.0	
10315- AAB	IEEE 802.11b WiFi 2.4 GHz (DSSS, 1 Mbps, 96pc duty cycle)	Х	0.91	63.92	14.34	0.17	150.0	± 9.6 %
····		Υ	1.09	65,84	16.70		150.0	
		Z	0.93	62.70	14.16		150.0	
10316- AAB	IEEE 802.11g WiFi 2.4 GHz (ERP- OFDM, 6 Mbps, 96pc duty cycle)	X	3.71	66.95	15.64	0.17	150.0	± 9.6 %
		Y	4.26	67.26	16.51		150.0	
40047	IEEE 000 44- WELE CIT (OFDITE)	Z	4.21	66.40	15.98		150.0	
10317- AAC	IEEE 802.11a WiFi 5 GHz (OFDM, 6 Mbps, 96pc duty cycle)	X	3.71	66.95	15.64	0.17	150.0	± 9.6 %
		Y	4.26	67.26	16.51		150.0	
10400- AAD	IEEE 802.11ac WiFi (20MHz, 64-QAM,	Z X	4.21 3.67	66.40 66.95	15.98 15.61	0.00	150.0 150.0	± 9.6 %
WND	99pc duty cycle)	Y	4 20	67.50	10.50		450.0	
		Z	4.32 4.27	67.59	16.58		150.0	
10401-	IEEE 802.11ac WiFi (40MHz, 64-QAM,	X		66.67	15.99	0.00	150.0	+060/
AAD	99pc duty cycle)		4.49	66.84	16.09	0.00	150.0	± 9.6 %
		Y	5.01	67.23	16.55		150.0	
		Z	4.95	66.47	16.07	<u> </u>	150.0	

				,				,
10402- AAD	IEEE 802.11ac WiFi (80MHz, 64-QAM, 99pc duty cycle)	×	4.90	67.23	16.33	0.00	150.0	± 9.6 %
		Υ	5.37	67.75	16.72		150.0	
		Z	5.33	67.10	16.30	,	150.0	
10403- AAB	CDMA2000 (1xEV-DO, Rev. 0)	Х	24.89	264.54	21.43	0.00	115.0	± 9.6 %
		Υ	0.75	64.32	9.28		115.0	
*******		Z	0.55	60.53	6.84		115.0	
10404- AAB	CDMA2000 (1xEV-DO, Rev. A)	X	24.89	264.54	21.43	0.00	115.0	± 9.6 %
	****	Y	0.75	64.32	9.28		115.0	
		Z	0.55	60.53	6.84		115.0	
10406- AAB	CDMA2000, RC3, SO32, SCH0, Full Rate	X	0.25	60.00	3.04	0.00	100.0	± 9.6 %
		Y	100.00	107.14	22.27		100.0	
10110	LITE TOP (OC FOLIA) DE JOUR	Z	35.03	104.04	23.84		100.0	
10410- AAD	LTE-TDD (SC-FDMA, 1 RB, 10 MHz, QPSK, UL Subframe=2,3,4,7,8,9, Subframe Conf=4)	X	1.11	74.02	16.29	3.23	80.0	± 9.6 %
		Y	100.00	123.32	29.06		80.0	
		Z	3.02	80.23	18.57		80.0	
10415- AAA	IEEE 802.11b WiFi 2.4 GHz (DSSS, 1 Mbps, 99pc duty cycle)	X	0.88	63.60	14.08	0.00	150.0	± 9.6 %
		Y	1.05	65.44	16.40		150.0	
		Z	0.90	62.27	13.77		150.0	
10416- AAA	IEEE 802.11g WiFi 2.4 GHz (ERP- OFDM, 6 Mbps, 99pc duty cycle)	X	3.72	67.22	15.78	0.00	150.0	± 9.6 %
		Y	4.26	67.46	16.59		150.0	
		Z	4.18	66.47	15.97		150.0	
10417- AAB	IEEE 802.11a/h WiFi 5 GHz (OFDM, 6 Mbps, 99pc duty cycle)	Х	3.72	67.22	15.78	0.00	150.0	± 9.6 %
		Y	4.26	67.46	16.59		150.0	
		Z	4.18	66.47	15.97		150.0	
10418- AAA	IEEE 802.11g WiFi 2.4 GHz (DSSS- OFDM, 6 Mbps, 99pc duty cycle, Long preambule)	×	3.67	67.37	15.86	0.00	150.0	± 9.6 %
		Υ	4.26	67.73	16.69		150.0	
		Z	4.18	66.68	16.03		150.0	
10419- AAA	IEEE 802.11g WiFi 2.4 GHz (DSSS- OFDM, 6 Mbps, 99pc duty cycle, Short preambule)	×	3.70	67.32	15.83	0.00	150.0	± 9.6 %
		<u>Y</u>	4.28	67.63	16.66		150.0	
		Z	4.19	66.61	16.02		150.0	
10422- AAB	IEEE 802.11n (HT Greenfield, 7.2 Mbps, BPSK)	Х	3.79	67.23	15.85	0.00	150.0	± 9.6 %
		Y	4.37	67.55	16.64		150.0	
		Z	4.30	66.59	16.04		150.0	
10423- AAB	IEEE 802.11n (HT Greenfield, 43.3 Mbps, 16-QAM)	Х	3.85	67.43	15.91	0.00	150.0	± 9.6 %
		Y	4.48	67.79	16.72		150.0	
1-1		Z	4.41	66.83	16.12		150.0	
10424- AAB	IEEE 802.11n (HT Greenfield, 72.2 Mbps, 64-QAM)	X	3.80	67.32	15.87	0.00	150.0	± 9.6 %
		Y	4.41	67.73	16.70		150.0	
40.405		Z	4.34	66.77	16.09		150.0	
10425- AAB	IEEE 802.11n (HT Greenfield, 15 Mbps, BPSK)	X	4.52	67.29	16.36	0.00	150.0	± 9.6 %
**************************************	***************************************	Y	5.01	67.60	16.77		150.0	
40400		Z	5.00	66.98	16.36		150.0	
10426- AAB	IEEE 802.11n (HT Greenfield, 90 Mbps, 16-QAM)	Х	4.54	67.39	16.40	0.00	150.0	± 9.6 %
		Υ	5.06	67.79	16.86		150.0	
		Z	5.04	67.17	16.45		150.0	

10427- AAB	IEEE 802.11n (HT Greenfield, 150 Mbps, 64-QAM)	Х	4.54	67.34	16.38	0.00	150.0	± 9.6 %
		Υ	5.02	67.56	16.74		150.0	
		Z	4.99	66.89	16.30	***************************************	150.0	
10430- AAB	LTE-FDD (OFDMA, 5 MHz, E-TM 3.1)	Х	2.54	67.86	12.99	0.00	150.0	± 9.6 %
		Υ	5.20	77.46	20.26		150.0	
10101		Z	4.04	72.15	17.87		150.0	
10431- AAB	LTE-FDD (OFDMA, 10 MHz, E-TM 3.1)	Χ	3.04	66.93	14.37	0.00	150.0	± 9.6 %
		Y Z	3.88	68.36	16.49		150.0	
10432- AAB	LTE-FDD (OFDMA, 15 MHz, E-TM 3.1)	X	3.75 3.52	66.95 67.40	15.66 15.50	0.00	150.0 150.0	± 9.6 %
		Υ	4.19	67.98	16.66		150.0	
		Z	4.09	66.85	15.96		150.0	
10433- AAB	LTE-FDD (OFDMA, 20 MHz, E-TM 3.1)	X	3.82	67.39	15.92	0.00	150.0	± 9.6 %
· · · · · · · · · · · · · · · · · · ·		Υ	4.43	67.78	16.72		150.0	
		Z	4.36	66.81	16.12		150.0	
10434- AAA	W-CDMA (BS Test Model 1, 64 DPCH)	Х	1.61	62.74	9.15	0.00	150.0	±9.6%
		<	5.68	78.98	20.05		150.0	
40405		Z	3.98	72.24	17.17		150.0	
10435- AAC	LTE-TDD (SC-FDMA, 1 RB, 20 MHz, QPSK, UL Subframe=2,3,4,7,8,9)	Х	1.04	73.03	15.81	3.23	80.0	±9.6%
w		Y	100.00	122.83	28.83		80.0	
10447-	LITE EDD (OCDMA 5 MILE E TM 0.4	Z	2.85	79.40	18.23		80.0	
AAB	LTE-FDD (OFDMA, 5 MHz, E-TM 3.1, Clipping 44%)	X	1.63	62.08	8.98	0.00	150.0	± 9.6 %
		Y	3.10	68.15	14.99		150.0	
10448- AAB	LTE-FDD (OFDMA, 10 MHz, E-TM 3.1, Clippin 44%)	Z X	2.89 2.97	66.18 66.84	13.94 14.33	0.00	150.0 150.0	± 9.6 %
		Υ	3.76	68.19	16.40		150.0	
		Z	3.63	66.75	15.54		150.0	
10449- AAB	LTE-FDD (OFDMA, 15 MHz, E-TM 3.1, Cliping 44%)	X	3.43	67.31	15.47	0.00	150.0	±9.6 %
		Υ	4.05	67.84	16.58		150.0	
		Ζ	3.95	66.68	15.86		150.0	
10450- AAB	LTE-FDD (OFDMA, 20 MHz, E-TM 3.1, Clipping 44%)	Х	3.70	67,17	15.79	0.00	150.0	± 9.6 %
		Υ	4.26	67.58	16.60		150.0	
····		Z	4.17	66.58	15.96		150.0	
10451- AAA	W-CDMA (BS Test Model 1, 64 DPCH, Clipping 44%)	Х	1.22	60.20	6.79	0.00	150.0	±9.6 %
		Y	2.78	67.25	13.76		150.0	
10456- AAB	IEEE 802.11ac WiFl (160MHz, 64-QAM, 99pc duty cycle)	Z X	2.61 5.60	65.48 67.64	12.83 16.61	0.00	150.0 150.0	± 9.6 %
	SUPU date Oyoto)	Y	6.26	68.94	17.34		150.0	
		ż	6.00	67.69	16.64		150.0	
10457- AAA	UMTS-FDD (DC-HSDPA)	X	3.27	66.46	15.58	0.00	150.0	± 9.6 %
		Y	3.68	66.34	16.37		150.0	
10/59	CDMA2000 (1vEV DO Boy B 2	Z	3.59	65.30	15.71		150.0	
10458- AAA	CDMA2000 (1xEV-DO, Rev. B, 2 carriers)	X	1.12 3.56	60.00	5,83	0.00	150.0	±9.6 %
AAA			3 55	71.73	16.05	I	150.0	1
AAA		Y						
10459-	CDMA2000 (1xEV-DO, Rev. B, 3	Z X	3.03 2.37	68.42 61.19	14.58 9.10	0.00	150.0 150.0	± 9.6 %
		Z	3.03	68.42	14.58	0.00	150.0	± 9.6 %

10460-	UMTS-FDD (WCDMA, AMR)	Х	0.77	69.97	14.37	0.00	150.0	± 9.6 %
AAA		Υ	1.81	00.00	22.94		150.0	
····		Z	0.70	83.33 66.15	13.99		150.0	
10461- AAA	LTE-TDD (SC-FDMA, 1 RB, 1.4 MHz, QPSK, UL Subframe=2,3,4,7,8,9)	X	1.10	74.88	17.91	3,29	80.0	± 9.6 %
		Y	100.00	130.63	32.41		80.0	
		Z	2.28	78.08	18.84		80.0	
10462- AAA	LTE-TDD (SC-FDMA, 1 RB, 1.4 MHz, 16-QAM, UL Subframe=2,3,4,7,8,9)	Х	5.93	230.19	29.26	3.23	80.0	± 9.6 %
		Υ	0.59	60.00	5.55		80.0	
		Z	0.64	60.00	7.06		80.0	
10463- AAA	LTE-TDD (SC-FDMA, 1 RB, 1.4 MHz, 64-QAM, UL Subframe=2,3,4,7,8,9)	Х	3.96	233.23	22.29	3.23	80.0	± 9.6 %
		Y	23.26	230.85	21.52		80.0	
10464-	LTE-TDD (SC-FDMA, 1 RB, 3 MHz,	Z X	0.66 0.60	60.00 67.04	6.36 13.62	3.23	80.0	4.069/
AAA	QPSK, UL Subframe=2,3,4,7,8,9)					3.23	80.0	± 9.6 %
		ΙΥ Ζ	100.00 1.46	124.51 72.00	29.50 15.83		80.0 80.0	
10465- AAA	LTE-TDD (SC-FDMA, 1 RB, 3 MHz, 16- QAM, UL Subframe=2,3,4,7,8,9)	X	6.88	228.32	21.10	3.23	80.0	± 9.6 %
1000	(Will, 02 005)(dillo 2,0), ([1,0,0)	Y	0.24	55.14	2.95		80.0	
		Z	0.64	60.00	7.00		80.0	
10466- AAA	LTE-TDD (SC-FDMA, 1 RB, 3 MHz, 64- QAM, UL Subframe=2,3,4,7,8,9)	Х	4.90	230.59	11.80	3.23	80.0	± 9.6 %
		Y	24.92	227.37	29.84		80.0	
		Z	0.66	60.00	6.32		80.0	
10467- AAC	LTE-TDD (SC-FDMA, 1 RB, 5 MHz, QPSK, UL Subframe=2,3,4,7,8,9)	X	0.65	68.17	14.23	3.23	80.0	± 9.6 %
		Υ	100.00	125.25	29.82		0.08	
		Z	1.58	73.06	16.29		80.0	
10468- AAC	LTE-TDD (SC-FDMA, 1 RB, 5 MHz, 16- QAM, UL Subframe=2,3,4,7,8,9)	X	6.75	228.62	22.92	3.23	80.0	± 9.6 %
		Y	0.24	55.19	3.02		80.0	
10469- AAC	LTE-TDD (SC-FDMA, 1 RB, 5 MHz, 64- QAM, UL Subframe=2,3,4,7,8,9)	Z X	0.64 4.89	60.00 230.67	7.02 12.36	3.23	80.0 80.0	± 9.6 %
70.0	2,0,1,1,0,0,	Y	24.62	227.52	30.16		80.0	
		Ż	0.66	60.00	6.32		80.0	
10470- AAC	LTE-TDD (SC-FDMA, 1 RB, 10 MHz, QPSK, UL Subframe=2,3,4,7,8,9)	Х	0.65	68,21	14.25	3.23	80.0	± 9.6 %
		Y	100.00	125.26	29.81		80.0	
		Z	1.58	73.08	16.29		80.0	
10471- AAC	LTE-TDD (SC-FDMA, 1 RB, 10 MHz, 16- QAM, UL Subframe=2,3,4,7,8,9)	X	6.71	228.68	22.79	3.23	80.0	± 9.6 %
		Y	0.24	55.16	2.98	ļ	80.0	
10472-	LTE-TDD (SC-FDMA, 1 RB, 10 MHz, 64-	Z X	0.64 4.83	60.00 230.72	7.01 12.16	3.23	80.0 80.0	1069/
AAC	QAM, UL Subframe=2,3,4,7,8,9)	Y		230.72		3,23		± 9.6 %
		Z	24.39 0.66	60.00	30.29 6.30		80.0 80.0	
10473- AAC	LTE-TDD (SC-FDMA, 1 RB, 15 MHz, QPSK, UL Subframe=2,3,4,7,8,9)	X	0.65	68,12	14.21	3.23	80.0	± 9.6 %
		Υ	100.00	125.20	29.78		80.0	
		Z	1.57	73.01	16.25		80.0	
10474- AAC	LTE-TDD (SC-FDMA, 1 RB, 15 MHz, 16-QAM, UL Subframe=2,3,4,7,8,9)	X	6.67	228.73	22.56	3.23	80.0	± 9.6 %
		Y	0.59	60.00	5.48		80.0	
		Z	0.64	60.00	7.01		80.0	
10475- AAC	LTE-TDD (SC-FDMA, 1 RB, 15 MHz, 64-QAM, UL Subframe=2,3,4,7,8,9)	X	4.82	230.67	11.80	3.23	80.0	± 9.6 %
		Υ	24.34	227.67	30.21		80.0	
		Z	0.66	60.00	6.30		80.0	

10477- AAC	LTE-TDD (SC-FDMA, 1 RB, 20 MHz, 16-QAM, UL Subframe=2,3,4,7,8,9)	Х	6.74	228.54	21.21	3.23	80.0	± 9.6 %
	1 1 1 3 - 3 - 7	Y	0.23	55.08	2.89		80.0	
		Z	0.64	60.00	6.98		80.0	
10478- AAC	LTE-TDD (SC-FDMA, 1 RB, 20 MHz, 64- QAM, UL Subframe=2,3,4,7,8,9)	Х	4.84	230.57	11.22	3.23	80.0	± 9.6 %
		Υ	24.37	227.68	30.04		80.0	
		Z	0.66	60.00	6.29		80.0	
10479- AAA	LTE-TDD (SC-FDMA, 50% RB, 1.4 MHz, QPSK, UL Subframe=2,3,4,7,8,9)	X	3.02	84.98	21.47	3.23	80.0	±9.6 %
***		Y	100.00	125.48	31.72		80.0	
10480- AAA	LTE-TDD (SC-FDMA, 50% RB, 1.4 MHz, 16-QAM, UL Subframe=2,3,4,7,8,9)	X	5.02 0.47	83.00 60.00	20.76 6.63	3.23	80.0 80.0	± 9.6 %
		Y	1.92	67.54	11.86		80.0	
···		Z	1.73	65.44	11.67		80.0	
10481- AAA	LTE-TDD (SC-FDMA, 50% RB, 1.4 MHz, 64-QAM, UL Subframe=2,3,4,7,8,9)	Х	0.22	55.04	3.12	3.23	80.0	± 9.6 %
		Υ	1.09	61.90	8.89		80.0	
		Z	1.31	62.31	9.77		80.0	
10482- AAA	LTE-TDD (SC-FDMA, 50% RB, 3 MHz, QPSK, UL Subframe=2,3,4,7,8,9)	Х	53.67	208.87	10.65	2.23	80.0	± 9.6 %
		Υ	1.05	62.14	9.95		80.0	
40400	LITE TOD (OO FOMA FOR OR ONLY	Z	0.98	60.56	9.26		80.0	
10483- AAA	LTE-TDD (SC-FDMA, 50% RB, 3 MHz, 16-QAM, UL Subframe=2,3,4,7,8,9)	X	64.01	327.64	15.81	2.23	80.0	± 9.6 %
		Y Z	1.10 1.21	60.00	7.60		80.0	
10484- AAA	LTE-TDD (SC-FDMA, 50% RB, 3 MHz, 64-QAM, UL Subframe=2,3,4,7,8,9)	X	72.15	60.00 316.72	8.23 7.23	2.23	80.0 80.0	± 9.6 %
	0 : Q. III, 02 Odolidilo 2,0,1,1,10,0,0	Y	1.13	60.00	7.59		80.0	-
		Ż	1.24	60.00	8.22		80.0	
10485- AAC	LTE-TDD (SC-FDMA, 50% RB, 5 MHz, QPSK, UL Subframe=2,3,4,7,8,9)	X	0.75	60.00	6.88	2.23	80.0	± 9.6 %
		Υ	2.48	72.41	16.54		80.0	
		Ζ	1.64	65.93	13.71		80.0	
10486- AAC	LTE-TDD (SC-FDMA, 50% RB, 5 MHz, 16-QAM, UL Subframe=2,3,4,7,8,9)	Х	1.01	60.00	5.53	2.23	80.0	± 9.6 %
		Υ	1.68	63.79	11.57		80.0	
		Z	1.58	62.22	10.94		80.0	
10487- AAC	LTE-TDD (SC-FDMA, 50% RB, 5 MHz, 64-QAM, UL Subframe=2,3,4,7,8,9)	X	1.04	60.00	5.50	2.23	80.0	± 9.6 %
		Y	1.66	63.28	11.27		80.0	
10488- AAC	LTE-TDD (SC-FDMA, 50% RB, 10 MHz, QPSK, UL Subframe=2,3,4,7,8,9)	X	1.59 1.44	61.98 64.72	10.79 13.06	2.23	80.0 80.0	± 9.6 %
		Υ	2.82	72.60	18.56		80.0	
		Z	2.27	68.12	16.38		80.0	
10489- AAC	LTE-TDD (SC-FDMA, 50% RB, 10 MHz, 16-QAM, UL Subframe=2,3,4,7,8,9)	Х	1.47	61.87	10.73	2.23	80.0	± 9.6 %
		Υ	2.82	68.91	16.54		80.0	
112 12 13		Z	2.48	66.05	15.16		80.0	
10490- AAC	LTE-TDD (SC-FDMA, 50% RB, 10 MHz, 64-QAM, UL Subframe=2,3,4,7,8,9)	X	1.47	61.55	10.50	2.23	80.0	± 9.6 %
····		Y	2.86	68.61	16.37		80.0	
10491- AAC	LTE-TDD (SC-FDMA, 50% RB, 15 MHz, QPSK, UL Subframe=2,3,4,7,8,9)	Z X	2.55 1.98	65.97 66.25	15.11 14.91	2.23	80.0 80.0	± 9.6 %
770	Gr ON, OL GUDITAINE-2,0,4,7,0,8)	Y	2.98	70.44	18.02		80.0	-
		Z	2.64	67.54	16.51	 	80.0	_
10492- AAC	LTE-TDD (SC-FDMA, 50% RB, 15 MHz, 16-QAM, UL Subframe=2,3,4,7,8,9)	X	2.19	64.63	13.64	2.23	80.0	± 9.6 %
	,	Y	3.11	67.88	16.76		80.0	
		Ż	2.90	65.95	15.77		80.0	

10.455	1, /22				T		τ	r
10493- AAC	LTE-TDD (SC-FDMA, 50% RB, 15 MHz, 64-QAM, UL Subframe=2,3,4,7,8,9)	Х	2.21	64.43	13.47	2.23	80.0	± 9.6 %
		Υ	3.16	67.71	16.66		80.0	
		Z	2.96	65.87	15.72		80.0	
10494- AAC	LTE-TDD (SC-FDMA, 50% RB, 20 MHz, QPSK, UL Subframe=2,3,4,7,8,9)	Х	2.11	67.23	15.74	2.23	80.0	± 9.6 %
		Y	3.21	71.79	18.57		80.0	
		Z	2.78	68.52	16.88		80.0	
10495- AAC	LTE-TDD (SC-FDMA, 50% RB, 20 MHz, 16-QAM, UL Subframe=2,3,4,7,8,9)	Х	2.35	65.50	14.66	2.23	80.0	± 9.6 %
		Υ	3.14	68.07	17.04		80.0	
		Z	2.93	66.16	16.02	****	80.0	
10496- AAC	LTE-TDD (SC-FDMA, 50% RB, 20 MHz, 64-QAM, UL Subframe=2,3,4,7,8,9)	X	2.42	65.39	14.61	2.23	80.0	± 9.6 %
		Υ	3.21	67.85	16.95		80.0	
		Z	3.02	66.06	16.01		80.0	
10497- AAA	LTE-TDD (SC-FDMA, 100% RB, 1.4 MHz, QPSK, UL Subframe=2,3,4,7,8,9)	X	4.50	220.48	26.76	2.23	80.0	± 9.6 %
		Υ	0.82	60.00	6.90		80.0	
		Z	0.88	60.00	7.23		80.0	
10498- AAA	LTE-TDD (SC-FDMA, 100% RB, 1.4 MHz, 16-QAM, UL Subframe=2,3,4,7,8,9)	X	0.00	60.00	0.00	2.23	80.0	± 9.6 %
		Υ	1.06	60.00	5.49		80.0	
		Z	1.08	60.00	6.01		80.0	
10499- AAA	LTE-TDD (SC-FDMA, 100% RB, 1.4 MHz, 64-QAM, UL Subframe=2,3,4,7,8,9)	X	0.00	60.00	0.00	2.23	80.0	± 9.6 %
		Υ	1.10	60.00	5.30		80.0	
		Z	1.11	60.00	5.84		80.0	
10500- AAA	LTE-TDD (SC-FDMA, 100% RB, 3 MHz, QPSK, UL Subframe=2,3,4,7,8,9)	X	0.83	60.00	8.23	2.23	80.0	± 9.6 %
		Υ	2.68	72,91	17.52		80.0	
		Z	1.91	67.05	14.90		80.0	
10501- AAA	LTE-TDD (SC-FDMA, 100% RB, 3 MHz, 16-QAM, UL Subframe=2,3,4,7,8,9)	X	1.03	60.00	6.96	2.23	80.0	± 9.6 %
		Υ	2.26	66.74	13.90		80.0	
····		Z	1.97	64.14	12.76		80.0	
10502- AAA	LTE-TDD (SC-FDMA, 100% RB, 3 MHz, 64-QAM, UL Subframe=2,3,4,7,8,9)	X	1.05	60.00	6.86	2.23	80.0	± 9.6 %
		Υ	2.24	66.31	13.60		80.0	
		Z	1.99	63.95	12.58		80,0	
10503- AAC	LTE-TDD (SC-FDMA, 100% RB, 5 MHz, QPSK, UL Subframe=2,3,4,7,8,9)	X	1.42	64.51	12.94	2.23	80.0	± 9.6 %
		Υ	2.78	72.32	18.42		80.0	
4050 (LITE TOP (OR TOWN	Z	2.24	67.93	16.27		80.0	
10504- AAC	LTE-TDD (SC-FDMA, 100% RB, 5 MHz, 16-QAM, UL Subframe=2,3,4,7,8,9)	Х	1.45	61.75	10.65	2.23	80.0	± 9.6 %
		Y	2.79	68.76	16.45		80.0	
40505	LITE TOD (OO ET) (A LESS) EE	Z	2.46	65.95	15.09		80.0	
10505- AAC	LTE-TDD (SC-FDMA, 100% RB, 5 MHz, 64-QAM, UL Subframe=2,3,4,7,8,9)	Х	1.46	61.45	10.42	2.23	80.0	± 9.6 %
		Υ	2.84	68.47	16.29		80.0	
40500		Z	2.53	65.87	15.05		80.0	
10506- AAC	LTE-TDD (SC-FDMA, 100% RB, 10 MHz, QPSK, UL Subframe=2,3,4,7,8,9)	X	2.09	67.08	15.65	2.23	80.0	± 9.6 %
		Y	3.18	71.61	18.48		80.0	
40507	LITE TOD (OO DOWN 1000)	Z	2.76	68.39	16.81		80.0	
10507- AAC	LTE-TDD (SC-FDMA, 100% RB, 10 MHz, 16-QAM, UL Subframe=2,3,4,7,8,9)	X	2.34	65.41	14.60	2.23	80.0	± 9.6 %
		Υ	3.12	67.99	16.99		80.0	
		Z	2.92	66.10	15.98	 	80.0	

10508- AAC	LTE-TDD (SC-FDMA, 100% RB, 10 MHz, 64-QAM, UL Subframe=2,3,4,7,8,9)	X	2.40	65.29	14.54	2.23	80.0	± 9.6 %
		Υ	3.20	67.76	16.90		80.0	
		Z	3.01	65.99	15.96		80.0	
10509- AAC	LTE-TDD (SC-FDMA, 100% RB, 15 MHz, QPSK, UL Subframe=2,3,4,7,8,9)	X	2.58	67.03	16.09	2.23	80.0	± 9.6 %
		Υ	3.55	70.28	17.97		80.0	
10510		Z	3.24	67.94	16.71		80.0	
10510- AAC	LTE-TDD (SC-FDMA, 100% RB, 15 MHz, 16-QAM, UL Subframe=2,3,4,7,8,9)	X	2.84	65.59	15.48	2.23	80.0	± 9.6 %
		Υ	3.55	67.42	17.00		80.0	
40544	LITE TOD (OO SOUL LOOK)	Z	3.41	66.05	16.23		80.0	
10511- AAC	LTE-TDD (SC-FDMA, 100% RB, 15 MHz, 64-QAM, UL Subframe=2,3,4,7,8,9)	Х	2.92	65.56	15.46	2.23	80.0	± 9.6 %
		Υ	3.62	67.28	16.95		80.0	
		Z	3.49	65.96	16.22		80.0	
10512- AAC	LTE-TDD (SC-FDMA, 100% RB, 20 MHz, QPSK, UL Subframe=2,3,4,7,8,9)	X	2.57	67.43	16.22	2.23	80.0	± 9.6 %
		Y	3.65	71.51	18.37		80.0	
10513-	LTE-TDD (SC-FDMA, 100% RB, 20	Z	3.23	68.73	16.92	0.00	80.0	1000
AAC	MHz, 16-QAM, UL Subframe=2,3,4,7,8,9)	X	2.79	65.51	15.59	2.23	80.0	± 9.6 %
		Y	3.45	67.50	17.07		80.0	
40544	LTE TOD (OO FOLIA (COO) DD OO	Z	3.30	66.08	16.26		80.0	
10514- AAC	LTE-TDD (SC-FDMA, 100% RB, 20 MHz, 64-QAM, UL Subframe=2,3,4,7,8,9)	Х	2.87	65.41	15.56	2.23	80.0	± 9.6 %
		Υ	3.50	67.18	16.96		80.0	
		Z	3.36	65.86	16.21		80.0	
10515- AAA	IEEE 802.11b WiFi 2.4 GHz (DSSS, 2 Mbps, 99pc duty cycle)	X	0.84	63.77	14.11	0.00	150.0	± 9.6 %
		Y	1.02	65.86	16.61		150.0	
40540	NEED OOG 445 MIELO 4 OLL (DOOG 5.5	Z	0.85	62.40	13.77	0.00	150.0	
10516- AAA	IEEE 802.11b WiFi 2.4 GHz (DSSS, 5.5 Mbps, 99pc duty cycle)	X	0.62 4.44	73.89	17.55	0.00	150.0	± 9.6 %
		Z	0.45	111.45 67.70	33.24 14.48		150.0 150.0	
10517- AAA	IEEE 802.11b WiFi 2.4 GHz (DSSS, 11 Mbps, 99pc duty cycle)	X	0.45	65.50	14.61	0.00	150.0	± 9.6 %
7771	Milipa, John daty Cycle)	Y	0.96	70.28	18.66		150.0	
		Ż	0.68	63.72	13.93		150.0	
10518- AAB	IEEE 802.11a/h WiFi 5 GHz (OFDM, 9 Mbps, 99pc duty cycle)	X	3.70	67.39	15.82	0,00	150.0	± 9.6 %
		Υ	4.26	67.62	16.61		150.0	
		Z	4.17	66.58	15.96		150.0	
10519- AAB	IEEE 802.11a/h WiFi 5 GHz (OFDM, 12 Mbps, 99pc duty cycle)	Х	3.79	67.51	15.88	0.00	150.0	± 9.6 %
		Y	4.38	67.73	16.67		150.0	
40500	IFFE 000 (4. % INJECT OF A CORDAN CO	Z	4.31	66.74	16.05	0.00	150.0	
10520- AAB	IEEE 802.11a/h WiFi 5 GHz (OFDM, 18 Mbps, 99pc duty cycle)	X	3.65	67.31	15.75	0.00	150.0	± 9.6 %
·		Z	4.25 4.16	67.68 66.65	16.61 15.95		150.0 150.0	<u> </u>
10521- AAB	IEEE 802.11a/h WiFi 5 GHz (OFDM, 24 Mbps, 99pc duty cycle)	X	3.59	67.16	15.66	0.00	150.0	± 9.6 %
		Y	4.18	67.62	16.58		150.0	
		Z	4.10	66.58	15.92		150.0	
10522- AAB	IEEE 802.11a/h WiFi 5 GHz (OFDM, 36 Mbps, 99pc duty cycle)	Х	3.61	67.21	15.68	0.00	150.0	± 9.6 %
		Υ	4.20	67.65	16.61		150.0	
		Z	4.13	66.67	15.99		150.0	

10523-	IEEE 802 11a/h WiEi 5 CHz (OEDM 48	Y	3.58	67.41	15.78	በ በበ	150.0	± 9.6 %
AAB	Mbps, 99pc duty cycle)		5,50	0,.4,	10.76	0.00	130.0	1 3.0 /6
	-	Υ	4.19	67.90	16.68		150.0	
		Z	4.09	66.77	15.97		150.0	
10524- AAB	IEEE 802.11a/h WiFi 5 GHz (OFDM, 54 Mbps, 99pc duty cycle)	Y	0.00	150.0	± 9.6 %			
							150.0	
							150.0	
10525- AAB	IEEE 802.11ac WiFi (20MHz, MCS0, 99pc duty cycle)					0.00	150.0	± 9.6 %
							150.0	
40500	IEEE 000 44 WIE (0014) MOOA						150.0	
10526- AAB	99pc duty cycle)					0.00	150.0	± 9.6 %
							150.0	
10507	UEEE 000 44 - WIE (OOM I - MOOO					0.00	150.0	. 0.00/
10527- AAB	99pc duty cycle)					0.00	150.0	± 9.6 %
							150.0	
10529	IEEE 900 1100 WIE: (OOM) In MOCO					0.00	150.0	1000
10528- AAB	99pc duty cycle)					0.00	150.0	± 9.6 %
							150.0	
10529-	IEEE 802 11ac WiEi (20MUz MACCA					0.00	150.0	1060/
AAB	99pc duty cycle)					0.00	150.0 150.0	± 9.6 %
10531-	IEEE 902 1100 MIEI /20MH MCCC					0.00	150.0	1000
AAB	99pc duty cycle)	. [[0.00	150.0	± 9.6 %
							150.0	
40500							150.0	
10532- AAB	IEEE 802.11ac WiFi (20MHz, MCS7, 99pc duty cycle)					0.00	150.0	± 9.6 %
			*****				150.0	
40500	IEEE 000 44 WIE (001 III 140 00						150.0	
10533- AAB	99pc duty cycle)					0.00	150.0	± 9.6 %
							150.0	
10501							150.0	
10534- AAB	IEEE 802.11ac WiFi (40MHz, MCS0, 99pc duty cycle)					0.00	150.0	± 9.6 %
		Y		···			150.0	
40505							150.0	
10535- AAB	IEEE 802.11ac WiFi (40MHz, MCS1, 99pc duty cycle)					0.00	150.0	± 9.6 %
							150.0	
40500	IEEE OOD 44 WEEL 440141 14005						150.0	
10536- AAB	IEEE 802.11ac WiFi (40MHz, MCS2, 99pc duty cycle)					0.00	150.0	± 9.6 %
			4.78	66.98	16.43		150.0	
10527	JEEE 900 446-1885: (4088)- 14000	Z	4.71	66.14	15.89	0.00	150.0	
10537- AAB	IEEE 802.11ac WiFi (40MHz, MCS3, 99pc duty cycle)	X	4.35	66.61	16.01	00,00	150.0	± 9.6 %
		Y	4.86	67.05	16.47		150.0	
10500		Z	4.80	66.24	15.94		150.0	
10538- AAB	IEEE 802.11ac WiFi (40MHz, MCS4, 99pc duty cycle)	X	4.37	66.44	15.94	0.00	150.0	± 9.6 %
		Y	4.89	66.89	16,42		150.0	
10510		Z	4.84	66.13	15.93		150.0	
10540- AAB	IEEE 802.11ac WiFi (40MHz, MCS6, 99pc duty cycle)	X	4.31	66.35	15.93	0.00	150.0	± 9.6 %
		Y	4.83	66.86	16.43		150.0	
		Z	4.77	66.08	15.92		150.0	

10541-	IEEE 802.11ac WiFi (40MHz, MCS7,	Х	4.33	66.41	15.92	0.00	150.0	± 9.6 %
AAB	99pc duty cycle)				<u> </u>	,		
		Y	4.83	66.83	16.39		150.0	
40E40	IEEE 000 44 - 14/FT /40141 - 14000	Z	4.77	66.02	15.87		150.0	
10542- AAB	IEEE 802.11ac WiFi (40MHz, MCS8, 99pc duty cycle)	X	4.45	66.54	16.01	0.00	150.0	± 9.6 %
		Υ	4.97	66.88	16.43		150.0	
		Z	4.91	66.12	15.94		150.0	
10543- AAB	IEEE 802.11ac WiFi (40MHz, MCS9, 99pc duty cycle)	X	4.48	66.49	16.02	0.00	150.0	± 9.6 %
		Υ	5.04	66.97	16.50		150.0	
10511		Z	5.01	66.28	16.06		150.0	
10544- AAB	IEEE 802.11ac WiFi (80MHz, MCS0, 99pc duty cycle)	Х	4.77	66.20	15.88	0.00	150.0	± 9.6 %
	***	Υ	5.21	66.81	16.32		150.0	
		Z	5.15	66.11	15.87		150.0	
10545- AAB	IEEE 802.11ac WiFi (80MHz, MCS1, 99pc duty cycle)	Х	4.82	66,41	15.96	0.00	150.0	± 9.6 %
		Υ	5.37	67.24	16.50		150.0	
405.5		Z	5.34	66.63	16.10		150.0	
10546- AAB	IEEE 802.11ac WiFi (80MHz, MCS2, 99pc duty cycle)	Х	4.77	66.27	15.89	0.00	150.0	± 9.6 %
		Y	5.24	66.91	16.35		150.0	
		Z	5.18	66.22	15.90		150.0	
10547- AAB	IEEE 802.11ac WiFi (80MHz, MCS3, 99pc duty cycle)	X	4.83	66.38	15.95	0.00	150.0	±9.6 %
		Υ	5.36	67.18	16.48		150.0	
		Z	5.31	66.51	16.04		150.0	
10548- AAB	IEEE 802.11ac WiFi (80MHz, MCS4, 99pc duty cycle)	Х	4,82	66.54	16.01	0.00	150.0	± 9.6 %
		Υ	5.39	67.48	16.61		150.0	
		Z	5.39	66.96	16.24		150.0	
10550- AAB	IEEE 802.11ac WiFi (80MHz, MCS6, 99pc duty cycle)	Х	4.79	66.46	16.00	0.00	150.0	± 9.6 %
		Y	5.34	67.29	16.55		150.0	
		Z	5.30	66.62	16.12		150.0	
10551- AAB	IEEE 802.11ac WiFi (80MHz, MCS7, 99pc duty cycle)	Х	4.75	66.25	15.87	0.00	150.0	± 9.6 %
		Y	5.21	66.84	16.29		150.0	
		Z	5.16	66.14	15.84		150.0	
10552- AAB	IEEE 802.11ac WiFi (80MHz, MCS8, 99pc duty cycle)	X	4.78	66.50	15.97	0.00	150.0	± 9.6 %
		Υ	5.22	66.98	16.36		150.0	
		Z	5.16	66.23	15.88		150.0	
10553- AAB	IEEE 802.11ac WiFi (80MHz, MCS9, 99pc duty cycle)	X	4.79	66.33	15.90	0.00	150.0	± 9.6 %
		Υ	5.26	66.86	16.32		150.0	
		Z	5.20	66.16	15.87		150.0	
10554- AAC	IEEE 802.11ac WiFi (160MHz, MCS0, 99pc duty cycle)	X	5.25	66,42	15.95	0.00	150.0	± 9.6 %
		Y	5.65	67.07	16.36		150.0	
		Z	5.60	66.46	15.97		150.0	
10555- AAC	IEEE 802.11ac WiFi (160MHz, MCS1, 99pc duty cycle)	Х	5.31	66.63	16.05	0.00	150.0	± 9.6 %
		Y	5.71	67.24	16.43		150.0	
		Z	5.68	66.67	16.06		150.0	
10556- AAC	IEEE 802.11ac WiFi (160MHz, MCS2, 99pc duty cycle)	Х	5.32	66.65	16.05	0.00	150.0	± 9.6 %
		Υ	5.77	67.42	16.51		150.0	
		Z	5.74	66.86	16.15		150.0	
10557- AAC	IEEE 802.11ac WiFi (160MHz, MCS3, 99pc duty cycle)	X	5.28	66.55	16.01	0.00	150.0	± 9.6 %
		Y	5.72	67.25	16.45		150.0	
		Z	5.67	66.64	16.06	<u> </u>	150.0	

10558- AAC	IEEE 802.11ac WiFi (160MHz, MCS4, 99pc duty cycle)	Х	5,24	66.46	15.98	0.00	150.0	± 9.6 %
······		TY	5.69	67.20	16.44		150.0	······································
		Z	5.65	66.61	16.06		150.0	
10560- AAC	IEEE 802.11ac WiFi (160MHz, MCS6, 99pc duty cycle)	Х	5.28	66.44	16.00	0.00	150.0	± 9.6 %
		Y	5.72	67.18	16.47		150.0	
***********		Z	5.68	66.60	16.09		150.0	
10561- AAC	IEEE 802.11ac WiFi (160MHz, MCS7, 99pc duty cycle)	Х	5.21	66.38	15.99	0.00	150.0	± 9.6 %
		Y	5.66	67.17	16.49		150.0	
		Z.	5.63	66.59	16.12		150.0	
10562- AAC	IEEE 802.11ac WiFi (160MHz, MCS8, 99pc duty cycle)	Х	5.30	66.67	16.13	0.00	150.0	± 9.6 %
		Y	5.70	67.29	16.55		150.0	
		Z	5.66	66.70	16.17		150.0	
10563- AAC	IEEE 802.11ac WiFi (160MHz, MCS9, 99pc duty cycle)	X	5.57	67.31	16.43	0.00	150.0	± 9.6 %
		Υ	5.83	67.40	16.57		150.0	
		Z.	5.78	66.77	16.18		150.0	
10564- AAA	IEEE 802.11g WiFi 2.4 GHz (DSSS- OFDM, 9 Mbps, 99pc duty cycle)	Х	3.98	67.19	15.91	0.46	150.0	± 9.6 %
		Υ	4.54	67.45	16.63		150.0	
		Z	4.49	66.59	16.10		150.0	
10565- AAA	IEEE 802.11g WiFi 2.4 GHz (DSSS- OFDM, 12 Mbps, 99pc duty cycle)	Х	4.14	67.73	16.32	0.46	150.0	± 9.6 %
		Y	4.73	67.88	16.97		150.0	
		Z	4.67	67.02	16.44		150.0	
10566- AAA	IEEE 802.11g WiFi 2.4 GHz (DSSS- OFDM, 18 Mbps, 99pc duty cycle)	Х	3.97	67.32	16.02	0.46	150.0	± 9.6 %
		Y	4.56	67.66	16.76		150.0	
		Z	4.51	66.79	16.21		150.0	
10567- AAA	IEEE 802.11g WiFi 2.4 GHz (DSSS- OFDM, 24 Mbps, 99pc duty cycle)	Х	4.06	67.96	16.56	0.46	150.0	± 9.6 %
		Y	4.62	68.16	17.21		150.0	
		Z	4.55	67.23	16.63		150.0	
10568- AAA	IEEE 802.11g WiFi 2.4 GHz (DSSS- OFDM, 36 Mbps, 99pc duty cycle)	Х	3.80	66.64	15.45	0.46	150.0	± 9.6 %
		Y	4.41	67.18	16.36		150.0	
		Z	4.38	66.42	15.88		150.0	
10569- AAA	IEEE 802.11g WiFi 2.4 GHz (DSSS- OFDM, 48 Mbps, 99pc duty cycle)	X	4.07	68.35	16.82	0.46	150.0	± 9.6 %
		Υ	4.63	68.53	17.43		150.0	
		Z	4.55	67.52	16.81		150.0	
10570- AAA	IEEE 802.11g WiFi 2.4 GHz (DSSS- OFDM, 54 Mbps, 99pc duty cycle)	Х	3.99	67.81	16.52	0.46	150.0	± 9.6 %
		Υ	4.60	68.17	17.24		150.0	
		Z	4.53	67.25	16.66		150.0	
10571- AAA	IEEE 802.11b WiFi 2.4 GHz (DSSS, 1 Mbps, 90pc duty cycle)	Х	0.93	63.68	14.15	0.46	130.0	± 9.6 %
		Υ	1,11	65.62	16.53		130.0	
		Z	0.97	62.81	14.25	1	130.0	
10572- AAA	IEEE 802.11b WiFi 2.4 GHz (DSSS, 2 Mbps, 90pc duty cycle)	Х	0.94	64.27	14.56	0.46	130.0	± 9.6 %
		Y	1.13	66.40	17.03		130.0	
10573-	IEEE 802.11b WiFi 2.4 GHz (DSSS, 5.5	Z	0.97 1.10	63.27 79.41	14.57 19.97	0.46	130.0 130.0	± 9.6 %
AAA	Mbps, 90pc duty cycle)	1						
		Υ	29.09	140.84	40.18		130.0	
		Z	0.81	73.52	17.65		130.0	
10574- AAA	IEEE 802.11b WiFi 2.4 GHz (DSSS, 11 Mbps, 90pc duty cycle)	Х	1.00	70.10	17.80	0.46	130.0	± 9.6 %
		Υ	1.40	75.63	21.83		130.0	
		Z	0.96	67.63	16.92		130.0	

10575-	IEEE 802.11g WiFi 2.4 GHz (DSSS-	X	3.74	66.83	15.70	0.46	130.0	± 9.6 %
AAA	OFDM, 6 Mbps, 90pc duty cycle)					0.10	100,0	20.070
		Y	4.30	67.12	16.57		130.0	
10576-	IEEE 802.11g WiFi 2.4 GHz (DSSS-	Z	4.26	66.31				
AAA	OFDM, 9 Mbps, 90pc duty cycle)	X	3.78	67.20	16.08 130.0 15.91 0.46 130.0 16.71 130.0 16.18 130.0 16.06 0.46 130.0 16.00 130.0 16.83 130.0 16.33 130.0 16.23 0.46 130.0 16.23 0.46 130.0 130.0 16.45 130.0 15.01 0.46 130.0 15.60 130.0 15.60 130.0 14.89 0.46 130.0 15.59 130.0 16.03 130.0 15.59 130.0 16.43 130.0 15.59 130.0 16.43 130.0 15.82 130.0 15.82 130.0 15.82 130.0 15.82 130.0 15.82 130.0 16.57 130.0 16.57 130.0 16.08 130.0 16.71 130.0 16.71 130.0 16.71 130.0 16.71 130.0 16.83 130.0 16.83 130.0 16.83 130.0 16.45 130.0 16.45 130.0 16.45 13	± 9.6 %		
		Y	4.34	67.41				ļ
10577-	IEEE 802.11g WiFi 2.4 GHz (DSSS-	Z	4.29	66.55				
AAA	OFDM, 12 Mbps, 90pc duty cycle)	X	3.89	67.42		0.46		± 9.6 %
		<u> </u>	4.48	67.61	·			
10578-	IEEE 802.11g WiFi 2.4 GHz (DSSS-	Z	4.44	66.77				
AAA	OFDM, 18 Mbps, 90pc duty cycle)		3.83	67.60		0.46		± 9.6 %
		Y	4.40	67.82)	<u> </u>		
10579-	IEEE 802.11g WiFi 2.4 GHz (DSSS-	Z	4.35	66.92		0.40		
AAA	OFDM, 24 Mbps, 90pc duty cycle)		3.51	66.09		0.46		± 9.6 %
		Y	4.12	66.74				
10580-	IEEE 802.11g WiFi 2.4 GHz (DSSS-	Z	4.09	65.97		0.15		
AAA	OFDM, 36 Mbps, 90pc duty cycle)	X	3.49	65.97		0.46		± 9.6 %
		Y	4.12	66.69				
10581-	IEEE 802.11g WiFi 2.4 GHz (DSSS-	Z	4.11	65.99		0.40		
AAA	OFDM, 48 Mbps, 90pc duty cycle)	X	3.74	67.63		0.46		± 9.6 %
		Y	4.33	67.99				
10582-	IEEE 802.11g WiFi 2.4 GHz (DSSS-	Z X	4.26	67.01				
AAA	OFDM, 54 Mbps, 90pc duty cycle)		3.37	65.61		0.46		± 9.6 %
		Y	4.03	66,45				
10502	IEEE 000 44-/h MEE: E OU L (OED) A O	Z	4.01	65.72				
10583- AAB	IEEE 802.11a/h WiFi 5 GHz (OFDM, 6 Mbps, 90pc duty cycle)	Х	3.74	66.83		0.46		± 9.6 %
		Y	4.30	67.12				·
10584-	IEEE 000 44-/6 WIELE OUT (OED) 1	Z	4.26	66.31				
AAB	IEEE 802.11a/h WiFi 5 GHz (OFDM, 9 Mbps, 90pc duty cycle)	Х	3.78	67.20		0.46		± 9.6 %
		Y	4.34	67.41				
40E0E	IEEE 000 44-# WIEE 5 OUT (OED) 4.40	Z	4.29	66.55				
10585- AAB	IEEE 802.11a/h WiFi 5 GHz (OFDM, 12 Mbps, 90pc duty cycle)	Х	3.89	67.42		0.46		±9.6%
*****		Y	4.48	67.61	 			
10506	IEEE 000 44-# MEELE ON TOPPIA 40	Z	4.44	66.77				
10586- AAB	IEEE 802.11a/h WiFi 5 GHz (OFDM, 18 Mbps, 90pc duty cycle)	X	3.83	67.60		0.46]	± 9.6 %
		Y	4.40	67.82				
10587-	IEEE 900 44 alb MIEEE CUL- (OEDIA CA	Z	4.35	66.92		0.10		. 0 0 0′
AAB	IEEE 802.11a/h WiFi 5 GHz (OFDM, 24 Mbps, 90pc duty cycle)	X	3.51	66.09		0.46		± 9.6 %
·····		Y	4.12	66.74		*******		
10500	HEEF DOO 44-15 MIES FOLL (OFFICE OF	Z	4.09	65.97				
10588- AAB	IEEE 802.11a/h WiFi 5 GHz (OFDM, 36 Mbps, 90pc duty cycle)	X	3.49	65.97		0.46		± 9.6 %
		Y	4.12	66.69				
10500	IEEE 000 44 % MUST F OUT (OFFICE	Z	4.11	65.99	15.59		130.0	
10589- AAB	IEEE 802.11a/h WiFi 5 GHz (OFDM, 48 Mbps, 90pc duty cycle)	X	3.74	67.63	16.20	0.46	130.0	± 9.6 %
		Y	4.33	67.99	17.02		130.0	
10590-	IEEE 900 440/b W//FI 5 OUE 405044 54	Z	4.26	67.01	16.43	0.1-	130.0	
AAB	IEEE 802.11a/h WiFi 5 GHz (OFDM, 54 Mbps, 90pc duty cycle)	Х	3.37	65.61	14.64	0.46	130.0	± 9.6 %
		Y	4.03	66.45	15.82		130.0	
		Z	4.01	65.72	15.36		130.0	

				,			,	
10591-	IEEE 802.11n (HT Mixed, 20MHz,	X	3.91	67.05	15.98	0.46	130.0	± 9.6 %
AAB	MCS0, 90pc duty cycle)							
		Y	4.46	67.24	16.72		130.0	
		Z	4.42	66.45	16.24	0.40	130.0	- 0 0 0/
10592- AAB	IEEE 802.11n (HT Mixed, 20MHz, MCS1, 90pc duty cycle)	X	3.96	67.20	16.07	0.46	130.0	± 9.6 %
		Υ	4.56	67.49	16.83		130.0	
		Z	4.52	66.71	16.36		130.0	
10593- AAB	IEEE 802.11n (HT Mixed, 20MHz, MCS2, 90pc duty cycle)	X	3.89	67.09	15.91	0.46	130.0	± 9.6 %
		Υ	4.48	67.36	16.68		130.0	
		Z	4.44	66.57	16.20		130.0	
10594- AAB	IEEE 802.11n (HT Mixed, 20MHz, MCS3, 90pc duty cycle)	Х	3.93	67.20	16.06	0.46	130.0	± 9.6 %
		Y	4.53	67.56	16.87		130.0	
		Z	4.50	66.76	16.38		130.0	
10595- AAB	IEEE 802.11n (HT Mixed, 20MHz, MCS4, 90pc duty cycle)	Х	3.88	67.15	15.95	0.46	130.0	± 9.6 %
		Υ	4.50	67.54	16.78	,,,,	130.0	
		Z	4.46	66.73	16.29		130.0	
10596- AAB	IEEE 802.11n (HT Mixed, 20MHz, MCS5, 90pc duty cycle)	X	3.78	66.88	15.82	0.46	130.0	± 9.6 %
		Υ	4.41	67.44	16.74		130.0	
		Z	4.38	66.66	16.26		130.0	
10597- AAB	IEEE 802.11n (HT Mixed, 20MHz, MCS6, 90pc duty cycle)	X	3.79	66.92	15.72	0.46	130.0	± 9.6 %
		Y	4.37	67.31	16.57		130.0	
		Z	4.34	66.51	16.09		130.0	
10598- AAB	IEEE 802.11n (HT Mixed, 20MHz, MCS7, 90pc duty cycle)	X	3.85	67.45	16.19	0.46	130.0	± 9.6 %
		Υ	4.40	67.66	16.93		130.0	
		Z	4.34	66.79	16.40		130.0	
10599- AAB	IEEE 802.11n (HT Mixed, 40MHz, MCS0, 90pc duty cycle)	Х	4.79	67.73	16.77	0.46	130.0	± 9.6 %
		Y	5.21	67.73	17.04		130.0	
		Z	5.16	67.02	16.62		130.0	
10600- AAB	IEEE 802.11n (HT Mixed, 40MHz, MCS1, 90pc duty cycle)	Х	4.68	67.39	16.57	0.46	130.0	±9.6%
		Υ	5.21	67.78	17.04		130.0	
		Z	5.26	67.42	16.79		130.0	
10601- AAB	IEEE 802.11n (HT Mixed, 40MHz, MCS2, 90pc duty cycle)	Х	4.64	67.32	16.56	0.46	130.0	± 9.6 %
****		Υ	5.18	67.81	17.08		130.0	
		Z	5.18	67.25	16.73		130.0	
10602- AAB	IEEE 802.11n (HT Mixed, 40MHz, MCS3, 90pc duty cycle)	X	4.63	67.06	16.35	0.46	130.0	± 9.6 %
		Y	5.19	67.55	16.86		130.0	
		Z	5,23	67.15	16.59		130.0	
10603- AAB	IEEE 802.11n (HT Mixed, 40MHz, MCS4, 90pc duty cycle)	Х	4.68	67.32	16.65	0.46	130.0	± 9.6 %
		Y	5.23	67.74	17.10		130.0	
		Z	5.27	67.35	16.84		130.0	
10604- AAB	IEEE 802.11n (HT Mixed, 40MHz, MCS5, 90pc duty cycle)	X	4.64	67.04	16.46	0.46	130.0	± 9.6 %
		Υ	5.12	67.34	16.87		130.0	
		Z	5.13	66.84	16.55		130.0	
10605- AAB	IEEE 802.11n (HT Mixed, 40MHz, MCS6, 90pc duty cycle)	Х	4.61	67.01	16.45	0.46	130.0	± 9.6 %
	1	Y	5.17	67.54	16.97		130.0	
		Z	5.21	67.15	16.70		130.0	
10606- AAB	IEEE 802.11n (HT Mixed, 40MHz, MCS7, 90pc duty cycle)	×	4.52	66.73	16.13	0.46	130.0	± 9.6 %
		Y	5.04	67.22	16.65		130.0	
		Ż	5.04	66.71	16.33	1	130.0	

10607- AAB	IEEE 802.11ac WiFi (20MHz, MCS0,	Х	3.77	66.40	15.66	0.46	130.0	± 9.6 %
AAB	90pc duty cycle)							
		Y	4.33	66.69	16.43		130.0	
10608-	IEEE 000 44- WIE (OOM)	Z	4.27	65.78	15.88		130.0	
AAB	IEEE 802.11ac WiFi (20MHz, MCS1, 90pc duty cycle)	×	3.82	66.54	15.73	0.46	130.0	± 9.6 %
		Y	4.44	66.96	16.55		130.0	
		Z	4.38	66.06	16.01		130.0	
10609- AAB	IEEE 802.11ac WiFi (20MHz, MCS2, 90pc duty cycle)	Х	3.73	66.35	15.52	0.46	130.0	± 9.6 %
		Y	4.34	66.78	16.36		130.0	
40040	1555 000 44 1115 (00) (1)	Z	4.28	65.87	15.81		130.0	
10610- AAB	IEEE 802.11ac WiFi (20MHz, MCS3, 90pc duty cycle)	X	3.78	66.52	15.70	0.46	130.0	± 9.6 %
		Y	4.40	66.99	16.56		130.0	
40044	1	Z	4.34	66.07	16.00		130.0	
10611- AAB	IEEE 802.11ac WiFi (20MHz, MCS4, 90pc duty cycle)	X	3.70	66.30	15.52	0.46	130.0	± 9.6 %
		Y	4.30	66.73	16.37		130.0	
40040		Z	4.25	65.83	15.82		130.0	
10612- AAB	IEEE 802.11ac WiFi (20MHz, MCS5, 90pc duty cycle)	X	3.61	66.09	15.37	0.46	130.0	± 9.6 %
		Υ	4.27	66.79	16.38		130.0	
		Z	4.22	65.92	15.84		130.0	
10613- AAB	IEEE 802.11ac WiFi (20MHz, MCS6, 90pc duty cycle)	X	3.64	66.03	15.27	0.46	130.0	± 9.6 %
		Y	4.27	66.59	16.20		130.0	
		Z	4.22	65.72	15.67		130.0	
10614- AAB	IEEE 802.11ac WiFi (20MHz, MCS7, 90pc duty cycle)	X	3.70	66.56	15.73	0.46	130.0	± 9.6 %
		Υ	4.27	66.95	16.54		130.0	
		Z	4.20	66.00	15.96		130.0	
10615- AAB	IEEE 802.11ac WiFi (20MHz, MCS8, 90pc duty cycle)	Х	3.64	65.99	15.16	0.46	130.0	± 9.6 %
		Υ	4,28	66.52	16.09		130.0	
		Z	4.23	65.64	15.56		130.0	
10616- AAB	IEEE 802.11ac WiFi (40MHz, MCS0, 90pc duty cycle)	Х	4.45	66.34	16.08	0.46	130.0	± 9.6 %
		Y	4.95	66.71	16.53		130.0	
		Z	4.93	66.07	16.13		130.0	
10617- AAB	IEEE 802.11ac WiFi (40MHz, MCS1, 90pc duty cycle)	Х	4.43	66.27	16.03	0.46	130.0	± 9.6 %
		Υ	4.97	66.78	16.54		130.0	
		Z	4.96	66.18	16.16		130.0	
10618- AAB	IEEE 802.11ac WiFi (40MHz, MCS2, 90pc duty cycle)	X	4.37	66.39	16.11	0.46	130.0	± 9.6 %
		Υ	4.90	66.88	16.61		130.0	
		Z	4.86	66.19	16.18		130.0	
10619- AAB	IEEE 802.11ac WiFi (40MHz, MCS3, 90pc duty cycle)	X	4.42	66.32	16.00	0.46	130.0	± 9.6 %
		Y	4.94	66.79	16.49		130.0	
		Z	4.93	66.18	16.10		130.0	
10620- AAB	IEEE 802.11ac WiFi (40MHz, MCS4, 90pc duty cycle)	X	4.43	66.13	15.93	0.46	130.0	± 9.6 %
		Y	4.96	66.62	16.45		130.0	
		Z	4.96	66.05	16.09		130.0	
10621- AAB	IEEE 802.11ac WiFi (40MHz, MCS5, 90pc duty cycle)	X	4.50	66.48	16.27	0.46	130.0	± 9.6 %
		Y	5.00	66.84	16.69		130.0	
	-	Z	4.97	66.18	16.29		130.0	
10622- AAB	IEEE 802.11ac WiFi (40MHz, MCS6, 90pc duty cycle)	X	4.46	66.43	16.25	0.46	130.0	± 9.6 %
		Υ	4.98	66.91	16.73		130.0	
		Z	4.96	66.27	16.33		130.0	