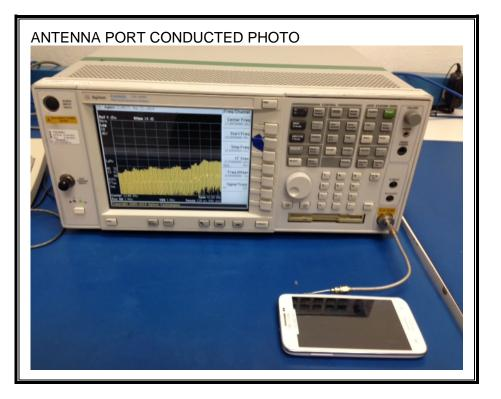

## 11. SETUP PHOTOS


## ANTENNA PORT CONDUCTED RF MEASUREMENT SETUP




Page 49 of 54


## RADIATED RF MEASUREMENT SETUP (BELOW 1 GHz)






Page 50 of 54







Page 51 of 54

RADIATED RF MEASUREMENT SETUP FOR PORTABLE CONFIGURATION







Page 52 of 54



POWERLINE CONDUCTED EMISSIONS MEASUREMENT SETUP



Page 53 of 54



## **END OF REPORT**

UL VERIFICATION SERVICES INC. 47173 BENICIA STREET, FREMONT, CA 94538, USA TEL: (510) 771-1000 FAX: (510) 661-0888 This report shall not be reproduced except in full, without the written approval of UL Verification Services Inc.

Page 54 of 54