16. TEST SETUP PHOTOGRAPHS

FCC ID: A3LSMF900F	PCTEST*	HAC (T-COIL) TEST REPORT	SAMSUNG	Approved by: Quality Manager
Filename:	Test Dates:	DUT Type:		Page 81 of 83
1M1901280020-19-R1.A3L	03/04/2019 - 03/12/2019	Portable Handset		

© 2019 PCTEST Engineering Laboratory, Inc.




Figure 16-1 **Test Setup for Wireless Device**




Figure 16-2 Test Setup for Wireless Device

FCC ID: A3LSMF900F	PCTEST*	HAC (T-COIL) TEST REPORT	SAMSUNG	Approved by: Quality Manager
Filename:	Test Dates:	DUT Type:		Page 82 of 83
1M1901280020-19-R1.A3L	03/04/2019 - 03/12/2019	Portable Handset		

© 2019 PCTEST Engineering Laboratory, Inc.




Figure 16-3
T-Coil Scan Overlay Magnetic Field Distributions

Note: Final measurement locations are indicated by a cursor on the contour plots.

FCC ID: A3LSMF900F	PCTEST*	HAC (T-COIL) TEST REPORT	SAMSUNG	Approved by: Quality Manager
Filename:	Test Dates:	DUT Type:		Page 83 of 83
1M1901280020-19-R1.A3L	03/04/2019 - 03/12/2019	Portable Handset		

© 2019 PCTEST Engineering Laboratory, Inc.

REV 3.3.M 2/1/2019