


APPENDIX A: TEST SETUP PHOTOGRAPHS


FCC ID: A3LSMF731JPN	PART 2 RF EXPOSURE EVALUATION REPORT	Approved by: Technical Manager
DUT Type:		APPENDIX A:
Portable Handset		Page 1 of 5

REV 1.0 04/06/2020 © 2023 Element





Test Setup Photo 1 – Conducted Test Setup (Figure 5-1a)




Test Setup Photo 2 – Conducted Test Setup (Figure 5-1a)

FCC ID: A3LSMF731JPN	PART 2 RF EXPOSURE EVALUATION REPORT	Approved by: Technical Manager
DUT Type:		APPENDIX A:
Portable Handset		Page 2 of 5

© 2023 Element REV 1.0 04/06/2020





Test Setup Photo 3 – Conducted Test Setup (Figure 5-1b)



Test Setup Photo 4 - Conducted Test Setup (Figure 5-1a)


FCC ID: A3LSMF731JPN	PART 2 RF EXPOSURE EVALUATION REPORT	Approved by: Technical Manager
DUT Type:		APPENDIX A:
Portable Handset		Page 3 of 5

© 2023 Element REV 1.0 04/06/2020





Test Setup Photo 5 - Conducted Test Setup (Figure 5-1c)




Test Setup Photo 6 – Conducted Test Setup (Figure 5-1d)


FCC ID: A3LSMF731JPN	PART 2 RF EXPOSURE EVALUATION REPORT	Approved by: Technical Manager
DUT Type:		APPENDIX A:
Portable Handset		Page 4 of 5

© 2023 Element REV 1.0 04/06/2020





Test Setup Photo 7 – Conducted Test Setup (Figure 5-1e)



Test Setup Photo 8 – Conducted Test Setup (Figure 5-1f)

FCC ID: A3LSMF731JPN	PART 2 RF EXPOSURE EVALUATION REPORT	Approved by: Technical Manager
DUT Type:		APPENDIX A:
Portable Handset		Page 5 of 5

© 2023 Element REV 1.0 04/06/2020