17. **TEST PHOTOGRAPHS**

See following Attached Pages for setup photographs.

FCC ID: A3LSMF711U1	PCTEST Proud to be part of @ element	HAC (RF EMISSIONS) TEST REPORT	SAMSUNG	Approved by: Quality Manager
Filename:	Test Dates:	DUT Type:		Page 48 of 50
1M2112280172-03.A3L	12/27/2021	Portable Handset		Fage 46 01 50




Figure 17-1
Ear Reference Point HAC Phantom Alignment




Figure 17-2 HAC Phantom Plane Alignment

FCC ID: A3LSMF711U1	PCTEST: Proud to be part of @ element	HAC (RF EMISSIONS) TEST REPORT	SAMSUNG	Approved by: Quality Manager
Filename:	Test Dates:	DUT Type:		Page 49 of 50
1M2112280172-03.A3L	12/27/2021	Portable Handset		

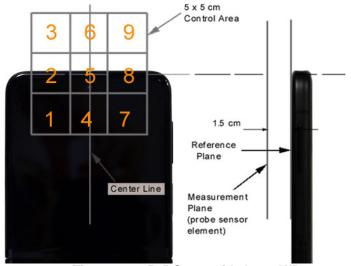


Figure 17-3 5x5 Scan grid above WD (Acoustic Centered Scan Area pictured)



Figure 17-4 E-Field WD Scan overlay (T-Coil Centered Scan Area pictured)

FCC ID: A3LSMF711U1	PCTEST' Troud to be part of the element	HAC (RF EMISSIONS) TEST REPORT	SAMSUNG	Approved by: Quality Manager
Filename:	Test Dates:	DUT Type:		Page 50 of 50
1M2112280172-03.A3L	12/27/2021	Portable Handset		