17. **TEST PHOTOGRAPHS**

See following Attached Pages for setup photographs.

FCC ID: A3LSMF711U	HAC (RF EMISSIONS) TEST REPORT		SAMSUNG	Approved by: Quality Manager	
Filename:	Test Dates:	DUT Type:		Dags 40 of 50	
1M2112280171-03.A3L	12/20/2021 - 12/22/2021	Portable Handset		Page 48 of 50	




Figure 17-1
Ear Reference Point HAC Phantom Alignment




Figure 17-2 HAC Phantom Plane Alignment

FCC ID: A3LSMF711U	PCTEST: HAC (RF EMISSIONS) TEST REPORT		SAMSUNG	Approved by: Quality Manager
Filename:	Test Dates:	DUT Type:		Page 49 of 50
1M2112280171-03.A3L	12/20/2021 - 12/22/2021	Portable Handset		Fage 49 01 50

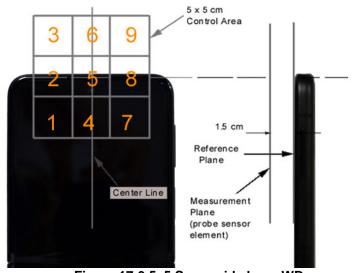


Figure 17-3 5x5 Scan grid above WD (Acoustic Centered Scan Area pictured)



Figure 17-4 E-Field WD Scan overlay (T-Coil Centered Scan Area pictured)

FCC ID: A3LSMF711U	HAC (RF EMISSIONS) TEST REPORT		SAMSUNG	Approved by: Quality Manager	
Filename:	Test Dates:	DUT Type:		Dogg FO of FO	
1M2112280171-03.A3L	12/20/2021 - 12/22/2021	Portable Handset		Page 50 of 50	

© 2022 PCTEST REV 3.5.M