
7. SETUP PHOTOS

Configuration 1 & 2

Edge 1 (15cm distance)




I R F S

11 12 13 14 15 16

22 23 74 25 26 27 28 29 30

Page 13 of 24
UL Korea, Ltd. Suwon Laboratory
Doc. No.: 1.0
This report shall not be reproduced except in full, without the written approval of UL Korea, Ltd.




Page 14 of 24



Top – charger above client (20cm distance)

Top – charger below client (20cm distance)



Page 15 of 24 UL Korea, Ltd. Suwon Laboratory *This report shall not be reproduced except in full, without the written approval of UL Korea, Ltd.*



Edge 2 with USB cable (15cm distance)

Folded



Page 16 of 24 UL Korea, Ltd. Suwon Laboratory Doc. No.: 1.0 This report shall not be reproduced except in full, without the written approval of UL Korea, Ltd.


Configuration 3 & 4 Edge 1 (15cm distance)



Edge 2 (15cm distance)











Top - charger above client (20cm distance)

Top – charger below client (20cm distance)





Edge 2 with USB cable (15cm distance)

Folded



Page 20 of 24 UL Korea, Ltd. Suwon Laboratory *This report shall not be reproduced except in full, without the written approval of UL Korea, Ltd.*

Configuration 5 & 6 Edge 1 (15cm distance)



Edge 2 (15cm distance)



Page 21 of 24 UL Korea, Ltd. Suwon Laboratory *This report shall not be reproduced except in full, without the written approval of UL Korea, Ltd.*





Edge 4 (15cm distance)





Top – charger below client (20cm distance)

Edge 2 with USB cable (15cm distance)



UL Korea, Ltd. Suwon Laboratory This report shall not be reproduced except in full, without the written approval of UL Korea, Ltd.



End of Report

Page 24 of 24